NEW YORK JET5 2018MEDIA GUIDE ONE TEAM 泌 ONE GOAL

NEW YORK JETS COMMUNICATIONS STAFF





JARFD Senior Director (973) 549-4683

jwinley@jets.nfl.com



CHRIS

BRANNON

Seasonal Intern

(973) 549-4685

BRENNA

MEGHAN GILMORE Director

(973) 549-4684 mgilmore@jets.nfl.com

FILIS Senior Manager (973) 549-4857 nfilis@jets.nfl.com

NICK

DANIELLE

Assistant (973) 549-4753 dbonnett@jets.nfl.com



JOSEPH HOOVEN

Seasonal Intern (973) 549-4685 cbrannon@jets.nfl.com jhooven@jets.nfl.com







KAITLYN **O'NEILL** Offseason Interr

DOMINIQUE

PAGE



*Subject to NFL Flex Schedule • **To be announced after Week Eight

NEW YORK JETS MEDIA GUIDE

Published by the New York Jets LLC.

Copyright 2018 New York Jets LLC. All Rights Reserved.

EDITING, RESEARCH AND WRITING: Danielle Bonnett, Chris Brannon, Madison Brown, Brenna Falvey, Nikolaos Filis, Eric Gelfand, Meghan Gilmore, Joseph Hooven, Isabel Jasper, Randy Lange, Jesse Linder, Jessica Mandler, Ryleigh Mahieu, Kaitlyn O'Neill, Dominique Page, Anna Pompeo, Bruce Speight, Jared Winley

PHOTOGRAPHY: Dan Szpakowski

ADDITIONAL PHOTOS: AP Images, Jose Rey, Al Pereira, Dave Drapkin Photography, Jerry Leibman, Pro Football Hall of Fame, Getty Images. Every effort has been made to properly credit the source of the photography.

DESIGN: Nikolaos Filis

CREDENTIAL REQUESTS

To request credentials for single games, please contact the Jets PR department at (973) 549-4685 for information on how to access the online credentials system at www.newyorkjets.com/credentials. The deadline for requests is noon on Tuesday prior to each home game.

TABLE OF CONTENTS

| NEW YORK JETS COMMUNICATIONS STAFF 1 | |
|--|---|
| TABLE OF CONTENTS | 2 |
| METLIFE STADIUM | 3 |
| ATLANTIC HEALTH JETS TRAINING CENTER 5 | 5 |
| JETS IN THE COMMUNITY | 7 |
| STAFF DIRECTORY 11 | |

EXECUTIVE STAFF

| CHRISTOPHER JOHNSON | |
|---------------------|----|
| NEIL GLAT | 15 |
| HYMIE ELHAI | 16 |
| BRIAN FRIEDMAN | 16 |
| ERIC GELFAND | 17 |
| IAN LASHER | 17 |
| FRED MANGIONE | |
| ROBERTO BELTRAMINI | 19 |
| JEFF FERNANDEZ | 19 |
| LARRY FITZPATRICK | |
| CHRIS GARGANO | 20 |
| JENNIFER LINN | 21 |
| JESSICA MANDLER | 21 |
| ROBERT MASTRODDI | 22 |
| BRIAN MULLIGAN | |
| THOMAS MURPHY | 23 |
| | |

PERSONNEL STAFF

| MIKE MACCAGNAN | 25 |
|--------------------|----|
| BRIAN HEIMERDINGER | 27 |
| DAVID SOCIE | 27 |
| RICH SNEAD | 28 |
| ZACH TRUTY | 28 |
| JON CARR | 29 |
| DAN ZBOJOVSKY | 29 |
| GREG NEJMEH | 30 |
| KEVIN MURPHY | 30 |
| LEE GISSENDANER | 31 |
| JAY MANDOLESI | 31 |
| EVAN ARDOIN | 32 |
| ANDY DAVIS | 32 |
| BILL DEKRAKER | 33 |
| ALONZO DOTSON | |
| DOM GREEN | 34 |
| DREW MORRIS | 34 |
| JOHNATHON STIGALL | 35 |
| BRIAN SHIELDS | 35 |
| | |

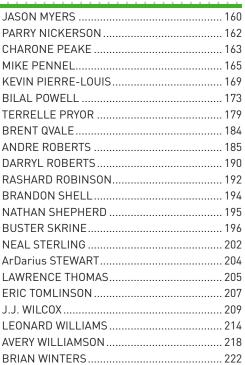
COACHING STAFF

| TODD BOWLES | |
|---------------|--|
| MIKE CALDWELL | |
| JEREMY BATES | |
| BRANT BOYER | |
| KACY RODGERS | |
| TIM ATKINS | |
| ROBBY BROWN | |
| | |

DAVID DIAZ-INFANTE 46 JEFF HAMMERSCHMIDT 53 DENNARD WILSON......61

PLAYER BIOS

| JAMAL ADAMS | 63 |
|--------------------|-----|
| HENRY ANDERSON | 65 |
| ROBBY ANDERSON | 68 |
| JEREMIAH ATTAOCHU | 70 |
| KELVIN BEACHUM | 74 |
| BEN BRADEN | |
| TERRANCE BROOKS | 77 |
| JUSTON BURRIS | |
| TRENTON CANNON | 83 |
| JAMES CARPENTER | 84 |
| MORRIS CLAIBORNE | 86 |
| BRANDON COPELAND | 91 |
| ISAIAH CROWELL | 94 |
| SAM DARNOLD | 98 |
| DAKOTA DOZIER | |
| LACHLAN EDWARDS | 100 |
| QUINCY ENUNWA | |
| FOLORUNSO FATUKASI | 104 |
| JONOTTHAN HARRISON | |
| THOMAS HENNESSY | 106 |
| CHRIS HERNDON | 107 |
| NEVILLE HEWITT | |
| BEN IJALANA | 111 |
| JORDAN JENKINS | 112 |
| TRUMAINE JOHNSON | |
| DERRICK JONES | |
| JERMAINE KEARSE | |
| DARRON LEE | |
| JORDAN LEGGETT | 129 |
| SPENCER LONG | 130 |
| JOSH MARTIN | 132 |
| MARCUS MAYE | 136 |
| JOSH McCOWN | 138 |
| ELIJAH McGUIRE | |
| STEVE McLENDON | 148 |
| DOUG MIDDLETON | 155 |
| RONTEZ MILES | 157 |
| | |



2017 SEASON IN REVIEW

| 2017 SEASON STATISTICS | 225 |
|------------------------------|-----|
| 2017 DEFENSIVE STATISTICS | 226 |
| 2017 FINAL STANDINGS | 227 |
| 2017 PLAYER PARTICIPATION | 228 |
| 2017 GAME-BY-GAME STARTERS | 229 |
| 2017 GAME-BY-GAME STATISTICS | 230 |
| 2017 SUPERLATIVES | 231 |
| TRANSACTIONS | 232 |
| THE LAST TIME | 235 |

METLIFE STADIUM

METLIFE STADIUM

In 2010, New Meadowlands Stadium became the home of the New York Jets. The venue was renamed MetLife Stadium on August 23, 2011, when MetLife acquired the naming rights. MetLife Stadium is one of the highest-profile stadiums in the country, and was honored as the 2017 "Venue of the Year" by The StadiumBusiness Awards. In 2016, the Stadium had its busiest year since opening, drawing nearly 3 million fans to a record 61 major events and 210 smaller private events.

MetLife Stadium bleeds green on Jets game days. Fans have many options for entertainment and tailgating before the game. They can catch the ESPN New York - 98.7FM pregame radio show broadcast live from the west plaza, head to the Kids Zone for family-fun activities and enjoy a vast array of food and beverages on the Stadium's multiple concourses. Fans can also find the latest gear at the team's 10,000 square-foot flagship plaza store. The intimate seating bowl, uncompromised sight lines, cutting-edge video boards, LED signage and state-of-the-art sound system all enhance the game-watching experience.

MetLife and the cornerstone partners – Bud Light, Dell EMC/SAP, Pepsi and Verizon – are also integrated into the game experience with ample space to engage and entertain fans.

One of the biggest upgrades in MetLife Stadium is the availability of club seats. There are four clubs –EY Coaches, Metlife 50, Toyota, and Touchdown – that offer access to VIP reserved parking, a private club entrance, as well as a host of other amenities and benefits.



LIGHT Pepsi. SAP verizon

METLIFE STADIUM AT A GLANCE

- Venue Size: 2.1 million square feet
- Capacity: 82,500
- Surface: Synthetic Turf; UBU Speed SM-5
- Suites: 222; on four separate levels
- Suite Capacity: 16-24 seats
- Club Seating Capacity: 10,000 seats
- Clubs: EY Coaches Club, Commissioner's Club, MetLife 50 Club, Toyota Club, Touchdown Club
- Suite Designer: David Rockwell Group
- Parking: More than 28,000 spaces
- Transportation: MetLife Stadium is easily accessible by NJ TRANSIT train on game days. Fans throughout the tri-state area connect through Secaucus and arrive at the Meadowlands Rail Station, located steps away from the Stadium entrance.
- Architects: 360 Architects, Ewing Cole, David Rockwell and Bruce Mau Designs
- Food Service/ Merchandise Partner: Delaware North (Sportservice)

METLIFE STADIUM

NOTABLE ACHIEVEMENTS & AWARDS:

Since MetLife Stadium opened, it has hosted nearly 400 major events.

Super Bowl XLVIII, the first outdoor, cold-weather Super Bowl (Feb. 2, 2014).

230 major non-NFL events, including:

75 concerts

27 International soccer matches, including the Copa America Centenario Final featuring Argentina vs. Chile and the International Champions Cup: Juventus vs F.C. Barcelona (largest soccer crowd in NJ history)

9 college football games

4 NCAA lacrosse tournaments

WWE WrestleMania 29 (April 7, 2013)

Monster Trucks Monster Jam® (2012 - 2018)

Supercross (2014 - 2017; in 2014, event returned to NJ for first time since 1991, setting an all-time attendance record in the New York metro area)

Named "Venue of the Year 2017" at The StadiumBusiness Awards in Dublin, Ireland.

- Ranked #1 Highest Grossing Stadium in the world for non-NFL major events by Billboard Magazine for six straight years (2012-2017). The Stadium has topped the industry charts annually since opening.
- MetLife Stadium is a must-play for many acts and has played host to multiple "Top Grossing Tours of the Year" including U2 (2017, 2011), Bruce Springsteen and the E Street Band (2016), Taylor Swift (2015), One Direction (2014) and Bon Jovi (2013, 2010)– Pollstar.
- The 2011 and 2014 Facility of Merit for Safety and Security Award (nominated by the NFL) by the National Center for Spectator Sports Safety and Security (NCS4) at The University of Southern Mississippi.

International Association of Venue Managers (IAVM) - 2014 Venue Excellence Award.

- MetLife Stadium is the first NFL stadium to receive SAFETY Act certification by the US Department of Homeland Security (December 2013).
- Ranked No. 1 for safety by Security magazine's "Security 500" in the Arenas/Stadiums/Leagues/ Entertainment division for five straight years (2013-2017).
- In May 2010, the NFL awarded Super Bowl XLVIII to MetLife Stadium, marking the first time the Game has been awarded to an outdoor, cold-weather stadium.
- "Outstanding Achievement in Recycling" New Jersey Department of Environmental Protection (2010).

The EPA (U.S. Environmental Protection Agency) named MetLife Stadium the "Greenest Stadium" in the NFL (2009).

Robert Wood Johnson IV was honored by the Natural Resource Defense Council (NRDC) in 2013 as a leader in the professional sports' greening movement and his commitment to building and operating a sustainable stadium.

Member of the Green Sports Alliance.

Top Stop of the Decade (2002 – 2012) by Venues Today (highest ticket gross and attendance – includes Giants Stadium data). The Stadium received FIFA's highest ratings during technical inspection.



ATLANTICHEALTHJETSTRAININGCENTER

The Atlantic Health Jets Training Center, located at One Jets Drive in Florham Park, N.J. has been the headquarters of the Jets since it's official ribbon cutting on September 2, 2008. Designed by Skidmore Owings + Merrill, the 224,000 square-foot complex sits on nearly 100 acres of open space and provides players, coaches and staff with a best-in-class facility to learn, practice and work. Located within 30 minutes of both MetLife Stadium and Newark Liberty International Airport, the facility is also just a short distance to a number of New Jersey towns, giving all Jets employees a number of options for suburban, urban or rural lifestyles.

A UNITED ORGANIZATION

Prior to the opening of the Atlantic Health Jets Training Center, the team's operations were split between two locations, first, located on the campus of Hofstra University, Weeb Ewbank Hall housed the players, coaches and football support staff, while the business operations were located in New York City.

In the creation of the new facility, Chairman & CEO Woody Johnson looked to unite all elements of the franchise under one roof. In the Atlantic Health Jets Training Center, the organization now has a building that seamlessly combines the operations of both the football and business departments. Equipped with open-concept workstations and state-of-the-art technology to create an efficient and friendly work environment, the training center was a major contributing factor in the team being named one of Inc. Magazine's Top Small Company Workplaces in 2010. An outdoor terrace, which overlooks the practice fields, provides a business entertainment area for both the team and its corporate partners.



FOOTBALL FACILITIES

Featuring state-of-the-art training and medical facilities that combine the latest advances in rehabilitation pools, high-performance equipment and nutrition, the Atlantic Health Jets Training Center also has five full-size football fields; three natural grass, one Sportexe synthetic turf field outdoors, and another in the Field House, each with a permanent scoreboard. Additionally, the goalposts on two of the natural grass fields can be repositioned 90 degrees to help minimize some of the wear throughout the season. With a first floor that is all football, the facility houses a 5,500-square-foot locker room, an 11,000-square-foot weight room and a 10,000-square-foot cafeteria.

As a "graduate school for football" - an element that was important in the design of the building - the Atlantic Health Jets Training Center has more than 25,000 square feet of space dedicated to classrooms and instruction space, including 10 classrooms. The classroom also provides direct access to both the indoor and outdoor practice field, allowing for seamless transition between classroom and practice.



2018 NEW YORK JETS MEDIA GUIDE 🎶 NEWYORKJETS.com • @NYJETS • @NYJETSPR

- 224,000 square-foot facility on a 27-acre campus
- Five full-length fields

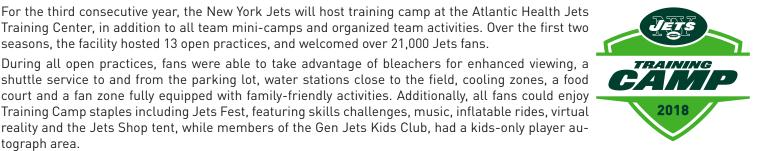
TRAINING CAMP

tograph area.

- Permanent scoreboards for each field
- More than 75 miles of data cabling
- 5,500 square-foot locker room
- 11,000 square-foot weight room
- 10 state-of-the-art classrooms
- 60 large-screen TV monitors







ATLANTIC HEALTH JETS TRAINING CENTER

This year, the AHJTC will feature six open practices as well as play host to a variety of youth camps and football teams.

seasons, the facility hosted 13 open practices, and welcomed over 21,000 Jets fans.



JETS IN THE COMMUNITY

NEW YORK JETS FOUNDATION



The New York Jets take great pride in a long-standing, year-round commitment to our community. Programs funded by **W** the New York Jets Foundation look to

positively influence the lives of young men and women in the tri-state area by promoting fitness, supporting youth football and preventing bullying, particularly in disadvantaged communities.

From launching football teams at urban high schools to urging students to be active for at least 60 minutes every day to fostering positive school environments, the New York Jets invest in programs that make a difference in the lives of others. In addition to our focus on youth development, the Jets support the efforts of the Lupus Research Alliance and numerous established charitable organizations and causes sponsored by the NFL.

LUPUS RESEARCH ALLIANCE

The New York Jets organization is deeply committed to supporting the Lupus Research Alliance, the world's leading private funder of lupus research. Established in 2016 - from the merger of the Alliance for Lupus Research, the Lupus Research Institute, and the S.L.E. Foundation - the Lupus Research Alliance was created to improve treatments for lupus while advancing toward a cure. Collectively to date, the organization has committed over \$182 million to lupus research projects at the most prestigious universities, medical schools and hospitals throughout the world.

The Board of Directors provide the necessary oversight of operations, administration and strategy to help run the Lupus Research Alliance efficiently and effectively. The Scientific Advisory Board provide the independent scientific expertise, perspectives and contacts to guide our support of the most promising research programs. And through partnerships with corporations, universities and health organizations they

are able to combine resources, share our work and ideas, and realize strategic priorities to advance research and bring new treatments to people living with lupus.



The New York Jets continue to increase awareness of lupus and help raise much needed funding for research through the Walk with Us to Cure Lupus program, proceeds from the annual New York Jets Kickoff Luncheon and other events in the tri-state area. To find a walk near you, visit walk.lupusresearch.org or call toll free, (866) 925-5257. Together, we will find a cure!



JETS TACKLE BULLYING

presented by



The Jets Tackle Bullying program presented by Municipal Credit Union (MCU) is a collaboration with STOMP Out Bullying to tackle all forms of bullying by raising awareness, providing tools for educators, and preventing CU bullying for kids and teens. With support from MCU, the

Jets have made available a Jets branded STOMP Out Bullying Educator's Prevention Toolkit at no cost to schools in the tri-state area. This toolkit enables educators to create meaningful dialogue, educate students through proven Social Emotional Learning methods, adopt character building in schools and involve both students and faculty in working together to change school climate. In addition, the Jets and MCU are funding a digital training tool reaching every school throughout the New York City Department of Education.

Schools that sign up for the toolkit or complete the digital training course are invited to our annual **Z** Educator's Symposium designed to provide teachers and administrators resources to improve the culture at their BU schools. Schools that attend the symposium are then given additional opportunities to engage with the Jets Change The Culture through our Upstander of the Week and School Recognition programs.





The Upstander of the Week Program highlights one student per week during the season across our social media platforms and on the video boards during home games. "When you see someone being bullied and/or cyberbullied and you help them, you stop being a bystander and become an Upstander!" Our School Recognition Program focuses on schools who demonstrate and can articulate how their school combats bullying. Selected schools receive a fun filled assembly featuring a Jets player.

For opportunities to activate with the Jets in the ways mentioned above please sign up today for a toolkit at nyjets.com/antibullying.

About STOMP Out Bullying™ The leading national anti-bullying and cyberbullying organization for kids and teens in the U.S. Created in 2005, STOMP Out Bullying[™] focuses on reducing and preventing bullying, cyberbullying, sexting and other digital abuse, educating against homophobia, racism and hatred, decreasing school absenteeism, and deterring violence in schools, online and in communities across the country. It teaches effective solutions on how to respond to all forms of bullying; as well as educating kids and teens in school and online, providing help for those in need and at risk of suicide, raising awareness, peer mentoring programs in schools, public service announcements by noted celebrities, and social media campaigns. If you or someone you know are a victim of bullying, please go to www.stompoutbullying.org for help.

JETS IN THE COMMUNITY



YOUTH FOOTBALL

COMPLET FOOTBALL The New York Jets are committed to growing the game of football through a comprehensive outreach program designed to provide opportunities for underserved communities to play football. In addition, we fund training and equipment to ensure safety for all participants.

FLAG FOOTBALL

The Jets fund and create thousands of Flag Football opportunities for children ages 5-18 to enjoy America's favorite sport. Players benefit by being physically active through non-contact, continuous action while learning the fundamentals of football, lessons in teamwork and sportsmanship.

In 2016, the New York Jets and USA Football announced a new NFL FLAG powered by USA Football league with the New York City Police Athletic League (PAL). Through a \$40,000 donation from the Jets Foundation, 1,200 New York City youth have the opportunity to play flag football at no cost. All participants are given a free Jets NFL FLAG jersey and top teams in each division have their entry fees to the New York City area's Regional NFL Flag tournament covered by the Jets.

Each year the Jets provide \$50,000 to support the Public Schools Athletic League (PSAL) Girls Varsity Flag Football League. Created in 2011 by the PSAL and Jets, the league has nearly doubled from 31 to now almost 60 schools participating. USA Football was also instrumental in helping to get the league off the ground with flag belts and footballs for each program.



Since 2007, the Jets have provided annual funding for the expansion of CHAMPS Middle School Flag Football League to more

than 3,700 students at 111 programs throughout the New York City public school system. The CHAMPS Middle School Sports and Fitness League is an initiative of the New York City Department of Education that promotes



student physical activity during the critical years of middle school. The name CHAMPS derives from the initials of the five characteristics that describe our participants: Cooperative, Healthy, Active, Motivated and Positive Students. For more information go to schools.nyc.gov.

SNY PLAY BALL: FOOTBALL WEEK

The New York Jets have teamed up with our television partner, SNY, to offer support for youth football leagues in our community through SNY Play Ball: Football Week. SNY Play Ball offers leagues the opportunity to receive new footballs, tickets to a Jets preseason game, attend an exclusive youth football clinic and volunteer with league projects in our local community. In addition, one eligible organization will receive a \$5,000 grant to be put towards new equipment for the upcoming season. The program will culminate in "Play Ball Week," where SNY will honor and highlight individuals and selected organizations daily on the television network and website. To see the winners and for more information on how to apply next year go to <u>www.sny.tv/info/play-ball</u>.

PUBLIC SCHOOLS ATHLETIC LEAGUE

EPSEL PUBLIC SCHOOLS IN 2001, the New York Jets formed a community partnership with the Public Schools Athletic League (PSAL) to provide support to New York City

public school football programs. Through an annual matching grant from the NFL's Youth Football Fund, the New York Jets now donate \$100,000 to the PSAL's football programs. This grant has helped to create 15 new and developmental football teams. The funding also assisted in the reconditioning of every student-athletes' helmet and the cost for PSAL coaches to become USA Football Heads Up certified. Beyond these grants, the Jets support the PSAL in a variety of other ways including honoring the PSAL football champions at a home game during the NFL season.

HIGH SCHOOL COACH OF THE WEEK

presented by 🧐



For 10 weeks during the football season the Jets and Gatorade present the High School Coach of the Week award to a coach in the tri-state area who serves the best interests of the game through the teaching of sound football fundamentals, the motivation of young

players to achieve, and the promotion of youth football by way of dedication to his community, his school and his student-athletes. Gatorade and the Jets award each winner with a \$2,000 check for their high school's football program. In addition to the weekly award, a Coach of the Year is selected at the end of the high school season. The Coach of the Year winner is awarded \$4,000 and receives a Gatorade cooler cart from the Jets and Gatorade.

70n7 TOURNAMENT

In 2018, the Jets hosted a 32-team 7on7 Tournament. The program was held at the Atlantic Health Jets Training Center over two days in June. High schools from the Tri-state area competed in pool and bracket play. The tournament was free of charge to all schools and participants received a complimentary pair of New York Jets shorts. The champion will be invited to a future Jets home game and honored on-field prior to kickoff. Information for the



. 2019 Tournament will be made available in the early spring. If interested in participating in the 2019 tournament, email youth football@newyorkjets. com.





JETS IN THE COMMUNIT

PLAY 60



The New York Jets have taken a stance in the fight against childhood obesity through fitness and nutrition programs under the Jets PLAY 60 platform, which

encourages children to get 60 minutes of activity every day.

PLAY 60 EAT RIGHT, MOVE MORE

Launched in 2006, the New Jersey Department of Agriculture's Jets PLAY 60 Eat Right, Move More Program in partnership with the American Dairy Association Northeast (ADANE) encourages New Jersey school children to take advantage of healthy foods in their school cafeterias and become more active through grant incentives and Jets player visits.

The campaign encourages schools to challenge their students to get

60 minutes of physical activity every day and invites schools to submit their most creative cafeteria meal menus to determine which New Jersey schools each year that go above and beyond state and federal guidelines. Annually, the Jets and ADANE provide \$30,000 to schools, which can be used for cafeteria



infrastructure improvements and physical education equipment. One grand champion school receives a \$20,000 grant as well as a Jets School Takeover Day. Two division champion schools receive a \$5,000 grant.

To apply, go to jets.formstack.com/forms/jetsplay60ermm.

FUEL UP TO PLAY 60 HOMETOWN GRANTS

Through the Fuel Up to PLAY 60 program, the New York Jets and American Dairy Association Northeast are offering two (2) \$5,000 Hometown Grants to eligible schools in Nassau County and Suffolk County that



best showcase how their students stay active for 60 minutes per day, as well as provide increased access to school breakfast and ensure their students are fueled to learn. Grants will be awarded to one school in each county to help facilitate sustainable physical

activity and eating improvements. Schools not already enrolled in the Fuel Up to PLAY 60 program can enroll at www.fueluptoplay60.com and email Kristina Deecher at kdeecher@Milk4u.org for the online grant application. Fuel Up to Play 60 is an in-school nutrition and physical activity program launched by National Dairy Council and National Football League, with additional support from the US Department of Agriculture. The program encourages youth to consume nutrient-rich foods and achieve at least 60 minutes of physical activity every day. Proper nutrition and consistent physical activity are both necessities for maintaining a healthy child.

AMERICAN HEART ASSOCIATION JETS PLAY 60 CHALLENGE

The American Heart Association and the National Football League have teamed up to create the PLAY 60 Challenge, a program that inspires kids to get the recommended 60 minutes of physical activity a day. The PLAY 60 Challenge is an in-school curriculum



created by the National Football League and the American Heart Association that has been implemented locally between the Jets and several schools in Morris County, New Jersey, the home of the Jets training facility. Childhood obesity rates are at an all-time high: today, nearly one in three kids and teens in the United States are obese or overweight. Physical activity produces overall physical, psychological and social benefits, while research suggests that inactive children are likely to become inactive adults. This program helps schools become environments that encourage physically active lifestyles year-round. For all things PLAY 60 visit www. nflrush.com/play60 and to become involved with PLAY 60 go to www. nflrush.com/play60/school.

HOMETOWN HUDDLE

The Jets and United Way's Hometown Huddle is an annual day of service that provides the Jets rookie class the opportunity to participate in a community service project together. Each year the Jets Hometown Huddle consists of building a Jets PLAY 60 fitness zone in an underserved community. Since 2008, the



New York Jets have donated \$450,000 to build PLAY 60 Fitness Zones throughout New Jersey.



CHARITABLE PARTNERSHIPS



The New York Jets are committed to giving back to our community. That is why we partner with numerous charitable organizations throughout the tri-State area. We are proud to help further the mission of these critical programs which truly make a difference in the lives of so many people.

UNITED WAY

Since 1973, United Way, the NFL and the New York Jets have had the most visible and longest-running charitable collaboration of its kind. Every year, thanks to community service projects and public service announcements, millions of Americans learn about United Way's vital work and the volunteer spirit of the NFL.

Combining their rich histories of active community involvement, United Way of New York City, United Way of Northern New Jersey, United Way of Essex and West Hudson and the New York Jets have teamed up to drive home the importance



of community involvement. Their community outreach efforts include the Hometown Huddle, an annual hands-on volunteer project with players, the Gridiron Gala, New York City's premier charity event, Character Playbook, an innovative digital learning experience that uses evidence-based strategies to educate students on how to cultivate and maintain healthy relationships during their critical middle school years and Tix for Kids, a charitable ticket turn-back program for season ticket holders.

The New York Jets implement Tix For Kids with the United Way of New York City. The charitable ticket distribution program was created in 2003 to give season ticket holders an opportunity to donate their tickets to underprivileged children. This program allows numerous children to experience the excitement of the NFL first-hand as many of them have never attended a professional football game.

United Way of New York City makes these donated tickets available to children and youth participating in their programs via community-based organizations throughout New York City, including Children's Aid Society, East Side House, Good Shepherd Services, Partnership with Children, Sports & Arts in Schools Foundation and many others.

Log in to your My Jets Account by clicking Manage My Tickets at myrewards. newyorkjets.com. There is no charge for this service. Upon receipt of your ticket donation, United Way will issue a written letter of confirmation recognizing your charitable donation for tax purposes.

JETS IN THE COMMUNITY



ATLANTIC HEALTH JETS WOMEN'S ORGANIZATION

In 2008, the Jets Women's Organization and Atlantic Health partnered to form the Atlantic Health Jets Women's Organization (AHJWO). Through this partnership, the AHJWO can accomplish its mission of working together to build goodwill in the tri-state community through active volunteer participation. The Jets Community Relations Department oversees the organization with the assistance of **Dana Glat** wife of the Jets team president, Taneka Bowles, wife of the Jets head coach and Betty Maccagnan, wife of the Jets general manager.

The AHJWO serves as a unique and positive outlet in the community on behalf of the New York Jets and seeks to team up with select charities to assist in maximizing the impact of their ATLANTIC HEALTH events. The work of the AHJWO would not be possible without the partnership with WOMEN'S Atlantic Health. ORGANIZATION



WALTER PAYTON MAN OF THE YEAR



Since 1970, the NFL has awarded the Walter Payton NFL Man of the Year award to recognize a player's off-the-field community service, as

MAN OF THE YEAR well as his playing excellence. The Jets award winner will receive \$50,000 to donate to the

501(c)(3) organization of his choice. The team's recipient is eligible to win the national Walter Payton Man of the Year Award and be recognized at a press conference during Super Bowl Week. The national winner will receive \$500,000 to donate to the 501(c)(3) organization of his choice. The Jets have had two national winners, Marty Lyons in 1984 and Boomer Esiason in 1995.

Winners (since 2001)

- 2001 Kevin Mawae, Offensive Lineman
- 2002 Mo Lewis, Linebacker
- 2003 Marvin Jones, Linebacker
- 2004 Kareem McKenzie, Offensive Lineman
- 2005 Kevin Mawae, Offensive Lineman
- 2006 Chad Pennington, Quarterback
- 2007 Jerricho Cotchery, Wide Receiver
- 2008 Tony Richardson, Fullback
- 2009 D'Brickashaw Ferguson, Offensive Lineman
- 2010 Tony Richardson, Fullback
- 2011 Dustin Keller, Tight End
- 2012 Brandon Moore, Offensive Lineman
- 2013 Kyle Wilson, Cornerback
- 2014 Muhammad Wilkerson, Defensive Lineman
- 2015 Eric Decker, Wide Receiver
- 2016 Brandon Marshall, Wide Receiver
- 2017 Quincy Enunwa, Wide Receiver

MARTY LYONS COMMUNITY SERVICE AWARD

Named after 2013 Ring of Honor inductee, Marty Lyons, the Marty Lyons Award is presented each year to a New York Jets player that gives from the heart through charity and community involvement (as voted by Jets staff). Lyons played the entirety of his 12-year NFL career with the New York Jets as a member of the feared "Sack Exchange." In 1984, Lyons was named the National Football League's Man of the Year and in 1990 the New York Jets renamed their Outstanding Community Service Award because of Lyons' commitment to the community.

Winners

- 1990 Marty Lyons, DL 1991 - Rob Moore, WR 1992 - Brad Baxter, FB 1993 - Bobby Houston, LB 1994 - Boomer Esiason, QB 1995 - Adrain Murrell, RB 1996 – John Paci, QB 1997 – Lorenzo Neal, FB 1998 – Leon Johnson, RB 1999 - Dwight Stone, WR 2000 - Ray Lucas, QB 2001 - Kevin Mawae, OL 2002 – Damien Robinson, S 2003 – Marvin Jones, LB
- 2004 Kareem McKenzie, OL 2005 - Kevin Mawae, OL 2006 - Erik Coleman, S 2007 - Jerricho Cotchery, WR 2008 - Tony Richardson, FB 2009 - D'Brickashaw Ferguson, OL 2010 - Brad Smith, WR 2011 - Dustin Keller, TE 2012 - Mike DeVito, DL 2013 - Kyle Wilson, CB 2014 - Kyle Wilson, CB 2015 - Willie Colon, OL 2016 - Quincy Enunwa, WR 2017 - Bryce Petty, QB

UNITED WAY HOMETOWN HERO

Established in 1994, the Gridiron Gala has raised more than \$28 million to help fund United Way of New York of New York City

City's impactful initiatives in strengthening the quality of early childhood education, reducing dropout rates and supporting at-risk youth in achieving academic success through the five boroughs of New York City. Each May, the United Way recognizes and honors a Hometown Hero at the Gala from the New York Jets who has made outstanding contributions to community service.



United Way

Presented by th

Winners (since 2006)

- 2006 Shaun Ellis, Defensive End
- 2007 Jonathan Vilma, Linebacker
- 2008 Jerricho Cotchery, Wide Receiver
- 2009 D'Brickashaw Ferguson, Offensive Lineman
- 2010 Dustin Keller, Tight End
- 2011 Tony Richardson, Fullback
- 2012 Brandon Moore, Offensive Lineman
- 2013 Kyle Wilson, Cornerback
- 2014 Muhammad Wilkerson, Defensive Lineman
- 2015 Quinton Coples, Linebacker
- 2016 Eric Decker, Wide Receiver
- 2017 Quincy Enunwa, Wide Receiver
- 2018 Kelvin Beachum, Offensive Lineman





STAFF DIRECTORY

CHAIRMAN & CEO

Christopher Johnson

Todd Bowles

Mike Maccagnan

Neil Glat

EXECUTIVE STAFF

Head Coach President General Manager

Senior Vice President, Business Affairs & General Counsel Chief Financial Officer Senior Vice President, Communications & Content

Senior Vice President, Corporate Partnerships Senior Vice President, Ticket & Premium Revenue, Strategy, & Development Fred Mangione Vice President, Premium Partnerships, Group, Inside Sales & Service Roberto Beltramini Vice President, Corporate Partnerships & New Business Ventures Vice President, Ticket Sales & Service

Vice President, Executive Producer Vice President, Player Personnel Vice President, Partner Management & Sponsorships Vice President, Human Resources & Administration Vice President, Security & Facility Operations Vice President, Events & Game Operations Vice President, Information Technology

COACHING STAFF

Assistant Head Coach | Inside Linebackers Offensive Coordinator | Quarterbacks Special Teams Coordinator **Defensive Coordinator** Defensive Quality Control Defensive Assistant Offensive Line | Run Game Coordinator Assistant Offensive Line Wide Receivers Head Strength & Conditioning Assistant Strength & Conditioning Assistant Defensive Line Outside Linebackers Assistant Special Teams Assistant Defensive Backs **Tight Ends** Offensive Assistant | Assistant Quarterbacks Assistant to Head Coach Assistant Strength & Conditioning Running Backs Defensive Line Offensive Assistant Defensive Backs Strength & Conditioning Seasonal Intern

FOOTBALL ADMINISTRATION

Manager, Football Analyst Administrative Assistant, Player Personnel Senior Director, Football Adminstration Senior Manager, Football Scouting Research Analytics Fooball Analytics Seasonal Intern

SCOUTING

Area Scout Director, College Scouting Area Scout Area Scout Area Scout National Scout National Scout Area Scout Pro Scout Coordinator, Pro Scouting Player Personnel Executive Area Scout Player Personnel Executive Coordinator, College Scouting Pro Personnel Seasonal Intern Player Personnel Seasonal Intern Player Personnel Seasonal Intern Scouting Seasonal Intern Player Personnel Seasonal Intern

Hymie Elhai Brian Friedman Eric Gelfand lan Lasher Jeff Fernandez Larry Fitzpatrick Chris Gargano

Brian Heimerdinger Jennifer Linn Jessica Mandler Robert Mastroddi Brian Mulligan Thomas Murphy

Mike Caldwell Jeremy Bates Brant Bover Kacy Rodgers Tim Atkins Robby Brown Rick Dennison David Diaz-Infante Karl Dorrell Justus Galac Joe Giacobbe La'Roi Glover Kevin Greene Jeff Hammerschmidt Steve Jackson Jimmie Johnson Mick Lombardi Jackie Lovett Aaron McLaurin Stump Mitchell Robert Nunn Jason Vrable Dennard Wilson Frank Failace

Jason Mulholland Christina Salvemini David Socie Brian Shields Jason Feldman

Evan Ardoin Jon Carr Andy Davis Bill Dekraker Alonzo Dotson Dom Green Jay Mandolesi Drew Morris Kevin Murphy Greg Nejmeh **Rich Snead** Johnathon Stigall Zach Truty Dan Zbojovsky Ray Agnew Andrew Dollak Eric Ellingworth Salim Powell Tyler Tettleton

ATHLETIC TRAINING

Assistant, Athletic Trainer Senior Director, Head Athletic Trainer Team Dietitian Assistant Athletic Trainer Athletic Training Seasonal Intern Athletic Training Seasonal Intern Athletic Training Seasonal Intern Athletic Training Seasonal Intern

COMMUNICATIONS

Assistant, Public Relations Senior Manager, Media Relations Director, Media Relations Senior Director, Public Relations Communications Seasonal Intern Communications Seasonal Intern **Communications Seasonal Intern**

COMMUNITY RELATIONS

Assistant, Community Relations Assistant, Community Relations & Youth Football Senior Director, Community Relations

CONTENT JETS 360

Senior Director, Jets 360 Productions Manager, Editor/Producer Senior Director, Content Strategy and Marketing Director, Digital Media Director, Broadcast and Multimedia Production Manager, Social Media Team Reporter/Producer Senior Manager, Digital Media Operations Manager, Video Editor/Motion Graphic Designer Marketing & Sales Editor/Producer Lead Photographer/Cinematographer Senior Content Producer Multimedia Editor/Producer Editorial Seasonal Contributor Multimedia Seasonal Contributor Multimedia Seasonal Contributor Multimedia Seasonal Contributor

CORPORATE PARTNERSHIPS & BUSINESS DEVELOPMENT

Director, Corporate Partnership Sales Senior Director, Corporate Partnership Sales Director, Corporate Partnerships Services Coordinator, Corporate Partnerships Services Director, Corporate Partnership Sales Director, Corporate Partnership Sales Manager, Corporate Partnerships Services Director, Sales Communication Director, Corporate Partnership Sales Assistant, Corporate Partnerships Services Manager, Corporate Partnerships Services Director, Corporate Partnership Sales

EQUIPMENT

Manager, Equipment Manager, Equipment Director, Equipment Equipment Seasonal Intern Equipment Seasonal Intern Equipment Seasonal Intern

EVENTS & GAME OPERATIONS

Senior Manager, Events & Game Operations Assistant, Fan Engagement Assistant, Fan Engagement and Game Presentation

FACILITIES OPERATIONS

Manager, Office and Mail Services Facility Technician Manager, Office and Mail Services Facility Technician Director, Facility Operations Facility Technician **Facility Technician**

Ezron Bryson John Mellody Nicolette Newquist Dave Zuffelato Dvlan Baker Miranda Boucard Benjamin Rouah Kevin Shubow

Danielle Bonnett Nikolaos Filis Meghan Gilmore Jared Winley Chris Brannon Joseph Hooven Dominique Page

Madison Brown Elijah Hodges Jesse Linder

Fric Allen Seth Bradley Jessica Ciccone Rael Enteen Chad Freeman Kevin Kline Olivia Landis Tony Mancuso Tyler Pino Matt Sitkoff Dan Szpakowski Chris Ubbens David Vega Ethan Greenberg Bri Harvey Frank Lazar Jack Radutzky

Andrew Agro

Tracy Belmear Sandra Osipowitz Heather Garces Dan Kaufmann Kevin Leibowitz Mary Cate McGillicuddy Melissa Montuori Brooks Neal Alexa Scicchitano Kelli Sinclair Dan Tonelli

> Vito Contento Jim Gallione Gus Granneman William Bliss Nathan Mason Armando Taddei

Jack Holmgren Ashley Kirby Tom Monaelli

Robert Fanelli Harvey Flatt Mark Garcia James Hadzimichalis Mike Lebet Thomas Loosse Eugene Martel



STAFF DIRECTORY

FAN COMMERCE

Senior Director, Fan Commerce Fan Commerce Seasonal Intern

FIELD & GROUNDS

Assistant, Field & Grounds Director, Fields & Grounds Assistant, Field & Grounds Assistant, Field & Grounds

FINANCE | STRATEGY

Senior Director, Finance Senior Manager, Accounting Sr. Manager, Database Analytics & CRM Business Analyst Administrator, Accounts Payable Senior Director, Finance & Analytics Business Analyst Senior Manager, Strategy Staff Accountant

FLIGHT CREW

Director, Flight Crew

HUMAN RESOURCES & ADMINISTRATION

Coordinator, Human Resources Receptionist Executive Assistant to President Executive Assistant, Business Operations Senior Manager, Payroll and Benefits

INFORMATION TECHNOLOGY

Lead Application Developer Director, Application Development Junior Application Developer Senior Director, Network Services Senior Manager, Information Security/Infrastructure System Support Specialist System Support Specialist Information Technology Seasonal Intern

LEGAL

Manager, Legal Affairs

MARKETING

Graphic Designer Senior Manager, Marketing Senior Director, Marketing Manager, Strategy and Operations, Jets Rewards Senior Manager, Creative Services

MEDICAL

Dentist Opthtmologist Opthtmologist Team Orthopedist Chiropractor Director of Internal Medicine Orthopedic Surgeon | Head Team Physician Associate Team Internist Team Orthopedist

PLAYER DEVELOPMENT

Senior Manager, Player Development Director, Player Development

PREMIUM PARTNERSHIPS & SUITE SALES

Manager, Premium PartnershipsSenior Manager, Premium PartnershipsSenior Manager, Suite ServiceKaManager, Premium PartnershipsDirector, Premium PartnershipsManager, Premium PartnershipsManager, Premium PartnershipsDirector, Premium PartnershipsDirector, Premium PartnershipsDirector, Premium PartnershipsSenior Manager, Premium PartnershipsSenior Manager, Premium PartnershipsCoordinator, Premium PartnershipsCoordinator, Premium PartnershipsSeles, Service & Operations

Chris Pierce Kristina Pagano

Seth Defouw Blake Hoerr Daniel Land Chris Vasely

Elaine Chen Ed Feeley Jared George Ashley Goodin Theresa Hunziker John MacCarter Phil Mayer Amanda Roman Justin Schain

Denise Garvey

Sarah Blanos Michelle Clifford Jocelyn Gaskins Lauren Reed Kachana Wilder

Matthew Capogrosso Paul Marsh Chris Miller Steven Piazza Donald Schnaars Jazmin Severino Mike Susin Jerry Hykey

Kelly Richardson

Mike Baron Jessica Blank Tim Kemp Phillip Pollack Joe Rey

Dr. John Carollo Dr. David Chu Dr. Peter Hersh Dr. Elliott Hershman Dr. Jason Levy Dr. Damion Martins Dr. Ken Montgomery Dr. Dean Padavan Dr. Andrew Willis

Montelle Sanders David Szott

T.J. Abone Anthony Bulak Katherine Daugherty John Ehrline Mitch Hall Ryan Henderson Christopher Orechia Tim Reinhart Brad Rittle Joe Siegel s Joe Siniscalchi

SECURITY Security Officer

Security Officer Security Officer Security Officer Senior Manager, Security Security Officer Security Officer

TEAM OPERATIONS

Manager, Team Operations Director, Football Operations Manager, Team Operations Team Operations Seasonal Intern

TICKET OPERATIONS

Senior Director, Ticket Operations Director, Ticket Operations Box Office Seasonal Intern

TICKET SALES

Manager, Group Sales Director, Ticket Sales Operations & Service Manager, Client Relations Coordinator, Ticket Sales Operations & Service Account Executive, Ticket Sales & Service Coordinator, Ticket Sales Operations & Service Account Executive, Group Sales Manager, Corporate Group Sales Senior Account Executive, Group Sales Assistant, Client Relations Senior Account Executive, Group Sales Assistant, Ticket Sales Operations & Service Manager, Ticket Sales & Service Account Executive, Ticket Sales & Service Senior Account Executive, Group Sales Director, Group Sales Senior Account Executive, Ticket Sales & Service Coordinator, Client Relations Coordinator. Client Relations Senior Account Executive, Ticket Sales & Service Account Executive, Group Sales Senior Account Executive, Ticket Sales & Service Director, Client Relations Account Executive, Group Sales Manager, Group Sales Senior Account Executive, Group Sales Senior Manager, Ticket Sales & Service Coordinator, Client Relations Account Executive, Ticket Sales & Service Account Executive, Group Sales Ticket Sales and Service Seasonal Intern

VIDEO / FOOTBALL

Manager, Video Assistant, Video Director, Video Assistant, Video Video Seasonal Intern Video Seasonal Intern Tony Aviles Tracy Bennett Bill Carroll Eddie Cocozza Thomas D'Ambola Dom DiAndrea Curt Jones Tom McCauley Danny McNamara Buddy Nocerino Craig Perrelli Joe Pizzi Kirwan Young

Rich Bedell Aaron Degerness Mari Jo Kohler Michael Bachman

Jeff Hecker Michele Spadavecchia Henry Kabus

Sara Alparone Jared Angelozzi Natasha Arena Keith Bahnsen Matthew Bell Bill Bonney Malcolm Bremer Jason Cohen Drew Evangelista Alex Fuccillo Tom Giulietti Matthew Goldberg Richard Guralnik Chelsea Klein Lauren Krug William Lamont Roberto Luciano Jacqueline Malleo Dominique Mandelberg Ted Mangione Henry Messinger Christina Muller Nadege Pluviose Christopher Ruoff Samantha Santucci Jonathan Smaldon Jason Solomon Marissa Sparno Jeremy Steinman Kailyn Touhey Matthew Zakrzewski

> Ryan Darcey James Montalbano Ryan O'Heir Evan Rugel Jim Gilchrist Joseph Lozito

EXECUTIVE Staff



2018 NEW YORK JETS MEDIA GUIDE DE NEWYORKJETS.com • @NYJETS • @NYJETSPR



CHRISTOPHER JOHNSON

JETS: 19th

CHAIRMAN & CEO

Christopher Wold Johnson has been an owner of the New York Jets since 2000. A fourth-generation member of the founding family of Johnson & Johnson, Christopher assumed the role of Chairman & CEO following his brother Woody's appointment as the United States Ambassador to the United Kingdom prior to the 2017 season.

While winning cannot come quickly enough, Johnson's focus is sustained success.

"The idea is to win year-after-year, to be one of those great franchises that seem to go from year-to-year-to-year and they are there for a decade," Johnson said following his first season as Chairman & CEO. "We want to be in that conversation."

2017 was a season of transition for the organization. Through it all, Johnson saw unity, improvement and a plan. These factors inspired him to extend the contracts of General Manger Mike Maccagnan and Head Coach Todd Bowles.

"The players saw something special happening to this team within that locker room," said Johnson following the year. "I think most of us see it. I'm in that locker room with them. Something special is happening there - there's so much to look forward to on this team with this core we have. We have a chance to build on that."

The 2017 season also saw Johnson develop a strong bond with his players and he worked closely with them to constructively advance social justice initiatives. He regularly met with the team's leadership council to discuss these matters and serve as a resource. Moreover, he accompanied Josh McCown, Kelvin Beachum and Demario Davis in December 2017 to the Bronx public defender's office to learn about challenges facing the criminal justice system. In February 2018, he joined the players in sending a letter to New York Governor Andrew Cuomo advocating for bail reform.

Engaged in all aspects of the organization, Johnson places an emphasis on the team's year-round commitment to the community, primarily through the New York Jets Foundation which funds programs that look to positively influence the lives of young men and women in the tri-state area through the promotion of fitness, youth football support and the prevention of bullying, particularly in disadvantaged communities. Among the charities supported by the Foundation is the club's trail-blazing anti-bullying program, Jets Tackle Bullying. The program aims to tackle all forms of bullying by raising awareness, providing tools for educators and preventing bullying for kids and teens.

A dedicated proponent of autism research and awareness, Johnson works closely with the Johnson Center for Child Health & Development. The center, named for his mother, Betty, aims to advance the understanding of childhood development through clinical care, research and education, as well as raise awareness on Autism Spectrum Disorder and identify medical research to unlock better treatments for children and young adults affected by this condition.

Johnson is also active in various educational endeavors and local philanthropy, supporting a range of initiatives, including charter school construction, as well as encouraging public discourse and exchange of ideas through debating societies. On a national level, Johnson donated \$1M on behalf of the Jets to the American Red Cross in the wake of the devastation caused by Hurricane Harvey.



NEIL GLAT

Neil Glat is in his seventh season with the Jets after being named President in April 2012. Glat reports directly to Jets Chairman and CEO, Christopher Johnson, and oversees all elements of team business operations.

Since joining the Jets, Glat and his senior staff have focused on improving the fan/consumer experience (especially at the stadium) and deepening the team's connections with its passionate fan base, while striving to be best-in-class in all areas of the sports business. To that end, Glat has looked to elevate the organization's gameday and off-field activities through positive relationships with business partners and community leaders. These efforts have led to many new and innovative initiatives, such as PilotVision (an in-stadium second screen experience) and the technology-driven Jets Rewards program (including digital ticketing and Jets Cash), which have resulted in an improved gameday experience at MetLife Stadium and enhanced fan benefits. Other initiatives have included award-winning virtual reality offerings, a state-of-the-art mobile app, novel ticketing approaches and products such as the Boarding Pass, the Jets Fan Hall of Fame, new television shows on WCBS ("Jets Late Night"), SNY ("Jets Pre-Game Live"), and Facebook Watch ("One Jets Drive"), and the launch of Jets 360. Jets 360 is a comprehensive content platform that gives fans greater access to the team through enhanced storytelling and video quality across all digital and social platforms as well as via the team's television partners. The Jets recently were recognized as "The Most Innovative Sports Team" by SportTechie, a leading sports and technology digital publication, as well as one of the "Best Places to Work in New Jersey 2018" by NJ Biz.

During Glat's tenure, the team implemented a year-round fan engagement calendar that has resulted in increased fan participation and partner involvement at events like Jets House, Draft parties, Taste of the Jets, Town Hall, and Movie Night. The team advanced strategic partnerships with leading companies and entities such as Anheuser-Busch, Atlantic Health, CBS, Dell-EMC, ESPN, JetBlue, M&T Bank, MetLife, New York University, Pepsi, Porsche, SAP, SNY, Ticketmaster, Toyota, Verizon, and Visa, among many others. Glat has fostered programs that strengthen the team's relationships with Jets alumni, including Legends Community Weekend and Homecoming, and business partners through the Jets Partner Alliance.

JETS: 7th

Glat has led community-based initiatives, including a heralded partnership with STOMP Out Bullying designed to raise awareness about the devastating impact of bullying in local schools. The team hosted educators for the past few years at the Jets Tackling Bullying Symposium, highlighting the latest trends and best practices in anti-bullying, and recently funded digital training tools for educators in conjunction with the New York City Department of Education.

Prior to joining the Jets, Glat was the National Football League's Senior Vice President of Corporate Development. Glat headed a department responsible for League strategic initiatives, Club business development, stadium development, and new business opportunities. Glat's Club business development activities entailed initiating and overseeing the League efforts to help generate business growth for all 32 NFL Clubs. His stadium development activities included advancing numerous successful new stadium projects and the League's multi-billion dollar G-3 and G-4 stadium financing programs. Also, he negotiated numerous commercial transactions, including secondary ticketing deals with Ticketmaster which led to the creation of the NFL Ticket Exchange, and conceptualized and secured approval for the launch of the NFL venture capital fund. Glat worked at the NFL from 1997-2012.

Prior to the working at the NFL, Glat worked as a management consultant at McKinsey & Company and as an investment banker at Dillon, Read & Co.

Glat currently serves as a Board Member of the New York City Chapter of the National Football Foundation, is a Committee Member for the UJA-Federation's Sports for Youth initiative, and recently joined the newly formed Anti-Defamation League Sports Leadership Council. He has also been an active member of the Wharton Sports Business Initiative (WSBI) Alumni Advisory Board. In addition, Glat was a two-time selection for the Street & Smith's Sports Business Journal Forty Under 40 award.

Glat received a J.D. from Harvard Law School and a B.S. in Economics from the Wharton School at the University of Pennsylvania. He is a native of Westchester County, NY, and he is married and has twin daughters.

HYMIE ELHAI

JETS: 19th Season

SENIOR VICE PRESIDENT, BUSINESS AFFAIRS & GENERAL COUNSEL

Hymie Elhai is in his 19th year with the Jets and fourth as senior vice president, business affairs and general counsel. Elhai was elevated to this position after three years as the organization's vice president of business affairs and general counsel. Elhai was hired full-time in 2002 as the manager of legal affairs and business development after beginning his career at the Jets as an intern in the summer of 2000.

In his current capacity, Elhai is responsible for all legal aspects of the team, including sponsorship, licensing, event, new media, production and broadcasting agreements, and all employment related matters. Elhai is also responsible for ensuring compliance with NFL regulations and policies related to corporate sponsorship, licensing and advising on relevant corporate legal issues, for both the team and MetLife Stadium.

Additionally, Elhai oversees certain business related functions of the Jets, including Human Resources and Community Relations. He is also involved in the strategic planning for the revenue generating aspects of the organization and MetLife Stadium. In 2016, Hymie was a Sports Business Journal Forty Under 40 honoree.

A graduate of Rutgers Law School and The Johns Hopkins University, where he played football and baseball, Elhai resides in Hoboken, New Jersey.

Now in his ninth year with the New York Jets, Brian Friedman is responsible for all strategic planning and financial oversight of the team's business operations and its interests in MetLife Stadium. He also manages all the daily accounting and treasury operations for the organization, as In

JETS: 9th Season

BRIAN FRIEDMAN

CHIEF FINANCIAL OFFICER

finance roles of increasing responsibility at Polo Ralph Lauren. Friedman began his career at Price Waterhouse and is a certified public accountant.

Friedman currently teaches Sports Accounting and Finance in the Graduate Sports Management Program at Columbia University. He has a degree in Economics and Business Management from Cornell University and an MBA from Columbia University. He lives in Monmouth County, NJ with his wife, Diane, and their three children.

well as all internal and external reporting to the NFL and various other agencies. addition, he oversees information technology and practice facility operations. Prior to joining the Jets, Friedman was the Chief Financial Officer of Blissworld. LLC. the owner and operator of Bliss spas and seller of a full line of skin care products. At Bliss, he was responsible for all financial operations and new business development. Before joining Bliss, he was the senior director of finance for the Columbia House Company and prior to that held several





ERIC GELFAND

SENIOR VICE PRESIDENT, COMMUNICATIONS & CONTENT

Eric Gelfand, who is in his third season with the Jets, is the team's senior vice president, communications and content. Gelfand, who has over 20 years of experience as a communications brand strategist for some of the most notable sports, media, and entertainment properties, is responsible for the strategic development and execution of all team communication strategies. In this capacity, he oversees the media relations department, manages communications relating to fan initiatives, community relations and business activities, and all matters relating to football. Gelfand is also responsible for the organization's media assets, including the development and management of its television and radio programing and partnerships, as well as the organization's digital and social assets.

During his tenure in the organization, Gelfand has implemented key new initiatives that have helped to increase the team's profile both on and off-the-field. These include an annual Gameday Media Upfront event designed to highlight key team initiatives for the upcoming season, unique partnership announcement rollouts, and the creation of a trailblazing influencer program. He has also spearheaded the content department's expansion and focus of episodic franchises across its social and digital platforms through the creation of new, signature series, building upon its award-winning storytelling acumen.

Prior to joining the Jets, Gelfand was the senior vice president of communications and brand strategy for Legends, the venue-solution company co-owned by the New York Yankees and Dallas Cowboys. While there he was responsible for the development and execution of Legends' communications, public relations, brand strategy and creative services across all of the company's divisions. Prior to joining Legends, he served as the senior vice president, communications for SCP Worldwide where he was responsible for the strategic media positioning and branding for its holdings including the St. Louis Blues and Real Salt Lake, while also serving as the primary spokesperson for the company. Gelfand's career includes 12 years at Madison Square Garden in a variety of departments as vice president, public relations including MSG Networks, Corporate Communications and Sports Properties where he played a key role in the development and growth of the company's media assets as well as its college basketball and boxing franchises. Gelfand holds a BA in political science from the University of Delaware.

<image>

JETS: 5th Season



SENIOR VICE PRESIDENT, CORPORATE PARTNERSHIPS

Ian Lasher is now in his fifth year with the Jets after joining the organization in February 2014 as senior vice president, corporate partnership. His responsibilities include overseeing the corporate sponsorship sales, partner activation and media ad sales relationships. Prior to joining the Jets, Lasher spent 21 years in sales and marketing with ESPN and the National Hockey League.

IAN LASHER

Lasher holds a bachelor's degree from Adelphi University. He resides in Bergen County, NJ with his two sons.



FRED **MANGIONE**

SENIOR VICE PRESIDENT, TICKET AND PREMIUM REVENUE, STRATEGY & DEVELOPMENT

Fred Mangione is in his second season with the Jets after being named the senior vice president of ticket and premium revenue, strategy and development in April 2017. In his first season, he led the implementation of new revenue strategies, as well as improving the fan experience through new initiatives including fan-friendly ticket strategies, mobile ticketing and expanding the affinity program.

Prior to joining the Jets, Mangione spent the last 18 years with the Brooklyn Nets organization, most recently as the chief of staff at Brooklyn Sports & Entertainment, where he oversaw the strategic development and implementation of business operations, programming, marketing, and ticket sales for Barclays Center, the Brooklyn Nets, the New York Islanders, the Long Island Nets, and NYCB Live, home of the new Nassau Veterans Memorial Coliseum. He was instrumental for bringing world-class sports and entertainment to Barclays Center, such as the ACC Men's Basketball Tournament, NBA Draft, MTV Video Music Awards, and the Rock and Roll Hall of Fame Induction Ceremony. He also played an integral role in the Nets' relocation to Brooklyn in 2012, which bought a major sports team to the borough since the Dodgers left in 1957.

Prior to being named the chief of staff of Brooklyn Sports & Entertainment, Mangione held several high-ranking positions throughout his tenure with the Nets and Barclays Center, including chief operating officer, chief marketing officer, and chief revenue officer.

A native of Jefferson, NJ, and graduate of Centenary University, Mangione resides in Glen Rock, NJ, with his wife, Jennifer, and two children, Madeline and Mason.





JETS: 16th Season

ROBERTO BELTRAMINI

VICE PRESIDENT, PREMIUM PARTNERSHIPS, GROUP, INSIDE SALES AND SERVICE

Roberto Beltramini is in his fifth year with the Jets, originally joining the organization in April 2014 as vice president, premium partnerships, sales and service. In 2016, he took on the increased responsibility of overseeing two additional business units as the vice president, premium partnerships, group and inside sales and service. In his current role, his primary responsibility is to guide strategy, product innovation and execution for these three revenue streams. Prior to joining the Jets, Beltramini spent 12 years with the New York Mets in premium, sponsorship and ticket sales. He most recently served as the Mets senior director of premium sales. His responsibilities included overseeing the sales and service of all luxury suites and premium areas for Citi Field. He guided the development and implementation of the premium

sales strategy. He was responsible for driving product innovation in all suite and club seating areas. He also oversaw the execution and activation of the hospitality partnerships for corporate sponsors.

Beltramini is a graduate of Marymount Manhattan College and currently resides in Manhattan, New York.

JEFF FERNANDEZ

VICE PRESIDENT, CORPORATE PARTNERSHIPS & NEW BUSINESS VENTURES

Now in his 16th year with the Jets, Jeff Fernandez is responsible for leading the partnership sales team that creates strategic corporate alliances, driving revenue for the organization and developing new business ventures and innovative projects that enhance Jets fan engagement. Fernandez previously served as director of marketing partnerships for the Buffalo Bills from 1999-2001 and at Huizenga Sports & Entertainment Group in Ft. Lauderdale, FL, from 1995-99, where he sold sponsorships for the Miami Dolphins, Florida Panthers, Marlins and **SportsChannel** Florida Florida. He also served as vice president of marketing partnerships for Indianapolis Motor Speedway and the Indy 500 from 2001-03.

Fernandez has a bachelor's degree in economics/applied mathematics from Brown University and earned a master's degree in education and sports administration from University of Miami. Fernandez and his wife, Tracy, have a son, Matthew, and a daughter, Ciaran.





LARRY FITZPATRICK

VICE PRESIDENT, TICKET SALES & SERVICES

Larry Fitzpatrick is in his 10th year with the Jets and third as vice president, consumer sales and services. Prior to his current role, he served as a senior director for three years.

Fitzpatrick joined the Jets in January 2009, as manager of consumer sales and service, part of the sales and service team tasked with transitioning season ticket holders into MetLife Stadium. Promoted to director of consumer sales and service in September 2009 and to senior director in July 2012, he manages the consumer sales and service team's daily interactions with Jets season ticketholders. Prior to joining the Jets, Fitzpatrick was vice president of ticket sales and service for the New York Islanders Hockey Club for 10 seasons. He graduated from Providence College in 1992 with a degree in Business Management. He is originally from North Merrick, NY.

CHRIS GARGANO

VICE PRESIDENT, EXECUTIVE PRODUCER

Chris Gargano is in his ninth year in the NFL and third with the Jets as vice president, executive producer. He oversees JETS 360, which is responsible for all Jets produced content – including video production, social media and editorial – in an effort to provide football fans an all-access pass to unique, engaging, quality content over a variety of platforms. Through social media, the team's website and television, fans get everything from an up-close-and-personal look at the action, to real-time news, stylized photos and videos and in-depth feature television programming.

Prior to joining the Jets, Gargano was the senior director of SFG Productions and Entertainment for the San Francisco Giants for eight seasons. Before working for the Giants, he was the director of broadcasting for the Oakland Raiders for six seasons. Prior to that, he was a reporter, anchor, producer and executive producer at broadcast stations around the country.

Gargano graduated from St. Mary's College of California with a BA in communications and a master's degree in leadership studies.









JENNIFER LINN

VICE PRESIDENT, PARTNER MANAGEMENT & SPONSORSHIPS

Jennifer Linn, now in her 20th year with the organization, begins her second as vice president, partner management & sponsorships. Originally starting with the Jets as an intern in 1999, she assumed a full-time position in the marketing department in 2000.

In 2002, Linn was promoted to senior manager and transitioned into the sponsorship department that helped lead the efforts of building a new Jets stadium and training facility. She was promoted to director of corporate partnerships in 2004 and later senior director in 2007.

Linn was a member of the Facility Advisory Committee responsible for building the new Atlantic Health Jets Training Center that opened in 2008 and responsible for leading the hospitality efforts for MetLife Stadium that opened in 2010, specifically the Jets Green Room. Currently, Linn and her staff manage all corporate partnerships for the Jets. This includes activating promotional rights, in-stadium digital signage, radio, television, digital and social media, print, special events and game day activations. She is also responsible for managing all aspects of corporate and department hospitality, which includes the Jets Green Room hospitality suite. She also supports the sponsorships sales team with renewal efforts and strategies.

In 2014, Linn developed the Jets Partner Alliance, which is a B2B network for Jets corporate and suite partners.

Linn graduated from St. John's University with a bachelor's degree in sports management. Linn and her husband, Billy, have two daughters, Ella and Ava, and one son, Will.



JETS: 7th Season

JESSICA MANDLER

VICE PRESIDENT, HUMAN RESOURCES & ADMINISTRATION

Jessica Mandler, now in her seventh year with the Jets, begins her third as vice president of human resources and administration after previously serving as the senior director of human resources and administration.

In her current role, she is responsible for all aspects of human resources across the organization, in addition to working closely with the stadium on HR related matters. She also serves as the Jets liaison with the NFL on the execution of all League-wide employee initiatives. Before joining the Jets, Mandler worked in human resources for the National Basketball Association and most recently in human resources for Samsung Electronics.

Mandler graduated from Ramapo College (NJ) with a bachelor's degree in psychology. She resides in Wayne, New Jersey with her husband, Brian and their two children.



ROBERT MASTRODDI


VICE PRESIDENT, SECURITY & FACILITIES OPERATIONS

Robert Mastroddi is in his 15th year, seventh as a vice president, with the New York Jets and is responsible for all phases of football and business security as well as facility operations at the Atlantic Health Jets Training Center (AHJTC).

In his role, Mastroddi is responsible for security at training camp, all games and is the direct liaison to local, state and federal law enforcement, as well as the National Football League and MetLife Stadium on all security-related matters. He is also responsible for the analysis and evaluation of the AHJTC infrastructure in order to identify maintenance and renovation issues. Prior to joining the Jets, Mastroddi served 20 years with the New York Police Department. In 2002, he was designated security liaison for the governor, where he provided and maintained all personal security functions

for Governor George Pataki in New York City. From 1999-2002 and subsequent to 9/11, Mastroddi served as director of security and intelligence for the Office of Emergency Management (OEM). At OEM, he was tasked with assisting in the establishment of site security operations for local and federal command centers, where he oversaw the daily operations of a large security detail comprised of law enforcement officers from across the nation. He closely assisted the OEM commissioner with interagency response operations associated with the crash of American Airlines Flight 587 and the anthrax attack on media outlets the same year.

He and his wife, Kim, have a daughter, Larissa, and a son, R.J.






VICE PRESIDENT, EVENTS & GAME OPERATIONS

Brian Mulligan is in his 19th year with the Jets and second as vice president of events and game operations. He currently is responsible for managing the fan experience for Jets home games at MetLife Stadium, including parking, stadium operations, pregame and in-game entertainment, halftime shows and special ceremonies. He is also the Jets Gameday liaison to the NFL Gameday Command Center.

Mulligan started as an intern with the organization in 1997 as an intern with the club's interactive theme park "Jets Fest." Since being hired full-time in 2000, he helped transform Jets Gameday and Events, while also playing a key role in the development and operation of both, MetLife Stadium and the Atlantic Health Jets Training Center. In addition, he oversees all Jets fan engagement platforms, including training camp, the Annual Kickoff Luncheon, Draft Events and other special events. He also helped create and manages the Jets Legends Program.

A native of North Bellmore, New York, Mulligan is a graduate of the University of Massachusetts Amherst with a degree in sports management. Mulligan and his wife, Denise, were married in 2007, and have two children, Brady and Bryleigh.





THOMAS **MURPHY**

VICE PRESIDENT, INFORMATION TECHNOLOGY

Thomas Murphy is in his 20th year with the Jets and seventh as the vice president of information technology.

Murphy is responsible for the design, development and implementation of all organizational information systems, software applications, IT support and infrastructure systems. In addition to his responsibilities with the Jets, Murphy oversees all technology at The Johnson Company.

In 2010, Murphy's responsibilities extended to MetLife Stadium. He worked closely with the National Football League to make Super Bowl XLVIII at MetLife Stadium a technological success. He was the Jets lead on the WiFi system upgrade to allow media, participating teams and fans to enjoy an unprecedented digital experience. During his tenure, Murphy has helped make other significant moves: in 2008 when the team relocated to the Atlantic Health Jets Training Center, as well as, in 2011 when he was the technology project manager relocating The Johnson Company to a new state-of-the-art facility.

Born and raised in Island Park, New York, Murphy and his wife, Beth, have a daughter, Marie Elizabeth, and a son, Thomas Harrison.

PERSONNEL Staff



NEWYORKJETS.com • @NYJETS • @NYJETSPR 🎶 2018 NEW YORK JETS MEDIA GUIDE



MIKE MACCAGNAN

HOMETOWN: Hightstown, NJ >>> COLLEGE: Trinity College >>> NFL EXPERIENCE: 25th • JETS: 4th

Entering his fourth season as general manager, Mike Maccagnan continues to reshape a roster he inherited in 2015 with a keen emphasis on building through the draft, while focusing on the long-term objective of constructing a team that consistently contends for the playoffs.

"Our goal is to be a team that competes for the playoffs on a consistent basis," said Maccagnan. "Our plan is to build the nucleus of this team through the draft. This core group of young players will be our foundation and, ideally, we want to have a good group of veterans. Some of these veterans can be players that have been with us for their entire career. Some of these players will be veterans that we've added through free agency. We're all on the same page and success can't happen fast enough for any of us, but we also recognize that it will take time to do it right. Every decision we make will be based on what's best for the team in the short term and the long term."

In his four drafts with the Jets, Maccagnan has selected 28 players – at least one at every position group – including defensive lineman Leonard Williams, young starters in safeties Jamal Adams and Marcus Maye, linebackers Darron Lee and Jordan Jenkins, right tackle Brandon Shell and punter Lachlan Edwards. Undrafted free agent wide receiver Robby Anderson has also blossomed into a starter.

As the 2018 Draft approached, Maccagnan demonstrated the foresight to position the team more than a month before the draft and completed a trade with Indianapolis to secure the third overall pick that eventually was used to select quarterback Sam Darnold. Prior to the 2017 regular season, Maccagnan acquired a second-round choice in the 2018 NFL Draft and wide receiver Jermaine Kearse from Seattle in exchange for defensive lineman Sheldon Richardson. The second-round pick was one of three used to complete the trade with Indianapolis for the pick used for Darnold. Maccagnan has shown the ability to maneuver throughout the Draft, trading 12 times in his four drafts, executing transactions to move up and down, as well as in and out of rounds. During the 2017 Draft, he completed five trades, increasing the team's total draft choices from six entering the Draft to nine at its conclusion, while also adding a selection in the 2018 Draft. In 2017, following the difficult decision to part ways with a number of veteran players, including Eric Decker, David Harris, Brandon Marshall, Nick Mangold and Darrelle Revis, Maccagnan's saw his first and second-round selections, safeties Adams and Maye, become the first pair of rookie teammates to start every game at safety since the NFL merger in 1970. The duo also ranked first and second respectively in tackles among all NFL rookie secondary players, according to press box stats. Additionally, Adams earned consensus all-rookie recognition for his efforts.

GENERAL MANAGER

Adams' recognition continues a favorable trend for Maccagnan's firstround selections. Lee was named all-rookie by NFL.com in 2016, while Williams was a consensus all-rookie selection in 2015 and earned a trip to play in the 2016 Pro Bowl. Since entering the league in 2016, Edwards' 57 punts inside the 20-yard line rank 10th in the league. Additionally, Edwards set an NFL overtime record with a 70-yard punt versus Jacksonville in 2017. Despite going undrafted, Anderson's 1,528 receiving yards are the most in a player's first two years in Jets history since Keyshawn Johnson racked up 1,807 during the 1996-97 seasons. In 2016, Anderson topped all NFL rookies with 20 or more receptions in yards per catch and ranked sixth among all rookies in receptions and receiving yards.

In his first season as a General Manager (2015), Maccagnan was named NFL Executive of the Year by the Pro Football Writers Association after he acquired seven new starters, all of whom played roles in helping the team win 10 games - six more than the previous season. Two (Brandon Marshall & Darrell Revis) of the seven new starters earned Pro Bowl recognition in 2015. Marshall, who was acquired for a 2015 fifth-round draft pick, earned team MVP honors and established club records for receptions (109) and receiving yards (1,434) while he tied the Jets record for most receiving touchdowns (14). Revis, who signed as an unrestricted free agent, led the club with nine takeaways (five interceptions and four fumble recoveries), tied for second most in the NFL.

MIKE MACCAGNAN

In 2016, the Jets used an NFL-record-tying 75 players (including 49 different starters) en route to a 5-11 finish.

Prior to his arrival in Florham Park, Maccagnan spent more than 20 years in scouting, including the last four as the director of college scouting for the Houston Texans, originally joining the team in 2000 shortly after the expansion franchise was awarded. One of Charley Casserly's original hires as Texans general manager, he spent his first 10 seasons with the club as the coordinator of college scouting before twice being promoted by current general manager Rick Smith, first to assistant director of college scouting in 2010 and then to director of college scouting the following season.

Prior to his departure, he had a hand in every draft in Texans franchise history, selecting or signing an undrafted rookie free agent Pro Bowler at every position group with the exception of quarterback and specialist. RB Arian Foster (undrafted rookie free agent), WRs Andre Johnson (first-round pick) and Jacoby Jones (third-round pick), TE Owen Daniels (fourth-round pick), LT Duane Brown (first-round pick), DE J.J. Watt (first-round pick), DE Mario Williams (first-round pick), DE Jason Babin (first-round pick), LBs Brian Cushing (first-round pick) and DeMeco Ryans (second-round pick), CB Tramon Williams (undrafted rookie free agent) and S Glover Quin (fourth-round pick) were added to the roster and each went on to make at least one Pro Bowl appearance in their careers.

Despite selecting just two offensive linemen before the third round since 2008, Maccagnan helped add talent to a position group that cracked the top 10 in fewest sacks allowed (eighth), rushing yards (eighth) and fewest turnovers (10th). In 2014, 65 percent of the Texans offensive line starters joined the team as a result of the draft or as undrafted rookie free agents.

Maccagnan began his career in the NFL as a training camp intern with the Washington Redskins (1990) and later re-joined the team in 1994 as a college scout before spending the next five seasons as a pro scout.

Prior to returning to Washington, Maccagnan served as a league scout for the World Football League at its office in Dallas, joining the London Monarchs the following year for the team's championship run. He also spent time in the Canadian Football League, first with the Ottawa Rough Riders and later with the Saskatchewan Roughriders.

Married to wife, Betty, Maccagnan is a native of Hightstown, NJ, and holds a bachelor's degree in economics from Trinity College.

FLIGHT PLAN

| New York Jets | 2015-Present |
|---|---------------------|
| General Manager | 2015-Present |
| Houston Texans | 2000-14 |
| Director of College Scouting | 2011-14 |
| Assistant Director of College Scouting | 2010 |
| Coordinator of College Scouting | 2000-09 |
| Washington Redskins | 1990, 94-99 |
| Pro Scout | 1995-99 |
| College Scout | 1994 |
| Scouting Department Intern | 1990 |
| Saskatchewan Roughriders CFL | 1994 |
| Director of Scouting | 1994 |
| Ottawa Rough Riders CFL | 1993 |
| Director of Scouting and Director of Player Personnel | 1993 |
| London Monarchs WLAF | 1991 |
| Scout | 1991 |
| World Football League | 1990 |
| League Scout | 1990 |





JETS: 2nd Season

BRIAN HEIMERDINGER

VICE PRESIDENT, PLAYER PERSONNEL

Brian Heimerdinger is in his fourth year with the Jets and second as vice president of player personnel. In his current role, Heimerdinger oversees both the college and pro personnel departments while assisting with player contract negotiations. Heimerdinger joined the Jets after spending three seasons as a scout and player personnel analyst for the St. Louis Rams. During his time with the Rams, his responsibilities included evaluating NFL rosters and completing positional crosschecks of quarterbacks, tight ends and wide receivers for free agency. He also helped prepare advance scouting reports for the offensive and defensive coaching staffs, helped maintain waiver wire transactions and helped execute free agent workouts. As an area scout for the Rams, he was in charge of the Southwest region, and during

draft preparation he cross-checked all wide receivers across the country. Prior to joining the Rams, he worked as a scouting intern for two seasons with the Houston Texans (2010-11). During his time with the Texans, he worked with current Jets General Manager Mike Maccagnan.

Heimerdinger is the son of the late Mike Heimerdinger, who spent 16 years as an NFL assistant coach in Denver, Tennessee, and the Jets. He played wide receiver at Colorado State and transferred to University of Northern Colorado to finish his collegiate career.

DAVID SOCIE

SENIOR DIRECTOR, FOOTBALL ADMINISTRATION

David Socie is in his second year with the Jets as Senior Director of Football Administration. His primary responsibilities include working closely with General Manager Mike Maccagnan and Jets staff in matters regarding player contracts, the team's salary cap, the NFL Collective Bargaining Agreement (CBA), and NFL Rules. He previously served in this role with the Jets during the 2006 season.

Before rejoining the Jets, Socie spent eight years working at the National Football League office. He served as Director of Labor Operations and Senior Director of Labor Operations in the NFL Management Council. In those roles, his responsibilities included advising club executives on player contracts, the salary cap, player-related areas of the CBA, and NFL Rules. He also oversaw the approval of all player contracts, monitored Clubs' compliance with the salary cap and participated in the CBA negotiation process. Socie was an associate in the law firm of Akin, Gump, Strauss, Hauer, and Feld, LLP, in Washington, D.C., from 1997-2006. He provided extensive legal representation of the NFL Management Council and NFL Clubs on matters involving player contracts, the CBA, and NFL Rules, including numerous arbitration proceedings.

Socie began his NFL career as a scouting intern with the Buffalo Bills in 1991-92. After working as a sports producer at WIVB-TV in Buffalo, NY in 1992-94, he continued his NFL career as a law clerk with the NFL Management Council in 1996-97.

Born in Buffalo, NY, Socie is a graduate of University at Buffalo and St. John's University School of Law. He is a member of the New York State Bar.

Rich Snead is in his second year with the

Jets as a player personnel executive. Prior

to joining the Jets, Snead served as the

senior player personnel analyst for the

St. Louis Rams (2010-15). From 2007-09,

Snead worked in the Raiders' personnel

department. Prior to his time in Oakland,

Rich also spent 13 seasons with the

Tennessee Titans and 10 as the team's

director of player personnel. He also spent four seasons as a scout for the Los Angeles Raiders (1990-93) and two seasons as a scout for the San Diego Chargers (1988-89).





RICH SNEAD

PLAYER PERSONNEL EXECUTIVE

Rich began his pro career in 1983 as a scout for the Oklahoma Outlaws in the United States Football League (USFL). After attending Long Beach State University, Rich helped coach the wide receivers and quarterbacks at Santa Ana College from 1979-82.

A native of San Gabriel, CA, Rich and his wife, M'Lissa, have one son, Bill.



Zach Truty enters his fourth season with the Jets and his second as a player personnel executive after initial serving as a national scout. Prior to joining the Jets, he spent three seasons with the Chicago Bears as an area scout (2012-14). Before that, Truty was the recruiting coordinator for Eastern Michigan's football program.

ZACH **TRUTY**

PLAYER PERSONNEL EXECUTIVE

He began his career in professional football as an intern for the Jacksonville Jaguars in 2006 before interning with the Detroit Lions (2008-09) and later serving as the director of player personnel for the Arizona Rattlers (AFL) (2011). As a student at the University of Michigan, Truty interned in both the recruiting and sports information departments, earning his BA in 2008.





JON CARR

DIRECTOR, COLLEGE SCOUTING

Jon Carr begins his first season as the director of college scouting with the Jets after 11 seasons with the Houston Texans, the last three as their director of college scouting. Prior to that he served as national and college scout.


In his current role, Carr manages the college scouting department and assigns responsibilities to the team's national and area scouts. He works directly with General Manager Mike Maccagnan and Vice President of Player Personnel Brian Heimerdinger on evaluating college prospects around the country and organizing the college free agency process. He also organizes and helps manage the personnel meetings leading up to the NFL Draft.

Prior to joining an NFL front office with the Texans, Carr worked as the wide receivers coach at the University of Toledo (2005-06), the offensive coordinator/quarterbacks coach at Eastern Illinois (2003-04), before beginning his college coaching career at Tennessee State, first as an assistant coach (1997-99) and later as the offensive coordinator (2000-02).

During the summer of 2002, Carr was a member of the Oakland Raiders staff as part of the NFL Bill Walsh Diversity Coaching Fellowship and has participated in the 2006 NCAA Expert Coach's Academy in Miami, the NFL Stanford Program for Managers at the Stanford Graduate School of Business in 2012 and the 2018 NFL Career Development Symposium. He has also worked with the National Football League Properties as the program coordinator for Chicago and Detroit summer youth inner-city football camps.

Carr played quarterback at Southeast Missouri State from 1987-89 before transferring to Purdue, where he earned a degree in law and society in 1991.

Carr has one son, Corbyn, and he and his wife, Shenikwa, are the parents of two daughters, Kennedy and Kayla.



DAN **ZBOJOVSKY**

COORDINATOR, COLLEGE SCOUTING

Dan Zbojovsky is in his 12th year with the Jets and 10th as the coordinator of college scouting, where he is responsible for maintaining the day-to-day operations of the college scouting department regarding scout's scheduling, university relations and processing and organizing the information gathered on draft-eligible players. He also evaluates prospects for the upcoming NFL Draft and assists the pro scouting department with player evaluations.

He began as a seasonal intern in the Jets video department in 2007, followed by an internship in pro personnel. Prior to the 2008 season, he was elevated to player personnel assistant, where he worked in both the pro and college scouting departments. In addition, he assisted the football administration department on a daily basis. Born in Trenton, NJ, Zbojovsky graduated Magna Cum Laude with a bachelor's degree in health and exercise science in 2007 from The College of New Jersey, where he spent three years as video coordinator and one season as a student-assistant coach for the football team. Zbojovsky and his wife, Kelly, reside in Randolph, NJ.





GREG NEJMEH

COORDINATOR, PRO SCOUTING

Greg Nejmeh, now in his 10th year with the Jets, begins his first season as the team's coordinator of pro scouting after previously serving as a pro scout (2014-2017), pro personnel assistant (2011-13) and a scouting intern (2009-10).

In his current role, Nejmeh oversees the day-to-day operation of the Pro Scouting Department consisting of all pro player evaluations, the free agency process, and monitoring daily league transactions. He will continue to evaluate players in free agency and cross-check pending free agents. He also scouts upcoming opponents and prepares advance reports for the coaching staff. Additionally, he evaluates street free agents for workouts, practice squad players from other NFL teams, and current CFL/ AFL players, as well as coordinate player tryouts & visits while assisting in the communication from the Pro Department to the Coaching Staff as well as other necessary departments.

A graduate of The College of New Jersey where he studied political science, Nejmeh played quarterback at TCNJ prior to becoming a student coach during his junior and senior year when he served as quarterback coach. He was inducted into Midland Park High School's Hall of Fame in 2016 after a three-year career playing quarterback that saw him set every school passing record. He currently resides with his wife, Melissa, and daughter, Kenzie, in Bedminster, NJ.



KEVIN MURPHY

PRO SCOUT

Kevin Murphy is in his first season as a pro scout with the Jets after working with the pro scouting departments with the Buffalo Bills and Houston Texans for nine seasons.

In his current position with the Jets, Murphy's role includes preparing the advance scouting report for future opponents, monitoring the daily waiver wire, organizing player workouts, and conducting player evaluations for free agency.

Prior to his time with the Jets, Murphy joined the Bills as a pro scout for the 2015 season before spending the previous eight years working with the Texans. During his time with Houston, he served six seasons as pro scout responsible for evaluating players from teams around the NFL and CFL after beginning his tenure as a pro scouting intern. Murphy earned four letters as a long snapper at Fresno State from 1999-02 and earned a degree in recreation administration. Following his collegiate career, he coached tight ends and special teams at Western New Mexico in 2003 and then spent 2004-05 as a graduate assistant at Mississippi State, earning a master's degree in sports administration.

A San Diego native, Murphy is an avid traveler and enjoys playing golf.





DOM GREEN

NATIONAL SCOUT

Dom Green is in his fourth year with the Jets, and first as a national scout after joining the organization in 2015. Prior to the Jets, he spent the previous six with the Kansas City Chiefs (2009-14). With Kansas City, he was promoted to assistant director of college scouting after three years as the eastern regional scout and one year as the southeast area scout. He spent three seasons as an area scout with Tampa Bay (2006-08) before joining the Chiefs. He earned his first NFL job as a strength intern for the Miami Dolphins in 1996.

Green coached for seven years at Southwest Mississippi Community College (1999-2005), the last five as the head coach (2001-05). Prior to that, he had two stints with Middle Tennessee State as an assistant coach (1995, 1997-98) and was a graduate assistant at the University of Mississippi from 1992-1994. While attending Mississippi College, Green was a member of the football squad playing center/guard for two years. He graduated with both a bachelor's and master's degree from the college. Married to wife, Jennifer, the couple have a son, Jackson, and daughter, Mary.

JAY MANDOLESI

NATIONAL SCOUT

intern for the New England Patriots video department, during which time the Patriots won Super Bowl XXXVIII.

Born in Springfield, MA, Mandolesi earned a bachelor's degree in sports management in 2004 from Springfield College, where he was a four-time All-New England discus thrower. He and his wife, Michelle, have two sons, Landon and Brice. The family resides in Cary, NC.



Jay Mandolesi is in his 15th year with the Jets and second as a national scout after spending nine years as an area scout. Previously, he spent three years as the coordinator of college scouting, where he was responsible for maintaining the dayto-day operations of the college scouting department regarding scouts' scheduling, university relations and processing and organizing the information gathered on draft-eligible players. In addition, he participated in scouting and evaluating players throughout the country. In 2005, he served as a defensive assistant on the Jets coaching staff, where he compiled breakdowns of opposing offenses, assisted with coaching linebackers and assembled weekly playbooks. In 2004, he was an assistant in the Jets video department after spending the previous two years as an





EVAN ARDOIN

AREA SCOUT

Evan Ardoin is in his second year with the Jets after joining the team as an area scout. He has spent the past 11 seasons with the St. Louis/ Los Angeles Rams (2007-17). While with the Rams, he was responsible for evaluating college players in the Midwest region. His area included schools in Missouri, Iowa, Minnesota, Wisconsin, Illinois, Indiana, Ohio, and Michigan.

Prior to earning a degree in economics from the University of Missouri-St. Louis, Ardoin attended College of the Holy Cross, where he played linebacker for the Crusaders. In 2009, he was named to the St. Louis Business Journal's 30 Under 30 list. Ardoin and his wife, Heather, reside in St. Louis, MO with their twins, Felix and Margot.

<image><text>

Andy Davis is in his sixth season with the organization, and first as an area scout. He previously worked as a pro scout for two years, before serving as a scouting assistant (2015) and a football operations intern (2013-14).

ANDY DAVIS

AREA SCOUT

A graduate of the University of Scranton, he currently resides in Hillsdale, NJ with his wife, Tara.






BILL DEKRAKER

AREA SCOUT

Bill Dekraker is in his fourth year as an area scout with the Jets. He joined the Jets with more than 19 years of NFL scouting experience. From 2008-14, he served as the Midwest and Northeast area scout for the Dallas Cowboys. He has worked in multiple NFL scouting departments throughout his career, including stints with the Washington Redskins, Carolina Panthers and Arizona Cardinals. Dekraker graduated from Old Dominion University in 1995 with a degree in sport and fitness administration/management.



ALONZO DOTSON

AREA SCOUT

Alonzo Dotson enters his first season with the Jets, joining the organization as an area scout. Prior to joining the Jets, he spent five seasons and six Drafts with the Green Bay Packers, working as a Midlands college scout, selecting players that helped the team to four playoff appearances, and three division titles.

Before working in the NFL, Dotson was a defensive quality control coach at the University of Houston, where he was responsible for working with the defensive line/ linebackers, coordinating the offensive scout team, identifying opposing personnel packages, and directly assisting the defensive coordinator/ linebackers coach. In his two seasons on staff, the Cougars finished 18-8, including a perfect 13-0 season in 2011, the most wins in school history. Dotson began his post-football career by working as an assistant under Texas High School Coaches Association Hall of Honor head coach Ray Seals at Houston Madison High School for two seasons.

Attending the University of Oklahoma (2004-07), Dotson played defensive end and was a member of four BCS Bowl teams and three Big 12 champion squads. Before that, he attended Alief Hastings High School in Houston, earning Player of the Year honors from the Houston Chronicle as a senior.

Named as one of the 30 Under 30: Sports by Forbes in 2015, Dotson earned a degree in Sociology and a minor in African-American studies from Oklahoma.

Uncle, Santana Dotson, was a defensive lineman for 10 seasons in the NFL, while his grandfather, Alphonse Dotson, spent five years as a defensive lineman in the AFL.



DREW **MORRIS**


AREA SCOUT

Drew Morris begins his first season as an area scout with the Jets, his third with the organization after serving in the pro personnel department for two years.

Morris previously worked for the CFL's Winnipeg Blue Bombers for four seasons, both as a national scout (2013-15) and regional scout (2012) where he targeted active and free agent NFL players for the CFL and evaluated current CFL players.

Prior to his time with the Blue Bombers, Morris coached wide receivers at Catholic Memorial High School in Waukesha, WI during the 2012 season as the school won the WIAA State Football Championship. Morris initially entered the NFL as an intern in the player personnel department for the Atlanta Falcons in the summer of 2012.

Morris, a native of Menomonee Falls, WI, earned his bachelor of arts degree from Indiana University in 2012.



JETS: 3rd Season

JOHNATHON STIGALL

AREA SCOUT

Johnathon Stigall is in his fifth year with the Jets as an area scout. Prior to joining the Jets, he scouted the Midland and Southwestern regions for the Cleveland Browns from 2010-13. Prior to joining the Browns scouting staff, he scouted for the Philadelphia Eagles from 2006-10, the Miami Dolphins from 2000-06 and Chicago Bears from 1999-00. Stigall and his wife, Melissa, have four daughters, Berkeley, Annabelle, Sadie and Sylvie. He and his family reside in Peoria, IL.





BRIAN SHIELDS

SENIOR MANAGER, FOOTBALL RESEARCH & ANALYTICS

Brian Shields is in his fourth year with the Jets and his first as the senior manager, football research & analytics. Prior to the transition, he worked as an area scout for three years. In his new role, he will oversee the club's use of advanced analytics for the purposes of player evaluation, strategy, and resource allocation.

Before joining the Jets, Shields spent a total of six seasons working in several roles for the St. Louis Rams. He spent 2013-2015 as an Area Scout, covering the West region. He also crosschecked all safeties as part of the team's yearly draft preparations. In 2012, he worked as a Player Personnel Analyst, for which his responsibilities included covering the Northeast region, evaluating nine NFL rosters, giving advance scouting reports on opponents, and crosschecking all guards, safeties, and linebackers for free agency. Shields graduated from Princeton University in 2007, where he played wide receiver for the football team and competed as a sprinter for the track team. He received his MBA from the Paul Merage School of Business at the University of California, Irvine in 2011. He and his wife, Christine, reside in Morristown, NJ.





TODD BOWLES

HOMETOWN: Elizabeth, NJ >>> COLLEGE: Temple >>> NFL EXPERIENCE: 20th • JETS: 5th

Returning for his fourth season as head coach of the New York Jets, Todd Bowles continues to emphasize the tenets of hard work, cohesiveness and perseverance at the franchise where he began his NFL coaching career in 2000.

In 2017, Bowles fostered a theme focused on teamwork and unity encapsulated by the mantra, One Team, One Goal. To reinforce the message, Bowles oversaw a redesign of the first floor of the team's practice facility, the primary area utilized by players, coaches and support staff. The theme resonated throughout the season as the team maintained a united front, earning a 5-11 record.

"The players clearly love Todd. I heard more than once, 'I'd run through a brick wall for him.' I think he is a great coach of these men, and the record at the end of the season didn't dissuade me on that," said Chairman & CEO Christopher Johnson after signing Bowles to a twoyear extension in December. "He is a great leader of men. He got, I think, the most out of these guys. He got more than anybody imagined out of these guys. The predictions at the beginning of the season were pretty dire, and I think some young stars emerged and an extraordinary core emerged, and I attribute that to Todd and his staff who coached these guys up."

On the field, Bowles and his coaching staff played a crucial role in safeties Jamal Adams and Marcus Maye becoming the first pair of rookie teammates to start every game at safety since the NFL merger in 1970. During the 2017 season, the rookie safety duo ranked first and second respectively in tackles among all NFL rookie secondary players, according to press box stats. Additionally, Adams earned consensus all-rookie recognition for his efforts.

"I think I've grown every year. Letting the defense go to Kacy (Rodgers) is big for me and becoming more of a game day manager has been big for me. I think I'm calmer from the standpoint of understanding what my players are and who they are and what they like and what they don't like and when to teach and when to yell, as opposed to just going off the handle all the time. I think I've grown in that way and am continuing to grow in every aspect," said Bowles.

For Bowles, the key to having a successful team is tied to executing in four areas: running the ball, third down, red zone and turnovers. Since Bowles became head coach in 2015, the Jets have ranked near the top of the NFL in defending the run. From 2015-17, the defense ranks fourth in limiting opponents to 3.79 yards per carry, fifth in allowing 28 rushing touchdowns and seventh in yielding 100.1 rushing yards per game. Since 2015, the Jets have held opponents to 70 rushing yards or less in 16 contests, a figure that ties for the second-highest amount in the NFL. Additionally, during Bowles' tenure, the Jets have allowed opponents to convert on only 36.7% of third downs, the fifth-lowest percentage in the league, as well as tying for second in the league with 13 red-zone takeaways.

HEAD COACH

En route to earning a 5-11 record in 2016, the Jets tied an NFL record by using 75 players, including 49 different starters, 25 of whom were in their first or second seasons. Additionally, of the 29 players that appeared on the practice squad for the Jets in 2016, 13 were promoted to the active roster, including every player that spent at least seven weeks on the practice squad.

Bowles led the Jets to a 10-6 mark in 2015, beginning his head coaching tenure by winning four of his first five games before dropping four of five to even the season record at 5-5. With the season at a crossroads, Bowles guided the club to five straight wins. The six-game turnaround from the previous season matched the second-best win improvement in the first season by a new Jets head coach. The team also finished 10th in the league in total offense and fourth in total defense, one of just five teams in the league with a top 10 finish on both sides of the ball.

In 2015, the Jets ranked in the top third of the NFL in three of the four major offensive categories and in the top three in all four major defensive categories, improving the team's rank from 2014 in seven of the eight areas. The Jets also established a new franchise record for the fewest rushing yards allowed per game in a single season.

Prior to rejoining the Jets, Bowles served as the defensive coordinator for the Cardinals (2013-14), earning Assistant Coach of the Year recognition in 2014 from both the Pro Football Writers of America and The Associated Press, the first ever recipient of the AP award. During

TODD BOWLES



his time with Arizona, the Cardinals defense ranked in the top five in the league in several statistical categories, including third in fewest rushing touchdowns allowed (14), fifth in points per game allowed (19.5) and fifth in rushing yards per game allowed (96.6). Also, Bowles' defenses demonstrated a knack for causing turnovers and returning them for scores. During his tenure, the Cardinals ranked first in defensive touchdowns (nine) and fifth in interceptions (38).

In 2014, despite key losses to injury, Arizona's defense remained among the league's best and helped the Cardinals tie their highest win total in franchise history with 11. The defense ranked fifth in the NFL in points per game allowed (18.7), tied for fifth in fewest touchdowns surrendered (32), tied for third in interceptions returned for touchdowns (three) and tied for fifth in turnover margin (+8).

During Bowles' first season as Arizona's defensive coordinator in 2013, his defense immediately developed into one of the most stout units in the NFL. The Cardinals finished the 2013 campaign with 10 wins, led by the league's sixth-ranked overall defense with 317.4 yards per game allowed. Arizona finished with the NFL's No. 1 rushing defense for the first time in franchise history, surrendering just 84.4 yards per game, improving from 28th in the league in 2012. Additionally, the Cardinals defense ranked seventh in points allowed per game (20.3), sixth with 30 takeaways and fifth with 20 interceptions. The team's 47.0 sacks in 2013 were good for the third highest in a season in team history.

Under Bowles' tutelage, three different Cardinals defensive players were named to the Pro Bowl. Most notably, cornerback Patrick Peterson made the Pro Bowl both seasons and was recognized as a first-team Associated Press All-Pro in 2013. Defensive end Calais Campbell was named to his first Pro Bowl in 2014 and earned second-team All-Pro honors. In 2013, linebacker Karlos Dansby earned second-team All-Pro honors and linebacker John Abraham was a Pro Bowler after accumulating a team-leading 11.5 sacks, the most by a linebacker in a single season in team history.

Prior to joining the Cardinals, Bowles coached in Philadelphia (2012), Miami (2008-11), Dallas (2005-07) and Cleveland (2001-04) after his start with the Jets (2000).

With the Eagles, he began the season coaching the team's defensive backs for the first six games before being appointed interim defensive coordinator for the final 10 contests. The Eagles finished ninth in the NFL in pass defense (216.9 ypg) that season.

Before his time with the Eagles, he spent four seasons with the Dolphins, serving as the team's assistant head coach/secondary. In 2011, Bowles was named interim head coach for the final three games, leading the club to a 2-1 record. In his time with the Dolphins, opposing quarterbacks completed just 58.1% of their passes, the seventh lowest total in the league, while safety Yeremiah Bell (2009) made his only Pro Bowl appearance in that span.

Prior to his time with Miami, he reunited with Head Coach Bill Parcells (who, as the director of football operations for the Jets in 2000, hired Bowles to his first coaching job in the NFL) as the secondary coach for the Cowboys from 2005-07. During that span, the Dallas defense totaled 52 interceptions, tied for third most in the NFC, and ranked fifth in the NFC by holding opposing offenses to 310.4 total yards per game. He coached three defensive backs to a total of five Pro Bowls in Dallas, including three appearances by safety Roy Williams and the first career trips for safety Ken Hamlin and cornerback Terence Newman.

From 2001-04, Bowles was a defensive assistant for Cleveland, serving as the secondary coach (2004) and defensive nickel package coach (2001-03). In 2004, the Browns ranked fifth in the NFL in passing yards allowed with 181.3 yards per game. His first year with Cleveland (2001), the Browns defense set a franchise record with 33 interceptions, including 28 picks by the secondary.

Bowles got his start in the NFL coaching ranks in 2000 as the Jets defensive backs coach and mentored a secondary that was ranked sixth in the NFL in pass defense, allowing 183.3 yards per game.

Before beginning his NFL coaching career, Bowles was recruited by his former Redskins teammate, quarterback Doug Williams, despite never having coached at any level, to serve as the defensive coordinator/ secondary coach at Morehouse College in 1997 and then as the defensive coordinator/secondary coach at Grambling State from 1998-99.

After his retirement as a player, Bowles spent two seasons (1995-96) with the Green Bay Packers player personnel department under General Manager Ron Wolf, working alongside five current NFL general managers, John Dorsey, Scot McCloughan, Reggie McKenzie, John Schneider and Ted Thompson.

Despite going undrafted in the 1986 NFL Draft. Bowles, the four-year letterman and team captain out of Temple (1982-85), played in 117 regular-season games at cornerback and safety and registered 15 interceptions and seven fumble recoveries in his eight-year career playing for the Washington Redskins (1986-90, 1992-93) and the San Francisco 49ers (1991). Bowles was a starter on the 1987 Redskins championship team that defeated the Denver Broncos, 42-10, in Super Bowl XXII.

A New Jersey native, Bowles grew up 22 miles from the site of the Atlantic Health Jets Training Center. He and his wife, Taneka, have three sons, Todd Jr., Troy and Tyson.

In 2016, the city of Elizabeth, NJ renamed Waterfront Field to The Todd Bowles Waterfront Sports Complex.

| FLI | GHT PLAN |
|---|---|
| Head Coach | 10, 2015-Present 2015-Present |
| Defensive Backs (Head Coach Al Groh) | 2000 |
| Arizona Cardinals (Head Coach Bruce Arians) | 2013-14 |
| Defensive Coordinator | 2013-14 |
| Philadelphia Eagles (Head Coach Andy Reid) | 2012 |
| Secondary; Interim Defensive Coordinator | 2012 |
| Miami Dolphins (Head Coach Tony Sparano) | 2008-11 |
| Interim Head Coach | 2011 |
| Assistant Head Coach Secondary | 2008-11 |
| Dallas Cowboys (Head Coach Bill Parcells) | 2005-07 |
| Defensive Backs | 2005-07 |
| Cleveland Browns (Head Coach Butch Davis 2001-04 | 4*) 2001-04 |
| Secondary | 2004 |
| Defensive Nickel Package | 2001-03 |
| Grambling State (Head Coach Doug Williams) | 1998-99 |
| Defensive Coordinator Defensive Backs | 1998-99 |
| Morehouse College (Head Coach Doug Williams) | 1997 |
| Defensive Coordinator Secondary | 1997 |
| Green Bay Packers (General Manager Ron Wolf) | 1995-96 |
| College Scouting Assistant | 1995-96 |
| *Terry Robiskie served as Interim He | ad Coach in 2004 |

| | PLAYING CAREER |
|------------------------------|----------------|
| Washington Redskins (Safety) | 1986-90, 92-93 |
| San Francisco 49ers (Safety) | 1991 |
| Temple (Safety) | 1982-85 |



HOMETOWN: Oak Ridge, TN >>>> COLLEGE: Middle Tennessee State >>>> NFL EXPERIENCE: 11th • JETS: 4th

Mike Caldwell returns for his fourth season as the team's assistant head coach/linebackers coach after joining Head Coach Todd Bowles' staff from the outset in 2015. Under his charge, every full-time starter at inside linebacker has recorded a 100+ tackle season.

Last season, the Jets inside linebackers both recorded career seasons. Second-year pro Darron Lee ranked second on the team with a career best 123 tackles, and also registered 3.0 sacks and two forced fumbles, both single-season highs. Opposite Lee, linebacker Demario Davis returned via trade in the offseason and registered a career best 172 tackles, the most by a Jet since 2005. Additionally, Davis ranked sixth in the league in tackles (according to Radar360), while also producing career numbers in sacks. Lee and Davis were third among LB tandems in total tackles (according to Radar360) while the pair also had 22 combined tackles for loss, tied for the most among the leading tackle duos.

In his second year with the Jets (2016), Caldwell guided a group that saw David Harris lead the team in total tackles (113) for the ninth time in 10 seasons. Additionally, Lee, the Jets' 2016 first-round draft choice, posted 40 of his 76 tackles as a starter over the season's final six games. Caldwell's charges were part of a defense that allowed just 3.69 yards per carry, the fourth lowest average in the league, as the Jets were one of just five teams to surrender 91 or fewer rushing yards in a game 10 times, despite facing six of the top 10 running backs in rushing yards.

Because of injuries, including one that snapped Harris' streak of 121 consecutive starts, Caldwell saw five different players — Harris, Lee, Erin Henderson, Julian Stanford and Bruce Carter — start at inside linebacker last season. Four of those players produced at least one double-digit tackle performance for the Jets in 2016.

In his first season with the Jets (2015), Caldwell's unit was part of a defense that helped to set a franchise record with just 83.4 rushing yards per game allowed, as two of his linebackers, Harris and Demario Davis, finished first and second on the team in total tackles with 128 and 118, respectively.

Prior to joining the Jets, Caldwell oversaw a Cardinals linebacker group that contributed to a defense (coordinated by Bowles) that ranked fifth in points allowed per game in 2015 (18.7) despite the key losses of inside linebackers Karlos Dansby (free agency) and Daryl Washington (injury).

In 2013, Arizona's defense finished as the NFL's sixth-ranked overall unit and featured the league's top-ranked run defense (84.4 yards per game), which allowed the fewest rushing yards in team history for a 16-game season (1,351). The Cardinals also had 47 sacks, the third highest total in franchise history, and 30 takeaways, including 20 interceptions, which tied for the fifth best total in the NFL. After serving as a training camp coaching intern with the Eagles in 2007, Caldwell began his coaching career as a defensive quality control coach with Philadelphia in 2008. He was promoted to assistant linebackers coach in 2010 and elevated to linebackers coach in 2011. During his first season overseeing the linebackers, Caldwell helped develop several young players into key roles, including Jamar Chaney, who intercepted three passes to go along with a team-leading 104 tackles. He also integrated two rookies into the rotation – sixth-round pick Brian Rolle, who started 13 games, and fourth-rounder Casey Matthews. In 2012, Caldwell oversaw standout linebacker DeMeco Ryans, who led the team with 113 tackles, including 15 tackles for loss.

During his 11-year playing career at linebacker, Caldwell was a special teams standout with Cleveland (1993-95), Baltimore (1996), Arizona (1997), Philadelphia (1998-2001), Chicago (2002) and Carolina (2003). He played in 159 career regular-season games, posting 14.5 sacks and eight INTs and receiving Special Teams MVP honors from his Eagles teammates in 1998.

Caldwell earned his degree from Middle Tennessee State in business administration. He and his wife, Sue, have two daughters, Sydnei and Saniah, and a son, Simeon. His niece, Nikki, is the head women's basketball coach at LSU.

| | FLIGHT PLAN |
|---|-------------------------------------|
| New York Jets Assistant Head Coach Inside Linebackers | 2015-Present 2015-Present |
| Arizona Cardinals Linebackers | 2013-14 2013-14 |
| Philadelphia Eagles | 2007-12 |
| Linebackers | 2011-12 |
| Assistant Linebackers | 2010 |
| Quality Control - Defense | 2008-09 |
| Training Camp Intern | 2007 |

| PL | _AY | INO |) CA | \ R | EΕ | R |
|----|-----|-----|------|------------|----|---|
| | | | | | | |

| Carolina Panthers (Linebacker) | 2003 |
|-------------------------------------|-----------|
| Chicago Bears (Linebacker) | 2002 |
| Philadelphia Eagles (Linebacker) | 1998-2001 |
| Arizona Cardinals (Linebacker) | 1997 |
| Baltimore Ravens (Linebacker) | 1996 |
| Cleveland Browns (Linebacker) | 1993-95 |
| Middle Tennessee State (Linebacker) | 1989-92 |

JERMEY **BATES** OFFENSIVE COORDINATOR | QUARTERBACKS

HOMETOWN: Sevierville, TN >>> COLLEGE: Rice >>> NFL EXPERIENCE: 11th • JETS: 3rd

FLIGHT PLAN

PLAYING **CAREER**

Jeremy Bates was promoted to offensive coordinator | quarterbacks coach on February 14, 2018, a season after joining Head Coach Todd Bowles' staff as the team's quarterbacks coach. This season will mark the third overall for Bates with the Jets after he initially joined the organization in 2005.

Last season, Bates coached 38-year-old quarterback Josh McCown to career season. McCown completed 67.3% of his passes for a passer rating of 94.5, finishing in the top four in franchise history in both, as he established his single-season marks in passing yards (2,926) and touchdown passes (18) in starting 13 games. Additionally, Jets passers cut their interception total from 25 in 2016 to just 12 a season ago, fewer than all but 10 teams.

Before rejoining the Jets, Bates spent a season working with the quarterbacks in Chicago, as Jay Cutler helped guide the team to a 10-6 record. Prior to his time in Chicago, Bates spent one season as the offensive coordinator for the Seahawks, overseeing a Seattle offense that averaged 31.5 points in the postseason.

Between NFL positions, Bates spent one season at the University of Southern California where he worked as the school's assistant head coach/quarterbacks coach.

Prior to USC, Bates spent three seasons with Denver, working with Jets offensive line | run game coordinator coach Rick Dennison, then the Broncos offensive coordinator. He initially served as an offensive assistant (2006), then as the wide receivers/quarterbacks coach (2007) and finally as the quarterbacks coach (2008). The Broncos finished top 10 in both total yards and passing yards in that span.

In his first stint with the Jets (2005), Bates worked with a quarterback position that saw five quarterbacks play and three start as injuries took their toll on the position.

In his first coaching position, Bates was an offensive quality control coach (2002-03) and later became the assistant quarterbacks coach (2004) with Tampa Bay as the Buccaneers won Super Bowl XXXVII after the 2002 season.

Bates, a college quarterback at both Rice (1996-99) and Tennessee (1995), received his degree from Rice in 1999. He is the son of Jim Bates, who spent 17 years coaching in the NFL as part of a coaching career that spanned five decades.

| New York Jets | 2005, 2017-Present |
|--------------------------------------|---------------------------|
| Offensive Coordinator Quarterbacks | 2018-Present |
| Quarterbacks | 2005, 2017 |
| Chicago Bears | 2012 |
| Quarterbacks | 2012 |
| Seattle Seahawks | 2010 |
| Offensive Coordinator | 2010 |
| Southern California | 2009 |
| Assistant Head Coach Quarterbacks | 2009 |
| Denver Broncos | 2006-08 |
| Quarterbacks | 2008 |
| Wide Receivers Quarterbacks | 2007 |
| Offensive Assistant | 2006 |
| Tampa Bay Buccaneers | 2002-04 |
| Assistant Quarterbacks | 2004 |
| Offensive Quality Control | 2002-03 |
| | - |

| Rice (Quarterback) | 1996-99 |
|--------------------------------|---------|
| Tennessee (Quarterback) | 1995 |





BRANT **BOYER** SPECIAL TEAMS COORDINATOR

HOMETOWN: Henefer, UT >>> COLLEGE: Arizona >>> NFL EXPERIENCE: 7th • JETS: 3rd

Brant Boyer returns to head up the Jets special teams units, his third season with the club after initially joining Todd Bowles' staff in 2016. In his two seasons with the Jets, the team has committed just 22 penalties on special teams, the fewest of any team in the league.

Last season, Boyer oversaw a career year from punter Lachlan Edwards as the second-year Australian increased every statistic from his rookie season. Edwards, who established franchise records with 46.6 gross and 40.5 net punt averages, ranked third in the league with 33 punts inside the 20-yard line, the second most in Jets history. Additionally, kicker Chandler Catanzaro, a 2017 acquisition by the Jets, improved on his field goal percentage from 75% in 2016 to 83.3% last season, as well as connecting on 100% of his extra point attempts, the first time he had done so since his rookie season. Catanzaro also connected on a 57-yard field goal, the longest in team history, while also setting a franchise record with a 66.2% touchback rate.

Among Boyer's coverage units, the Jets allowed just 20.0 yards per kickoff return in 2017, the eighth lowest average in the league. Safety Rontez Miles led the NFL with 15 solo special teams tackles (according to Radar360), while both Miles and linebacker Josh Martin rank in the top 13 league-wide in total special teams tackles since Boyer's appointment in 2016.

In his first season (2016), kicker Nick Folk connected on 87.1% of his field goal attempts, tied for the sixth best in the league that season and the fourth highest mark in team history. Additionally, Edwards matched a team rookie record with 75 punts.

Boyer joined the Jets after a four-year tenure in Indianapolis (2012-15), where he aided a Colts special teams unit that ranked in the top 10 league-wide during that span in net punting average (third), kickoff return average (fourth), kickoff touchbacks (fourth) and field goal percentage (seventh), despite using three different players as primary punt returners and four different kick returners in his four seasons.

During the 2015 season, the Indianapolis special teams unit established an NFL record with just 156 kickoff return yards allowed for the season, besting the previous mark of 254 set by Denver in 1992.

In 2014, both punter Pat McAfee and kicker Adam Vinatieri received Associated Press First-Team NFL All-Pro and Pro Bowl honors under Boyer as McAfee converted a career-high three onside kicks and set single-season franchise records for punts pinned inside the 20-yard line (30), net punting average (42.8) and kickoff touchbacks (70), while Vinatieri made 30-of-31 field goals and also converted 35 consecutive attempts, the fourth-longest streak in NFL history.

In 2013, Boyer coached Matt Overton to his first career Pro Bowl selection, one year after discovering the long snapper at a specialists combine in Arizona and bringing him to Indianapolis for a workout prior to his signing in April 2012. Prior to joining the Colts, Boyer was twice a training camp intern, first for the Cleveland Browns (2009) and later for the New York Giants (2010).

Before entering the coaching ranks, Boyer played linebacker and was a standout on special teams for the Miami Dolphins (1994), Jacksonville Jaguars (1995-2000) and Cleveland Browns (2001-03). He served as a special teams captain for both the Jaguars and Browns and led the Browns in tackles in 2002 and 2003. Boyer was a two-time member of USA Today's All-Joe Team, once as a linebacker and once as a special teams player. In 2002, his teammates selected him for the Cleveland Browns Unsung Hero Award.

Boyer played in 129 career games and totaled 250 tackles, 13.0 sacks, six interceptions, one forced fumble and 15 passes defensed. He originally entered the league as a sixth-round selection of the Miami Dolphins in the 1994 NFL Draft.

Before entering the NFL, Boyer was an inside linebacker and team captain at the University of Arizona. He led the team in tackles during his senior season, helping the Wildcats to their first 10-win season in 90 years and a victory in the 1993 Fiesta Bowl, and earned a place in the school's Ring of Honor.

| New York Jets | 2016-Present |
|---------------------------|----------------|
| Special Teams Coordinator | 2016-Present |
| Indianapolis Colts | 2012-15 |
| Assistant Special Teams | 2012-15 |
| New York Giants | 2010 |
| Training Camp Intern | 2010 |
| Cleveland Browns | 2009 |
| Training Camp Intern | 2009 |

| | PLATING CAREER |
|-----------------------------------|----------------|
| Cleveland Browns (Linebacker) | 2001-03 |
| Jacksonville Jaguars (Linebacker) | 1995-00 |
| Miami Dolphins (Linebacker) | 1994 |
| Arizona (Linebacker) | 1992-93 |



KACY RODGERS DEFENSIVE COORDINATOR

HOMETOWN: Humboldt, TN >>> COLLEGE: Tennessee >>> NFL EXPERIENCE: 16th • JETS: 4th

Kacy Rodgers returns for his fourth season as the Jets defensive coordinator after helming a defense that remains among the NFL's best since his appointment in 2015.

Since 2015, the Jets defense has surrendered just 350.5 scrimmage yards, the eighth lowest total in the league, while also surrendering the 10th fewest first downs. The Jets defense has excelled in key categories as well, surrendering the seventh fewest rushing yards per game (100.1), while dropping that number to just 87.6 (third best in the league) at home. On third down, they have allowed opponents to convert just 36.7% of their attempts, the fifth lowest percentage, and have forced 13 red zone takeaways (second most in the league) and registered 12 red zone sacks (eighth most).

Last season, the Jets saw improvement across the board in their passing defense, surrendering a lower opposing passer rating and completion percentage and fewer passing plays of 25+ yards, while also increasing their interceptions. Overall, the defense added five new starters, including three in the secondary.

In 2016, the passing defense improved over the final eight weeks from the league's last-ranked passing defense, allowing 302.1 yards per contest, to the league's second-ranked passing defense, allowing just 207.5 yards per game. Additionally, the rushing defense allowed just 3.69 yards per carry, the fourth lowest average in the league, continuing the group's success against the run. Over his two seasons as defensive coordinator, Rodgers' group has held opposing runners to just 91.1 yards per game, the third best average in the league during that span. Opposing ball carriers have gained just 3.64 yards per carry, second best in the league.

In his first season as defensive coordinator (2015), Rodgers' unit registered 30 takeaways, increasing the team's total by 17 from the previous season, tying for the third most in the league and the most since the team recorded 31 in 2011. As a whole, the defense ranked in the top 10 in five major defensive categories, including points (No. 9), total defense (No. 4), rushing defense (No. 2), third downs (No. 3) and red zone (No. 1).

Prior to joining the Jets, Rodgers spent seven seasons coaching the defensive line in Miami. During his tenure, the Dolphins defense totaled 287 sacks, third most in the league during that span, and ranked in the top 10 in opponents' rushing average (4.02 yards per carry) and rushing touchdowns allowed (80). In 2014, Miami's defensive line produced 30.5 of the team's 39 sacks, the third consecutive season that it accounted for over 70% of the team's total.

Under Rodgers' direction, defensive tackle Paul Soliai (2012), defensive tackle Randy Starks (2010, '12) and defensive end Cameron Wake (2011, '13-15) all made their first Pro Bowl appearances. Additionally, 2012 third-round selection defensive end Olivier Vernon paired with Wake to produce 38.0 sacks from 2013-14, the third highest total by a pair of defensive linemen, behind only Mario Williams and Kyle Williams (BUF), and Robert Quinn and Chris Long (SL).

During his time with the Cowboys, Rodgers coached both the defensive tackles (2003-04) and the defensive line (2005-07). Over his tenure, the defense finished in the NFL's top 10 against the rush all but one year. In 2007 it finished sixth against the rush, allowing just 94.6 yards per game.

Prior to his career in the NFL, Rodgers spent time coaching at several colleges, including Tennessee-Martin (1994-97), Louisiana-Monroe (1998), Middle Tennessee State (1999-01) and Arkansas (2002). He spent his time coaching the defensive lines at every stop, before becoming the assistant head coach at Tennessee-Martin and Middle Tennessee State.

Rodgers signed as an undrafted free agent with the Steelers in 1992, spending training camp with the team, and signed with the Shreveport Pirates (CFL) in 1994 before retiring.

He attended the University of Tennessee (1988-91) and lettered four times while contributing to a pair of SEC Championships (1990-91).

Rodgers' son, Kacy II, a former defensive back at the University of Miami, was signed by the Jets this offseason after two seasons in the CFL with the Saskatchewan Roughriders.

FLIGHT PLAN

PLAYING CAREER

| New York Jets | 2015-Present |
|---------------------------------------|--------------|
| Defensive Coordinator | 2015-Present |
| Miami Dolphins | 2008-14 |
| Defensive Line | 2008-14 |
| Dallas Cowboys | 2003-07 |
| Defensive Line | 2005-07 |
| Defensive Tackles | 2003-04 |
| Arkansas | 2002 |
| Defensive Line | 2002 |
| Middle Tennessee State | 1999-2001 |
| Assistant Head Coach Defensive Line | 2000-01 |
| Defensive Line | 1999 |
| Louisiana-Monroe | 1998 |
| Defensive Line | 1998 |
| Tennessee-Martin | 1994-97 |
| Assistant Head Coach Defensive Line | 1997 |
| Defensive Line Coach | 1994-96 |
| | |

| Shreveport Pirates CFL (Linebacker Defensive End) | 1994 |
|---|---------|
| Pittsburgh Steelers (Linebacker Defensive End) | 1992 |
| Tennessee (Linebacker Defensive End) | 1988-91 |



TIM ATKINS DEFENSIVE QUALITY CONTROL

HOMETOWN: Omaha, NE >>> COLLEGE: Arizona State >>> NFL EXPERIENCE: 7th • JETS: 3rd

Tim Atkins returns for his third season as the team's defensive quality control coach after initially joining Head Coach Todd Bowles' staff in 2016.

Prior to joining the Jets, Atkins worked with the Cleveland Browns charting games for two seasons and as a defensive assistant for the Bills for two seasons (2011-12). Before joining Buffalo, he spent time in a variety of roles, including defensive quality control for the Florida Tuskers of the UFL, graduate assistant at Florida Atlantic University, defensive assistant for the Dolphins and wide receivers coach (2005) and safeties coach (2004) at Whittier College after breaking in as an assistant defensive backs coach with Hamilton (AZ) High School. Atkins received his undergraduate degree in kinesiology in 2001 from Arizona State University. He is married to wife, Danielle.

| New York Jets | 2016-Present |
|------------------------------------|---------------------|
| Defensive Quality Control | 2016-Present |
| Cleveland Browns | 2014-15 |
| Game Charter | 2014-15 |
| Buffalo Bills | 2011-12 |
| Football Operations Assistant | 2011-12 |
| Florida Tuskers UFL | 2010 |
| Defensive Quality Control | 2010 |
| Florida Atlantic | 2008-09 |
| Graduate Assistant | 2009 |
| Volunteer | 2008 |
| Miami Dolphins | 2006-07 |
| Defensive Assistant | 2007 |
| Staff Assistant | 2006 |
| Whittier College | 2004-05 |
| Wide Receivers Video Coordinator | 2005 |
| Safeties Video Coordinator | 2004 |
| Hamilton (AZ) HS | 2001-03 |
| Assistant Defensive Backs | 2001-03 |

FLIGHT PLAN



ROBBY **BROWN** DEFENSIVE ASSISTANT

HOMETOWN: Blairsville, GA » COLLEGE: Georgia Tech » NFL EXPERIENCE: 4th • JETS: 4th

FLIGHT PLAN

Robby Brown returns for his fourth season with the Jets and his second as a defensive assistant, after spending his first two season on Head Coach Todd Bowles' staff as the team's offensive quality control coach.

Prior to joining the Jets, Brown coached in the collegiate ranks for 10 seasons, working at South Alabama, Northwestern State, Valdosta State, Henderson State, Southwest Baptist and Troy.

As offensive coordinator for Valdosta State in 2012, Brown helped the team capture the NCAA Division II National Championship, while averaging 469 yards and scoring 40 points per game.

Before beginning his coaching career, Brown spent one season as a quarterback at Georgia Military College, later transferring to Georgia Tech, where he finished his eligibility playing in two seasons for the Yellow Jackets. A quarterback, he finished the final series of Georgia Tech's wins in both the 2003 Humanitarian Bowl and the 2004 Champs Sports Bowl.

Brown went on to receive his bachelor's degree from Georgia Tech in history, technology and society and his master of science from Troy in sports and fitness management. He and his wife, Rachel, have two children.

| New York Jets | 2015-Present |
|--------------------------------------|---------------------|
| Defensive Assistant | 2017-Present |
| Offensive Quality Control | 2015-16 |
| South Alabama | 2014 |
| Running Backs | 2014 |
| Northwestern State | 2013 |
| Offensive Coordinator Quarterbacks | 2013 |
| Valdosta State | 2009-12 |
| Offensive Coordinator Quarterbacks | 2009-12 |
| Henderson State | 2008 |
| Offensive Coordinator Quarterbacks | 2008 |
| Southwest Baptist | 2007 |
| Offensive Coordinator Quarterbacks | 2007 |
| Troy | 2005-06 |
| Graduate Assistant | 2005-06 |

PLAYING CAREER

Georgia Tech (Quarterback)2003-04Georgia Military College (Quarterback)2002



NEWYORKJETS.com • @NYJETS • @NYJETSPR >>>> 2018 NEW YORK JETS MEDIA GUIDE

RICK DENNISON OFFENSIVE LINE | RUN GAME COORDINATOR

HOMETOWN: Kalispell, MT >>> COLLEGE: Colorado State >>> NFL EXPERIENCE: 24th • JETS: 1st

Rick Dennison begins his first season with the Jets as the team's offensive line | run game coordinator coach after being hired on February 14, 2018. This season marks his 24th as an NFL coach, with 16 of the last 17 coming as either an offensive coordinator or offensive line coach.

Dennison has coached 18 different Pro Bowl players, across seven different positions, including six offensive linemen. Of those six, five made their first Pro Bowl appearance under him, while three made all their trips with him as their coach. His rushing offenses have averaged 2,064 yards a season (129.0 yards per game) and 4.4 yards per carry while producing 14.5 touchdowns a season.

Prior to joining the Jets, Dennison served on the staffs at Buffalo (2017), Baltimore (2014), Houston (2010-13) and two stints with Denver (1995-2009, 15-16) in a variety of roles.

Last season, Dennison served as the offensive coordinator for the Bills, helping a Buffalo offense that ranked sixth in rushing as both running back LeSean McCoy and guard Richie Incognito received Pro Bowl recognition.

In his return to Denver (2015-16), Dennison oversaw a Broncos offense that committed just three turnovers during the postseason to help secure a championship in Super Bowl 50.

In his one season with Baltimore (2014), quarterback Joe Flacco established career highs in passing yards (3,986) and touchdown passes (27) and posted a combined eight games with a passer rating above 100.0 while being sacked just 19 times during the regular season—29 fewer than the previous year.

During his time with Houston (2010-13), Texans running backs produced an NFL-best 29 individual 100-yard rushing performances, including 24 by running back Arian Foster, who was named an All-Pro selection by The Associated Press three times in his four years under Dennison. During the 2012 season, seven of Houston's 11 starters on offense received Pro Bowl recognition.

His first stint as an NFL offensive coordinator came with the Broncos (2006-08). Their offense ranked seventh in the NFL (350.5 yards per game) as Dennison oversaw one of just two units in the league to rank in the top 10 in both passing and rushing. He previously worked as the team's offensive line coach (2001-05) and special teams coach (1997-2000).

Dennison joined the Denver staff in 1995 after spending the previous three years coaching at the high school level for Suffield (Conn.) Academy. He worked for two years in Denver as an offensive assistant (1995-96) before being promoted to special teams coach the next season. Undrafted out of Colorado State University, Dennison played nine seasons at linebacker for the Broncos, appearing in 128 games (52 starts) and totaling 514 tackles, 6.5 sacks, four interceptions, six forced fumbles and three fumble recoveries. He participated in three Super Bowls as a player and was the team's recipient of the Ed Block Courage Award in 1989.

At CSU, he earned three varsity letters and was named a second-team Academic All-American as a senior. Dennison earned two degrees in civil engineering from CSU, first his bachelor's in 1979 and later his master's degree in 1982.

A native of Kalispell, Montana, Dennison attended Rocky Mountain High School in Fort Collins, lettering in football, basketball and baseball.

Dennison and his wife, Shannon, have three sons, Joseph, Steven and Trey, and twin daughters, Abrynn and Allie. His son, Joseph, is married to Hayley and the couple has two sons, Brodrick John Dennison and Ezeckiel George Dennison.

FLIGHT **PLAN**

| New York Jets | 2018-Present |
|---------------------------------------|------------------|
| Offensive Line Run Game Coordinator | 2018-Present |
| Buffalo Bills | 2017 |
| Offensive Coordinator | 2017 |
| Denver Broncos | 1995-2009, 15-16 |
| Offensive Coordinator | 2015-16 |
| Offensive Line | 2001-05, 09 |
| Offensive Coordinator | 2006-08 |
| Special Teams | 1997-2000 |
| Offensive Assistant | 1995-96 |
| Baltimore Ravens | 2014 |
| Quarterbacks | 2014 |
| Houston Texans | 2010-13 |
| Offensive Coordinator | 2010-13 |
| Suffield (CT) Academy | 1992-94 |
| Assistant Coach | 1992-94 |
| | |

PLAYING CAREER

| Denver Broncos (Linebacker) | 1982-90 |
|--|-------------|
| Colorado State (Tight End Wide Receiver) | 1976, 78-79 |



DAVID DIAZ-INFANTE ASSISTANT OFFENSIVE LINE

HOMETOWN: San Jose, CA » COLLEGE: San Jose State » NFL EXPERIENCE: 5th • JETS: 3rd

David Diaz-Infante returns for his third season on Head Coach Todd Bowles' staff, and his fourth straight year with the club after he spent time as a training camp intern (2015).

Last season, Diaz-Infante helped integrate a new left tackle in Kelvin Beachum while returning four of five starters from a season ago. The line helped pave the way for a career season from running back Bilal Powell (772 yards and five touchdowns rushing) as well as protecting Josh McCown, allowing the quarterback to complete 67.3% of his passes for a 94.5 quarterback rating, both in the top five in franchise history.

In his first full season with the Jets (2016), Diaz-Infante coached an offensive line that saw nine different starters, including multiple starters at four of the five positions as four projected starters finished the year on injured reserve. Despite the turnover, the line helped blocked for an offense that finished in the top half of the league in both rushing yards (12th) and sacks allowed (t-16th).

Prior to his time with the Jets, Diaz-Infante served as an offensive assistant with the Arizona Cardinals for two seasons (2013-14), working on the same coaching staff as Bowles, who was the defensive coordinator at the time.

Before he began his coaching career, Diaz-Infante enjoyed a seven-year career in the NFL in which he played both guard and center with the Chargers, Broncos and Eagles. During his career, he played in 69 games, earning Super Bowl rings with the Broncos in 1998 and 1999. He entered the league in 1987 with the Chargers as an undrafted free agent and played in three games as a rookie. The first of his two stints with the Broncos came in 1995-98 before playing with the Eagles in 1999 and finishing his career with Denver in 2001. He also played in the World League of American Football (WLAF) with the Frankfurt Galaxy (1991-92), the Sacramento Gold Miners in the Canadian Football League (1993-94) and the Las Vegas Outlaws in the XFL (2001).

Following his playing days, Diaz-Infante worked in television as a studio analyst with FSN Rocky Mountain from 2003-04 before joining ESPN in 2004 as a college and high school football analyst. He also served as an analyst for the Broncos radio network from 2005-08.

A native of San Jose, CA, Diaz-Infante attended Bellarmine College Prep (San Jose, CA) where he was the Central Coast Section Conference Lineman of the Year in 1981. He played college football at San Jose State where he was an honorable mention AP All-American, a first-team all-conference selection and a four-year starter while also serving as a team captain. He was inducted into the San Jose State Sports Hall of Fame in 2006.

Diaz-Infante earned a bachelor of arts in social science. He and his wife, Audra, have a son, Dante Antonio, and a daughter, Alexis Maria.

| | FLIGHT PLAN |
|--|---------------------|
| New York Jets | 2015-Present |
| Assistant Offensive Line | 2016-Present |
| Training Camp Intern | 2015 |
| Arizona Cardinals | 2013-14 |
| Offensive Assistant | 2013-14 |
| San Jose State | 1990-91 |
| Undergraduate Assistant Offensive Line | 1990-91 |

| Denver Broncos (Guard Center) | 1995-98, 2001 |
|---|---------------|
| Las Vegas Outlaws XFL (Guard Center) | 2001 |
| Philadelphia Eagles (Guard Center) | 1999 |
| Sacramento Gold Miners CFL (Guard Center) | 1993-94 |
| Frankfurt Galaxy WLAF (Guard Center) | 1991-92 |
| San Diego Chargers (Guard Center) | 1987 |
| San Jose State (Guard Center) | 1982-87 |

PLAVING CAREER





KARL DORRELL WIDE RECEIVERS

HOMETOWN: San Diego, CA >>> COLLEGE: UCLA >>> NFL EXPERIENCE: 13th • JETS: 4th

Karl Dorrell returns for his fourth season as the Jets wide receivers coach, marking his 29th season coaching at the collegiate and professional levels. The only constant in Dorrell's time with the Jets has been change as his group has helped the Jets become the only team to have five different players register 50+ receptions in a single-season since he started in 2015 (Brandon Marshall, Eric Decker, Quincy Enunwa, Robby Anderson and Jermaine Kearse).

Last season, with the offseason departure of both Marshall and Decker and the training camp season-ending injury to Enunwa, Dorrell was without three receivers who each produced a season of at least 50 catches and 850 yards, as the trio combined to register 337 receptions for 4,683 yards from 2015-16. In his second season, Anderson took a step forward and led the team with 941 yards and seven touchdowns, ranking him third and tied for first respectively among second-year receivers. Anderson also produced touchdowns in five consecutive games, tied for the fourth-longest single-season streak in franchise history. Kearse, then a six-year veteran who was added to the roster a week before the start of the regular season, led the team with a career-best 65 receptions. The duo of Anderson and Kearse, despite not playing together until kickoff weekend, became one of just six wide receiver pairings in the conference to each register five touchdowns, while also becoming the first to both have back-to-back 100-yard receiving games for the Jets since Don Maynard and George Sauer at OAK (12/17/67) and at SD (12/24/67) and the first to complete this feat in the NFL since 2014.

In 2016, his second season with the Jets, following an injury to Decker, Dorrell would get increased contributions from Enunwa, who in his second season established career bests in every category and led the team in receiving yards and receiving touchdowns. Anderson, then an undrafted rookie free agent, finished with the sixth most receiving yards among rookie wide receivers in 2016 and finished seventh in franchise history for most receiving yards by a rookie, becoming the first Jets receiver with multiple touchdown receptions of 40+ yards since 2010. In his first season with the Jets (2015), Dorrell oversaw a record-setting receiving group led by Marshall, who earned Pro Bowl recognition after posting franchise marks with 109 receptions (fourth in the league), 1,502 yards (fourth) and 14 receiving touchdowns (tied for first). Additionally, Decker and Marshall would combine for the most receptions and receiving touchdowns of any wide receiver duo in Jets history while finishing second in team annals in total receiving yards. The pair also logged touchdowns in the same game nine times, besting the NFL record established in 1998.

Before rejoining the NFL coaching ranks in 2015 with the Jets, Dorrell spent 2014 as the offensive coordinator/quarterbacks coach at Vanderbilt.

In his prior NFL stints, Dorrell helped the Texans reach the playoffs in 2012, when he tutored quarterback Matt Schaub to his second career Pro Bowl. With Dorrell's guidance, Schaub recorded 4,008 passing yards and completed 64.3 percent of his passes, his highest completion percentage since 2009.

Prior to his time with Houston, Dorrell spent four seasons in Miami, three as a wide receivers coach (2008-10) and the last as quarterbacks coach (2011). In 2011, he mentored Dolphins quarterback Matt Moore to a career season when he took over the starting job in Week Five. He went on to set career highs in almost every category, while also ranking fourth among AFC quarterbacks with an 88.7 passer rating.

As the wide receivers coach from 2008-10, Dorrell saw Marshall and Davone Bess combine for the fourth most receptions of any duo in the NFL. Bess had 209 receptions from 2008-10, at the time the most by any Dolphins player in his first three years with the team.

A head coach at UCLA from 2003-07, Dorrell was named the 2005 Pac-10 Conference Co-Coach of the Year. He guided the Bruins to five bowl games and an overall record of 35-27. In 2005, Dorrell led UCLA to a 10-2 record and No. 13 national ranking in the USA Today Coaches' Poll. That same season, the Bruins defeated two ranked opponents, No. 21 Oklahoma and No. 10 California. The 2005 squad was led by



KARL DORRELL

quarterback Drew Olson and running back Maurice Jones-Drew, who helped the Bruins rank No. 5 nationally in scoring offense (39.1) and No. 23 in both passing offense (270.3) and total offense (431.0).

Dorrell's first full-time stint in the NFL came from 2000-02 when he served as the wide receivers coach for the Broncos. While with Denver, he helped Rod Smith eclipse 1,000 yards receiving three times and earn two Pro Bowl selections. In 2000, Ed McCaffrey posted 101 receptions for 1,317 yards and combined with Smith to become only the second wide receiver duo to each catch 100 passes in a single season.

Dorrell received his full-time opportunity with the Broncos (2000) after working with the staff during training camp in 1993 and 1999 as part of the NFL's Minority Coaching Fellowship program.

Dorrell coached wide receivers at Colorado from 1992-93 and Arizona State in 1994 before returning to Colorado to serve as offensive coordinator and wide receivers coach of the Buffaloes from 1995-98. While in Colorado, Dorrell helped Charles Johnson and Michael Westbrook become just the fourth pair of receivers on the same team to top 1,000 yards in a season.

Dorrell was an honorable mention All-America receiver at Helix High School in San Diego before helping the Bruins play in three Rose Bowls as a wide receiver during his playing career at UCLA (1982-86). After college, he spent time with the Dallas Cowboys in 1987.

Dorrell graduated with a degree in psychology from UCLA in 1987, and began his coaching career as a graduate assistant at UCLA in 1988. A native of San Diego, CA, Dorrell and his wife, Kim, have two children, Chandler and Lauren.

FLIGHT PLAN

| New York Jets | 2015-Present |
|--|-------------------------|
| Wide Receivers | 2015-Present |
| Vanderbilt | 2014 |
| Offensive Coordinator Quarterbacks | 2014 |
| Houston Texans | 2012-13 |
| Quarterbacks | 2012-13 |
| Miami Dolphins | 2008-11 |
| Quarterbacks | 2011 |
| Wide Receivers | 2008-10 |
| UCLA | 2003-07 |
| Head Coach | 2003-07 |
| Denver Broncos | 2000-02 |
| Wide Receivers | 2000-02 |
| Washington | 1999 |
| Offensive Coordinator Wide Receivers | 1999 |
| Colorado | 1992-93, 1995-98 |
| Offensive Coordinator Wide Receivers | 1995-98 |
| Wide Receivers | 1992-93 |
| Arizona State | 1994 |
| Wide Receivers | 1994 |
| Northern Arizona | 1990-91 |
| Offensive Coordinator Wide Receivers | 1990-91 |
| Central Florida | 1989 |
| Wide Receivers | 1989 |
| | PLAYING CAREER |

| Dallas Cowboys (Wide Receiver) | 1987 |
|--------------------------------|---------|
| UCLA (Wide Receiver) | 1982-86 |



JUSTUS **GALAC** HEAD STRENGTH & CONDITIONING

FLIGHT **PLAN**

Justus Galac returns for his seventh season as the strength and conditioning coach after initially joining the Jets in 2012 as the assistant strength and conditioning coach.

Prior to joining the Jets, he served as the strength and conditioning coach for the Villanova football team (2005-11) and earned recognition as the Samson FCS Strength and Conditioning Coach of the Year in 2010 for his work with the 2009 FCS National Champion Wildcats.

In addition to his strength and conditioning responsibilities, Galac worked as a defensive assistant during his first two seasons with the Wildcats (2005-06).

Prior to entering the coaching ranks, he served as a captain and helped lead SUNY Brockport to two NCAA playoff appearances as a nose tackle in 2000 and 2001 before graduating. He majored in physical education and minored in coaching.

Galac and his wife, Lauren Montanaro Galac, have a daughter, Vivienne Hannah.

| New York Jets | 2012-Present |
|---|---------------------|
| Head Strength & Conditioning | 2013-Present |
| Assistant Strength & Conditioning | 2012 |
| Villanova | 2005-11 |
| Head Strength & Conditioning | 2006-11 |
| Defensive Assistant | 2005 |
| Dickinson | 2003-05 |
| Strength & Conditioning Defensive Assistant | 2003-05 |
| SUNY Brockport | 2002 |
| Student Assistant | 2002 |

PLAYING CAREER

SUNY Brockport (Nose Tackle)

1998-2001





Joe Giacobbe begins his second season in the NFL after initially joining the Jets strength and conditioning staff in 2017.

Prior to the Jets, Giacobbe spent one season at St. Peter's University (NJ) as the assistant director of athletics for athletic performance/ strength and conditioning coach, tasked with designing and implementing year-round training programs for all 19 Division I sports programs at the school.

Giacobbe returned to Rutgers in 2012, serving as the football program's director of player performance and assisting the team with all aspects of both in-season and offseason training, as well as designing the rest and recovery programs.

A former walk-on at Rutgers, Giacobbe played center and nose tackle for the Scarlet Knights from 2002-06, ultimately earning a scholarship. He received the 2006 Loyal Knight award, given to the player who sacrifices his own goals for the benefit of the team.

A 2007 graduate of Rutgers, Giacobbe and his wife, Melissa, have two children, Antonio and Lucia.

| New York Jets 2017 | -Present |
|---|-----------|
| Assistant Strength & Conditioning 201 | 7-Present |
| St. Peter's | 2016 |
| Asst. AD for Athletic Performance Strength & Conditioning | 2016 |
| Rutgers | 2012-15 |
| Director of Player Performance | 2012-15 |
| | |

PLAYING CAREER

FLIGHT PLAN

Rutgers (Center | Nose Tackle)

2002-06



LA'ROI **GLOVER** assistant defensive line

HOMETOWN: San Diego, CA >>> COLLEGE: San Diego State >>> NFL EXPERIENCE: 9th • JETS: 2nd

La'Roi Glover returns for his second season as the Jets assistant defensive line coach. Glover, whose 13-year playing career saw him selected to multiple Pro Bowls and register 83.5 sacks, began his post-playing career as director of player programs with the Rams before entering the coaching ranks with the Jets.

In his first season with the Jets, Glover and Defensive Line Coach Robert Nunn helped Steve McLendon establish a career high in tackles (55) for the second consecutive season, and Leonard Williams finished third in the AFC with 25 quarterback hits.

Additionally, late addition Kony Ealy, who joined the roster shortly before the start of the regular season, recorded nine passes defensed, the second-most by a defensive lineman in the league last season, while in-season signing Xavier Cooper saw action in eight games for the club and recorded 16 tackles, a sack and a pass defensed, all career bests.

Prior to joining the Jets, Glover spent seven seasons working as the Director of Player Programs for the Los Angeles/St. Louis Rams. In that role he was responsible for assisting players with their transition into professional football with the development of programs to address off-the-field matters.

Glover spent 13 seasons as a defensive tackle in the league, playing in 193 games, including 191 consecutive to finish his career, for the Oakland Raiders (1996), New Orleans Saints (1997-2001), Dallas Cowboys (2002-05) and St. Louis Rams (2006-08). He amassed 83.5 sacks during his career and was selected to six consecutive Pro Bowl teams, while also receiving All-Pro recognition four times. He was a firstteam selection for the 2000s All-Decade team. During the 2000 season, Glover led the league with 17.0 sacks, the second most in league history among defensive tackles, and was named NFL Alumni Defensive Lineman of the Year as well as NFC Defensive Player of the Year. Glover is a member of the San Diego State University Hall of Fame, the Breitbard Hall of Fame (established to honor athletes who have excelled athletically in San Diego or who are native San Diegans who have achieved athletic fame elsewhere), the New Orleans Saints Hall of Fame and the inaugural class of the CIF-San Diego Section Hall of Fame. Glover graduated from San Diego State University with a degree in public administration and later received his MBA at Fontbonne University in 2012.

Glover and his wife, Spring, have three children, a son, La'Roi, Jr., and two daughters, Neomie and Sophia.

| New York Jets | 2017-Present |
|-----------------------------|--------------|
| Assistant Defensive Line | 2017-Present |
| Los Angeles/St. Louis Rams | 2010-2016 |
| Director of Player Programs | 2010-2016 |
| - | |

PLAYING CAREER

FLIGHT PLAN

| St. Louis Rams (Defensive Tackle) | 2006-08 |
|---|-----------|
| Dallas Cowboys (Defensive Tackle) | 2002-05 |
| New Orleans Saints (Defensive Tackle) | 1997-2001 |
| Barcelona Dragons NFLE (Defensive Tackle) | 1997 |
| Oakland Raiders (Defensive Tackle) | 1996 |
| San Diego State (Defensive Tackle) | 1992-95 |





KEVIN GREENE outside linebackers

HOMETOWN: Schenectady, NY >>> COLLEGE: Auburn >>> NFL EXPERIENCE: 7th • JETS: 2nd

Kevin Greene, a Hall of Fame player following a 15-year, 160-sack career, returns for his second season leading the Jets outside linebackers. He returned to coaching last season following a three-year hiatus helping multiple Jets outside linebackers to career seasons.

Last season, Greene saw linebacker Jordan Jenkins improve in every category as the second-year pro increased his single-season bests in sacks, tackles, quarterback hits, tackles for loss and fumble recoveries. Jenkins also earned AFC Defensive Player of the Week honors after a two-sack performance vs. Buffalo (11/02/17). In his first season as a starter, linebacker Josh Martin also saw an uptick in production as he led the team in tackles for loss and finished second in quarterback hits all while maintaining a large role on special teams. Additionally, linebacker David Bass, who joined the Jets in Week Three, registered sacks in each of his first two games with the team en route to a career best.

Prior to joining the Jets, Greene spent five seasons with the Packers as their outside linebackers coach. In those five seasons, Green Bay produced 203.0 sacks, the fourth most in the league, while linebacker Clay Matthews produced 50.0 total sacks, the third most of any player and the most among any outside linebackers. Additionally, nine different outside linebackers produced multi-sack seasons for the Packers under Greene, including five rookies.

As a 3-4 outside linebacker during his playing career, Greene played for four different teams – Los Angeles Rams, Pittsburgh Steelers, Carolina Panthers and San Francisco 49ers – and notched 160.0 career sacks, the third most in league history and the most by a linebacker. A five-time Pro Bowl selection and three-time All-Pro selection, Greene registered 10 double-digit sack seasons and led his team in sacks 11 times and the league twice. He played in six conference championship games and one Super Bowl (XXX) and was inducted into the Pro Football Hall of Fame in 2016.

In addition to his 160.0 sacks, Greene finished his career with 26 fumble recoveries, tied for fourth all-time, and five interceptions. He had three returns for touchdowns (two fumbles, one INT) and also posted three safeties. A former walk-on at Auburn, Greene played two seasons (1983-84) for the Tigers and led the SEC in sacks as a senior with 11. He was selected in both the NFL Draft by the Rams in the fifth round and in the USFL territorial draft by the Birmingham Stallions.

While earning a degree in criminal justice at Auburn, Greene also completed ROTC training and served as a captain in a 16-year career in the Army Reserve. He served his military commitments during the offseasons while playing in the NFL.

After his playing career ended, Greene worked in real estate and as a summer NFL coaching intern with five different clubs, including one in 2006 with Miami, where Dom Capers was the Dolphins' defensive coordinator. His most recent coaching internship came in 2008 with the eventual Super Bowl champion Steelers.

Born in Schenectady, NY, Greene and his wife, Tara, have a son, Gavin, and a daughter, Gabrielle.

| | FLIGHT PLAN |
|---|------------------------------|
| New York Jets Outside Linebackers | 2017-Present 2017-Present |
| Green Bay Packers Outside Linebackers | 2009-13 2009-13 |
| PL | AYING CAREER |
| Carolina Panthers (Outside Linebacker) | 1996, 1998-99 |
| San Francisco 49ers (Outside Linebacker) | 1997 |
| Pittsburgh Steelers (Outside Linebacker) | 1993-95 |
| Los Angeles Rams (Outside Linebacker) | 1985-92 |

1983-84



NEWYORKJETS.com • @NYJETS • @NYJETSPR >>>> 2018 NEW YORK JETS MEDIA GUIDE

Auburn (Outside Linebacker)



HOMETOWN: San Diego, CA >>> COLLEGE: Arizona >>> NFL EXPERIENCE: 3rd • JETS: 3rd

FLIGHT PLAN

Jeff Hammerschmidt returns for his third season as the assistant special teams coach. He initially joined Head Coach Todd Bowles' staff with Special Teams Coordinator Brant Boyer in 2016, his first season in the NFL after a 24-year career coaching in the collegiate ranks.

Last season, punter Lachlan Edwards set franchise records with a 46.6 gross punting average and 40.5 net punting average while also placing 33 punts inside the 20-yard line, the second most in franchise history and the third most in the NFL in 2017. Additionally, kicker Chandler Catanzaro connected on the longest field goal in franchise history when he hit a 57-yard field goal at CLV (10/08/17), while also setting a franchise record with a 66.2% touchback rate. Overall, Catanzaro improved from his 75% field goal rate in 2016 as he connected on 25-of-30 attempts (83.3%), including becoming one of just five kickers in the conference with at least 14 makes of 40+ yards last season.

In Hammerschmidt's two seasons with the Jets, the team has committed just 22 penalties on special teams, the fewest of any team in the league. Last season, the kickoff coverage ranked eighth in the league, allowing just 20.0 yards per return.

In Hammerschmidt's first season, kicker Nick Folk connected on 87.1% of his field goal attempts, tied for the sixth best in the league last season and the fourth-highest mark in team history. Additionally, Edwards, then a seventh-round rookie, matched a team rookie record with 75 punts.

Prior to joining the Jets, Hammerschmidt served as a special teams coordinator for his alma mater Arizona (2008-11) before working in the same capacity at Colorado State (2012-15). In his time with the Rams, both the punter and kicker received honorable mention all-conference honors.

Throughout his career, Hammerschmidt has coached every level of the defense (secondary, linebackers and defensive line) while also serving as a defensive coordinator for Southern Utah (1996-97), Saint Mary's (2000-02) and Montana (2003-04). He began his coaching career in 1992 as a graduate assistant at Arizona and has since worked with a handful of current and former NFL players, including Kris Dielman, Adewale Ogunleye, Antwaan Randle El and Brooks Reed.

A four-year letterman, three-year starting safety and first-team All-Pac-10 selection at Arizona, Hammerschmidt was a semifinalist for the 1989 Jim Thorpe Award after beginning his career as an option quarterback. Following his collegiate career, he signed as a free agent with the Los Angeles Rams (1991) and played for the Frankfurt Galaxy of the World League (1992). Hammerschmidt and his wife, Felicity, have two children, Bryn and Bode. He has a bachelor's degree in so-ciology from Arizona.

| New York Jets | 2016-Present |
|---|-------------------------|
| Assistant Special Teams | 2016-Present |
| Colorado State | 2012-15 |
| Special Teams Coordinator Tight Ends | 2015 |
| Special Teams Coordinator Running Backs | 2012-14 |
| Arizona | 1992-95, 2008-11 |
| Special Teams Coordinator Defensive Ends | 2008-11 |
| Defensive Backs | 1994-95 |
| Safeties | 1993 |
| Graduate Assistant | 1992 |
| San Jose State | 2007 |
| Linebackers | 2007 |
| Stanford | 2006 |
| Special Teams Outside Linebackers | 2006 |
| Cal Poly | 2005 |
| Linebackers | 2005 |
| Montana | 2003-04 |
| Defensive Coordinator | 2003-04 |
| Saint Mary's | 2000-02 |
| Defensive Coordinator | 2000-02 |
| Indiana | 1998-99 |
| Special Teams Coordinator Outside Linebackers | 1998-99 |
| Southern Utah | 1996-97 |
| Defensive Coordinator Linebackers Defensive Lin | ne 1996-97 |

PLAYING CAREER

| Frankfurt Galaxy WLAF (Defensive Back) | 1992 |
|--|---------|
| Los Angeles Rams (Defensive Back) | 1991 |
| Arizona (Defensive Back) | 1987-90 |



STEVE **JACKSON** ASSISTANT DEFENSIVE BACKS

HOMETOWN: Houston, TX » COLLEGE: Purdue » NFL EXPERIENCE: 15th • JETS: 1st

Steve Jackson enters his 15th season as an NFL coach and first with the Jets as the team's assistant defensive backs coach, following his appointment to Head Coach Todd Bowles' staff on February 14, 2018.

Prior to joining the Jets staff, Jackson spent two seasons with the Titans as the team's assistant secondary coach, assisting a pair of young players to standout years. Safety Kevin Byard, a former 2016 thirdround selection, was named a first-team All-Pro last year as well as being selected for the Pro Bowl after tying for the league lead with eight interceptions which he returned for 130 yards (second most in the NFL). Additionally, cornerback Adoree' Jackson, the team's firstround selection in 2017, started since Week One and registered 17 passes defensed (according to Radar360), the third most of any rookie. Before the Titans, Jackson spent time coaching with the Lions (2013)

and Redskins (2004-11) before beginning his coaching career with the Bills (2001-03).

Entering the league as a third-round selection in the 1991 NFL Draft, Jackson spent his entire nine-year player career with the Houston Oilers | Tennessee Titans organization, amassing career totals of 14 interceptions and nine sacks, ending his playing career in Super Bowl XXXIV. Before the NFL, he was a four-year starter at Purdue and was a semifinalist for the Jim Thorpe Award, given to the nation's top defensive back, as a senior.

A native of Houston, Texas, Jackson has a daughter, Dominique, and a son, Stephen.

| New York Jets | 2018-Present |
|-------------------------------------|---------------------|
| Assistant Defensive Backs | 2018-Present |
| Tennessee Titans | 2016-17 |
| Assistant Secondary | 2016-17 |
| Detroit Lions | 2013 |
| Assistant Secondary | 2013 |
| Washington Redskins | 2004-11 |
| Safeties | 2004-05, 10-11 |
| Passing Game Coordinator Safeties | 2006-09 |
| Buffalo Bills | 2001-03 |
| Safeties Third Down | 2001-03 |


PLAYING CAREER

FLIGHT PLAN

Houston Oilers|Tennessee Oilers|Tennessee Titans (Safety) 1991-99



NEWYORKJETS.com · @NYJETS · @NYJETSPR >>>> 2018 NEW YORK JETS MEDIA GUIDE



Jimmie Johnson, one of the original hires on Todd Bowles' Jets staff, Jreturns for his fourth season leading the team's tight ends.

Last season, Johnson's group finished in the top half of the league in targets, receptions and 25+ yards catches, becoming one of just three teams in the league to see four different tight ends produce a catch of 20+ yards. Austin Seferian-Jenkins, in his first full season with the Jets, posted career numbers, catching 50 passes for 357 yards, the eighth most receptions in team history for a tight end and the most since Dustin Keller pulled in 65 passes in 2011.

A big part of the run game, Johnson's tight end group has helped block for a Jets rushing offense that has produced 111.9 yards per game on the ground since 2015, the fifth-best average in the AFC. Eric Tomlinson, a key contributor to the rushing attack, has played all 21 of his career games (17 starts) for Johnson after originally joining the club from the Houston Texans practice squad in 2016.

Prior to joining the Jets, Johnson spent eight seasons as the Vikings tight ends coach, utilizing a variety of different players in his time there. During his time in Minnesota, four different tight ends led the group in receptions, including Jermaine Wiggins (2006), Visanthe Shiancoe (2007-11), Kyle Rudolph (2012) and John Carlson (2013). Under Johnson, Shiancoe posted 208 catches for 2,424 yards and 24 touchdowns in five seasons, despite amassing just 35 catches for 253 yards and three touchdowns in the four seasons prior to joining Minnesota. In his final two seasons with Johnson, Rudolph, a former second-round selection, posted 12 touchdowns. Although he missed eight games in those two seasons, Rudolph's 12 touchdowns tied for the fifth-most among tight ends in the NFL. In their time under Johnson, Vikings tight ends also excelled in the red zone, producing 36 touchdowns on just 75 targets, or almost half a touchdown per target, the best in the league.

His group helped pave the way for the NFL's top rushing attack, as the Vikings produced 138.2 yards per game on the ground, the best yards per carry (4.75), the most carries of 10+ yards (505) and the second-most rushing touchdowns (141). Additionally, Minnesota ran out of two-TE sets more than all but one other team and produced the most yards, the highest yards per carry average and the most carries of 10-plus yards in the league.

Before entering the NFL coaching ranks, Johnson was the offensive coordinator/quarterbacks coach at Texas Southern (2004-05), the offensive coordinator/quarterbacks/wide receivers coach at Shaw and the running backs coach at South Carolina State.

Johnson entered the league as a 12th-round pick by the Redskins and spent 10 seasons as an NFL tight end, appearing in 118 games (33 starts) for Washington, Detroit, Kansas City and Philadelphia. He helped pave the way for 1,000-yard rushers in eight of his 10 seasons as a player, including Earnest Byner, Barry Sanders, Ricky Watters and Duce Staley.

As a senior at Howard University, Johnson was an All-MEAC choice after hauling in 31 receptions for 546 yards and nine TDs. He finished his four-year college career with 73 catches for 1,229 yards and 16 TDs.

Johnson earned his bachelor's degree in consumer studies at Howard University and his MBA from George Washington University. He is a native of Augusta, GA, where he attended T.W. Josey High School.

FLIGHT PLAN

| New York Jets | 2015-Present |
|---|----------------|
| Tight Ends | 2015-Present |
| Minnesota Vikings | 2006-13 |
| Tight Ends | 2006-13 |
| Texas Southern | 2004-05 |
| Offensive Coordinator Quarterbacks | 2004-05 |
| Shaw | 2002-03 |
| Offensive Coordinator Quarterbacks | 2003 |
| Offensive Coordinator Quarterbacks Wide Receivers | 2002 |
| South Carolina State | 2001 |
| Running Backs | 2001 |

PLAYING CAREER

| Philadelphia Eagles (Tight End) | 1995-98 |
|---------------------------------|---------|
| Kansas City Chiefs (Tight End) | 1994 |
| Detroit Lions (Tight End) | 1992-93 |
| Washington Redskins (Tight End) | 1989-91 |
| Howard University (Tight End) | 1985-88 |



Mick Lombardi returns for his second season as an offensive assistant | assistant quarterbacks coach with the Jets.

In his first season with the Jets, Lombardi helped coach quarterback Josh McCown to a career season after McCown finished fourth in the league with a 67.3 completion percentage, the third best mark in franchise history. Overall, McCown finished with 2,926 yards passing, 18 touchdowns and a 94.5 passer rating in just 13 games.

Prior to the Jets, Lombardi worked with both San Francisco and New England. With the 49ers, he coached both sides of the ball as an offensive quality control coach (2016) and offensive assistant (2014) and as a defensive assistant (2015) working with the defensive backs. He joined the 49ers in 2013 as an assistant to Head Coach Jim Harbaugh. In two seasons with the Patriots, he spent time as a scouting assistant (2011) and then as a scouting and coaching assistant (2012) working with the offense.

Lombardi began his coaching career as a student assistant coach with his alma mater, Fordham University, for two seasons from 2009 to 2010, working on film breakdowns, scouting reports and with the scout team. He graduated from Fordham in 2011 with a communications degree. He is married to Michelle, and the couple have a son, Dominic.

| New York Jets | 2017-Present |
|--|----------------|
| Offensive Assistant Assistant Quarterbacks | 2017-Present |
| San Francisco 49ers | 2013-16 |
| Offensive Quality Control | 2016 |
| Defensive Assistant | 2015 |
| Offensive Assistant | 2014 |
| Assistant to the Head Coach | 2013 |
| New England Patriots | 2011-12 |
| Scouting Assistant Coaching Assistant | 2012 |
| Scouting Assistant | 2011 |
| Fordham University | 2009-10 |
| Student Assistant Coach | 2009-10 |

FLIGHT PLAN



Aaron McLaurin returns for his fifth season as an assistant strength and conditioning coach with the Jets, his seventh season in the NFL after spending his first two with the Minnesota Vikings (2012-13).

Prior to entering the NFL, McLaurin worked one season as an assistant strength and conditioning coach at Colgate, where he assisted with football and 14 other varsity teams.

In his first collegiate position, he spent three years working on Michigan State University's strength and conditioning staff, serving as a graduate assistant with football, men's and women's basketball, golf, and ice hockey from 2008-09. With the Spartans in 2010, he worked as a strength and conditioning intern, assisting with the development and implementation of strength training programs for 17 Olympic sports teams.

McLaurin earned a bachelor's degree from Hampton University and a master's degree from Michigan State. He worked as a physical education teacher and high school football coach at Heritage High School in Newport News, VA from 2006-07.

McLaurin is married to wife, Justine, and the couple have a son, Alexander.

| New York Jets Assistant Strength & Conditioning | 2014-Present 2014-Present |
|---|-------------------------------------|
| Minnesota Vikings | 2012-13 |
| Assistant Strength & Conditioning | 2012-13 |
| Colgate | 2011 |
| Assistant Strength & Conditioning | 2011 |
| Michigan State | 2008-10 |
| Strength & Conditioning Intern | 2010 |
| Graduate Assistant | 2008-09 |

FI IGHT PI



STUMP MITCHELL RUNNING BACKS

HOMETOWN: Kingsland, GA >>>> COLLEGE: The Citadel >>> NFL EXPERIENCE: 17th • JETS: 2nd

Lyvonia "Stump" Mitchell enters his second season as the team's running backs coach after overseeing a running back group that posted three different 300-yard rushers on the season, one of just three NFL teams to do so. Additionally, the Jets rushing offense was one of just 10 to post at least three games of 175 yards on the ground in 2017.

In his first season with the Jets, Mitchell helped RB Bilal Powell post career bests in both rushing yards (772) and rushing touchdowns (five) while finishing sixth among AFC qualified rushers with a 4.34 yards per carry average. Rookie RB Elijah McGuire posted 492 yards from scrimmage, the third most by a Jets rookie running back since 2000, while also becoming the only rookie running back in franchise history with a two-point conversion. Mitchell also oversaw the transition of Lawrence Thomas, who switch positions from defensive line to fullback. Thomas, who missed all but three games as a rookie in 2016, made the conversion in the third game of the season, appearing in 14 games (four starts).

Prior to joining the Jets, Mitchell spent nine seasons in Seattle (1999-2007), two seasons in Washington (1998-99) and four seasons in Arizona (2013-16), turning a Cardinals rushing attack that ranked 24th or worse each season from 2005-2012, including 32nd four times, to a top 10 rushing offense over his last two seasons.

Under Mitchell, four different backs — Ricky Watters (1999-00), Shaun Alexander (2001-05), Clinton Portis (2008) and David Johnson (2016) — have gained 1,000 yards rushing in a season, while Andre Ellington produced 1,000 scrimmage yards in each of his first two NFL seasons (2013-14). Additionally, Alexander (five times) and Johnson (each of the last two seasons) have produced 10 or more scrimmage touch-downs in a season, including Alexander's then-NFL record 28 in 2005 and Johnson's league-leading 20 in 2016. He has helped produce five Pro Bowl players: Alexander, Johnson and Portis as well as fullbacks Mack Strong and Mike Sellers.

Before he entered the NFL's coaching ranks, Mitchell spent four seasons at Morgan State, first as the team's offensive coordinator (1995) and then three years as head coach. He returned to college football in 2010, serving as the head coach at Southern University for three seasons (2010-12).

Following the conclusion of his NFL playing career, Mitchell began coaching running backs for the San Antonio Rough Riders of the World League of American Football in the spring of 1991. He then moved on to Casa Grande (AZ) High School in 1993 where he served as the head coach for two seasons, leading the team to the state playoffs in his second year. A former ninth-round selection in the 1981 NFL Draft, Mitchell played his entire nine-year NFL career with the Cardinals, signing with Kansas City in 1990 without appearing in a game. Mitchell, who moved with the team from St. Louis to Phoenix, ranks in the top three in franchise history in rushing yards (second), rushing average (second), kickoff return yards (second) and punt return yards (third). Off the field, Mitchell earned recognition as the Chuck Drulis Award winner for community service in 1982 and as the team's Byron "Whizzer" White Humanitarian Award finalist in 1984 for his work in the community.

A four-year player and three-year starter at running back for The Citadel, Mitchell holds school records for rushing yards in a season and for a career, finishing with the second-most rushing yards in the country as a senior in 1980 when he was named as a third-team All-American, Southern Conference Player of the Year and South Carolina Amateur Athlete of the Year.

| | FLIGHT PLAN |
|--------------------------------------|--------------------|
| New York Jets | 2017-Present |
| Running Backs | 2017-Present |
| Arizona Cardinals | 2013-16 |
| Running Backs | 2013-16 |
| Southern | 2010-12 |
| Head Coach | 2010-12 |
| Washington Redskins | 2008-09 |
| Assistant Head Coach Running Backs | 2008-09 |
| Seattle Seahawks | 1999-2007 |
| Running Backs | 1999-2007 |
| Morgan State | 1995-98 |
| Head Coach | 1996-98 |
| Offensive Coordinator | 1995 |
| Casa Grande (AZ) HS | 1993-94 |
| Head Coach | 1993-94 |
| San Antonio Rough Riders WLAF | 1991 |
| Running Backs | 1991 |
| | |

PLAYING CAREER

| Arizona Rattlers AFL (Running Back Return Specialist) | 1993 |
|--|---------|
| Kansas City Chiefs (Running Back Return Specialist) | 1990 |
| St. Louis Phoenix Cardinals (Running Back Return Specialist) | 1981-89 |
| The Citadel (Running Back Return Specialist) | 1977-80 |



ROBERT NUNN DEFENSIVE LINE

HOMETOWN: Apache, OK » COLLEGE: Oklahoma State » NFL EXPERIENCE: 19th • JETS: 2nd

Robert Nunn returns for his second season as the team's defensive line coach, his 19th season in the NFL and 31st season coaching football.

In his first season with the Jets, Nunn oversaw a defensive line group that received contributions from both veteran and young players alike. In his second season with the team, Steve McLendon established a career high in tackles (55) for the second consecutive season, while Leonard Williams finished third in the AFC with 25 quarterback hits and his 19 quarterback hits over the season's final 10 weeks led the conference.

A couple of late additions got up to speed quickly for the Jets as Kony Ealy, who joined the roster shortly before the start of the regular season, recorded nine passes defensed, the second-most by a defensive lineman in the league last season and the most by a Jets defensive lineman since 1994. In-season signing Xavier Cooper saw action in eight games for the club and recorded 16 tackles, a sack and a pass defensed, all career bests.

Additionally, Williams, Ealy and Muhammad Wilkerson all registered interceptions in 2017, making the Jets one of three teams with multiple defensive line interceptions.

Prior to the Jets, Nunn worked with the Cleveland Browns (2016), New York Giants (2010-15), Tampa Bay Buccaneers (2009), Green Bay Packers (2005-08), Miami Dolphins (2001-02, 04) and Washington Redskins (2003). He has been part of six top 10 defenses for three different teams and 19 different players have produced at least 5.0 sacks in a season. Of those 19, 11 matched or established their single-season career bests while coached by him. Among the players coached by Nunn in the NFL are Hall of Famers Bruce Smith, who broke the NFL career sacks record under him in 2003, and Jason Taylor, who established a single-season best 18.5 sacks in 2002, as well as Jason Pierre-Paul and Justin Tuck, both of whom registered multiple 10+ sack seasons with him, while Osi Umenyiora logged 11.5 in 2010.

Before entering the coaching ranks in the NFL, Nunn spent 12 years coaching at the collegiate level, including eight seasons as the head coach (1992-99) at Georgia Military College in Milledgeville, GA after spending his first season at the school (1991) as the defensive coordinator. Among his other stops were coaching defensive ends at Tennessee, where he coached current Jets defensive coordinator Kacy Rodgers, and one season as the defensive line coach at Northeastern Oklahoma A&M College (1988).

Nunn spent four years as a linebacker at Oklahoma State, serving as team captain during his senior year. He graduated from the school in 1988 with a degree in secondary education.

Nunn and his wife, Karen, have six children: a daughter, Josie, and five sons, Noah, Jacob, Nathan, Johnny and Jason.

| New York Jets | 2017-Present |
|--|--------------------|
| Defensive Line | 2017-Present |
| Cleveland Browns | 2016 |
| Defensive Line | 2016 |
| New York Giants | 2010-15 |
| Defensive Line | 2010-15 |
| Tampa Bay Buccaneers | 2009 |
| Defensive Line | 2009 |
| Green Bay Packers | 2005-08 |
| Defensive Tackles | 2005-08 |
| Miami Dolphins | 2000-02, 04 |
| Special Assistant Coach | 2004 |
| Assistant Defensive Line Quality Control | 2001-02 |
| Defensive Assistant | 2000 |
| Washington Redskins | 2003 |
| Defensive Line | 2003 |
| Georgia Military College | 1991-99 |
| Head Coach | 1992-99 |
| Defensive Coordinator | 1991 |
| Tennessee | 1989-90 |
| Defensive Ends | 1989-90 |
| Northeastern Oklahoma A&M College | 1988 |
| Defensive Line | 1988 |

PLAYING CAREER

FLIGHT PLAN

Oklahoma State (Linebacker)

1984-87



JASON VRABLE OFFENSIVE ASSISTANT

HOMETOWN: South Park, PA » COLLEGE: Marietta » NFL EXPERIENCE: 6th • JETS: 2nd

FLIGHT PLAN

Jason Vrable returns as the Jets offensive assistant, his second season as a member of Head Coach Todd Bowles' staff and his sixth season coaching in the NFL.

Prior to his time with the Jets, Vrable spent four seasons with the Bills, the first three as an offensive quality control coach before being promoted to assistant quarterbacks coach. He assumed the role of interim running backs coach following Anthony Lynn's promotion to offensive coordinator in Week Three. Since Week Three, Bills running backs Mike Gillislee (5.71) and LeSean McCoy (5.67) led all qualifying NFL runners in rushing average as the pair also accounted for 23 total touchdowns as part of a Buffalo offense that finished first in the league in rushing yards per game.

Prior to entering the NFL coaching ranks, Vrable spent two seasons at Syracuse, first working as an assistant to the wide receivers coach and then as an assistant to the quarterbacks coach. Following his time with the Orange, Vrable spent two seasons at the University of Charleston as the school's offensive coordinator/quarterbacks/running backs coach, as the school led its conference in total offense and rushing offense.

After his playing career at Marietta, Vrable spent the summer of 2007 as a strength intern at the University of South Florida before returning to Marietta, this time as the school's quarterbacks coach. He spent one season there before joining the Robert Morris staff in the same position.

Vrable set records in all single-season and career passing categories en route to earning multiple Ohio Athletic Conference honors as well as two offensive Most Valuable Player awards at Marietta College. A two-time captain, he was named Marietta's Clyde Lamb Award winner in 2007 recognizing him as the school's male scholar athlete of the year. He was inducted into the Marietta College Athletic Hall of Fame in February of 2018.

Vrable graduated with a master's degree in sports management from Robert Morris University. He and his wife, Jill, have a son, Drake.

| New York Jets | 2017-Present |
|---|----------------|
| Offensive Assistant | 2017-Present |
| Buffalo Bills | 2013-16 |
| Assistant Quarterbacks Interim Running Backs | 2016 |
| Offensive Quality Control | 2013-15 |
| Charleston | 2011-12 |
| Offensive Coordinator Quarterbacks Running Backs | 2011-12 |
| Syracuse | 2009-10 |
| Graduate Assistant Asst. to the Quarterbacks Coach | 2010 |
| Offensive Quality Control Asst. to the Wide Receivers | Coach 2009 |
| Robert Morris | 2008 |
| Quarterbacks | 2008 |
| Marietta | 2007 |
| Quarterbacks | 2007 |
| South Florida | 2007 |
| Strength Intern | 2007 |
| PLAYING | CAREER |

Marietta (Quarterback)

2003-06





DENNARD WILSON DEFENSIVE BACKS

HOMETOWN: Upper Marlboro, MD >>>> COLLEGE: Maryland >>>> NFL EXPERIENCE: 11th • JETS: 2nd

Dennard Wilson returns for his second season as the Jets defensive backs coach, after overseeing a Jets defensive backfield in 2017 that allowed a lower opponent's completion percentage and a lower passer rating than the previous season.

In his first season with the team, Wilson helped integrate the Jets first- and second-round picks, safeties Jamal Adams and Marcus Maye. Adams and Maye led all rookie defensive backs in tackles and finished in third and fourth respectively among all rookies (according to NFL.com statistics). Adams finished with 83 tackles, two sacks, five passes defensed, a forced fumble and fumble recovery, while Maye added 76 tackles, three passes defensed, a forced fumble and tied for the team lead with two interceptions.

Additionally, CB Morris Claiborne led the defense with 11 passes defensed, while CB Buster Skrine posted multiple forced fumbles and fumble recoveries, one of just 10 cornerbacks to do so since 2011, while finishing second with 10 passes defensed. Additionally, Skrine finished as one of just three cornerbacks in the league this season with an interception, forced fumble, fumble recovery and a sack.

With the Rams, Wilson held the defensive backs coach position for two seasons, overseeing a passing defense that improved from 23rd in 2015 to ninth overall in 2016. Since 2015, cornerback Trumaine Johnson has picked off eight passes, tied for the fifth most in the league and third most among corners. Before spending two seasons as the defensive backs coach, Wilson worked as the Rams defensive quality control coach after joining the team in 2012.

Wilson entered the NFL coaching ranks with the Rams after four years as a pro scout with the Chicago Bears, evaluating pro players and scouting opponents.

Before the NFL, Wilson coached at both of his former schools, first as a defensive backs coach/passing game coordinator for DeMatha (MD) High School (2004-06) and then as a graduate assistant at the University of Maryland (2007-08). A three-year starter at Maryland, Wilson played four years as a defensive back and was selected as captain for the 2002-04 seasons, earning All-Atlantic Coast Conference honorable mention in 2004. After Maryland, he signed with the Washington Redskins as an undrafted rookie free agent, joining the team as a member of the practice squad before suffering a season-ending injury.

Wilson graduated from the University of Maryland in 2004 with a degree in communications. He is married to his wife, Taihitia, and the couple have a daughter, Riley.

| | FLIGHT PLAN |
|--|--------------------|
| New York Jets | 2017-Present |
| Defensive Backs | 2017-Present |
| Los Angeles St. Louis Rams | 2012-16 |
| Defensive Backs | 2015-16 |
| Defensive Quality Control | 2012-14 |
| Chicago Bears | 2008-11 |
| Scout | 2008-11 |
| Maryland | 2007-08 |
| Graduate Assistant | 2007-08 |
| DeMatha (MD) HS | 2004-06 |
| Defensive Backs Passing Game Coordinator | 2004-06 |

| | PLAYING CAREER |
|------------------------------|-----------------------|
| Washington Redskins (Safety) | 2004 |
| Maryland (Safety) | 2000-03 |



PLAYER Blos



NEWYORKJETS.com • @NYJETS • @NYJETSPR >>>> 2018 NEW YORK JETS MEDIA GUIDE



PRO CAREER

• Second-year safety who joined the Jets as the sixth-overall selection in the 2017 NFL Draft...Started all 16 games in his rookie season, leading all rookie defensive backs in tackles (stats according to Radar360).

• Last season (2017), started all 16 games totaling 83 tackles, two sacks, five passes defensed, one forced fumble and two fumble recoveries...Along with fellow rookie safety Marcus Maye, finished first and second in the league among rookie defensive backs in total tackles (stats according to NFL.com)...Named to the PFWA All-Rookie team, the first rookie defensive back to earn the honor for the Jets since CB Darrelle Revis in 2007.

| | | CAREE | R BESTS |
|-------------------|-----|------------------|----------|
| Category | No. | Орр | Date |
| Tackles | 10 | at NE | 12/31/17 |
| Sacks | 1 | 2x, last at MIA | 10/22/17 |
| Passes Defensed | 1 | 5x, last at NE | 12/31/17 |
| Forced Fumbles | 1 | at NO | 12/17/17 |
| Fumble Recoveries | 1 | 2x, last vs. BUF | 11/02/17 |

OFF THE FIELD

• Father, George Adams, was a former first-round selection by NYG at running back in 1985.

• Majored in general business.

• Participated in the M&T Bank Touchdown for Teachers program, where he surprised the winning teacher with a \$2,000 grant and ran a PLAY 60 clinic with the students.

• Participated in the Jets PLAY 60 Character Camp, where Jets rookies taught young fans the value of good character.

FOLLOW JAMAL

@TheAdams_era

(O) @presidentmal_

SEASON-BY-SEASON REVIEW

2017 NEW YORK JETS

(GP|GS|DNP|IA): 16|16|0|0

Started all 16 games as a rookie, leading all NFL rookie secondary players in total tackles (according to NFL.com) as well as finishing with the most tackles among Jets defensive backs...Named to the PFWA All-Rookie Team, the first Jets defensive back to receive the honor since CB Darrelle Revis in 2007...Posted season totals of 83 tackles, two sacks, five passes defensed, one forced fumble and two fumble recoveries. SEASON HIGHLIGHTS: (12/31 at NE) ... Registered a career-high 10 tackles with one pass defensed. (12/17 at NO)...Led the secondary in tackles with nine and tallied his first career forced fumble, jarring the ball loose from WR Brandon Coleman, leading to a LB Jordan Jenkins recovery. (11/2 vs. BUF) ... Recorded his second consecutive game with a fumble recovery after S Marcus Maye pried the ball loose from TE Nick O'Leary late in the third guarter. (10/29 vs. ATL)...Recorded his first-career fumble recovery on an aborted snap late in the first guarter. (10/22 at MIA)...In the second guarter, batted a ball at the line of scrimmage that was then intercepted by DL Muhammad Wilkerson, leading to a score two plays later...Also sacked Jay Cutler for a loss of eight yards. (10/1 vs. JAX)...Started at safety for a Jets secondary that limited Blake Bortles to 140 passing yards and a 52.1 passer rating. (9/24 vs. MIA)...Tallied two tackles (both for loss), a pass defensed, a quarterback hit and his first career sack, dropping Cutler for a 10-yard loss...Prior to MIA's final drive, the Jets secondary limited the MIA wide receiving corps to just 13 catches on 25 targets and held Cutler to a 46.8 passer rating. (9/10 at BUF)...Started in his NFL debut, logging five tackles and a pass defensed while contributing to a secondary that limited BUF wide receivers to just four receptions.

CAREER TRANSACTIONS

• 04/27/17, NYJ, D1 (6)

| | | | | | | | | | | | | | C | AREE | R ST | ATIS | rics |
|-------|----------|----|----|----|----|----|-----|------|-----|-----|----|----|----|------|------|--------|-------|
| Year | Team | GP | GS | TT | S | Α | Sk | Yds | Int | Yds | Lg | TD | PD | FF | FR | Yds | TD |
| 2017 | Jets | 16 | 16 | 83 | 65 | 18 | 2.0 | 18.0 | 0 | 0 | 0 | 0 | 5 | 1 | 2 | 0 | 0 |
| Caree | r Totals | 16 | 16 | 83 | 65 | 18 | 2.0 | 18.0 | 0 | 0 | 0 | 0 | 5 | 1 | 2 | 0 | 0 |
| | | | | | | | | | | | | | ļ | | ONAL | STATIS | STICS |

Special Teams Tackles: 1 (Career): 1 (2017)

63

JAMAL ADAMS



BEFORE THE NFL

• Appeared in 37 games (26 starts) over three years at LSU, including 24 consecutive starts over the last two seasons...Finished with 209 tackles (17.5 for loss), five interceptions and 2.0 sacks...Played on two top 10 defenses in his three seasons with the Tigers, despite having three different coordinators.

• In his final season for the Tigers, named a first-team All-American and first-team All-SEC selection...Recognized as a permanent captain after starting all 12 games for a defense that finished No. 10 in the country with 314.4 yards allowed per game...Registered 76 tackles [7.5 for loss], with an interception and forced fumble in addition to his four passes defensed.

• Saw action on offense, defense and special teams for Hebron (TX) HS, finishing as a five-star rated safety by 247sports, the No.1 safety prospect by Scout.com and the 18th best prospect by ESPN.com...Finished his final two HS seasons with 138 tackles and seven interceptions while also rushing 62 times for 453 yards and 11 touchdowns and catching 19 passes for 477 yards and nine touchdowns...Named the District 5-5A MVP as a senior.



2017 NEW YORK JETS

| Date | Орр | GP | GS | TT | S | Α | Sk | Yds | Int | Yds | Lg | TD | PD | FF | FR | Yds | TD |
|-------|--------|----|----|----|----|----|-----|------|-----|-----|----|----|----|----|----|-----|----|
| 9/10 | at BUF | 1 | 1 | 5 | 4 | 1 | - | - | - | - | - | - | 1 | - | - | - | - |
| 9/17 | at OAK | 1 | 1 | 4 | 3 | 1 | - | - | - | - | - | - | - | - | - | - | - |
| 9/24 | MIA | 1 | 1 | 2 | 2 | 0 | 1.0 | 10.0 | - | - | - | - | 1 | - | - | - | - |
| 10/1 | JAX | 1 | 1 | 5 | 3 | 2 | - | - | - | - | - | - | - | - | - | - | - |
| 10/8 | at CLV | 1 | 1 | 9 | 7 | 2 | - | - | - | - | - | - | - | - | - | - | - |
| 10/15 | NE | 1 | 1 | 4 | 3 | 1 | - | - | - | - | - | - | - | - | - | - | - |
| 10/22 | at MIA | 1 | 1 | 5 | 4 | 1 | 1.0 | 8.0 | - | - | - | - | 1 | - | - | - | - |
| 10/29 | ATL | 1 | 1 | 4 | 4 | 0 | - | - | - | - | - | - | - | - | 1 | 0 | 0 |
| 11/2 | BUF | 1 | 1 | 4 | 3 | 1 | - | - | - | - | - | - | - | - | 1 | 0 | 0 |
| 11/12 | at TB | 1 | 1 | 6 | 6 | 0 | - | - | - | - | - | - | - | - | - | - | - |
| 11/26 | CAR | 1 | 1 | 4 | 3 | 1 | - | - | - | - | - | - | - | - | - | - | - |
| 12/3 | KC | 1 | 1 | 1 | 1 | 0 | - | - | - | - | - | - | - | - | - | - | - |
| 12/10 | at DEN | 1 | 1 | 5 | 5 | 0 | - | - | - | - | - | - | - | - | - | - | - |
| 12/17 | at NO | 1 | 1 | 8 | 7 | 1 | - | - | - | - | - | - | - | 1 | - | - | - |
| 12/24 | LAC | 1 | 1 | 7 | 7 | 0 | - | - | - | - | - | - | 1 | - | - | - | - |
| 12/31 | at NE | 1 | 1 | 10 | 3 | 7 | - | - | - | - | - | - | 1 | - | - | - | - |
| 2017 | Totals | 16 | 16 | 83 | 65 | 18 | 2.0 | 18.0 | 0 | 0 | 0 | 0 | 5 | 1 | 2 | 0 | 0 |

CAREER FUMBLES

| Date | Орр | Qtr | Dwn | Last LOS | Fumbled | Forced | Recovered | Yds |
|----------|-------------|-----|-----|----------|--------------------|---------------|-------------------|-----|
| 10/29/17 | NYJ vs. ATL | 1 | 1 | ATL 18 | QB Matt Ryan | Aborted | Adams | 0 |
| 11/02/17 | NYJ vs. BUF | 3 | 3 | BUF 46 | TE Nick O'Leary | S Marcus Maye | Adams | 0 |
| 12/17/17 | NYJ at NO | 3 | 2 | NYJ 13 | WR Brandon Coleman | Adams | LB Jordan Jenkins | 0 |

| | | | | | | CARE | ER SACKS |
|----------|-------------|-----|-----|----------|-------------|-------------|----------|
| Date | Орр | Qtr | Dwn | Last LOS | Quarterback | Shared With | Yds |
| 09/24/17 | NYJ vs. MIA | 2 | 3 | MIA 17 | Jay Cutler | - | 10 |
| 10/22/17 | NYJ at MIA | 2 | 3 | MIA 40 | Jay Cutler | - | 8 |



PRO CAREER

• Fourth-year defensive lineman who entered the league (2015) as third-round selection by IND...Acquired by the Jets on draft day (04/28/18) after spending his first three seasons with IND appearing in 29 games (19 starts) and recording 74 tackles, three sacks, four passes defensed, a forced fumble, a fumble recovery and a blocked field goal.

• Last season (2017), started eight of the first nine games before being placed in injured reserve (11/19)...Registered a single-season best two sacks while adding 22 tackles and his first career forced fumble and blocked field goal.

BEFORE THE NFL

• Completed his career at Stanford with 140 tackles (76 solo), 17.0 sacks, one forced fumble, one fumble recovery and seven passes defensed in 48 career games (35 starts)...Earned several accolades as a fifth year senior, including first-team All-Pac-12, first-team Pac-12 All-Academic, SI.com All-America honorable mention and Phil Steele first-team All-Pac-12 honors...In his final college season, recorded 65 tackles (40 solo), 15.0 tackles for loss, 8.5 sacks and two passes defensed in 13 games played.

• Played at Woodward (GA) Academy and was rated as the nation's 27th-best defensive player by Rivals.com...Completed his prep career with 183 tackles and 20.5 sacks in leading school to Region 4AAA runner-up finishes in 2008 and 2009...Was an Atlanta Journal Constitution first-team all-state selection as well as a three-time South Fulton Neighbor All-South Metro and a two-time all-4AAA region choice.

OFF THE FIELD

• Majored in political science at Stanford.

• Lettered in basketball and track and field...Won the state championship and broke the school record in shot put.

@HenryAnderson91

SEASON-BY-SEASON REVIEW

2017 IND

Started eight of the first nine games before being placed on injured reserve [11/19]...Registered a single-season best two sacks while adding 22 tackles and his first career forced fumble and blocked field goal.**SEASON HIGHLIGHTS: (10/29 at CIN)**...Recorded a sack for the second consecutive week, this time bringing down Andy Dalton for an eight-yard loss...Registered the first blocked kick of his career, after blocking a Randy Bullock 34-yard attempt in the first quarter...Added a season-high eight tackles. **(10/22 vs. JAX)**...Posted the first forced fumble of his career when he strip-sacked Blake Bortles at the end of the first half to help halt a potential scoring drive.

2016 IND

(GP|GS|DNP|IA): 11|2|0|5

FOLLOW HENRY

(GP|GS|DNP|IA): 9|8|0|0

Appeared in a season best 11 games (two starts) and posted 15 tackles (12 solo) and two passes defensed while also recording his first fumble recovery of his career. **SEASON HIGHLIGHTS: (12/18 at MIN)**...Registered the first fumble recovery of his career following a LB Robert Mathis strip-sack of Sam Bradford.

2015 IND

(GP|GS|DNP|IA): 9|9|0|0

Started all nine games he played before an injury forced him to miss the final eight weeks...Recorded a single-season best with 37 tackles (31 solo) as well as a sack and two passes defensed.

SEASON HIGHLIGHTS: (9/21 vs. NYJ)...Registered the first sack of his career after bringing down Ryan Fitzpatrick for a one-yard loss. (9/13 at BUF)...Started in his NFL debut as he posted a single-game high with 10 tackles, three of which were for loss.

| | | | | | | | | | | | | | C | AREE | R ST | ATIS | TICS |
|-------|-----------|----|----|----|----|----|-----|-----|-----|-----|----|----|----|------|------|------|------|
| Year | Team | GP | GS | TT | S | Α | Sk | Yds | Int | Yds | Lg | TD | PD | FF | FR | Yds | TD |
| 2015 | IND | 9 | 9 | 37 | 31 | 6 | 1.0 | 1.0 | 0 | 0 | 0 | 0 | 2 | 0 | 0 | 0 | 0 |
| 2016 | IND | 11 | 2 | 15 | 12 | 3 | 0.0 | 0.0 | 0 | 0 | 0 | 0 | 2 | 0 | 1 | 0 | 0 |
| 2017 | IND | 9 | 8 | 22 | 15 | 7 | 2.0 | 8.0 | 0 | 0 | 0 | 0 | 0 | 1 | 0 | 0 | 0 |
| Caree | er Totals | 29 | 19 | 74 | 58 | 16 | 3.0 | 9.0 | 0 | 0 | 0 | 0 | 4 | 1 | 1 | 0 | 0 |

Blocked Kicks: 1 (Career): 1 (2017)

ADDITIONAL STATISTICS

65

HENRY ANDERSON



CAREER TRANSACTIONS

- 04/28/18, NYJ, Trade, IND, Compensation: 2018 D7 (235)
- 11/09/17, IND, IR
- 11/09/15, IND, IR
- 05/01/15, IND, D3 (93)

| | | CAREE | R BESTS |
|-------------------|-----|------------------|----------|
| Category | No. | Орр | Date |
| Tackles | 10 | at BUF | 09/13/15 |
| Sacks | 1.0 | 3X, last at CIN | 10/29/17 |
| Passes Defensed | 1 | 4X, last vs. JAX | 01/01/17 |
| Forced Fumbles | 1 | vs. JAX | 10/22/17 |
| Fumble Recoveries | 1 | at MIN | 12/18/16 |

CAREER SACKS

| Date | Орр | Qtr | Dwn | Last LOS | Quarterback | Shared | Yds |
|-------------|-------------|-----|-----|----------|------------------|--------|-----|
| 09/21/15 | IND vs. NYJ | 1 | 2 | NYJ 20 | Ryan Fitzpatrick | - | 1 |
| 10/22/17 | IND vs. JAX | 2 | 3 | IND 25 | Blake Bortles** | - | 0 |
| 10/29/17 | IND at CIN | 4 | 3 | CIN 43 | Andy Dalton | - | 8 |
| **Forcod Fu | imblo | | | | | | |

Forced Fumble

2017 INDIANAPOLIS COLTS GP PD FF FR S TD Yds TD Date GS TT A Sk Yds Yds Opp Int Lg 0 9/10 at LAR 1 1 1 1 9/17 ARZ 0 2 2 0 1 9/24 CLV 1 1 0 1 1 10/1 at SEA 2 1 10/8 SF 2 1 1 1 10/16 at TEN 0 1 1 1 2 10/22 JAX 3 1 1 1.0 0.0 1 10/29 at CIN 7 5 2 1.0 1 1 8.0 _ 11/5 at HST 3 3 0 1 1 _ _ _ PLACED ON INJURED RESERVE (11/9) 11/12 PIT 2017 Totals 9 0 0 0 1 0 0 0 8 22 15 7 2.0 8.0 0 0

2016 INDIANAPOLIS COLTS Date GP GS TT S A Sk Yds Int Yds TD PD FF FR Yds TD Opp Lg 9/11 DET INACTIVE 9/18 at DEN INACTIVE 9/25 SD 1 0 3 2 1 10/2 at JAX 0 1 1 0 1 10/9 CHI 0 0 1 1 1 10/16 at HST 1 0 1 1 0 INACTIVE 10/23 at TEN 10/30 KC INACTIVE 11/6 at GB **INACTIVE** 11/20 TEN 0 1 11/24 PIT 0 2 1 1 12/5 at NYJ 0 1 12/11 HST 0 1 1 0 1 12/18 at MIN 0 0 0 1 _ _ _ 12/24 at OAK 3 3 0 1 1 JAX 1 1 3 3 0 1 _ 2 2016 Totals 11 2 15 12 3 0.0 0.0 0 0 0 0 0 1 0 0

1/1





2015 INDIANAPOLIS COLTS

CADEED EIIMRI EG

| Date | Орр | GP | GS | TT | S | Α | Sk | Yds | Int | Yds | Lg | TD | PD | FF | FR | Yds | TD |
|-------|--------|-----|--------|---------|-------|--------|----------|-----|-----|-----|----|----|----|----|----|-----|----|
| 9/13 | at BUF | 1 | 1 | 10 | 8 | 2 | - | - | - | - | - | - | - | - | - | - | - |
| 9/21 | NYJ | 1 | 1 | 7 | 6 | 1 | 1.0 | 1.0 | - | - | - | - | - | - | - | - | - |
| 9/27 | at TEN | 1 | 1 | 3 | 2 | 1 | - | - | - | - | - | - | - | - | - | - | - |
| 10/4 | JAX | 1 | 1 | 5 | 5 | 0 | - | - | - | - | - | - | 1 | - | - | - | - |
| 10/8 | at HST | 1 | 1 | 4 | 4 | 0 | - | - | - | - | - | - | - | - | - | - | - |
| 10/18 | NE | 1 | 1 | 1 | 0 | 1 | - | - | - | - | - | - | 1 | - | - | - | - |
| 10/25 | NO | 1 | 1 | 1 | 1 | 0 | - | - | - | - | - | - | - | - | - | - | - |
| 11/2 | at CAR | 1 | 1 | 5 | 4 | 1 | - | - | - | - | - | - | - | - | - | - | - |
| 11/8 | DEN | 1 | 1 | 1 | 1 | 0 | - | - | - | - | - | - | - | - | - | - | - |
| 11/22 | at ATL | PLA | CED ON | I INJUF | RED R | ESERVE | E (11/9) | - | - | - | - | - | - | - | - | - | - |
| 2015 | Totals | 9 | 9 | 37 | 31 | 6 | 1.0 | 1.0 | 0 | 0 | 0 | 0 | 2 | 0 | 0 | 0 | 0 |
| 1 | | | | | | | | | | | | | | | | | |

| | | | | | | | CAREERFOR | IDLES |
|----------|-------------|-----|-----|----------|--------------------|------------------|------------------|-------|
| Date | Орр | Qtr | Dwn | Last LOS | Fumbled | Forced | Recovered | Yds |
| 12/18/16 | IND at MIN | 3 | 1 | IND 24 | QB Sam Bradford** | LB Robert Mathis | Anderson | 0 |
| 10/22/17 | IND vs. JAX | 2 | 3 | IND 25 | QB Blake Bortles** | Anderson | CB Darius Butler | 32 |
| **Caused | on a sack | | | | | | | |



2018 NEW YORK JETS MEDIA GUIDE DE NEWYORKJETS.com • @NYJETS • @NYJETSPR



HOMETOWN: Ft. Lauderdale, FL >>>> HIGH SCHOOL: South Plantation (FL) >>>> COLLEGE: Temple

PRO CAREER

• Third-year wide receiver who originally signed with the Jets as an undrafted free agent (2016)...Has appeared in 32 career games (23 starts), notching 103 receptions for 1,528 yards (14.8 yards per reception) and nine touchdowns...His 1,528 receiving yards are the most in the first two years of a player in Jets history since Keyshawn Johnson racked up 1,807 during the 1996-97 seasons.

• Among receivers with 100 receptions since the start of 2016, his percentage of 40-yard catches (6.7%), 30-yard catches (10.5%) and 20-yard catches (25.7%) all rank in the top 10 league-wide.

• Last season (2017), led the Jets with 941 receiving yards and seven touchdowns on 63 receptions (second on team)...Finished third among all second-year players in receptions and receiving yards, while tying for first in touchdowns...Six of his team-best seven touchdown receptions came in a five-game span (from Week Seven to Week 12), where he caught at least one touchdown in all five games, making him just the seventh player in Jets history to achieve the feat and the fifth player in team history to record this benchmark in the same season...Along with WR Jermaine Kearse, part of the only duo in the NFL to both record 100 receiving yards in back-to-back games during the 2017 season, while the pair were just one of seven duos in the league to each record 60 receptions.

• As a rookie (2016), his 587 yards receiving were the most by an undrafted Jets rookie receiver since 2000 (Wayne Chrebet) and ranked seventh overall in receiving yardage by a rookie in franchise history... Also was the first Jets receiver since Braylon Edwards in 2010 to post multiple 40-yard receiving touchdowns in a single season...Posted four receptions of 40+ yards as a rookie, trailing only Odell Beckham, Jr. (six), Amari Cooper (six) and Martavis Bryant (five) among rookie receivers the last three seasons.

| | | | | CA | REE | R STA | TIS | IICS |
|-------|----------|----|----|-----|------|-------|-----|-------------|
| Year | Team | GP | GS | Rec | Yds | Avg | Lg | TD |
| 2016 | Jets | 16 | 8 | 40 | 587 | 14.7 | 52 | 2 |
| 2017 | Jets | 16 | 15 | 63 | 941 | 14.9 | 69t | 7 |
| Caree | r Totals | 32 | 23 | 103 | 1528 | 14.8 | 69t | 9 |

| | | | 1 | (-00 | (ARI | D GA | MES |
|----------|---------|-----|-----|------|------|------|-----|
| Date | Орр | W/L | Rec | Yds | Avg | Lg | TD |
| 10/29/17 | vs. ATL | L | 6 | 104 | 17.3 | 32 | 1 |
| 11/26/17 | vs. CAR | L | 6 | 146 | 24.3 | 54t | 2 |
| 12/03/17 | vs. KC | W | 8 | 107 | 13.4 | 26 | 0 |

🥑 @youngamazing9

(O) @chosen1ra

SEASON-BY-SEASON REVIEW

2017 NEW YORK JETS

(GP|GS|DNP|IA): 16|15|0|0

FOLLOW ROBBY

Led the Jets with 941 receiving yards and seven touchdowns on 63 receptions (second on team) after again appearing in all 16 games (15 starts)...Finished third among all second-year players in receptions and receiving yards, while tying for first in touchdowns... Six of his team-best seven touchdown receptions came in a five-game span (from Week Seven to Week 12), where he caught at least one touchdown in all five games, making him just the seventh player in Jets history to achieve the feat and the fifth player in team history to record this benchmark in the same season...Along with WR Jermaine Kearse, part of the only duo in the NFL to both record 100 receiving yards in back-to-back games during the 2017 season, while the pair were just one of seven duos in the league to each record 60 receptions. SEASON HIGHLIGHTS: (12/3 vs. KC)...Eclipsed 100 receiving yards for the second week in a row, posting eight receptions for 107 yards. (11/26 vs. CAR)...Set career-highs with 146 receiving yards and two touchdowns on six receptions, marking his fifth consecutive game with at least one touchdown catch...His 54-yard touchdown reception marked the second-longest catch of his career. (11/12 at TB)...Posted four receptions for a team-best 85 yards with one touchdown. (11/2 vs. BUF)...Logged a 25-yard touchdown reception in the win, marking the third consecutive game he found the endzone. (10/29 vs. ATL) ... Caught a touchdown for the second consecutive game on a 24-yard reception and eclipsed 100 receiving yards for the first time in his career, finishing with six receptions for 104 yards. (10/22 at MIA) ... Scored first career touchdown on the road and second of the season on an 18-yard strike in the first quarter. (10/1 vs. JAX)...Hauled in a 41yard reception on third down, his second game in a row with a 40-plus yard reception. (9/24 vs. MIA)...Tallied three catches for a game-high 95 yards in the victory, including a career-long 69-yard touchdown reception in the second quarter.

2016 NEW YORK JETS

(GP|GS|DNP|IA): 16|8|0|0

Appeared in all 16 games (eight starts) in his rookie campaign and tallied 42 receptions for 587 yards (14.0 yards per reception) and two touchdowns...His 587 receiving yards ranked sixth amongst rookie wide receivers and first amongst undrafted free agents...Added three rushes for 42 yards. **SEASON HIGHLIGHTS:** (12/17 vs. MIA)...Hauled in four passes for 80 yards, including a 40-yard touchdown. (12/11 at SF)...Recorded six receptions for 99 yards, both marking career highs, including hauling in a 26-yard pass in overtime, which set up RB Bilal Powell's game-winning touchdown run...Also contributed two rushes



ROBBY ANDERSON

for 12 yards. **(12/5 vs. IND)**...Tallied four receptions for 61 yards and recorded his first career touchdown on a 40-yard connection. **(11/13 vs. LA)**...Hauled in a career long 52-yard reception...Finished the game with 69 receiving yards on three catches. **(10/23 vs. BLT)**...Brought in three receptions for 41 yards, including a 28-yard connection from Ryan Fitzpatrick...With less than 2:00 to play in the second quarter, he took a reverse 30 yards to the BLT 13, setting up a RB Matt Forté touchdown on the next play that gave the Jets a 14-13 lead late in the first half...The 30-yard rush was the first carry of his career. **(10/2 vs. SEA)**...Recorded his first NFL start, compiling two catches for 12 yards. **(9/25 at KC)**...Hauled in his first NFL reception, bringing in a 26-yard catch...Finished the game with two receptions for 34 yards.

CAREER TRANSACTIONS

• 05/05/16, NYJ, Signed, Undrafted FA

BEFORE THE NFL

• Started at receiver in 22 games for the Owls...Posted 108 receptions, 1,730 receiving yards and 16 receiving touchdowns.

• In his final season at Temple, started all 13 games...Recorded 70 receptions for 939 receiving yards and seven touchdowns...Named third-team All-American Athletic Conference...As a sophomore, caught 44 passes for 791 yards and nine touchdowns...Returned 11 kickoffs for 233 yards.

• First played cornerback at Temple as a redshirt sophomore before converting to wide receiver later in the year.

OFF THE FIELD

• Held his first toy drive giveaway 2017 for Christmas in Broward Country, FL.

| | | | | 2017 | 'NE\ | N YO | RK J | ETS |
|-------|--------|----|----|------|------|------|------|-----|
| Date | Орр | GP | GS | Rec | Yds | Avg | Lg | TD |
| 9/10 | at BUF | 1 | 1 | 4 | 22 | 5.5 | 11 | 0 |
| 9/17 | at OAK | 1 | 1 | 2 | 28 | 14.0 | 19 | 0 |
| 9/24 | MIA | 1 | 1 | 3 | 95 | 31.7 | 69t | 1 |
| 10/1 | JAX | 1 | 1 | 3 | 59 | 19.7 | 41 | 0 |
| 10/8 | at CLV | 1 | 1 | 2 | 16 | 8.0 | 10 | 0 |
| 10/15 | NE | 1 | 1 | 4 | 76 | 19.0 | 32 | 0 |
| 10/22 | at MIA | 1 | 1 | 3 | 35 | 11.7 | 18t | 1 |
| 10/29 | ATL | 1 | 1 | 6 | 104 | 17.3 | 32 | 1 |
| 11/2 | BUF | 1 | 1 | 4 | 48 | 12.0 | 25t | 1 |
| 11/12 | at TB | 1 | 0 | 4 | 85 | 21.3 | 38t | 1 |
| 11/26 | CAR | 1 | 1 | 6 | 146 | 24.3 | 54t | 2 |
| 12/3 | KC | 1 | 1 | 8 | 107 | 13.4 | 26 | 0 |
| 12/10 | at DEN | 1 | 1 | 3 | 27 | 9.0 | 13 | 0 |
| 12/17 | at NO | 1 | 1 | 5 | 40 | 8.0 | 15 | 0 |
| 12/24 | LAC | 1 | 1 | 5 | 51 | 10.2 | 16 | 0 |
| 12/31 | at NE | 1 | 1 | 1 | 2 | 2.0 | 2 | 0 |
| 2017 | Totals | 16 | 15 | 63 | 941 | 14.9 | 69t | 7 |

| | | CARE | ER BESTS |
|----------------------|-----|---------|----------|
| Category | No. | Орр | Date |
| Receptions | 8 | vs. KC | 12/03/17 |
| Receiving Yards | 146 | vs. CAR | 11/26/17 |
| Receiving TDs | 2 | vs. CAR | 11/26/17 |
| Carries | 2 | at SF | 12/11/16 |
| Rush Yards | 30 | vs. BLT | 10/23/16 |
| Longest Reception | 69t | vs. MIA | 09/24/17 |
| Longest TD Reception | 69t | vs. MIA | 09/24/17 |
| Longest Run | 30 | vs. BLT | 10/23/16 |

• Participated in the NFL's 18th annual Hometown Huddle where New York Jets players unveiled an outdoor PLAY 60 game court for 30 children.

| | | | | 2016 | NE | N YO | RK J | ETS |
|-------|--------|----|----|------|-----|------|------|-----|
| Date | Орр | GP | GS | Rec | Yds | Avg | Lg | TD |
| 9/11 | CIN | 1 | 0 | - | - | - | - | - |
| 9/15 | at BUF | 1 | 0 | - | - | - | - | - |
| 9/25 | at KC | 1 | 0 | 2 | 34 | 17.0 | 26 | 0 |
| 10/2 | SEA | 1 | 1 | 2 | 12 | 6.0 | 7 | 0 |
| 10/9 | at PIT | 1 | 1 | 1 | 10 | 10.0 | 10 | 0 |
| 10/17 | at ARZ | 1 | 1 | 2 | 24 | 6.0 | 7 | 0 |
| 10/23 | BLT | 1 | 1 | 3 | 41 | 13.7 | 28 | 0 |
| 10/30 | at CLV | 1 | 1 | 3 | 31 | 10.3 | 17 | 0 |
| 11/6 | at MIA | 1 | 1 | 4 | 49 | 12.3 | 27 | 0 |
| 11/13 | LA | 1 | 0 | 3 | 69 | 23.0 | 52 | 0 |
| 11/27 | NE | 1 | 1 | 2 | 34 | 17.0 | 25 | 0 |
| 12/5 | IND | 1 | 0 | 4 | 61 | 15.3 | 40t | 1 |
| 12/11 | at SF | 1 | 0 | 6 | 99 | 16.5 | 40 | 0 |
| 12/17 | MIA | 1 | 1 | 4 | 80 | 20.0 | 40t | 1 |
| 12/24 | at NE | 1 | 0 | - | - | - | - | - |
| 1/1 | BUF | 1 | 0 | 4 | 43 | 10.8 | 17 | 0 |
| 2016 | Totals | 16 | 8 | 40 | 587 | 14.7 | 52 | 2 |

CAREER TOUCHDOWNS

| Date | Game | Туре | Qtr | Dwn | Yds | Note |
|----------|-------------|------|-----|-----|-----|-------------|
| 12/05/16 | NYJ vs. IND | Rec | 4 | 3 | 40 | Bryce Petty |
| 12/17/16 | NYJ vs. MIA | Rec | 1 | 2 | 40 | Bryce Petty |
| 09/24/17 | NYJ vs. MIA | Rec | 2 | 2 | 69 | Josh McCown |
| 10/22/17 | NYJ at MIA | Rec | 1 | 1 | 18 | Josh McCown |
| 10/29/17 | NYJ vs. ATL | Rec | 2 | 3 | 24 | Josh McCown |
| 11/02/17 | NYJ vs. BUF | Rec | 3 | 2 | 25 | Josh McCown |
| 11/12/17 | NYJ at TB | Rec | 4 | 1 | 38 | Josh McCown |
| 11/26/17 | NYJ vs. CAR | Rec | 2 | 2 | 33 | Josh McCown |
| 11/26/17 | NYJ vs. CAR | Rec | 3 | 1 | 54 | Josh McCown |



HEIGHT: 6-3 » WEIGHT: 252 » AGE: 25 (as of opening weekend) » HOW ACQUIRED: Free Agent, 2018 » NFL EXP: 5th • JETS: 1st HOMETOWN: Washington, DC » HIGH SCHOOL: Archbishop Carroll (DC) » COLLEGE: Georgia Tech

FOLLOW JEREMIAH dropped the quarterback for a 14-yard loss. 2015 SD (GPI

🖉 @JAttaochu45

(Ö) @jattaochu97

PRO CAREER

• Fifth-year linebacker who entered the league as a second-round selection with SD...Has seen action in 38 games (13 starts), posting 74 career tackles and 10.0 sacks...Joined the Jets as a free agent signing following roster reduction this season.

• Last season (2017), saw action in four games, recording six total tackles.

CAREER TRANSACTIONS

- 09/03/18, NYJ, Signed, FA
- 09/01/18, SF, Released
- 03/16/18, SF, Signed, UFA (LAC)
- 12/03/16, SD, IR
- 05/09/14, SD, D2 (50)

SEASON-BY-SEASON REVIEW

2017 LAC

(GP|GS|DNP|IA): 4|0|0|12

Appeared in four games, posting six tackles on defense and two on special teams.

2016 SD

(GP|GS|DNP|IA): 8|1|0|3

Saw action in eight of the first 11 games (one start) before finishing the season on injured reserve...Collected eight tackles on defense and single-best four tackles on special teams...Added 2.0 sacks. **SEASON HIGHLIGHTS:** (10/2 vs. NO)...Sacked Drew Brees for a five-yard loss. (9/11 at KC)...Registered his third sack on Alex Smith and recorded a sack on kickoff weekend for the second time in his career when he

(GP|GS|DNP|IA): 15|12|0|1

Posted career highs in games played [15] and started [12] as he recorded a single-season best 6.0 sacks and 52 tackles...Added three tackles on special teams. **SEASON HIGHLIGHTS:** [12/20 vs. MIA]... Split an 11-yard sack of Ryan Tannehill with LB Melvin Ingram. [12/13 at KC]...Brought down Alex Smith for a seven-yard loss, the second consecutive game he brought Smith down for a sack. [11/22 vs. KC]... Teamed with LB Manti Te'o for a one-yard sack of Smith. [10/18 at GB]...Dropped Aaron Rodgers twice, first for nine yards to halt a first half drive and then on the opening third quarter possession to stop another drive. [10/4 vs. CLV]...Registered the first multi-sack game of his career when he twice brought down current teammate Josh McCown.

2014 SD

(GP|GS|DNP|IA): 11|0|0|5

Saw action in 11 games as a rookie, posting eight total tackles on defense and two on special teams...Registered the first two sacks of his career, including a strip-sack in his first game...Blocked a punt in his debut. **SEASON HIGHLIGHTS: (11/16 vs. OAK)**...Notched a nine-yard sack of Derek Carr. **(9/8 at ARZ)**...In his NFL debut, sacked Carson Palmer for a four-yard loss, knocking the ball free before it was recovered by DE Dwight Freeney...Registered three solo tackles...Blocked a Drew Butler punt.

OFF THE FIELD

• Born in Ibadan, Nigeria, before moving to the United States when he was eight years old... Was introduced to football in the ninth grade after joining the tryout line for the football team rather than the soccer team, as he had originally intended.

• Selected as the SD nominee for the 2016 Walter Payton NFL Man of the Year award, which recognizes players for their excellence both on and off the field...Utilized this platform to launch Glory's Hope Sickle Cell Foundation, named after his sister, Glory, who was diagnosed with the disease as a child. While Sickle Cell Disease affects roughly 100,000 Americans each year, his home country of Nigeria is espe-

| | | | | | | | | | | | | | C | AREE | R ST | ATIS | FICS |
|-------|----------|----|----|----|----|----|------|------|-----|-----|----|----|----|------|------|------|-------------|
| Year | Team | GP | GS | TT | S | Α | Sk | Yds | Int | Yds | Lg | TD | PD | FF | FR | Yds | TD |
| 2014 | SD | 11 | 0 | 8 | 6 | 2 | 2.0 | 13.0 | 0 | 0 | 0 | 0 | 1 | 1 | 0 | 0 | 0 |
| 2015 | SD | 15 | 12 | 52 | 42 | 10 | 6.0 | 39.0 | 0 | 0 | 0 | 0 | 1 | 1 | 0 | 0 | 0 |
| 2016 | SD | 8 | 1 | 8 | 5 | 3 | 2.0 | 19.0 | 0 | 0 | 0 | 0 | 0 | 0 | 0 | 0 | 0 |
| 2017 | LAC | 4 | 0 | 6 | 4 | 2 | 0.0 | 0.0 | 0 | 0 | 0 | 0 | 0 | 0 | 0 | 0 | 0 |
| Caree | r Totals | 38 | 13 | 74 | 57 | 17 | 10.0 | 71.0 | 0 | 0 | 0 | 0 | 2 | 2 | 0 | 0 | 0 |

ADDITIONAL STATISTICS

Special Teams Tackles: 11 (Career); 2 (2017), 4 (2016), 3 (2015), 2 (2014) **Blocked Punt:** 1 (Career); 1 (2014)

70

NEWYORKJETS.com · @NYJETS · @NYJETSPR >>>> 2018 NEW YORK JETS MEDIA GUIDE



JEREMIAH ATTAOCHU

cially vulnerable...He has hosted blood drives, fundraising campaigns and workshops in both Africa and the United States, including his hometown of Washington D.C.

• Spent time on Capitol Hill working with American Diabetes Association's Team Tackle campaign in 2016...Along with 44 current and former NFL players, engaged in panel discussions at the White House regarding the current state of diabetes prevention, research and treatment efforts.

• A science, tech and culture major at Georgia Tech, he also interned at Barton Executive Search in Atlanta from May 2012 to July 2013.

• Played in 49 games (37 starts) at Georgia Tech and set school records in career sacks (31.5) and sack yards (226), finished with the fifth-most in ACC history...Earned Third-Team All-America honors by Associated Press and CBS Sports, along with First-Team All-ACC honors as a senior after finishing sixth in the nation with 12.5 sacks.

• A team captain as both a junior and senior at Archbishop Carroll (Washington D.C.) HS, where he registered 118 tackles, 14 sacks and 4 TDs returned by blocked kick or fumble as a senior.

CAREER SACKS

CADEED EUMDI E

BEFORE THE NFL

| Date | Орр | Qtr | Dwn | LOS | Quarterback | Shared | Yds |
|----------|------------|-----|-----|--------|-----------------|------------------|-----|
| 09/08/14 | SD at ARZ | 3 | 3 | ARZ 33 | Carson Palmer** | - | 4 |
| 11/16/14 | SD vs. OAK | 4 | 1 | 0AK 12 | Derek Carr | - | 9 |
| 10/04/15 | SD vs. CLV | 2 | 1 | CLV 20 | Josh McCown | - | 1 |
| 10/04/15 | SD vs. CLV | 4 | 2 | SD 25 | Josh McCown | - | 12 |
| 10/18/15 | SD at GB | 2 | 3 | SD 31 | Aaron Rodgers | - | 9 |
| 10/18/15 | SD at GB | 3 | 3 | GB 43 | Aaron Rodgers | - | 4 |
| 11/22/15 | SD vs. KC | 4 | 1 | SD 44 | Alex Smith | LB Manti Te'o | 1 |
| 12/13/15 | SD at KC | 3 | 3 | KC 34 | Alex Smith | - | 7 |
| 12/20/15 | SD vs. MIA | 3 | 3 | SD 37 | Ryan Tannehill | LB Melvin Ingram | 11 |
| 09/11/16 | SD at KC | 2 | 3 | KC 21 | Alex Smith | - | 14 |
| 10/02/16 | SD vs. NO | 1 | 3 | NO 33 | Drew Brees | - | 5 |
| | | | | | | | |

**Forced Fumble

| Date | Орр | Qtr | Dwn | Last LOS | Fumbled | Forced | Recovered | Yds | |
|----------|-----------|-----|-----|----------|-------------------------|----------|-------------------|-----|--|
| 09/08/14 | SD at ARZ | 3 | 3 | ARZ 33 | QB Carson Palmer** | Attaochu | DE Dwight Freeney | 0 | |
| 12/13/15 | SD at KC | 1 | 4 | Punt | WR Frankie Hammond, Jr. | Attaochu | LS Mike Windt | 0 | |
| **Caused | on a sack | | | | | | | | |

| | | | | | | | | | | | 20' | 17 L(| DS AN | GELE | ES CH | IARG | ERS |
|-------|--------|------|-------|----|---|---|-----|-----|-----|-----|-----|-------|-------|------|-------|------|-----|
| Date | Орр | GP | GS | TT | S | Α | Sk | Yds | Int | Yds | Lg | TD | PD | FF | FR | Yds | TD |
| 9/11 | at DEN | INAC | CTIVE | | | | | | | | | | | | | | |
| 9/17 | MIA | INAC | CTIVE | | | | | | | | | | | | | | |
| 9/24 | KC | INAC | CTIVE | | | | | | | | | | | | | | |
| 10/1 | PHI | INAC | CTIVE | | | | | | | | | | | | | | |
| 10/8 | at NYG | INAC | CTIVE | | | | | | | | | | | | | | |
| 10/15 | at OAK | INAC | CTIVE | | | | | | | | | | | | | | |
| 10/22 | DEN | 1 | 0 | 3 | 2 | 1 | - | - | - | - | - | - | - | - | - | - | - |
| 10/29 | at NE | INAC | CTIVE | | | | | | | | | | | | | | |
| 11/12 | at JAX | 1 | 0 | - | - | - | - | - | - | - | - | - | - | - | - | - | - |
| 11/19 | BUF | 1 | 0 | 1 | 1 | 0 | - | - | - | - | - | - | - | - | - | - | - |
| 11/23 | at DAL | INAC | CTIVE | | | | | | | | | | | | | | |
| 12/3 | CLV | 1 | 0 | 2 | 1 | 1 | - | - | - | - | - | - | - | - | - | - | - |
| 12/10 | WAS | INAC | CTIVE | | | | | | | | | | | | | | |
| 12/16 | at KC | INAC | CTIVE | | | | | | | | | | | | | | |
| 12/24 | at NYJ | INAC | CTIVE | | | | | | | | | | | | | | |
| 12/31 | OAK | INAC | CTIVE | | | | | | | | | | | | | | |
| 2017 | Totals | 4 | 0 | 6 | 4 | 2 | 0.0 | 0.0 | 0 | 0 | 0 | 0 | 0 | 0 | 0 | 0 | 0 |

JEREMIAH ATTAOCHU



2016 SAN DIEGO CHARGERS

| Date | Орр | GP | GS | TT | S | A | Sk | Yds | Int | Yds | Lg | TD | PD | FF | FR | Yds | TD |
|-------|--------|------|--------|-------|-------|--------|----------|------|-----|-----|----|----|----|----|----|-----|----|
| 9/11 | at KC | 1 | 0 | 2 | 1 | 1 | 1.0 | 14.0 | - | - | - | - | - | - | - | - | - |
| 9/18 | JAX | 1 | 0 | - | - | - | - | - | - | - | - | - | - | - | - | - | - |
| 9/25 | at IND | 1 | 0 | - | - | - | - | - | - | - | - | - | - | - | - | - | - |
| 10/2 | NO | 1 | 0 | 2 | 2 | 0 | 1.0 | 5.0 | - | - | - | - | - | - | - | - | - |
| 10/9 | at OAK | 1 | 1 | 2 | 1 | 1 | - | - | - | - | - | - | - | - | - | - | - |
| 10/13 | DEN | 1 | 0 | 1 | 0 | 1 | - | - | - | - | - | - | - | - | - | - | - |
| 10/23 | at ATL | INAC | CTIVE | | | | | | | | | | | | | | |
| 10/30 | at DEN | INAC | CTIVE | | | | | | | | | | | | | | |
| 11/6 | TEN | INAC | CTIVE | | | | | | | | | | | | | | |
| 11/13 | MIA | 1 | 0 | - | - | - | - | - | - | - | - | - | - | - | - | - | - |
| 11/27 | at HST | 1 | 0 | 1 | 1 | 0 | - | - | - | - | - | - | - | - | - | - | - |
| 12/4 | ТВ | PLA | CED ON | INJUF | RED R | ESERVI | E (12/3) | | | | | | | | | | |
| 2016 | Totals | 8 | 1 | 8 | 5 | 3 | 2.0 | 19.0 | 0 | 0 | 0 | 0 | 0 | 0 | 0 | 0 | 0 |

2015 SAN DIEGO CHARGERS

| Date | Орр | GP | GS | TT | S | A | Sk | Yds | Int | Yds | Lg | TD | PD | FF | FR | Yds | TD |
|-------|--------|-----|-------|----|----|----|-----|------|-----|-----|----|----|----|----|----|-----|----|
| 9/13 | DET | INA | CTIVE | | | | | | | | | | | | | | |
| 9/20 | at CIN | 1 | 1 | 2 | 2 | 0 | - | - | - | - | - | - | - | - | - | - | - |
| 9/27 | at MIN | 1 | 1 | 3 | 3 | 0 | - | - | - | - | - | - | - | - | - | - | - |
| 10/4 | CLV | 1 | 1 | 3 | 3 | 0 | 2.0 | 13.0 | - | - | - | - | - | - | - | - | - |
| 10/12 | PIT | 1 | 1 | 9 | 7 | 2 | - | - | - | - | - | - | - | - | - | - | - |
| 10/18 | at GB | 1 | 1 | 3 | 3 | 0 | 2.0 | 13.0 | - | - | - | - | - | - | - | - | - |
| 10/25 | OAK | 1 | 0 | 1 | 1 | 0 | - | - | - | - | - | - | - | - | - | - | - |
| 11/1 | at BLT | 1 | 0 | 2 | 2 | 0 | - | - | - | - | - | - | - | - | - | - | - |
| 11/9 | CHI | 1 | 1 | 3 | 2 | 1 | - | - | - | - | - | - | - | - | - | - | - |
| 11/22 | KC | 1 | 1 | 7 | 5 | 2 | 0.5 | 0.5 | - | - | - | - | - | - | - | - | - |
| 11/29 | at JAX | 1 | 1 | 1 | 0 | 1 | - | - | - | - | - | - | 1 | - | - | - | - |
| 12/6 | DEN | 1 | 1 | 3 | 2 | 1 | - | - | - | - | - | - | - | - | - | - | - |
| 12/13 | at KC | 1 | 1 | 3 | 3 | 0 | 1.0 | 7.0 | - | - | - | - | - | 1 | - | - | - |
| 12/20 | MIA | 1 | 0 | 7 | 4 | 3 | 0.5 | 5.5 | - | - | - | - | - | - | - | - | - |
| 12/24 | at OAK | 1 | 1 | 3 | 3 | 0 | - | - | - | - | - | - | - | - | - | - | - |
| 1/3 | at DEN | 1 | 1 | 2 | 2 | 0 | - | - | - | - | - | - | - | - | - | - | - |
| 2015 | Totals | 15 | 12 | 52 | 42 | 10 | 6.0 | 39.0 | 0 | 0 | 0 | 0 | 1 | 1 | 0 | 0 | 0 |

JEREMIAH ATTAOCHU



2014 SAN DIEGO CHARGERS

| Date | Орр | GP | GS | TT | S | Α | Sk | Yds | Int | Yds | Lg | TD | PD | FF | FR | Yds | TD |
|-------|--------|-----|-------|----|---|---|-----|------|-----|-----|----|----|----|----|----|-----|----|
| 9/8 | at ARZ | 1 | 0 | 3 | 3 | 0 | 1.0 | 4.0 | - | - | - | - | - | 1 | - | - | - |
| 9/14 | SEA | 1 | 0 | - | - | - | - | - | - | - | - | - | - | - | - | - | - |
| 9/21 | at BUF | 1 | 0 | - | - | - | - | - | - | - | - | - | - | - | - | - | - |
| 9/28 | JAX | INA | CTIVE | | | | | | | | | | | | | | |
| 10/5 | NYJ | INA | CTIVE | | | | | | | | | | | | | | |
| 10/12 | at OAK | 1 | 0 | 1 | 0 | 1 | - | - | - | - | - | - | - | - | - | - | - |
| 10/19 | KC | INA | CTIVE | | | | | | | | | | | | | | |
| 10/23 | at DEN | INA | CTIVE | | | | | | | | | | | | | | |
| 11/2 | at MIA | INA | CTIVE | | | | | | | | | | | | | | |
| 11/16 | OAK | 1 | 0 | 2 | 2 | 0 | 1.0 | 9.0 | - | - | - | - | - | - | - | - | - |
| 11/23 | SL | 1 | 0 | - | - | - | - | - | - | - | - | - | - | - | - | - | - |
| 11/30 | at BLT | 1 | 0 | - | - | - | - | - | - | - | - | - | - | - | - | - | - |
| 12/7 | NE | 1 | 0 | - | - | - | - | - | - | - | - | - | 1 | - | - | - | - |
| 12/14 | DEN | 1 | 0 | - | - | - | - | - | - | - | - | - | - | - | - | - | - |
| 12/20 | at SF | 1 | 0 | 1 | 1 | 0 | - | - | - | - | - | - | - | - | - | - | - |
| 12/28 | at KC | 1 | 0 | 1 | 0 | 1 | - | - | - | - | - | - | - | - | - | - | - |
| 2014 | Totals | 11 | 0 | 8 | 6 | 2 | 2.0 | 13.0 | 0 | 0 | 0 | 0 | 1 | 1 | 0 | 0 | 0 |



PRO CAREER

• Seventh-year offensive lineman who was originally drafted by PIT in the seventh round (2012) and joined the Jets (2017) as an unrestricted free agent from JAX...Has appeared in 75 games (70 starts, including every game he has appeared in during the last four seasons) primarily at left tackle while also playing right tackle.

• Last season (2017), started all 16 games at left tackle for the first time since 2014...Protected a passing offense that ranked 10th in the NFL in completion percentage (63.3), while QB Josh McCown set career-highs in completions, completion percentage, yards, passing touchdowns and rushing touchdowns...Blocked for a rushing offense that amassed 190+ yards on the ground three times, one of only five teams to accomplish the feat in 2017, while RB Bilal Powell set a career best with 772 yards rushing and five touchdowns on the ground.

CAREER TRANSACTIONS

- 03/11/17, NYJ, Signed, UFA (JAX)
- 03/16/16, JAX, Signed, UFA (PIT)
- 02/08/16, PIT, Activated, from Reserve
- 10/19/15, PIT, IR
- 04/28/12, PIT, D7d (248)

OFF THE FIELD

• Served as a student representative to the SMU Board of Trustees and was on SMU President R. Gerald Turner's Commission on Substance Abuse, the Student Affairs Leadership Council, the SMU Athletic Council and the Apple Committee (a drug awareness group for student-athletes).

• Presented the commencement address to fellow 2012 graduates of Annette Caldwell Simmons School of Education and Human Development at SMU.

• Founder of the Kelvin Beachum Annual Community Football Camp, which strives to elevate football players of all levels to reach their highest potential both on and off the field.

• He has continued to work in communities around the nation, such as Dallas, Austin, Mexia, Houston, Pittsburgh and Jacksonville to bring awareness to the issues of hunger and malnutrition.

• In February 2016, visited Honduras with partner organization, World Vision, to provide students with the technology they need to ensure a successful future.

• Sponsored a mobile teacher resource center (TRC), which allowed 75 teachers to "shop" for school supplies and resources for their classrooms at no cost for them.

• Earned undergraduate degree in economics and master's of liberal studies.

FOLLOW KELVIN

🥑 @ KelvinBeachumJr

) @ kelvin.beachum.jr

| | | | CAF | REER STAT | STICS |
|--------|--------|----|-----|-----------|-------|
| Year | Team | GP | GS | Off PT | ST PT |
| 2012 | PIT | 7 | 5 | 28.95 | 0.22 |
| 2013 | PIT | 15 | 12 | 78.80 | 10.75 |
| 2014 | PIT | 16 | 16 | 100.00 | 17.24 |
| 2015 | PIT | 6 | 6 | 30.19 | 4.71 |
| 2016 | JAX | 15 | 15 | 92.00 | 12.52 |
| 2017 | Jets | 16 | 16 | 99.90 | 5.31 |
| Career | Totals | 75 | 70 | 71.79 | 8.56 |

SEASON-BY-SEASON REVIEW

2017 NEW YORK JETS

(GP|GS|DNP|IA): 16|16|0|0

Started all 16 games at left tackle for the second time in his career and first time since 2014...Protected a passing offense that ranked 10th in the NFL in completion percentage (63.3), while QB Josh McCown set career-highs in completions, completion percentage, yards, passing touchdowns and rushing touchdowns...Blocked for a rushing offense that amassed 190+ yards on the ground three times, one of only five teams to accomplish the feat in 2017, while RB Bilal Powell set a career best with 772 yards rushing and five touchdowns on the ground. SEASON HIGHLIGHTS: (12/24 vs. LAC)...Blocked for a rushing offense that totaled 197 yards and a touchdown on 30 carries (6.6 avg). (12/3 vs. KC)...Blocked for McCown, allowing no sacks as he threw for 331 yards and a touchdown. (11/26 vs. CAR)...Blocked for McCown as he threw for 307 yards and three touchdowns. (11/2 vs. BUF)...Started on an offensive line that blocked for an offense that ran for 194 yards. (10/15 vs. NE)...Blocked for an offense that threw for 354 yards. (10/1 vs. JAX)...Helped block for an offense that rushed for 256 yards, the most since a 277-yard outburst vs. MIA (12/01/14). (9/10 at BUF) ... Made his Jets debut, starting at left tackle.

2016 JAX

(GP|GS|DNP|IA): 15|15|0|1

Started all 15 games in which he appeared at left tackle...Contributed to a JAX offensive line that finished 15th in fewest sacks allowed (34) despite having the fourth-most passing attempts in the NFL (626), ranking 10th in sacks per pass play allowing sacks on just 5.2 percent of attempts. **SEASON HIGHLIGHTS: (1/1 at IND)**...In the season finale, started on an offensive line that helped block for a season-best 470 net yards. **(12/24 vs. TEN)**...Helped block for a season-high 331 yards passing, marking the fourth 300+ yard performance on the season in the Week 16 victory. **(11/6 at KC)**...Helped contribute to a season-best



KELVIN BEACHUM

2013 PIT

(GP|GS|DNP|IA): 15|12|0|1

205 yards rushing and 449 net yards, marking the second-highest total of the season. **(10/27 at TEN)**...Started on an offensive line that helped protect Blake Bortles for 322 yards passing. **(9/18 at SD)**...Started on an offensive line that helped block for a second consecutive game of 300+ yards passing. **(9/11 vs. GB)**...Started his fourth consecutive season-opening game as part on an offensive line that helped contribute toward Bortles' 300 yards passing.

2015 PIT

(GP|GS|DNP|IA): 6|6|0|0

Started the first six games of the season before being placed on injured reserve (10/19) due to a left knee injury. **SEASON HIGHLIGHTS: (9/20 vs. SF)**...Was part of an offensive line that did not allow a sack... blocked for an offense that gained 453 net yards. **(9/10 at NE)**...Started his third straight season-opening game on the offensive line and was part of an offensive line that helped block for a 300-yard passer, 100-yard rusher and 100-yard receiver.

2014 PIT

(GP|GS|DNP|IA): 16|16|0|0

Started at left tackle in all 16 games for the first time in his career... Also started at left tackle in postseason debut vs. BLT in the AFC Wild Card Game...Part of an offensive line that helped block for the offense to set numerous single-season team records, including total points (436), total yards (6,577) and total first downs (379)...Also helped block for an offense that led the NFL in time of possession (32:24), yards per first down play (6.42) and tied for the league lead in yards per play (6.2). **SEASON HIGHLIGHTS: (12/28 vs. CIN)**...Was part of an offensive line that allowed zero sacks in 38 pass attempts. **(12/7 at CIN)**...Was part of an offensive line that allowed zero sacks in 39 pass attempts.

(11/17 at TEN)...Helped pave the way for RB Le'Veon Bell to record the fourth-highest single game rushing total in team history (204 yards).

(11/2 vs. BLT)...Helped block for Ben Roethlisberger to throw six touchdowns and to total an NFL record 12 touchdown passes in back-to-back games. (10/26 vs. IND)...Part of an offensive line that allowed zero sacks in 49 pass attempts and allowed Roethlisberger to throw for single-game team records in completions (40), passing yards (522) and passing touchdowns (six). (9/21 at CAR)...Helped block for 264 rushing yards, including two individual 100-yard performances from Bell and RB LeGarrette Blount. (9/7 vs. CLV)...Started on the offensive line at left tackle for the first time in a season opener in his career... Part of an offensive line that helped pave the way for Bell to eclipse the 100-yard rushing mark.

Played in 15 games, making 12 starts (11 at left tackle and one at tight end). **SEASON HIGHLIGHTS: (12/22 at GB)**...Was part of an offensive line that helped block for a rushing attack to gain a season-high 151 yards. **(11/24 at CLV)**...Member of an offensive line that did not allow a sack. **(11/3 at NE)**...Blocked as offense totaled a season-high 479 net yards. **(10/13 at NYJ)**...Made his first career start at left tackle and was part of an offensive line that helped control the football for 35:49. **(2/8 vs. TEN)**. Started at tight and but saw action at contor in place of

(9/8 vs. TEN)...Started at tight end but saw action at center in place of injured Maurkice Pouncey.

2012 PIT

(GP|GS|DNP|IA): 7|5|5|4

Appeared in seven games and started the final five contests at right tackle as a rookie. **SEASON HIGHLIGHTS: (12/30 vs. CLV)**...Started his fifth straight game at right tackle...Left the game in the third quarter with a concussion and did not return. **(12/16 at DAL)**...Started at right tackle and helped block for Ben Roethlisberger to throw for 339 yards and two touchdowns. **(12/2 at BLT)**...Made his first career start at right tackle. **(11/25 at CLV)**...Saw increased action at right tackle filling in for injured Mike Adams. **(9/23 at OAK)**...Saw action on special teams and on the offensive line for the first time in his career, filling in at right tackle for injured Marcus Gilbert and Adams.

BEFORE THE NFL

• Started all 52 games in four seasons at SMU, earning first-team All-Conference USA after his junior season...As a senior, named to Conference USA All-Academic Team and selected to the Lombardi Award and Outland Award watch lists...Earned a spot on Dave Campbell's Texas Football's All-Texas Team as a sophomore.

• Attended Mexia (TX) HS, where he was named first-team All-District 19-3A as a senior and second-team all-district as a junior... Also a Super Cen-Tex player and all-academic pick as he allowed only one sack in 2006...Averaged a double-double in basketball and once scored 34 points in a single game.





BEN BRADEN OFFENSIVE LINE

HEIGHT: 6-6 » WEIGHT: 329 » AGE: 24 (as of opening weekend) » HOW ACQUIRED: Undrafted FA, 2017 » NFL EXP: 1st • JETS: 2nd HOMETOWN: Rockford, MI » HIGH SCHOOL: Rockford » COLLEGE: Michigan

PRO CAREER

• Signed with the Jets as an undrafted free agent (2017) and was one of three players to spend the entire season as a member of their practice squad.

SEASON-BY-SEASON REVIEW

2017 NEW YORK JETS

One of three players to spend the entire 2017 season as a member of the Jets practice squad.

BEFORE THE NFL

• .Appeared in 38 games (36 starts) over four years at Michigan where he was twice named All-Big Ten, earning second-team honors as a senior and honorable mention recognition as a junior.

• In his senior season (2016), appeared in 12 games and started 11 contests, starting at LG in four games while making seven starts at LT...Selected as a captain for his final game in the Orange Bowl.

• Three-year letterman and two-year starter at RT for Rockford (MI) HS, where he earned first-team all-state recognition as a senior... Also garnered Dream Team honors from the Detroit Free Press and was named to the Detroit News Blue Chip List as a senior.

OFF THE FIELD

- Graduated with a degree in general studies.
- Periodically visited C.S. Mott Children's while at Michigan.

• Participated in the Jets PLAY 60 Character Camp, where Jets rookies taught young fans the value of good character.

CAREER TRANSACTIONS

• 01/01/18, NYJ, Reserve/Future Transaction

- 09/03/17, NYJ, Signed, Practice Squad
- 09/02/17, NYJ, Waived
- 05/08/17, NYJ, Signed, Undrafted FA





FOLLOW TERRENCE

@ Showtime29

O @_showtime29

PRO CAREER

• Fifth-year safety who originally entered the NFL as a third-round selection (2014) with BLT and spent the 2016 season with PHI before joining the Jets via trade (2017)...Has appeared in 49 games (one start), totaling 31 tackles (26 solo), seven passes defensed, three interceptions and a fumble recovery while adding two forced fumbles and 13 tackles on special teams.

• This season (2017), appeared in 15 games, posting five tackles, three passes defensed and two interceptions (tied for team lead) while adding seven special teams tackles...Earned the first start of his career in Week One, and in Week Three logged two interceptions and three passes defensed vs. MIA (9/24), garnering AFC Defensive Player of the Week honors.

| | | CAREE | R BESTS |
|--------------------|-----|---------|----------|
| Category | No. | Орр | Date |
| Tackles | 6 | vs. ATL | 10/19/14 |
| Interceptions | 2 | vs. MIA | 09/24/17 |
| Interception Yards | 13 | vs. MIA | 09/24/17 |
| Passes Defensed | 3 | vs. MIA | 09/24/17 |
| Fumble Recoveries | 1 | at IND | 10/05/14 |

SEASON-BY-SEASON REVIEW

(GP|GS|DNP|IA): 15|1|0|1

2017 NEW YORK JETS

After joining the Jets following a trade at the end of training camp, appeared in 15 games, including the first start of his career and finished the season with five tackles, three passes defensed and two

interceptions (tied for team lead) while adding seven special teams tackles...Earned AFC Defensive Player of the Week honors in Week Three after logging two interceptions and three passes defensed. **SEASON HIGHLIGHTS: (9/24 vs. MIA)**...Notched a career-high three passes defensed and his first career multi-interception game, intercepting a P Matt Haack third quarter fake punt pass and a fourth quarter Jay Cutler pass intended for WR Jarvis Landry...Prior to MIA's final drive, part of a secondary that limited the MIA wide receiving corps to just 13 catches on 25 targets and held Cutler to a 46.8 passer rating. **(9/10 at BUF)**...Started in a three safety set in his Jets debut, recording two tackles.

2016 PHI

(GP|GS|DNP|IA): 11|0|0|5

Appeared in 11 games, logging one interception and a pass defensed while adding two forced fumbles and five tackles on special teams. **SEASON HIGHLIGHTS: (12/22 vs. NYG)**...Notched his first career interception to help seal the victory, picking off Eli Manning pass intended for TE Will Tye on the final defensive play of the game... Also forced a fumble on special teams, jarring the ball loose from WR Dwayne Harris. **(10/30 at DAL)**...Recorded his first career forced fumble on the game's opening kickoff, stripping the ball loose from WR Lucky Whitehead.

2015 BLT

(GP|GS|DNP|IA): 12|0|0|4

(GPIGSIDNPIIA): 11101013

Appeared in 12 games, registering seven tackles (including one for loss) and a pass defensed while adding one tackle on special teams.

2014 BLT

Appeared in 11 games during his rookie campaign...Posted a careerhigh 19 tackles (16 solo) with two passes defensed and a fumble recovery. **SEASON HIGHLIGHTS: (10/19 vs. ATL)**...Recorded a singlegame career best with six tackles (five solo) in the victory. **(10/5 at IND)**...Notched his first fumble recovery after the ball was stripped from RB Ahmad Bradshaw. **(9/7 vs. CIN)**...Made NFL debut but did not record a stat.

| | | | | | | | | | | | | | C | AREE | R ST | | FICS |
|-------|----------|----|----|----|----|---|-----|-----|-----|-----|----|----|----|------|------|-----|-------------|
| Year | Team | GP | GS | TT | S | Α | Sk | Yds | Int | Yds | Lg | TD | PD | FF | FR | Yds | TD |
| 2014 | BLT | 11 | 0 | 19 | 16 | 3 | 0.0 | 0.0 | 0 | 0 | 0 | 0 | 2 | 0 | 1 | 0 | 0 |
| 2015 | BLT | 12 | 0 | 7 | 6 | 1 | 0.0 | 0.0 | 0 | 0 | 0 | 0 | 1 | 0 | 0 | 0 | 0 |
| 2016 | PHI | 11 | 0 | 0 | 0 | 0 | 0.0 | 0.0 | 1 | 6 | 6 | 0 | 1 | 0 | 0 | 0 | 0 |
| 2017 | Jets | 15 | 1 | 5 | 4 | 1 | 0.0 | 0.0 | 2 | 13 | 13 | 0 | 3 | 0 | 0 | 0 | 0 |
| Caree | r Totals | 49 | 1 | 31 | 26 | 5 | 0.0 | 0.0 | 3 | 19 | 19 | 0 | 7 | 0 | 1 | 0 | 0 |

ADDITIONAL STATISTICS

Special Teams Forced Fumbles: 2 (career): 2 (2016)

TERRENCE BROOKS

BEFORE THE NFL

OFF THE FIELD

• Majored in sociology and psychology.

• Enjoys photography and displays his work on his Instagram account: @t.brx

CAREER TRANSACTIONS

- 03/18/18, NYJ, Re-Signed, UFA
- 08/27/17, NYJ, Trade, PHI, Compensation: CB Dexter McDougle
- 09/04/16, PHI, Claimed off Waivers (BLT)
- 09/03/16, BLT, Waived
- 12/16/14, BLT, IR
- 05/30/14, BLT, D3a (79)

• Appeared in 48 contests (27 starts) at Florida State, where he was named a first-team All-American and All-ACC selection, helping lead the Seminoles to a BCS National Championship title in 2013...Finished his four-year career with 127 tackles (89 solo), 15 passes defensed, five interceptions, three forced fumbles, one fumble recovery and a sack.

• As a senior in 2013, started all 13 games, logging 56 tackles and two interceptions on way to earning first-team All-America honors... Helped lead the Seminoles to a BCS National Championship title as part of a Florida State pass defense that ranked No. 1 in the nation.

• At Dunnellon (FL) HS, rushed for 500 yards and totaled 53 tackles, six interceptions and three passes defensed as a junior...Split time between receiver and cornerback as a senior, earning a three-star rating from Rivals and Scout.com.

| | | | | | | | | | | | | | 201 | 17 NE | WYC | ORK J | ETS |
|-------|--------|-----|-------|----|---|---|-----|-----|-----|-----|----|----|-----|-------|-----|-------|-----|
| Date | Орр | GP | GS | TT | S | Α | Sk | Yds | Int | Yds | Lg | TD | PD | FF | FR | Yds | TD |
| 9/10 | at BUF | 1 | 1 | 2 | 2 | 0 | - | - | - | - | - | - | - | - | - | - | - |
| 9/17 | at OAK | 1 | 0 | - | - | - | - | - | - | - | - | - | - | - | - | - | - |
| 9/24 | MIA | 1 | 0 | 1 | 1 | 0 | - | - | 2 | 13 | 13 | 0 | 3 | - | - | - | - |
| 10/1 | JAX | 1 | 0 | - | - | - | - | - | - | - | - | - | - | - | - | - | - |
| 10/8 | at CLV | 1 | 0 | 1 | 0 | 1 | - | - | - | - | - | - | - | - | - | - | - |
| 10/15 | NE | 1 | 0 | - | - | - | - | - | - | - | - | - | - | - | - | - | - |
| 10/22 | at MIA | 1 | 0 | - | - | - | - | - | - | - | - | - | - | - | - | - | - |
| 10/29 | ATL | 1 | 0 | - | - | - | - | - | - | - | - | - | - | - | - | - | - |
| 11/2 | BUF | INA | CTIVE | | | | | | | | | | | | | | |
| 11/12 | at TB | 1 | 0 | - | - | - | - | - | - | - | - | - | - | - | - | - | - |
| 11/26 | CAR | 1 | 0 | - | - | - | - | - | - | - | - | - | - | - | - | - | - |
| 12/3 | KC | 1 | 0 | - | - | - | - | - | - | - | - | - | - | - | - | - | - |
| 12/10 | at DEN | 1 | 0 | - | - | - | - | - | - | - | - | - | - | - | - | - | - |
| 12/17 | at NO | 1 | 0 | 1 | 1 | 0 | - | - | - | - | - | - | - | - | - | - | - |
| 12/24 | LAC | 1 | 0 | - | - | - | - | - | - | - | - | - | - | - | - | - | - |
| 12/31 | at NE | 1 | 0 | - | - | - | - | - | - | - | - | - | - | - | - | - | - |
| 2017 | Totals | 15 | 1 | 5 | 4 | 1 | 0.0 | 0.0 | 2 | 13 | 13 | 0 | 3 | 0 | 0 | 0 | 0 |

CAREER INTERCEPTIONS

| Date | Opp | Qtr | Dwn | Last LOS | Quarterback | Target | Yds |
|--------------|----------------------|-----|-----|----------|--------------|------------------|-----|
| 12/22/16 | PHI vs. NYG | 4** | 3 | PHI 34 | Eli Manning | TE Will Tye | 6 |
| 09/24/17 | NYJ vs. MIA | 3 | 4 | MIA 28 | P Matt Haack | WR Leonte Carroo | 0 |
| 09/24/17 | NYJ vs. MIA | 4 | 2 | NYJ 29 | Jay Cutler | WR Jarvis Landry | 13 |
| **Final Defe | ensive Play of the G | ame | | | , | | |

TERRENCE BROOKS



2016 PHILADELPHIA EAGLES

| Date | Орр | GP | GS | TT | S | A | Sk | Yds | Int | Yds | Lg | TD | PD | FF | FR | Yds | TD |
|-------|--------|-----|-------|----|---|---|-----|-----|-----|-----|----|----|--------|-------|------|-----|-----|
| 9/11 | CLV | INA | CTIVE | | | | | | | | | | | | | | |
| 9/19 | at CHI | 1 | 0 | - | - | - | - | - | - | - | - | - | - | - | - | - | - |
| 9/25 | PIT | 1 | 0 | - | - | - | - | - | - | - | - | - | - | - | - | - | - |
| 10/9 | at DET | INA | CTIVE | | | | | | | | | | | | | | |
| 10/16 | at WAS | 1 | 0 | - | - | - | - | - | - | - | - | - | - | - | - | - | - |
| 10/23 | MIN | INA | CTIVE | | | | | | | | | | | | | | |
| 10/30 | at DAL | 1 | 0 | - | - | - | - | - | - | - | - | - | - | - | - | - | - |
| 11/6 | at NYG | 1 | 0 | - | - | - | - | - | - | - | - | - | - | - | - | - | - |
| 11/13 | ATL | INA | CTIVE | | | | | | | | | | | | | | |
| 11/20 | at SEA | INA | CTIVE | | | | | | | | | | | | | | |
| 11/28 | GB | 1 | 0 | - | - | - | - | - | - | - | - | - | - | - | - | - | - |
| 12/4 | at CIN | 1 | 0 | - | - | - | - | - | - | - | - | - | - | - | - | - | - |
| 12/11 | WAS | 1 | 0 | - | - | - | - | - | - | - | - | - | - | - | - | - | - |
| 12/18 | at BLT | 1 | 0 | - | - | - | - | - | - | - | - | - | - | - | - | - | - |
| 12/22 | NYG | 1 | 0 | - | - | - | - | - | 1 | 6 | 6 | 0 | 1 | - | - | - | - |
| 1/1 | DAL | 1 | 0 | - | - | - | - | - | - | - | - | - | - | - | - | - | - |
| 2016 | Totals | 11 | 0 | 0 | 0 | 0 | 0.0 | 0.0 | 1 | 6 | 6 | 0 | 1 | 0 | 0 | 0 | 0 |
| _ | | _ | _ | _ | | _ | _ | _ | _ | _ | _ | _ | _ | _ | _ | _ | |
| | | | | | | | | | | | | 20 | 015 B/ | ALTIN | 10RE | RAV | ENS |
| Date | Орр | GP | GS | TT | S | Α | Sk | Yds | Int | Yds | Lg | TD | PD | FF | FR | Yds | TD |
| 9/13 | at DEN | 1 | 0 | - | - | - | - | - | - | - | - | - | - | - | - | - | - |

| Date | Орр | GP | GS | TT | S | Α | Sk | Yds | Int | Yds | Lg | TD | PD | FF | FR | Yds | TD |
|-------|--------|-----|-------|----|---|---|-----|-----|-----|-----|----|----|----|----|----|-----|----|
| 9/13 | at DEN | 1 | 0 | - | - | - | - | - | - | - | - | - | - | - | - | - | - |
| 9/20 | at OAK | 1 | 0 | - | - | - | - | - | - | - | - | - | - | - | - | - | - |
| 9/27 | CIN | 1 | 0 | 2 | 1 | 1 | - | - | - | - | - | - | - | - | - | - | - |
| 10/1 | at PIT | 1 | 0 | - | - | - | - | - | - | - | - | - | - | - | - | - | - |
| 10/11 | CLV | 1 | 0 | 5 | 5 | 0 | - | - | - | - | - | - | - | - | - | - | - |
| 10/18 | at SF | INA | CTIVE | | | | | | | | | | | | | | |
| 10/26 | at ARZ | INA | CTIVE | | | | | | | | | | | | | | |
| 11/1 | SD | INA | CTIVE | | | | | | | | | | | | | | |
| 11/15 | JAX | INA | CTIVE | | | | | | | | | | | | | | |
| 11/22 | SL | 1 | 0 | - | - | - | - | - | - | - | - | - | - | - | - | - | - |
| 11/30 | at CLV | 1 | 0 | - | - | - | - | - | - | - | - | - | - | - | - | - | - |
| 12/6 | at MIA | 1 | 0 | - | - | - | - | - | - | - | - | - | - | - | - | - | - |
| 12/13 | SEA | 1 | 0 | - | - | - | - | - | - | - | - | - | 1 | - | - | - | - |
| 12/20 | KC | 1 | 0 | - | - | - | - | - | - | - | - | - | - | - | - | - | - |
| 12/27 | PIT | 1 | 0 | - | - | - | - | - | - | - | - | - | - | - | - | - | - |
| 1/3 | at CIN | 1 | 0 | - | - | - | - | - | - | - | - | - | - | - | - | - | - |
| 2015 | Totals | 12 | 0 | 7 | 6 | 1 | 0.0 | 0.0 | 0 | 0 | 0 | 0 | 1 | 0 | 0 | 0 | 0 |

TERRENCE BROOKS



2014 BALTIMORE RAVENS

| Date | Орр | GP | GS | TT | S | Α | Sk | Yds | Int | Yds | Lg | TD | PD | FF | FR | Yds | TD |
|-------|--------|-----|--------|---------|-------|-------|-----------|-----|-----|-----|----|----|----|----|----|-----|----|
| 9/7 | CIN | 1 | 0 | - | - | - | - | - | - | - | - | - | - | - | - | - | - |
| 9/11 | PIT | 1 | 0 | - | - | - | - | - | - | - | - | - | - | - | - | - | - |
| 9/21 | at CLV | INA | CTIVE | | | | | | | | | | | | | | |
| 9/28 | CAR | 1 | 0 | 2 | 2 | 0 | - | - | - | - | - | - | - | - | - | - | - |
| 10/5 | at IND | 1 | 0 | 3 | 3 | 0 | - | - | - | - | - | - | 1 | - | 1 | 0 | 0 |
| 10/12 | at TB | 1 | 0 | 2 | 2 | 0 | - | - | - | - | - | - | - | - | - | - | - |
| 10/19 | ATL | 1 | 0 | 6 | 5 | 1 | - | - | - | - | - | - | - | - | - | - | - |
| 10/26 | at CIN | 1 | 0 | 4 | 3 | 1 | - | - | - | - | - | - | - | - | - | - | - |
| 11/2 | at PIT | INA | CTIVE | | | | | | | | | | | | | | |
| 11/9 | TEN | 1 | 0 | 1 | 0 | 1 | - | - | - | - | - | - | 1 | - | - | - | - |
| 11/24 | at NO | 1 | 0 | 1 | 1 | 0 | - | - | - | - | - | - | - | - | - | - | - |
| 11/30 | SD | 1 | 0 | - | - | - | - | - | - | - | - | - | - | - | - | - | - |
| 12/7 | at MIA | INA | CTIVE | | | | | | | | | | | | | | |
| 12/14 | JAX | 1 | 0 | - | - | - | - | - | - | - | - | - | - | - | - | - | - |
| 12/21 | at HST | PLA | CED ON | N INJUI | RED R | ESERV | E (12/17) | | | | | | | | | | |
| 2014 | Totals | 11 | 0 | 19 | 16 | 3 | 0.0 | 0.0 | 0 | 0 | 0 | 0 | 2 | 0 | 1 | 0 | 0 |





HOMETOWN: Raleigh, NC » HIGH SCHOOL: Needham Broughton (NC) » COLLEGE: North Carolina State

PRO CAREER

• Third-year cornerback who was selected by the Jets in the fourth round of the 2016 NFL Draft...In his two seasons with the club, has played 30 games (two starts), posting 22 tackles, two interceptions, seven passes defensed, a forced fumble and a fumble recovery while adding nine special teams tackles.

• Last season (2017), appeared in 14 games (one start), totaling 15 tackles, an interception, a forced fumble, a fumble recovery and one pass defensed.

SEASON-BY-SEASON REVIEW

2017 NEW YORK JETS

(GP|GS|DNP|IA): 14|1|0|2

Appeared in 14 games (one start), totaling 15 tackles, an interception, a forced fumble, a fumble recovery and one pass defensed. **SEASON HIGHLIGHTS: (11/2 vs. BUF)**...Logged his first career forced fumble and fumble recovery in the win after knocking the ball loose from WR Jordan Matthews. **(10/1 vs. JAX)**...Contributed to a Jets secondary that limited JAX to 136 net passing yards. **(9/10 at BUF)**...Recorded his second-career interception on a tipped Tyrod Taylor pass in the end zone, returning it 48 yards (the longest INT return by a Jet on the season) to the Jets 42-yard line.

2016 NEW YORK JETS

(GP|GS|DNP|IA): 16|1|0|0

In his first NFL season, played in all 16 games (one start) and posted 10 tackles, five passes defensed and one interception...Added six tackles on special teams, ranking third on the team. **SEASON HIGHLIGHTS:** (12/24 at NE)...Registered a single-game high three passes defensed. (12/17 vs. MIA)...Made first NFL start and recorded the first interception of his career when he picked off a deep pass from Matt Moore intended for WR DeVante Parker...Also registered one tackle and one pass defensed.

CAREER TRANSACTIONS

• 04/30/2016, NYJ, D4 (118)

@JdotBurris32

| Category | No. | Орр | Date |
|--------------------|-----|--------------------|----------|
| Tackles | 4 | at OAK | 09/17/17 |
| Interceptions | 1 | twice, last at BUF | 09/10/17 |
| Interception Yards | 48 | at BUF | 09/10/17 |
| Passes Defensed | 3 | at NE | 12/24/16 |

BEFORE THE NFL

FOLLOW JUSTON

CAREER BESTS

(O) @jdotburris32

• Appeared in 51 games (39 starts) for NC State and totaled six interceptions, 165 tackles and a sack...In his final season (2015), started all 13 games and recorded one interception and 38 tackles.

• At Needham Broughton (NC) HS, scored 11 touchdowns and had just under 1,000 receiving yards...Was named NCPreps.com 4A all-state and competed in the 2010 Shrine Bowl.

OFF THE FIELD

• Earned his degree in business administration.

• Participated in the NFL's 18th annual Hometown Huddle, where New York Jets players unveiled an outdoor PLAY 60 multi-purpose game court for 30 children.

• Involved in the promotion of the Jets PLAY 60 Challenge Kickoff, where he primarily worked with sixth graders from local middle schools.

- Involved in the Jets PLAY 60 Wrap Up event within local middle schools, which benefited the American Heart Association.
- Participated in the 2015 and 2016 Modell's Holiday Shopping Spree for local students from Generation Jets Academy.

| | | | | | | | | | | | | | C | AREE | R ST | | FICS |
|-------|----------|----|----|----|----|---|-----|-----|-----|-----|----|----|----|-------|------|--------|-------------|
| Year | Team | GP | GS | TT | S | Α | Sk | Yds | Int | Yds | Lg | TD | PD | FF | FR | Yds | TD |
| 2016 | Jets | 16 | 1 | 7 | 7 | 0 | 0.0 | 0.0 | 1 | 0 | 0 | 0 | 6 | 0 | 0 | 0 | 0 |
| 2017 | Jets | 14 | 1 | 15 | 14 | 1 | 0.0 | 0.0 | 1 | 48 | 48 | 0 | 1 | 1 | 1 | 0 | 0 |
| Caree | r Totals | 30 | 2 | 22 | 21 | 1 | 0.0 | 0.0 | 2 | 48 | 48 | 0 | 7 | 1 | 1 | 0 | 0 |
| | | | | | | | | | | | | | | ודוחח | | CTATIC | TICE |

Special Teams Tackles: 9 (Career): 3 (2017); 6 (2016)

ADDITIONAL STATISTICS

JUSTON BURRIS



2017 NEW YORK JETS

| Date | Орр | GP | GS | TT | S | Α | Sk | Yds | Int | Yds | Lg | TD | PD | FF | FR | Yds | TD |
|-------|--------|-----|-------|----|----|---|-----|-----|-----|-----|----|----|----|----|----|-----|----|
| 9/10 | at BUF | 1 | 0 | - | - | - | - | - | 1 | 48 | 48 | 0 | - | - | - | - | - |
| 9/17 | at OAK | 1 | 0 | 4 | 4 | 0 | - | - | - | - | - | - | - | - | - | - | - |
| 9/24 | MIA | 1 | 0 | 1 | 1 | 0 | - | - | - | - | - | - | - | - | - | - | - |
| 10/1 | JAX | 1 | 0 | 1 | 1 | 0 | - | - | - | - | - | - | 1 | - | - | - | - |
| 10/8 | at CLV | INA | CTIVE | | | | | | | | | | | | | | |
| 10/15 | NE | 1 | 0 | - | - | - | - | - | - | - | - | - | - | - | - | - | - |
| 10/22 | at MIA | 1 | 0 | - | - | - | - | - | - | - | - | - | - | - | - | - | - |
| 10/29 | ATL | 1 | 0 | - | - | - | - | - | - | - | - | - | - | - | - | - | - |
| 11/2 | BUF | 1 | 0 | 3 | 3 | - | - | - | - | - | - | - | - | 1 | 1 | - | - |
| 11/12 | at TB | 1 | 0 | - | - | - | - | - | - | - | - | - | - | - | - | - | - |
| 11/26 | CAR | 1 | 0 | - | - | - | - | - | - | - | - | - | - | - | - | - | - |
| 12/3 | KC | INA | CTIVE | | | | | | | | | | | | | | |
| 12/10 | at DEN | 1 | 0 | - | - | - | - | - | - | - | - | - | - | - | - | - | - |
| 12/17 | at NO | 1 | 1 | 1 | 1 | 0 | - | - | - | - | - | - | - | - | - | - | - |
| 12/24 | LAC | 1 | 0 | 2 | 2 | 0 | - | - | - | - | - | - | - | - | - | - | - |
| 12/31 | at NE | 1 | 0 | 3 | 2 | 1 | - | - | - | - | - | - | - | - | - | - | - |
| 2017 | Totals | 14 | 1 | 15 | 14 | 1 | 0.0 | 0.0 | 1 | 48 | 48 | 0 | 1 | 1 | 1 | 0 | 0 |

| | | | | | | | | | | | | | 201 | 16 NE | W YC | DRK J | ETS |
|-------|--------|----|----|----|---|---|-----|-----|-----|-----|----|----|-----|-------|------|-------|-----|
| Date | Орр | GP | GS | TT | S | Α | Sk | Yds | Int | Yds | Lg | TD | PD | FF | FR | Yds | TD |
| 9/11 | CIN | 1 | 0 | - | - | - | - | - | - | - | - | - | - | - | - | - | - |
| 9/15 | at BUF | 1 | 0 | - | - | - | - | - | - | - | - | - | - | - | - | - | - |
| 9/25 | at KC | 1 | 0 | - | - | - | - | - | - | - | - | - | 1 | - | - | - | - |
| 10/2 | SEA | 1 | 0 | 1 | 1 | 0 | - | - | - | - | - | - | - | - | - | - | - |
| 10/9 | at PIT | 1 | 0 | 2 | 2 | 0 | - | - | - | - | - | - | - | - | - | - | - |
| 10/17 | at ARZ | 1 | 0 | - | - | - | - | - | - | - | - | - | - | - | - | - | - |
| 10/23 | BLT | 1 | 0 | - | - | - | - | - | - | - | - | - | - | - | - | - | - |
| 10/30 | at CLV | 1 | 0 | - | - | - | - | - | - | - | - | - | - | - | - | - | - |
| 11/6 | at MIA | 1 | 0 | - | - | - | - | - | - | - | - | - | - | - | - | - | - |
| 11/13 | LA | 1 | 0 | - | - | - | - | - | - | - | - | - | - | - | - | - | - |
| 11/27 | NE | 1 | 0 | - | - | - | - | - | - | - | - | - | - | - | - | - | - |
| 12/5 | IND | 1 | 0 | - | - | - | - | - | - | - | - | - | - | - | - | - | - |
| 12/11 | at SF | 1 | 0 | 2 | 2 | 0 | - | - | - | - | - | - | 1 | - | - | - | - |
| 12/17 | MIA | 1 | 1 | 1 | 1 | 0 | - | - | 1 | 0 | 0 | 0 | 1 | - | - | - | - |
| 12/24 | at NE | 1 | 0 | 1 | 1 | 0 | - | - | - | - | - | - | 3 | - | - | - | - |
| 1/1 | BUF | 1 | 0 | - | - | - | - | - | - | - | - | - | - | - | - | - | - |
| 2016 | Totals | 16 | 1 | 7 | 7 | 0 | 0.0 | 0.0 | 1 | 0 | 0 | 0 | 6 | 0 | 0 | 0 | 0 |

| | | | | | | CAREER INTERCI | EPTIONS |
|-------------|---------------------|-----------|-----|----------|--------------|-------------------|---------|
| Date | Орр | Qtr | Dwn | Last LOS | Quarterback | Target | Yds |
| 12/17/16 | NYJ vs. MIA | 3 | 3 | MIA 39 | Matt Moore | WR DeVante Parker | 0 |
| 09/10/17 | NYJ at BUF | 1 | 3 | NYJ 8*** | Tyrod Taylor | TE Charles Clay | 48 |
| ***Intercep | tion Occurred in th | e Endzone | | | | | |

| | | | | | | | CAREER FL | JMBLES |
|----------|-------------|-----|-----|----------|--------------------|--------|-----------|--------|
| Date | Орр | Qtr | Dwn | Last LOS | Fumbled | Forced | Recovered | Yds |
| 11/02/17 | NYJ vs. BUF | 2 | 3 | NYJ 37 | WR Jordan Matthews | Burris | Burris | 0 |



HEIGHT: 5-11 » WEIGHT: 185 » AGE: 24 (as of opening weekend) » HOW ACQUIRED: Drafted (R6, P204) » NFL EXP: Rookie • JETS: Rookie HOMETOWN: Hampton, VA » HIGH SCHOOL: Kecoughtan (VA) » COLLEGE: Virginia State

FOLLOW TRENTON

@cannnon25

O @cannnon25

PRO CAREER

• Selected by the Jets in the sixth round of the 2018 NFL Draft.

CAREER TRANSACTIONS

• 04/28/18: NYJ, D6c (204)

BEFORE THE NFL

• Appeared in 32 games over three years at Virginia State after transferring from Shephard following his freshman year...Racked up 4,035 yards (7.3 average) and 44 touchdowns rushing over his career at Virginia State, topping the school's record books in both categories... Added 48 receptions for 610 yards and seven touchdowns.

• Last year (2017), appeared in 11 games, breaking Virginia State's single-season rushing record for the third consecutive season after totaling 1,638 yards (7.7 average) and 17 touchdowns while also pulling in 21 receptions for 225 yards and three scores...returned kickoffs, averaging 32.8 yards per return...Led his team to a CIAA Championship and earned All-CIAA honors for the second time... Received the Lanier Award, given to the top Division II/Division III player in the state.

• As a junior, played in 11 games, earning All-CIAA Honors after totaling 1,214 yards (7.2 average) and a career-high 18 touchdowns rushing and 203 yards (11.3 average) and two touchdowns receiving.

• In his sophomore season, broke Virginia State's record for singleseason rushing yards at the time (He would later break the record in 2016 and 2017), posting 1,183 yards (6.8 average) and nine touchdowns on the ground and nine receptions for 182 yards and two touchdowns.

• Appeared in six games as a true freshman at Shephard University (WV)...Recorded 216 yards (4.6 average) and two touchdowns rushing and three receptions for 28 yards.



COLLEGE STATISTICS

| | | | | Rushing | | | | | Receiving | | | | |
|-------|--------------|----|----|---------|-------|-----|----|----|-----------|-----|------|----|----|
| Year | Team | GP | GS | Rush | Yds | Avg | Lg | TD | Rec | Yds | Avg | Lg | TD |
| 2015 | Virginia St. | 10 | - | 174 | 1183 | 6.8 | - | 9 | 9 | 182 | 20.2 | - | 2 |
| 2016 | Virginia St. | 11 | - | 168 | 1,214 | 7.2 | - | 18 | 18 | 203 | 11.3 | - | 2 |
| 2017 | Virginia St. | 11 | - | 212 | 1,638 | 7.7 | - | 17 | 21 | 225 | 10.7 | - | 3 |
| Caree | er Totals | 32 | 0 | 554 | 4035 | 7.3 | - | 44 | 48 | 610 | 12.7 | - | 7 |



PRO CAREER

• Eighth-year offensive lineman and former first-round selection by SEA (2011) who joined the Jets (2015) as an unrestricted free agent... Has played 93 career regular season games (87 starts), appearing at left guard, right guard and right tackle...Also started in all five postseason games in which he appeared, including the Super Bowl XLVIII victory.

• Since joining the Jets in 2015, has started all 48 games, playing 3,134 of a possible 3,187 offensive snaps (98.3%), including 100% of the snaps last season (2017).

• Last season (2017), started all 16 games at left guard for the third consecutive season as a Jet, playing 100% of the offensive snaps... Protected a passing offense that ranked 10th in the NFL in completion percentage (63.3), while QB Josh McCown set career-highs in completions, completion percentage, yards, passing touchdowns and rushing touchdowns...Blocked for a rushing offense that amassed 190+ yards on the ground three times, one of only five teams to accomplish the feat in 2017, while RB Bilal Powell set a career best with 772 yards rushing and five touchdowns on the ground.

• Appeared in Super Bowl XLVIII and XLIX with SEA, helping the team average 148.5 yards per game rushing and post a 114.9 passer rating.

| | | | CAF | REER STATI | STICS |
|--------|--------|----|-----|------------|-------|
| Year | Team | GP | GS | Off PT | ST PT |
| 2011 | SEA | 9 | 9 | 55.26 | 6.38 |
| 2012 | SEA | 7 | 7 | 33.75 | 3.97 |
| 2013 | SEA | 16 | 10 | 75.03 | 17.89 |
| 2014 | SEA | 13 | 13 | 77.22 | 13.88 |
| 2015 | Jets | 16 | 16 | 99.72 | 16.21 |
| 2016 | Jets | 16 | 16 | 95.39 | 11.68 |
| 2017 | Jets | 16 | 16 | 100.00 | 12.97 |
| Career | Totals | 93 | 87 | 76.98 | 11.90 |

CAREER TRANSACTIONS

- 03/14/15, NYJ, Signed, UFA (SEA)
- 12/04/12, SEA, Reserve/NFI
- 11/24/11, SEA, IR
- 04/28/11, SEA, D1 (25)

⁶@JEcarpenter77

(O) @jamescarpenter77

SEASON-BY-SEASON REVIEW

2017 NEW YORK JETS

(GP|GS|DNP|IA): 16|16|0|0

FOLLOW JAMES

Started all 16 games at left guard, the third consecutive season to do so, while appearing in 100% of the offensive snaps...Protected a passing offense that ranked 10th in the NFL in completion percentage (63.3), while QB Josh McCown set career-highs in completions, completion percentage, yards, passing touchdowns and rushing touchdowns... Blocked for a rushing offense that amassed 190+ yards on the ground three times, one of only five teams to accomplish the feat in 2017, while RB Bilal Powell set a career best with 772 yards rushing and five touchdowns on the ground.

SEASON HIGHLIGHTS: (12/24 vs. LAC)...Blocked for a rushing offense that totaled 197 yards and a touchdown on 30 carries (6.6 avg). (12/3 vs. KC)...Blocked for McCown, allowing no sacks as he threw for 331 yards and a touchdown. (11/26 vs. CAR)...Blocked for McCown as he threw for 307 yards and three touchdowns.(11/2 vs. BUF)...Started on an offensive line that blocked for an offense that ran for 194 yards. (10/15 vs. NE)...Helped block for an offense that threw for 354 yards.

(10/1 vs. JAX)...Paved the way for an offense that rushed for 256 yards, the most since a 277-yard outburst vs. MIA (12/01/14).

2016 NEW YORK JETS

(GP|GS|DNP|IA): 16|16|0|0

The lone offensive lineman to start every game, starting at left guard on an offensive line that blocked for the 12th-ranked rushing offense and helped lead RB Bilal Powell to career-bests in rushing (722 yards) and rushing average (5.5 yards-per-carry), which ranked second in the NFL and paved the way for RB Matt Forté's seven rushing touchdowns (the third-highest total in his career). **SEASON HIGHLIGHTS: (1/1 vs. BUF)**...Helped pave the way for Powell's 122 yards rushing, averaging 5.5 yards per carry in a 20-point win. **(12/11 at SF)**...Part of an offensive line that helped Powell run for 145 rushing yards and two touchdowns, including a game-winning touchdown in overtime.**(10/30 at CLV)**... Started on an offensive line that powered 171 rushing yards and three rushing touchdowns. **(9/15 at BUF)**...Started on the offensive line that helped Forté rush for three touchdowns. **(9/11 vs. CIN)**...Blocked for a rushing offense that produced 152 yards and allowed only one sack to a defense that ranked 10th in sacks in 2015.



77

2015 NEW YORK JETS

(GP|GS|DNP|IA): 16|16|0|0 2013 SEA

(GP|GS|DNP|IA): 16|10|0|0

The only new starter on the Jets offensive line...Started all 16 games for the first time in his career...Started at left guard on an offensive line that established a new franchise mark for total yards (5,896) - including 400+ yard performances in four of the final six games and net passing yards (4,057), while ranking 11th in points per game (24.2), the most by a Jets team since 2008...Helped Ryan Fitzpatrick set a new team mark for passing touchdowns (31), while WR Brandon Marshall assembled the best season ever by a Jets receiver, posting single-season club records in receptions (109), receiving yards (1,502) and receiving touchdowns (14)...Paved the way for RB Chris Ivory's AFC-leading 1,070 yards rushing, his first-career 1,000-yard season... Following a league-worst red zone offense in 2014, the 2015 offense ranked as the third best in the red zone, producing the NFL's thirdbest red zone touchdown percentage (66.0%) and the best goal-togo touchdown percentage (84.6%)...Protected Fitzpatrick, allowing just 19.0 sacks, the fifth-fewest of any guarterback in the league and the lowest total for a 16-game Jets starter since 2001. SEASON HIGHLIGHTS: (12/27 vs. NE)...Blocked for an offense that produced over 400 total yards (428) for the fourth time in the last six games. (12/13 vs. TEN)...Part of an offensive line that produced 439 total yards, its third-consecutive performance of 400+ yards...Paved the way for lvory's third 100-yard effort of the season as his 101 rushing yards helped establish a new single-season high. (12/6 at NYG)...In the overtime win, blocked for an offense that recorded 463 yards, including a season-best 390 yards passing for Fitzpatrick.(11/29 vs. MIA)...For the second time this season, helped the offense gain over 400 yards (411) against MIA.(10/18 vs. WAS)...Following the team's bye, paved the way for a season-high 474 total yards, including the secondstraight 100-yard effort by Ivory (146)...Protected Fitzpatrick, not allowing a sack for the third time in the season's first five games. (NFL INTERNATIONAL SERIES: 10/4 at MIA)...At Wembley Stadium in London, was part of an offensive line that blocked for 425 total yards (207 on the ground, including a single-game high 166 for Ivory)...Did not allow a sack. (9/13 vs. CLV)...In his Jets debut, part of an offensive line that did not allow a sack of Fitzpatrick, who also made his Jets debut.

2014 SEA

(GP|GS|DNP|IA): 13|13|0|3

Started all 13 games in which he appeared, missing Weeks Nine through 11 with an injury...Part of an offensive line that allowed SEA to lead the league with 172.6 yards per game on the ground, finishing the season with 11 consecutive 100-yard performances. POSTSEASON HIGHLIGHTS: Made starts in all three postseason contests, including Super Bowl XLIX. (1/18 vs. GB)...In NFC Championship, part of an offensive line that helped pave the way for 194 yards and two touchdowns total, including 157 yards and a touchdown from RB Marshawn Lynch, a team postseason record. SEASON HIGHLIGHTS: (12/21 at ARZ)...Part of an offensive line that paced the offense to a club-record 596 total yards. (10/19 at SL) ... Protected Russell Wilson as part of an offensive line that allowed him to become the first player in NFL history to pass for 300 yards and rush for 100 in the same game. (10/6 at WAS)...Part of an offensive line that paved the way for 225 rushing yards and a 6.3 rushing average. (9/4 vs. GB)...Opened the season adding to an offensive line that blocked for 207 yards rushing.

Appeared in all 16 games for the first time in his career, making starts in 10 contests. **POSTSEASON HIGHLIGHTS:** Missed the Divisional playoff match vs. NO but made starts in both the NFC Championship and Super Bowl XLVIII wins. **(SUPER BOWL XLVIII: 2/2 at DEN)**...In the 43-8 Super Bowl XLVIII victory, part of an offensive line that did not allow a sack.

2012 SEA

Started seven games at left guard in 2012 after spending his rookie season primarily at right tackle...Missed the first three weeks while recovering from an ACL injury suffered in 2011...Placed on reserve/ non-football injury list (12/4).

2011 SEA

(GP|GS|DNP|IA): 9|9|0|0

(GP|GS|DNP|IA): 7|7|0|5

Started the first nine games of career in 2011 before being placed on injured reserve (knee) on 11/24...Made his first start at left guard before starting the next eight games at right tackle. **SEASON HIGHLIGHTS: (9/11 at SF)**...Made his NFL debut, starting at left guard

BEFORE THE NFL

Started all 27 games at left tackle during his two-year career at Alabama, blocking for 16 100-yard rushers and helping the Crimson Tide win the National Championship in 2010...Earned first-team All-SEC honors by league coaches and was a second-team selection by The Associated Press as a senior...Earned the Bart Starr Most Improved Player Award following spring practice in 2009.



HOMETOWN: Shreveport, LA » HIGH SCHOOL: Fair Park (LA) » COLLEGE: LSU

PRO CAREER

• Seventh-year cornerback who initially joined the Jets in 2017 after spending the first five years of his career with DAL...Entered the league as the sixth-overall selection of the 2012 NFL Draft...Has appeared in 62 games (58 starts), totaling 222 tackles, five interceptions, 43 passes defensed, one forced fumble and four fumble recoveries, returning one for a 50-yard touchdown.

• Last season (2017), his first with the Jets, started all 15 games in which he appeared (the most since his rookie season) and posted 42 tackles, a career-long 28-yard interception return and a career-high 11 passes defensed, leading the team.

| | | CAREE | R BESTS |
|-----------------------|-----|-----------------|----------|
| Category | No. | Орр | Date |
| Tackles | 10 | at SD | 09/29/13 |
| Interceptions | 1 | 5X, last at CLV | 10/08/17 |
| Interception Yards | 28 | at CLV | 10/08/17 |
| Passes Defensed | 3 | vs. WAS | 10/13/13 |
| Forced Fumbles | 1 | vs. NO | 12/23/12 |
| Fumble Recoveries | 1 | 4X, last at GB | 10/16/16 |
| Longest INT Return | 28 | at CLV | 10/08/17 |
| Longest Fumble Return | 50t | vs. PHI | 12/02/12 |

FOLLOW MORRIS

(GP|GS|DNP|IA):15|15|0|1

@MoClaiborne

(O) @moclaiborne24

CAREER TRANSACTIONS

- 03/18/18, NYJ, Re-Signed, UFA
- 03/17/17, NYJ, Signed, UFA (DAL)
- 03/11/16, DAL, Re-Signed
- 10/03/14, DAL, IR
- 07/23/12, DAL, D1 (6)

SEASON-BY-SEASON REVIEW

2017 NEW YORK JETS

Started all 15 games he appeared in, the most since his rookie season (2012)...Led team in passes defensed with a career-best of 11...Tallied 42 tackles and an interception. **SEASON HIGHLIGHTS: (11/26 vs. CAR)**...Held the CAR passing game to just 154 net yards on 11 completions. **(10/8 at CLV)**...Recorded a season-high nine tackles and intercepted a Kevin Hogan pass intended for WR Ricardo Louis, returning it 28 yards (the longest interception return of his career) to help set up a Jets touchdown. **(10/1 vs. JAX)**...Started in a Jets secondary that held JAX receivers to 70 yards. **(9/24 vs. MIA)**...Tallied two passes defensed while contributing to a secondary that, prior to MIA's final drive, limited the MIA wide receiving corps to just 13 catches

CAREER STATISTICS

| Year | Team | GP | GS | TT | S | Α | Sk | Yds | Int | Yds | Lg | TD | PD | FF | FR | Yds | TD |
|-------|----------|----|----|-----|-----|----|-----|-----|-----|-----|----|----|----|----|----|-----|----|
| 2012 | DAL | 15 | 15 | 64 | 53 | 11 | 0.0 | 0.0 | 1 | 0 | 0 | 0 | 8 | 1 | 2 | 50 | 1 |
| 2013 | DAL | 10 | 7 | 31 | 27 | 4 | 0.0 | 0.0 | 1 | 0 | 0 | 0 | 8 | 0 | 1 | 0 | 0 |
| 2014 | DAL | 4 | 3 | 7 | 6 | 1 | 0.0 | 0.0 | 1 | -8 | -8 | 0 | 2 | 0 | 0 | 0 | 0 |
| 2015 | DAL | 11 | 11 | 42 | 25 | 17 | 0.0 | 0.0 | 0 | 0 | 0 | 0 | 9 | 0 | 0 | 0 | 0 |
| 2016 | DAL | 7 | 7 | 36 | 28 | 8 | 0.0 | 0.0 | 1 | 27 | 27 | 0 | 5 | 0 | 1 | 0 | 0 |
| 2017 | Jets | 15 | 15 | 42 | 37 | 5 | 0.0 | 0.0 | 1 | 28 | 28 | 0 | 11 | 0 | 0 | 0 | 0 |
| Caree | r Totals | 62 | 58 | 222 | 176 | 46 | 0.0 | 0.0 | 5 | 47 | 47 | 0 | 43 | 1 | 4 | 50 | 1 |

| | | | | | | | | | | C | ARE | ER P | OSTS | EASO | N ST | ATIS | FICS |
|-------|--------------|----|----|----|---|---|-----|-----|-----|-----|-----|------|------|------|------|------|-------------|
| Year | Team | GP | GS | TT | S | Α | Sk | Yds | Int | Yds | Lg | TD | PD | FF | FR | Yds | TD |
| 2016 | DAL | 1 | 1 | 4 | 4 | 0 | 0.0 | 0.0 | 0 | 0 | 0 | 0 | 1 | 0 | 0 | 0 | 0 |
| Posts | eason Totals | 1 | 1 | 4 | 4 | 0 | 0.0 | 0.0 | 0 | 0 | 0 | 0 | 1 | 0 | 0 | 0 | 0 |



2012 DAL

(GP|GS|DNP|IA): 15|15|0|1

on 25 targets and held QB Jay Cutler to a 46.8 passer rating with one interception. **(9/10 at BUF)**...Started in his Jets debut, contributing to a secondary that limited BUF wide receivers to just four receptions.

2016 DAL

(GP|GS|DNP|IA): 7|7|0|9

Started all seven games he played in, recording 36 tackles, one interception, five passes defensed and one fumble recovery...Missed nine games with an injury but returned to start the postseason. **POSTSEASON HIGHLIGHTS: (1/15 vs. GB)**...Stared in his playoff debut after missing nine games with a groin injury...Notched four tackles and a pass defensed. **SEASON HIGHLIGHTS: (10/30 vs. PHI)**...Posted five tackles and one pass defensed before suffering a groin injury in the overtime victory. **(10/9 vs. CIN)**...Logged six tackles and two passes defensed, helping limit WR A.J. Green to just 50 yards in the victory. **(10/2 at SF)**...Registered six tackles (1.0 for loss), one pass defensed and a fourth quarter interception off Blaine Gabbert to end a scoring attempt. **(9/18 at WAS)**...Led the secondary with seven tackles (1.0 for loss) in victory.

2015 DAL

(GP|GS|DNP|IA): 11|11|0|5

Started all 11 games he played in, missing five due to injuries... Totaled 42 tackles and a career-high nine passes defensed. **SEASON HIGHLIGHTS:** (11/15 at TB)...Matched a season-high with two passes defensed before suffering a hamstring and ankle injury. (11/1 vs. **SEA**)...Posted his second-highest total of the season with five tackles. (9/20 at PHI)...Finished third on the defense with a season-best seven tackles in the victory, adding one pass defensed.

2014 DAL

(GP|GS|DNP|IA): 4|3|0|0

Played in only four games (three starts) before an injury sidelined him for the season...Totaled seven tackles, two passes defensed and one interception in the first four games of the season. **SEASON HIGHLIGHTS:** (9/28 vs. NO)...Started in the win but suffered an injury early in the first quarter, causing him to miss the rest of the season. (9/21 at SL)...Notched three tackles, a quarterback hurry, a pass defensed and an interception in the fourth quarter to seal the comeback victory.

2013 DAL

(GP|GS|DNP|IA): 10|7|0|6

Appeared in 10 games (seven starts)...Totaled 31 tackles, eight passes defensed, one interception and one fumble recovery. **SEASON HIGHLIGHTS:** (10/13 vs. WAS)...Posted a season-best three passes defensed while adding three tackles. (10/6 vs. DEN)...Logged two tackles, one pass defensed, one interception on a Peyton Manning pass (leading to a DAL touchdown) and one fumble recovery after the ball was jarred loose from WR Eric Decker (also led to a DAL touchdown). (9/29 at SD)...Finished third on the team with a career-best 10 tackles.

Started all 15 games he appeared in during his rookie season... Totaled a career-high 64 tackles, eight passes defensed (third on the DAL defense), one interception, one forced fumble and two fumble recoveries (one of which he returned 50 yards for a touchdown). SEASON HIGHLIGHTS: (12/23 vs. NO)...Notched eight tackles and added two passes defensed as well as his first career forced fumble when he jarred the ball loose from WR Marques Colston. (12/2 vs. PHI)...Logged four tackles and one fumble recovery, which he returned 50 yards for a touchdown during the fourth quarter in the win. (11/22 vs. WAS)...Posted his first career tackle for loss, bringing down WR Josh Morgan for a two-yard loss...Finished with three tackles. (11/11 at PHI)...Logged seven tackles and added one pass defensed in the victory. (10/28 vs. NYG) ... Posted a season-best six tackles and his first career fumble recovery after RB Ahmad Bradshaw had the ball knocked loose...Added one pass defensed. (10/21 at CAR)...Notched his first career interception on a Cam Newton pass to halt a scoring drive...Added two tackles and two passes defensed in the win. (9/5 at NYG)...Started in his NFL debut, tallying four tackles in the victory.

BEFORE THE NFL

• Appeared in 33 games (26 starts) over three years at LSU (2009-11) where he earned First-Team All-America honors, SEC Defensive Player of the Year, won the Jim Thorpe Award in 2011 as the nation's top defensive back and was named a finalist for the Bronko Nagurski Trophy...Also earned Second-Team All-SEC honors in 2010...Totaled 95 tackles (2.0 for loss), one fumble recovery, 12 passes defensed and 11 interceptions (tied for sixth in LSU history), leading the nation in interception return yardage in 2011 with 173...Added 19 kickoff returns for 500 yards, including a 99-yard touchdown as a junior... Helped lead Tigers to a 13-1 record, the SEC title and a spot in the national championship game in 2011.

• At Fair Park (LA) HS, played quarterback, defensive back and wide receiver...Named to the Louisiana Top 40 by SuperPrep Magazine, the New Orleans Times-Picayune Blue-Chip list and the Baton Rouge Advocate's Super Dozen...As a senior, accounted for over 2,000 all-purpose yards and 30 touchdowns as a quarterback, passing for 1,009 yards and 14 touchdowns while rushing for 1,023 yards and 16 touchdowns...Was a three-time All-District selection at receiver and defensive back...Also played basketball, baseball and ran track in high school and was named Shreveport-Bossier Male High School Athlete of the Year by the Shreveport Times as a sophomore...Won the 4A state title in the 100-meters with a 10.76 clocking in 2009.

OFF THE FIELD

• Visited the Goryeb Children's Hospital to speak with young patients.

| | | | | | | CAREER INTERC | EPTIONS |
|-------------|----------------------|-----|-----|----------|----------------|------------------|---------|
| Date | Орр | Qtr | Dwn | Last LOS | Quarterback | Target | Yds |
| 10/21/12 | DAL at CAR | 2 | 2 | DAL 6*** | Cam Newton | WR Louis Murphy | 0 |
| 10/06/13 | DAL vs. DEN | 3 | 1 | DEN 20 | Peyton Manning | WR Eric Decker | 0 |
| 09/21/14 | DAL at SL | 4** | 1 | SL 26 | Austin Davis | WR Brian Quick | -8 |
| 10/02/16 | DAL at SF | 4 | 1 | SF 45 | Blaine Gabbert | WR Torrey Smith | 27 |
| 10/08/17 | NYJ at CLV | 3 | 2 | CLV 21 | Kevin Hogan | WR Ricardo Louis | 28 |
| **Final Def | ensive Play of the G | ame | | | | | |

that Defensive Play of the Game

***Interception Occurred in the Endzone

21

2017 NEW YORK JETS

| Date | Орр | GP | GS | TT | S | А | Sk | Yds | Int | Yds | Lg | TD | PD | FF | FR | Yds | TD |
|-------|--------|-----|-------|----|----|---|-----|-----|-----|-----|----|----|----|----|----|-----|----|
| 9/10 | at BUF | 1 | 1 | 3 | 2 | 1 | - | - | - | - | - | - | - | - | - | - | - |
| 9/17 | at OAK | 1 | 1 | 5 | 3 | 2 | - | - | - | - | - | - | 1 | - | - | - | - |
| 9/24 | MIA | 1 | 1 | - | - | - | - | - | - | - | - | - | 2 | - | - | - | - |
| 10/1 | JAX | 1 | 1 | 2 | 2 | 0 | - | - | - | - | - | - | - | - | - | - | - |
| 10/8 | at CLV | 1 | 1 | 9 | 8 | 1 | - | - | 1 | 28 | 28 | 0 | 2 | - | - | - | - |
| 10/15 | NE | 1 | 1 | 7 | 7 | 0 | - | - | - | - | - | - | 1 | - | - | - | - |
| 10/22 | at MIA | 1 | 1 | 3 | 3 | 0 | - | - | - | - | - | - | - | - | - | - | - |
| 10/29 | ATL | 1 | 1 | - | - | - | - | - | - | - | - | - | 1 | - | - | - | - |
| 11/2 | BUF | INA | CTIVE | | | | | | | | | | | | | | |
| 11/12 | at TB | 1 | 1 | 1 | 1 | 0 | - | - | - | - | - | - | - | - | - | - | - |
| 11/26 | CAR | 1 | 1 | 1 | 1 | 0 | - | - | - | - | - | - | 2 | - | - | - | - |
| 12/3 | KC | 1 | 1 | 1 | 1 | 0 | - | - | - | - | - | - | - | - | - | - | - |
| 12/10 | at DEN | 1 | 1 | 1 | 1 | 0 | - | - | - | - | - | - | - | - | - | - | - |
| 12/17 | at NO | 1 | 1 | 3 | 3 | 0 | - | - | - | - | - | - | - | - | - | - | - |
| 12/24 | | 1 | 1 | 2 | 2 | 0 | - | - | - | - | - | - | - | - | - | - | - |
| 12/31 | at NE | 1 | 1 | 4 | 3 | 1 | - | - | - | - | - | - | 2 | - | - | - | - |
| 2017 | Totals | 15 | 15 | 42 | 37 | 5 | 0.0 | 0.0 | 1 | 28 | 28 | 0 | 11 | 0 | 0 | 0 | 0 |
| | | | | | | | | | | | | | | | | | |

2016 DALLAS COWBOYS

| Date | Орр | GP | GS | TT | S | Α | Sk | Yds | Int | Yds | Lg | TD | PD | FF | FR | Yds | TD |
|--------|--------|------|-------|----|----|---|-----|-----|-----|-----|----|----|----|----|----|-----|----|
| 9/11 | NYG | 1 | 1 | 3 | 3 | 0 | - | - | - | - | - | - | - | - | - | - | - |
| 9/18 | at WAS | 1 | 1 | 7 | 5 | 2 | - | - | - | - | - | - | - | - | - | - | - |
| 9/25 | СНІ | 1 | 1 | 6 | 5 | 1 | - | - | - | - | - | - | 1 | - | - | - | - |
| 10/2 | at SF | 1 | 1 | 6 | 5 | 1 | - | - | 1 | 27 | 27 | 0 | 1 | - | - | - | - |
| 10/9 | CIN | 1 | 1 | 6 | 3 | 3 | - | - | - | - | - | - | 2 | - | - | - | - |
| 10/16 | at GB | 1 | 1 | 3 | 2 | 1 | - | - | - | - | - | - | - | - | 1 | 0 | 0 |
| 10/30 | PHI | 1 | 1 | 5 | 5 | 0 | - | - | - | - | - | - | 1 | - | - | - | - |
| 11/6 | at CLV | INAC | CTIVE | | | | | | | | | | | | | | |
| 11/13 | at PIT | INAC | CTIVE | | | | | | | | | | | | | | |
| 11/20 | BLT | INAC | CTIVE | | | | | | | | | | | | | | |
| 11/24 | WAS | INAC | CTIVE | | | | | | | | | | | | | | |
| 12/1 | at MIN | INAC | CTIVE | | | | | | | | | | | | | | |
| 12/11 | at NYG | INAC | CTIVE | | | | | | | | | | | | | | |
| 12/18 | ТВ | INAC | CTIVE | | | | | | | | | | | | | | |
| 12/26 | DET | INAC | CTIVE | | | | | | | | | | | | | | |
| 1/1 | at PHI | INAC | CTIVE | | | | | | | | | | | | | | |
| 2016 | Totals | 7 | 7 | 36 | 28 | 8 | 0.0 | 0.0 | 1 | 27 | 27 | 0 | 5 | 0 | 1 | 0 | 0 |
| Post | season | | | | | | | | | | | | | | | | |
| Date | Орр | GP | GS | TT | S | Α | Sk | Yds | Int | Yds | Lg | TD | PD | FF | FR | Yds | TD |
| 1/15 | GB | 1 | 1 | 4 | 4 | 0 | - | - | - | - | - | - | 1 | - | - | - | - |
| Totals | 5 | 1 | 1 | 4 | 4 | 0 | 0.0 | 0.0 | 0 | 0 | 0 | 0 | 1 | 0 | 0 | 0 | 0 |

CAREER FUMBLES

| Date | Орр | Qtr | Dwn | Last LOS | Fumbled | Forced | Recovered | Yds |
|----------|-------------|-----|-----|----------|--------------------|---------------------|-----------------|-----|
| 10/28/12 | DAL vs. NYG | 2 | 1 | NYG 40 | RB Ahmad Bradshaw | DE Kenyon Coleman | Claiborne | 0 |
| 12/02/12 | DAL vs. PHI | 4 | 2 | PHI 44 | RB Bryce Brown | DT Josh Price-Brent | Claiborne | 50t |
| 12/23/12 | DAL vs. NO | OT | 2 | DAL 33 | WR Marques Colston | Claiborne | TE Jimmy Graham | - |
| 10/06/13 | DAL vs. DEN | 1 | 3 | DEN 26 | WR Eric Decker | LB Ernie Sims | Claiborne | 0 |
| 10/16/16 | DAL at GB | 1 | 1 | GB 14 | WR Jordy Nelson | S Barry Church | Claiborne | 0 |



2015 DALLAS COWBOYS

| Date | Орр | GP | GS | TT | S | Α | Sk | Yds | Int | Yds | Lg | TD | PD | FF | FR | Yds | TD |
|-------|--------|------|-------|----|----|----|-----|-----|-----|-----|----|----|------|------|-------|------|-----|
| 9/13 | NYG | 1 | 1 | 4 | 2 | 2 | - | - | - | - | - | - | - | - | - | - | - |
| 9/20 | at PHI | 1 | 1 | 7 | 5 | 2 | - | - | - | - | - | - | 1 | - | - | - | - |
| 9/27 | ATL | 1 | 1 | 3 | 2 | 1 | - | - | - | - | - | - | 1 | - | - | - | - |
| 10/4 | at NO | 1 | 1 | 4 | 2 | 2 | - | - | - | - | - | - | 2 | - | - | - | - |
| 10/11 | NE | 1 | 1 | 4 | 1 | 3 | - | - | - | - | - | - | - | - | - | - | - |
| 10/25 | at NYG | 1 | 1 | 2 | 1 | 1 | - | - | - | - | - | - | 1 | - | - | - | - |
| 11/1 | SEA | 1 | 1 | 5 | 3 | 2 | - | - | - | - | - | - | - | - | - | - | - |
| 11/8 | PHI | 1 | 1 | 4 | 3 | 1 | - | - | - | - | - | - | 1 | - | - | - | - |
| 11/15 | at TB | 1 | 1 | 3 | 2 | 1 | - | - | - | - | - | - | 2 | - | - | - | - |
| 11/22 | at MIA | INAC | CTIVE | | | | | | | | | | | | | | |
| 11/26 | CAR | INAC | CTIVE | | | | | | | | | | | | | | |
| 12/7 | at WAS | 1 | 1 | 5 | 3 | 2 | - | - | - | - | - | - | 1 | - | - | - | - |
| 12/13 | at GB | 1 | 1 | 1 | 1 | 0 | - | - | - | - | - | - | - | - | - | - | - |
| 12/19 | NYJ | INAC | CTIVE | | | | | | | | | | | | | | |
| 12/27 | at BUF | INAC | CTIVE | | | | | | | | | | | | | | |
| 1/3 | WAS | INAC | CTIVE | | | | | | | | | | | | | | |
| 2015 | Totals | 11 | 11 | 42 | 25 | 17 | 0.0 | 0.0 | 0 | 0 | 0 | 0 | 9 | 0 | 0 | 0 | 0 |
| | _ | _ | _ | _ | _ | _ | _ | _ | _ | _ | _ | _ | _ | _ | _ | _ | _ |
| | | | | | | | | | | | | | 2014 | DALL | .AS C | COWB | OYS |
| Date | Орр | GP | GS | TT | S | Α | Sk | Yds | Int | Yds | Lg | TD | PD | FF | FR | Yds | TD |
| 9/7 | SF | 1 | 1 | 2 | 2 | 0 | - | - | - | - | - | - | - | - | - | - | - |
| - 1 | | | | - | - | - | | | | | | | | | | | |

| 2014 | Totals | 4 | 3 | 7 | 6 | 1 | 0.0 | 0.0 | 1 | -8 | -8 | 0 | 2 | 0 | 0 | 0 | 0 |
|------|--------|-----|--------|--------|-------|--------|----------|-----|---|----|----|---|---|---|---|---|---|
| 10/5 | HST | PLA | CED OI | N INJU | RED R | ESERVE | E (10/3) | | | | | | | | | | |
| 9/28 | NO | 1 | 1 | - | - | - | - | - | - | - | - | - | - | - | - | - | - |
| 9/21 | at SL | 1 | 0 | 3 | 2 | 1 | - | - | 1 | -8 | -8 | 0 | 1 | - | - | - | - |
| 9/14 | at TEN | 1 | 1 | 2 | 2 | 0 | - | - | - | - | - | - | 1 | - | - | - | - |
| 9/7 | SF | 1 | 1 | 2 | 2 | 0 | - | - | - | - | - | - | - | - | - | - | - |

| | | | | | | | | | | | | | 2013 | DALL | .AS C | OWB | 0YS |
|-------|--------|-----|-------|----|----|---|-----|-----|-----|-----|----|----|------|------|-------|-----|-----|
| Date | Орр | GP | GS | TT | S | Α | Sk | Yds | Int | Yds | Lg | TD | PD | FF | FR | Yds | TD |
| 9/8 | NYG | 1 | 1 | 4 | 3 | 1 | - | - | - | - | - | - | - | - | - | - | - |
| 9/15 | at KC | 1 | 0 | - | - | - | - | - | - | - | - | - | - | - | - | - | - |
| 9/22 | SL | 1 | 1 | 2 | 2 | 0 | - | - | - | - | - | - | 1 | - | - | - | - |
| 9/29 | at SD | 1 | 0 | 10 | 7 | 3 | - | - | - | - | - | - | - | - | - | - | - |
| 10/6 | DEN | 1 | 1 | 2 | 2 | 0 | - | - | 1 | 0 | 0 | 0 | 1 | - | 1 | 0 | 0 |
| 10/13 | WAS | 1 | 0 | 3 | 3 | 0 | - | - | - | - | - | - | 3 | - | - | - | - |
| 10/20 | at PHI | 1 | 1 | 3 | 3 | 0 | - | - | - | - | - | - | 1 | - | - | - | - |
| 10/27 | at DET | 1 | 1 | 4 | 4 | 0 | - | - | - | - | - | - | - | - | - | - | - |
| 11/3 | MIN | INA | CTIVE | | | | | | | | | | | | | | |
| 11/10 | at NO | INA | CTIVE | | | | | | | | | | | | | | |
| 11/24 | at NYG | 1 | 1 | 1 | 1 | 0 | - | - | - | - | - | - | 2 | - | - | - | - |
| 11/28 | OAK | INA | CTIVE | | | | | | | | | | | | | | |
| 12/9 | at CHI | INA | CTIVE | | | | | | | | | | | | | | |
| 12/15 | GB | INA | CTIVE | | | | | | | | | | | | | | |
| 12/22 | at WAS | INA | CTIVE | | | | | | | | | | | | | | |
| 12/29 | PHI | 1 | 1 | 2 | 2 | 0 | - | - | - | - | - | - | - | - | - | - | - |
| 2013 | Totals | 10 | 7 | 31 | 27 | 4 | 0.0 | 0.0 | 1 | 0 | 0 | 0 | 8 | 0 | 1 | 0 | 0 |

2012 DALLAS COWBOYS

| Date | Орр | GP | GS | TT | S | Α | Sk | Yds | Int | Yds | Lg | TD | PD | FF | FR | Yds | TD |
|-------|--------|------|-------|----|----|----|-----|-----|-----|-----|----|----|----|----|----|-----|----|
| 9/5 | at NYG | 1 | 1 | 4 | 3 | 1 | - | - | - | - | - | - | - | - | - | - | - |
| 9/16 | at SEA | 1 | 1 | 3 | 2 | 1 | - | - | - | - | - | - | 1 | - | - | - | - |
| 9/23 | ТВ | 1 | 1 | 1 | 1 | 0 | - | - | - | - | - | - | - | - | - | - | - |
| 10/1 | СНІ | 1 | 1 | 4 | 3 | 1 | - | - | - | - | - | - | - | - | - | - | - |
| 10/14 | at BLT | 1 | 1 | 2 | 2 | 0 | - | - | - | - | - | - | - | - | - | - | - |
| 10/21 | at CAR | 1 | 1 | 2 | 2 | 0 | - | - | 1 | 0 | 0 | 0 | 2 | - | - | - | - |
| 10/28 | NYG | 1 | 1 | 6 | 4 | 2 | - | - | - | - | - | - | 1 | - | 1 | 0 | 0 |
| 11/4 | at ATL | 1 | 1 | 3 | 3 | 0 | - | - | - | - | - | - | 1 | - | - | - | - |
| 11/11 | at PHI | 1 | 1 | 7 | 7 | 0 | - | - | - | - | - | - | 1 | - | - | - | - |
| 11/18 | CLV | 1 | 1 | 7 | 3 | 4 | - | - | - | - | - | - | - | - | - | - | - |
| 11/22 | WAS | 1 | 1 | 3 | 3 | 0 | - | - | - | - | - | - | - | - | - | - | - |
| 12/2 | PHI | 1 | 1 | 4 | 3 | 1 | - | - | - | - | - | - | - | - | 1 | 50 | 1 |
| 12/9 | at CIN | 1 | 1 | 5 | 5 | 0 | - | - | - | - | - | - | - | - | - | - | - |
| 12/16 | PIT | INAC | CTIVE | | | | | | | | | | | | | | |
| 12/23 | NO | 1 | 1 | 8 | 7 | 1 | - | - | - | - | - | - | 2 | 1 | - | - | - |
| 12/30 | at WAS | 1 | 1 | 5 | 5 | 0 | - | - | - | - | - | - | - | - | - | - | - |
| 2012 | Totals | 15 | 15 | 64 | 53 | 11 | 0.0 | 0.0 | 1 | 0 | 0 | 0 | 8 | 1 | 2 | 50 | 1 |





HOMETOWN: Baltimore, MD » HIGH SCHOOL: Gilman (MD) » COLLEGE: Pennsylvania

PRO CAREER

• Fourth-year linebacker who entered the league as a undrafted free agent (2013) with BLT, spending his first two years in the league on the practice squads of BLT and TEN...Signed by DET after 2015 NFL Veteran Combine, spending the next three seasons there before joining the Jets this offseason as a free agent...For his career, has appeared in all 32 games from 2015-16, missing the entire 2017 season with an injury...Has posted 19 tackles, a half-sack and a forced fumble on defense and 11 tackles on special teams.

SEASON-BY-SEASON REVIEW

2017 DET

Missed the season after being placed on injured reserve (8/18).

2016 DET

(GP|GS|DNP|IA): 16|1|0|0

Appeared in all 16 games for the second consecutive season, recording the first start of his career...Finished the season with 11 tackles and his first career forced fumble on defense, adding five tackles on special teams.**POSTSEASON HIGHLIGHTS:** (WILD CARD: 1/7 at **SEA**)...Made his postseason debut, appearing on defense and special teams. **SEASON HIGHLIGHTS:** (10/30 at HST)...Made the first start of his career, collecting one tackle. (10/23 vs. WAS)...Registered two tackles and forced the first fumble of his career, halting a potential scoring drive on first-and-goal after knocking the ball loose from RB Matt Jones before S Tavon Wilson recovered it in the endzone.

2015 | DET

(GP|GS|DNP|IA): 16|0|0|0

After spending his first two seasons on practice squads in BLT and TEN, saw action in all 16 games on defense and special teams...Registered eight tackles and a half-sack on defense and single-season best six tackles on special teams. **SEASON HIGHLIGHTS: (10/18 vs. CHI)**... Split a sack with CB Josh Wilson, dropping Jay Cutler for zero-yard loss.

FOLLOW BRANDON

@BCopeLB

O @bcope51

BEFORE THE NFL

• Was a three-time Ivy League champion at Pennsylvania, finishing his career playing in 39 games with 30 straight starts and tallied 160 tackles, 11 sacks, 26.5 tackles for loss, an interception, four pass defenses, two forced fumbles, two fumble recoveries, a blocked kick, a safety and a touchdown...Earned first team All-Ivy League three times (2010-12).

• Prepped at Gilman (MD) HS where he was a three-sport athlete in football, basketball and track.



CAREER STATISTICS

| 16 | 0 | 8 | 4 | 0 | 0 5 | ~ ~ | | | | | | | | | |
|------|-----|-----------------------|----|---|-----|-----|---|---|---|---|---|---|---|---|---|
| | • | 0 | 6 | Z | 0.5 | 0.0 | 0 | 0 | 0 | 0 | 0 | 0 | 0 | 0 | 0 |
| 16 | 1 | 11 | 7 | 4 | 0.0 | 0.0 | 0 | 0 | 0 | 0 | 0 | 1 | 0 | 0 | 0 |
| s 32 | 2 1 | 19 | 13 | 6 | 0.5 | 0.0 | 0 | 0 | 0 | 0 | 0 | 1 | 0 | 0 | 0 |
| | | 16 1 5 32 1 | | | | | | | | | | | | | |

2018 NEW YORK JETS MEDIA GUIDE DE NEWYORKJETS.com • @NYJETS • @NYJETSPR

BRANDON COPELAND



OFF THE FIELD

• Awarded the 2008 National Football Foundation Scholar Athlete of the Year award and was a 2008 Academic All-State honoree.

• Appeared in a video for The Player's Tribune, providing some finan-

cial advice for the 2018 Draft class he had learned during his career. • Hosts his "Beyond the Basics" Football Camp at his former high school in Baltimore, MD.

| 03/20/18, NYJ, Signed, FA |
|---|
| 08/16/17, DET, IR |
| 04/07/15, DET, Signed, FA |
| 09/16/14, TEN, Terminated from Practice Squad |
| 09/01/14, TEN, Signed, Practice Squad |
| 08/30/14, TEN, Waived |
| 12/31/13, TEN, Signed, Reserve/Future |
| 11/12/13, TEN, Signed, Practice Squad |
| 11/05/13, TEN, Terminated from Practice Squad |
| 10/08/13, TEN, Signed, Practice Squad |
| 09/25/13, BLT, Terminated from Practice Squad |
| 09/02/13, BLT, Signed, Practice Squad |
| 08/30/13, BLT, Waived |
| 05/03/13, BLT, Signed, Undrafted FA |
| |

2016 DETROIT LIONS

| Date | Орр | GP | GS | TT | S | Α | Sk | Yds | Int | Yds | Lg | TD | PD | FF | FR | Yds | TD |
|--------|--------|----|----|----|---|---|-----|-----|-----|-----|----|----|----|----|----|-----|----|
| 9/11 | at IND | 1 | 0 | - | - | - | - | - | - | - | - | - | - | - | - | - | - |
| 9/18 | TEN | 1 | 0 | 2 | 2 | 0 | - | - | - | - | - | - | - | - | - | - | - |
| 9/25 | at GB | 1 | 0 | 1 | 1 | 0 | - | - | - | - | - | - | - | - | - | - | - |
| 10/2 | at CHI | 1 | 0 | 1 | 0 | 1 | - | - | - | - | - | - | - | - | - | - | - |
| 10/9 | PHI | 1 | 0 | 1 | 1 | 0 | - | - | - | - | - | - | - | - | - | - | - |
| 10/16 | LA | 1 | 0 | - | - | - | - | - | - | - | - | - | - | - | - | - | - |
| 10/23 | WAS | 1 | 0 | 2 | 2 | 0 | - | - | - | - | - | - | - | 1 | - | - | - |
| 10/30 | at HST | 1 | 1 | 1 | 0 | 1 | - | - | - | - | - | - | - | - | - | - | - |
| 11/6 | at MIN | 1 | 0 | 1 | 0 | 1 | - | - | - | - | - | - | - | - | - | - | - |
| 11/20 | JAX | 1 | 0 | - | - | - | - | - | - | - | - | - | - | - | - | - | - |
| 11/24 | MIN | 1 | 0 | - | - | - | - | - | - | - | - | - | - | - | - | - | - |
| 12/4 | at NO | 1 | 0 | 1 | 0 | 1 | - | - | - | - | - | - | - | - | - | - | - |
| 12/11 | CHI | 1 | 0 | 1 | 1 | 0 | - | - | - | - | - | - | - | - | - | - | - |
| 12/18 | at NYG | 1 | 0 | - | - | - | - | - | - | - | - | - | - | - | - | - | - |
| 12/26 | at DAL | 1 | 0 | - | - | - | - | - | - | - | - | - | - | - | - | - | - |
| 1/1 | GB | 1 | 0 | - | - | - | - | - | - | - | - | - | - | - | - | - | - |
| 2016 | Totals | 16 | 1 | 11 | 7 | 4 | 0.0 | 0.0 | 0 | 0 | 0 | 0 | 0 | 1 | 0 | 0 | 0 |
| Postse | eason | | | | | | | | | | | | | | | | |
| Date | Орр | GP | GS | TT | S | A | Sk | Yds | Int | Yds | Lg | TD | PD | FF | FR | Yds | TD |
| 1/7 | at SEA | 1 | 0 | - | - | - | - | - | - | - | - | - | - | - | - | - | - |
| Total | 5 | 1 | 0 | 0 | 0 | 0 | 0.0 | 0.0 | 0 | 0 | 0 | 0 | 0 | 0 | 0 | 0 | 0 |
| | | | | | | | | | | | | | | | | | |

| | | | | | | | CARE | ER FUMBLES |
|----------|-------------|-----|-----|----------|-------------|-------------|-------------------|------------|
| Date | Орр | Qtr | Dwn | Last LOS | Fumbled | For | rced Recovere | d Yds |
| 10/23/16 | DET vs. WAS | 1 | 1 | DET 7 | RB Matt Jor | nes Cop | peland S Tavon Wi | lson O |
| | | | | | | | CA | REER SACKS |
| Date | Орр | | Qtr | Dwn | Last LOS | Quarterback | Shared With | Yds |
| 10/18/15 | DET vs. CH | 11 | 2 | 2 | CHI 27 | Jay Cutler | CB Josh Wilson | 0 |

CAREER TRANSACTIONS

BRANDON COPELAND



2015 DETROIT LIONS

| | | | | | | | | | _ | _ | | | | | | _ | |
|-------|--------|----|----|----|---|---|-----|-----|-----|-----|----|----|----|----|----|-----|----|
| Date | Орр | GP | GS | TT | S | Α | Sk | Yds | Int | Yds | Lg | TD | PD | FF | FR | Yds | TD |
| 9/13 | at SD | 1 | 0 | - | - | - | - | - | - | - | - | - | - | - | - | - | - |
| 9/20 | at MIN | 1 | 0 | - | - | - | - | - | - | - | - | - | - | - | - | - | - |
| 9/27 | DEN | 1 | 0 | - | - | - | - | - | - | - | - | - | - | - | - | - | - |
| 10/5 | at SEA | 1 | 0 | - | - | - | - | - | - | - | - | - | - | - | - | - | - |
| 10/11 | ARZ | 1 | 0 | - | - | - | - | - | - | - | - | - | - | - | - | - | - |
| 10/18 | CHI | 1 | 0 | 1 | 0 | 1 | 0.5 | 0.0 | - | - | - | - | - | - | - | - | - |
| 10/25 | MIN | 1 | 0 | - | - | - | - | - | - | - | - | - | - | - | - | - | - |
| 11/1 | at KC | 1 | 0 | - | - | - | - | - | - | - | - | - | - | - | - | - | - |
| 11/15 | at GB | 1 | 0 | - | - | - | - | - | - | - | - | - | - | - | - | - | - |
| 11/22 | OAK | 1 | 0 | - | - | - | - | - | - | - | - | - | - | - | - | - | - |
| 11/26 | PHI | 1 | 0 | 3 | 3 | 0 | - | - | - | - | - | - | - | - | - | - | - |
| 12/3 | GB | 1 | 0 | - | - | - | - | - | - | - | - | - | - | - | - | - | - |
| 12/13 | at SL | 1 | 0 | - | - | - | - | - | - | - | - | - | - | - | - | - | - |
| 12/21 | at NO | 1 | 0 | - | - | - | - | - | - | - | - | - | - | - | - | - | - |
| 12/27 | SF | 1 | 0 | 4 | 3 | 1 | - | - | - | - | - | - | - | - | - | - | - |
| 1/3 | at CHI | 1 | 0 | - | - | - | - | - | - | - | - | - | - | - | - | - | - |
| 2015 | Totals | 16 | 0 | 8 | 6 | 2 | 0.5 | 0.0 | 0 | 0 | 0 | 0 | 0 | 0 | 0 | 0 | 0 |
| | | | | | | | | | | | | | | | | | |





PRO CAREER

• Fifth-year running back who joined the Jets as an unrestricted free agent during the offseason...Has appeared in all 64 games (45 starts) – the second-most consecutive games among active running backs – since entering the league as an undrafted free agent (CLV) in 2014...Has posted career totals of 3,118 yards (4.2 average) and 21 touchdowns rushing and 96 receptions for 770 yards and a touchdown receiving.

• Last season (2017), gained 853 yards on 206 carries (4.1 average) and added 28 receptions for 182 yards starting all 16 games for the second-consecutive season.

• One of just six running backs to average at least 4.0 yards per carry in each of the last two seasons with at least 150 rushing attempts joining Le'Veon Bell, Ezekiel Elliott, Devonta Freeman, Jordan Howard and Mark Ingram...Additionally, since 2015, he has fumbled just once per 225 touches, the lowest rate among all running backs with at least 450 offensive touches.

• Since entering the league in 2014, has registered five plays of 50+ yards, tied for the second most among all NFL running backs.

| | 1 | 00-YA | RD I | RUSI | HING | GA GA | MES |
|----------|-------------|-------|------|------|------|-------|-----|
| Date | Орр | W/L | Att | Yds | Avg | Lg | TD |
| 01/01/17 | CLV at PIT | L | 19 | 152 | 8.0 | 67 | 0 |
| 12/13/15 | CLV vs. SF | W | 20 | 145 | 7.3 | 54 | 2 |
| 09/18/16 | CLV vs. BLT | L | 18 | 133 | 7.4 | 85t | 1 |
| 12/10/17 | CLV vs. GB | L | 19 | 121 | 6.4 | 37 | 0 |
| 10/02/16 | CLV at WAS | L | 16 | 120 | 7.5 | 19 | 1 |
| 12/11/16 | CLV vs. CIN | L | 10 | 113 | 11.3 | 42 | 0 |

🖉 @IsaiahCrowell34

(O) @i_crowell1

SEASON-BY-SEASON REVIEW

2017 CLV

Again started all 16 games, appearing in all 64 career games (45 consecutive starts) to begin his career...Established a new career high with 206 carries, gaining 853 yards (4.1 average) and two touchdowns on the ground...Added 182 yards on 28 receptions. **SEASON HIGHLIGHTS:** (12/10 vs. GB)...Gained 121 yards on 19 carries. (11/12 at DET)... Scored a touchdown for the second consecutive week, a six-yard score in the third quarter. (10/29 vs. MIN)...Gained 64 yards on 11 carries and 54 yards on four receptions, including a 26-yard touchdown run.

2016 CLV

(GP|GS|DNP|IA): 16|16|0|0

FOLLOW ISAIAH

(GPIGSIDNPIIA): 161161010

Started all 16 games for the first time, marking the third-consecutive season he appeared in all 16 games to start his career, surpassing 1,000 scrimmage yards for the first time (1,217)...Paced the team with a career best 952 yards rushing and seven touchdowns on 198 carries...Produced four 100-yard rushing performances...Also logged career high in receptions (40) and receiving yards (319), becoming one of just eight players in the league with at least 900 rushing yards and 40 receptions...Finished ninth among qualified runners after posting 4.81 yards per carry. **SEASON HIGHLIGHTS: (1/1 at PIT)**...In the season finale, posted a career best 152 yards on 19 carries (8.0 average), earning FedEx Ground Player of the Week honors. **(12/24 vs. SD)**...Registered the fourth multi-touchdown performance of his career as he scored twice on the ground, first from eight yards out and then from four...Accounted for all of the team's touchdowns as

CAREER STATISTICS

| | | | | Rushin | g | | | | Receiv | ing | | | |
|-------|----------|----|----|--------|-------|-----|-----|----|--------|-----|--------|-------|-------|
| Year | Team | GP | GS | Rush | Yds | Avg | Lg | TD | Rec | Yds | Avg | Lg | TD |
| 2014 | CLV | 16 | 4 | 148 | 607 | 4.1 | 35 | 8 | 9 | 87 | 9.7 | 19 | 0 |
| 2015 | CLV | 16 | 9 | 185 | 706 | 3.8 | 54 | 4 | 19 | 182 | 9.6 | 53 | 1 |
| 2016 | CLV | 16 | 16 | 198 | 952 | 4.8 | | 7 | 40 | 319 | 8.0 | 44 | 0 |
| 2017 | CLV | 16 | 16 | 206 | 853 | 4.1 | 59 | 2 | 28 | 182 | 6.5 | 38 | 0 |
| Caree | r Totals | 64 | 45 | 737 | 3,118 | 4.2 | 85t | 21 | 96 | 770 | 8.0 | 53 | 1 |
| | | | | | | | | | | | ITIONA | STATI | STICS |

Two-Point Conversions: 1 (Career): 1 (2017)



ISAIAH CROWELL

they recorded their only win of the season. **(12/11 vs. CIN)**...Gained 113 yards on the ground, the third 100-yard performance of the season. **(11/6 vs. DAL)**...Registered a single-game best 63 receiving yards on four receptions. **(10/30 vs. NYJ)**...Gained 29 yards rushing and 34 yards receiving, scoring one a one-yard run in the second quarter, his second consecutive game with a touchdown. **(10/23 at CIN)**...Scored on a one-yard touchdown run, one of 63 yards gained on the ground. **(10/2 at WAS)**...Gained 120 yards and a touchdown on 16 carries (7.5 average). **(9/18 vs. BLT)**...Registered his first 100-yard game of the season, totaling 133 yards on 18 carries (7.4 average), including an 85-yard touchdown, the longest run of the season in the NFL.

2015 CLV

(GP|GS|DNP|IA): 16|9|0|0

Led the team in rushing with 706 yards and four rushing touchdowns on 185 carries as he appeared in all 16 games (nine starts) for the secondconsecutive season...Added 182 yards on 19 receptions including the first receiving touchdown of his career. SEASON HIGHLIGHTS: (12/3 vs. SF)...Produced the first 100-yard rushing performance of his career when he gained 145 yards on 20 carries (7.3 average)...Scored two rushing touchdowns, the third multi-touchdown performance of his career in his first 29 games, tied for the second most such games of any running back over the last five years. (10/11 at BLT) ... Pulled in the first receiving touchdown of his career, a 22-yard pass from Josh McCown to put the team ahead with 3:03 remaining in the overtime victory. (10/4 at SD)...Rushed for 63 yards and added a season high 62 yards on three receptions including a career long 53-yard catch...One of just 13 running backs in the league that season with a 60+ rushing and 60+ receiving performance in the same game, while becoming one of five such players to record a 30-yard run and 50-reception in the same game in the last five seasons. (9/20 vs. TEN) ... Registered his first touchdown of the season, an 11-yard run in the first quarter.

2014 CLV

(GP|GS|DNP|IA): 16|4|0|0

Appeared in all 16 games (four starts) as an undrafted rookie... Second among all rookie runners with eight touchdowns and fifth with 607 yards rushing...Five of his eight touchdowns came in division games with at least one against each division opponent...Added nine receptions for 87 yards. SEASON HIGHLIGHTS: (12/7 vs. IND)...Scored his eighth touchdown of the season, a nine-yard run in the second quarter. (11/23 at ATL)...Gained a season-high 88 yards on 12 carries (7.3 average) and recorded his second multi-touchdown performance of the season, scoring from 11 and then 26 yards. (11/6 at CIN) ... Scored on a two-yard carry in the second quarter, one of three different CLV running backs to register touchdowns in the game. (10/12 vs. PIT)...Registered 77 yards on 11 carries (7.0 average) and his fourth touchdown of the season, third against PIT. (9/21 vs. BLT)...Carried 11 times for 55 yards (5.0 average), scoring a touchdown on a 14-yard run in the third quarter. (9/7 at PIT)...Made his NFL debut, gaining 32 yards on five carries (6.4 average) with two scores, the first a three-yard run followed by a 15-yard carry, both coming in the third quarter...Became one of just eight running backs in the last 20 seasons with multiple rushing touchdowns in their first career game.

CAREER TRANSACTIONS

- 03/16/18, NYJ, Signed, UFA (CLV)
- 04/22/17, CLV, Re-Signed, RFA
- 05/12/14, CLV, Signed, Undrafted FA

BEFORE THE NFL

• Played freshman season at Georgia before transferring and finishing at Alabama State...Finished fifth in ASU history in points scored (160)

and sixth in rushing yards (1,963) after two seasons...Led the SWAC's top rushing attack in 2013 and ranked second in the conference with 1,121 rushing yards and 15 TDs...Named the Southwestern Athletic Conference Newcomer of the Year his sophomore year, after rushing for 842 yards and 15 TDs...Led Georgia with 850 rushing yards and five TDs, becoming the SEC Freshman of the Year by the Associated Press in 2011.

| | | CAREE | R BESTS |
|----------------------|-----|-----------------|----------|
| Category | No. | Орр | Date |
| Carries | 20 | vs. SF | 12/13/15 |
| Rush Yards | 152 | at PIT | 01/01/17 |
| Rush TDs | 2 | 4X, last vs. SD | 12/24/16 |
| | | | |
| Receptions | 6 | vs. NYG | 11/27/16 |
| Receiving Yards | 63 | vs. DAL | 11/06/16 |
| Receiving TDs | 1 | at BLT | 10/11/15 |
| | | | |
| Touches | 22 | 3X, last vs. GB | 12/10/17 |
| Scrimmage Yards | 168 | at PIT | 01/01/17 |
| Scrimmage TDs | 2 | 4X, last vs. SD | 12/24/16 |
| | | | |
| Longest Run | 85t | vs. BLT | 09/18/16 |
| Longest TD Run | 85t | vs. BLT | 09/18/16 |
| Longest Reception | 53 | at SD | 10/04/15 |
| Longest TD Reception | 22t | at BLT | 10/11/15 |
| | | | |

CAREER TOUCHDOWNS

| Date | Game | Туре | Qtr | Dwn | Yds | Note |
|----------|-------------|------|-----|-----|-----|-------------|
| 09/07/14 | CLV at PIT | Rush | 3 | 2 | 3 | - |
| 09/07/14 | CLV at PIT | Rush | 3 | 2 | 15 | - |
| 09/21/14 | CLV vs. BLT | Rush | 3 | 1 | 14 | - |
| 10/12/14 | CLV vs. PIT | Rush | 2 | 1 | 5 | - |
| 11/06/14 | CLV at CIN | Rush | 2 | 2 | 2 | - |
| 11/23/14 | CLV at ATL | Rush | 1 | 2 | 11 | - |
| 11/23/14 | CLV at ATL | Rush | 3 | 2 | 26 | - |
| 12/07/14 | CLV vs. IND | Rush | 2 | 1 | 9 | - |
| 09/20/15 | CLV vs. TEN | Rush | 1 | 1 | 11 | - |
| 10/11/15 | CLV at BLT | Rec | 4 | 2 | 22 | Josh McCown |
| 12/13/15 | CLV vs. SF | Rush | 1 | 2 | 1 | - |
| 12/13/15 | CLV vs. SF | Rush | 4 | 2 | 3 | - |
| 12/27/15 | CLV at KC | Rush | 3 | 1 | 10 | - |
| 09/11/16 | CLV at PHI | Rush | 2 | 1 | 2 | - |
| 09/18/16 | CLV vs. BLT | Rush | 1 | 1 | 85 | - |
| 10/02/16 | CLV at WAS | Rush | 2 | 2 | 2 | - |
| 10/23/16 | CLV at CIN | Rush | 2 | 1 | 1 | - |
| 10/30/16 | CLV vs. NYJ | Rush | 2 | 1 | 1 | - |
| 12/24/16 | CLV vs. SD | Rush | 1 | 1 | 8 | - |
| 12/24/16 | CLV vs. SD | Rush | 2 | 1 | 4 | - |
| 10/29/17 | CLV vs. MIN | Rush | 1 | 1 | 26 | - |
| 11/12/17 | CLV at DET | Rush | 3 | 1 | 6 | - |
| | | | | | | |

ISAIAH CROWELL



OFF THE FIELD

- Spoke with kids at his Georgia elementary, middle and high schools about how valuable second chances can be.
- Cousin and former Georgia teammate, Jarvis Jones, was a former first-round selection by PIT.
- Has a son, Jaedyn.

| | | | | | | | | | 2017 (| CLEVI | ELANC |) BRO | WNS |
|-------|--------|----|----|---------|-----|------|-----|----|--------|-------|-------|-------|-----|
| | | | | Rushing | I | | | | Receiv | ing | | | |
| Date | Орр | GP | GS | Rush | Yds | Avg | Lg | TD | Rec | Yds | Avg | Lg | TD |
| 9/10 | PIT | 1 | 1 | 17 | 33 | 1.9 | 6 | 0 | 2 | 33 | 16.5 | 23 | 0 |
| 9/17 | at BLT | 1 | 1 | 10 | 37 | 3.7 | 17 | 0 | - | - | - | - | - |
| 9/24 | at IND | 1 | 1 | 12 | 44 | 3.7 | 10 | 0 | 2 | 10 | 5.0 | 8 | 0 |
| 10/1 | CIN | 1 | 1 | 7 | 20 | 2.9 | 14 | 0 | 1 | 7 | 7.0 | 7 | 0 |
| 10/8 | NYJ | 1 | 1 | 16 | 60 | 3.8 | 16 | 0 | 2 | 7 | 3.5 | 4 | 0 |
| 10/15 | at HST | 1 | 1 | 12 | 58 | 4.8 | 14 | 0 | 2 | 15 | 7.5 | 9 | 0 |
| 10/22 | TEN | 1 | 1 | 17 | 35 | 2.1 | 7 | 0 | 4 | 36 | 9.0 | 15 | 0 |
| 10/29 | MIN | 1 | 1 | 11 | 64 | 5.8 | 26t | 1 | 4 | 54 | 13.5 | 38 | 0 |
| 11/12 | at DET | 1 | 1 | 16 | 90 | 5.6 | 21 | 1 | 1 | 5 | 5.0 | 5 | 0 |
| 11/19 | JAX | 1 | 1 | 11 | 18 | 1.6 | 5 | 0 | - | - | - | - | - |
| 11/26 | at CIN | 1 | 1 | 16 | 95 | 5.9 | 27 | 0 | 1 | 10 | 10.0 | 10 | 0 |
| 12/3 | at LAC | 1 | 1 | 10 | 41 | 4.1 | 16 | 0 | 1 | 3 | 3.0 | 3 | 0 |
| 12/10 | GB | 1 | 1 | 19 | 121 | 6.4 | 37 | 0 | 3 | 10 | 3.3 | 7 | 0 |
| 12/17 | BLT | 1 | 1 | 5 | 72 | 14.4 | 59 | 0 | 4 | -7 | -1.8 | 5 | 0 |
| 12/24 | at CHI | 1 | 1 | 12 | 44 | 3.7 | 8 | 0 | 1 | -1 | -1.0 | -1 | 0 |
| 12/31 | at PIT | 1 | 1 | 15 | 21 | 1.4 | 7 | 0 | - | - | - | - | - |
| 2017 | Totals | 16 | 16 | 206 | 853 | 4.1 | 59 | 2 | 28 | 182 | 6.5 | 38 | 0 |

2016 CLEVELAND BROWNS

| | | | | Rushing | | | | | Receiv | ing | | | |
|-------|--------|----|----|---------|-----|------|-----|----|--------|-----|------|----|----|
| Date | Орр | GP | GS | Rush | Yds | Avg | Lg | TD | Rec | Yds | Avg | Lg | TD |
| 9/11 | at PHI | 1 | 1 | 12 | 62 | 5.2 | 20 | 1 | 2 | 16 | 8.0 | 14 | 0 |
| 9/18 | BLT | 1 | 1 | 18 | 133 | 7.4 | 85t | 1 | 1 | 15 | 15.0 | 15 | 0 |
| 9/25 | at MIA | 1 | 1 | 15 | 79 | 5.3 | 25 | 0 | - | - | - | - | - |
| 10/2 | at WAS | 1 | 1 | 16 | 120 | 7.5 | 19 | 1 | 3 | 22 | 7.3 | 14 | 0 |
| 10/9 | NE | 1 | 1 | 13 | 22 | 1.7 | 6 | 0 | 1 | 18 | 18.0 | 18 | 0 |
| 10/16 | at TEN | 1 | 1 | 9 | 16 | 1.8 | 11 | 0 | 2 | 20 | 10.0 | 11 | 0 |
| 10/23 | at CIN | 1 | 1 | 12 | 63 | 5.3 | 21 | 1 | 3 | 16 | 5.3 | 10 | 0 |
| 10/30 | NYJ | 1 | 1 | 11 | 29 | 2.6 | 11 | 1 | 2 | 34 | 17.0 | 18 | 0 |
| 11/6 | DAL | 1 | 1 | 6 | 4 | 0.7 | 8 | 0 | 4 | 63 | 15.8 | 44 | 0 |
| 11/10 | at BLT | 1 | 1 | 9 | 23 | 2.6 | 9 | 0 | 3 | 30 | 10.0 | 20 | 0 |
| 11/20 | PIT | 1 | 1 | 8 | 10 | 1.3 | 6 | 0 | 5 | 13 | 2.6 | 9 | 0 |
| 11/27 | NYG | 1 | 1 | 16 | 44 | 2.8 | 9 | 0 | 6 | 47 | 7.8 | 13 | 0 |
| 12/11 | CIN | 1 | 1 | 10 | 113 | 11.3 | 42 | 0 | 1 | 5 | 5.0 | 5 | 0 |
| 12/18 | at BUF | 1 | 1 | 8 | 28 | 3.5 | 25 | 0 | - | - | - | - | - |
| 12/24 | SD | 1 | 1 | 16 | 54 | 3.4 | 14 | 2 | 4 | 4 | 1.0 | 5 | 0 |
| 1/1 | at PIT | 1 | 1 | 19 | 152 | 8.0 | 67 | 0 | 3 | 16 | 5.3 | 13 | 0 |
| 2016 | Totals | 16 | 16 | 198 | 952 | 4.8 | 85t | 7 | 40 | 319 | 8.0 | 44 | 0 |

ISAIAH CROWELL



2015 CLEVELAND BROWNS

| | | | | Rushing | 9 | | | | Receiv | ing | | | |
|-------|--------|----|----|---------|-----|------|----|----|--------|-----|------|-----|----|
| Date | Орр | GP | GS | Rush | Yds | Avg | Lg | TD | Rec | Yds | Avg | Lg | TD |
| 9/13 | at NYJ | 1 | 0 | 12 | 20 | 1.7 | 8 | 0 | 2 | 13 | 6.5 | 8 | 0 |
| 9/20 | TEN | 1 | 1 | 15 | 72 | 4.8 | 15 | 1 | - | - | - | - | - |
| 9/27 | OAK | 1 | 1 | 10 | 36 | 3.6 | 17 | 0 | - | - | - | - | - |
| 10/4 | at SD | 1 | 0 | 12 | 63 | 5.3 | 32 | 0 | 3 | 62 | 20.7 | 53 | 0 |
| 10/11 | at BLT | 1 | 0 | 13 | 49 | 3.8 | 18 | 0 | 2 | 38 | 19.0 | 22t | 1 |
| 10/18 | DEN | 1 | 1 | 11 | 32 | 2.9 | 12 | 0 | 2 | 9 | 4.5 | 11 | 0 |
| 10/25 | at SL | 1 | 1 | 8 | 9 | 1.1 | 8 | 0 | - | - | - | - | - |
| 11/1 | ARZ | 1 | 1 | 10 | 14 | 1.4 | 8 | 0 | 1 | 12 | 12.0 | 12 | 0 |
| 11/5 | at CIN | 1 | 1 | 10 | 38 | 3.8 | 13 | 0 | 3 | 26 | 8.7 | 15 | 0 |
| 11/15 | at PIT | 1 | 1 | 6 | -5 | -0.8 | 4 | 0 | 1 | 4 | 4.0 | 4 | 0 |
| 11/30 | BLT | 1 | 0 | 7 | 7 | 1.0 | 4 | 0 | - | - | - | - | - |
| 12/6 | CIN | 1 | 1 | 11 | 62 | 5.6 | 23 | 0 | 1 | 2 | 2.0 | 2 | 0 |
| 12/13 | SF | 1 | 0 | 20 | 145 | 7.3 | 54 | 2 | 1 | 9 | 9.0 | 9 | 0 |
| 12/20 | at SEA | 1 | 0 | 9 | 23 | 2.6 | 6 | 0 | 3 | 7 | 2.3 | 6 | 0 |
| 12/27 | at KC | 1 | 0 | 16 | 88 | 5.5 | 28 | 1 | - | - | - | - | - |
| 1/3 | PIT | 1 | 1 | 15 | 53 | 3.5 | 15 | 0 | - | - | - | - | - |
| 2015 | Totals | 16 | 9 | 185 | 706 | 3.8 | 54 | 4 | 19 | 182 | 9.6 | 53 | 1 |

2014 CLEVELAND BROWNS

| | | | | Rushing | g | | | | Receiv | ing | | | |
|-------|--------|----|----|---------|-----|-----|-----|----|--------|-----|------|----|----|
| Date | Орр | GP | GS | Rush | Yds | Avg | Lg | TD | Rec | Yds | Avg | Lg | TD |
| 9/7 | at PIT | 1 | 0 | 5 | 32 | 6.4 | 16 | 2 | - | - | - | - | - |
| 9/14 | NO | 1 | 0 | 11 | 54 | 4.9 | 17 | 0 | 1 | 3 | 3.0 | 3 | 0 |
| 9/21 | BLT | 1 | 0 | 11 | 55 | 5.0 | 22 | 1 | - | - | - | - | - |
| 10/5 | at TEN | 1 | 0 | 6 | 19 | 3.2 | 11 | 0 | - | - | - | - | - |
| 10/12 | PIT | 1 | 0 | 11 | 77 | 7.0 | 24 | 1 | - | - | - | - | - |
| 10/19 | at JAX | 1 | 0 | 7 | 18 | 2.6 | 11 | 0 | 1 | 5 | 5.0 | 5 | 0 |
| 10/26 | OAK | 1 | 0 | 1 | 1 | 1.0 | 1 | 0 | 1 | 8 | 8.0 | 8 | 0 |
| 11/2 | ТВ | 1 | 0 | - | - | - | - | - | - | - | - | - | - |
| 11/6 | at CIN | 1 | 0 | 12 | 41 | 3.4 | 6 | 1 | - | - | - | - | - |
| 11/16 | HST | 1 | 1 | 14 | 61 | 4.4 | 35 | 0 | 2 | 30 | 15.0 | 19 | 0 |
| 11/23 | at ATL | 1 | 1 | 12 | 88 | 7.3 | 26t | 2 | - | - | - | - | - |
| 11/30 | at BUF | 1 | 1 | 17 | 29 | 1.7 | 11 | 0 | 1 | 15 | 15.0 | 15 | 0 |
| 12/7 | IND | 1 | 0 | 14 | 54 | 3.9 | 13 | 1 | - | - | - | - | - |
| 12/14 | CIN | 1 | 0 | 7 | 17 | 2.4 | 9 | 0 | 2 | 10 | 5.0 | 6 | 0 |
| 12/21 | at CAR | 1 | 1 | 16 | 55 | 3.4 | 26 | 0 | - | - | - | - | - |
| 12/28 | at BLT | 1 | 0 | 4 | 6 | 1.5 | 2 | 0 | 1 | 16 | 16.0 | 16 | 0 |
| 2014 | Totals | 16 | 4 | 148 | 607 | 4.1 | 35 | 8 | 9 | 87 | 9.7 | 19 | 0 |
| | | | | | | | | | | | | | |



SAM **DARNOLD** QUARTERBACK



HEIGHT: 6-3 » WEIGHT: 225 » AGE: 21 (as of opening weekend) » HOW ACQUIRED: Drafted (Round 1, Pick 3), 2018 » NFL EXP: 1st • JETS: 1st HOMETOWN: Capistrano Beach, CA » HIGH SCHOOL: San Clemente (CA) » COLLEGE: Southern California

FOLLOW SAM

O) @samdarnold

PRO CAREER

 \bullet Selected by the Jets with the third overall pick in the 2018 NFL Draft.

CAREER TRANSACTIONS

• 04/26/18, NYJ, D1 (3)

BEFORE THE NFL

• In two seasons at USC, completed 549-of-846 passes (64.9%) for 7,229 yards with 57 touchdowns and 22 interceptions, while running for 332 yards with seven touchdowns...Finished seventh on the Trojans career passing list (549 completions) and seventh on the all-time total offense chart (7,561 yards)...Threw for at least 200 yards in 23 of 24 games, including 12 300-yard passing performances...Completed three touchdown passes in a game 10 times in his career and won 20 of his 24 career starts, including all 12 at home.

• Named a team captain in his final season with the Trojans (2017), started all 14 games as a sophomore, completing 303-of-480 passes (63.1%) for 4,143 yards with 26 touchdowns and 13 interceptions, gaining 82 yards and five touchdowns rushing...Over his final nine games, threw 17 touchdowns and just five interceptions...Became the USC season record holder in total offense (4,225 yards) and the first Trojan to throw for 4,000 yards in a season...Ranked 13th nationally in passing yards (295.9), 15th in total offense (301.8), 19th in completions (21.6) and 21st in passing touchdowns (26)...Earned All-Pac-12 first team honors and was a semifinalist for the 2017 Manning Award, Maxwell Award, Walter Camp Award and Davey O'Brien Award... Named a team Co-MVP as well as Co-Lifter of the Year.

• In his redshirt freshman year (2016), appeared in all 13 games, starting the last 10 as USC won their final nine games of the season including the Rose Bowl as he earned Rose Bowl Offensive Player of the Game honors following a performance that saw him complete 33-of-53 passes for 453 yards and five touchdowns...On the season, he finished ninth in the country in passing efficiency (161.1), 10th in

completion percentage (.672) and 13th in passing touchdowns (31)... One of 10 finalists for the 2016 Manning Award and 18 semifinalists for the O'Brien Award, both awarded to the nation's top quarterback... Earned 2016 Pac-12 Freshman Offensive Player of the Year honors and won USC's 2016 Most Inspirational Player Award and Bob Chandler Award (underclassman with outstanding athletic ability, academic achievement and character)...Recognized by the Touchdown Club of Columbus with their 2016 Archie Griffin Award (given to the nation's season-long most valuable player after the bowls).

• Redshirted as a true freshman (2015) and was named as the team's Offensive Service Team Player of the Year.

• Named to the 2014 Prep Star All-American Dream Team, Max Preps All-State Division II first team, Cal-Hi Sports All-State second team, Orange County Register Fab 15 second team, Tacoma News Tribune Western 100, All-CIF Southwest Division Offensive MVP and Orange County Register All-Orange County Offensive Player of the Year as a senior quarterback at San Clemente (CA) HS as he completed 213-of-314 passes for 2,996 yards with 39 TDs and 8 interceptions, while also running for 785 yards and 13 touchdowns...Set school season records for passing yards, passing touchdowns, completions and total yards as San Clemente advanced to the 2014 CIF Southwest Division championship game...Selected as the Orange County Register Boys Athlete of the Year and the Orange County Athletic Directors Association Orange County Male Athlete of the Year for 2014-15.

OFF THE FIELD

• Visited patients at Goryeb Children's Hospital two days after his selection in the 2018 NFL Draft before one child announced the team's fourth-round selection.

• Played baseball and basketball at San Clemente (CA) HS, earning All-League MVP honors in basketball as a sophomore and 2015 senior (averaging 15 points and 9 rebounds as a senior).

• Grandfather, Dick Hammer, played basketball at USC and was a member of the 1964 United States Olympic volleyball team before appearing in films, television and commercials.

• Father, Mike, played football at Redlands, while his mother, Chris, played volleyball at Long Beach City College...Sister, Franki, played volleyball at Rhode Island for four years before joining the school's coaching staff.

| | | | | | | | | | | | | | | | COLL | EGE | STA | rist | ICS |
|-------|-----------|------|----|----|--------|-----|------|-------|-----|----|-----|----|----|-------|---------|-----|-----|------|-----|
| | | | | Р | assing | | | | | | | | | | Rushing | | | | |
| Year | Team | W/L | GP | GS | Att | Cmp | Pct | Yds | Y/A | TD | Int | Lg | Sk | Rate | Rush | Yds | Avg | Lg | TD |
| 2016 | USC | 9-1 | 13 | 10 | 366 | 246 | 67.2 | 3,086 | 8.4 | 31 | 9 | 67 | 6 | 161.1 | 62 | 250 | 4.0 | 18 | 2 |
| 2017 | USC | 11-3 | 14 | 14 | 480 | 303 | 63.1 | 4,143 | 8.6 | 26 | 13 | 56 | 29 | 148.1 | 75 | 82 | 1.1 | 39 | 5 |
| Colle | ge Totals | 20-4 | 27 | 24 | 846 | 549 | 64.9 | 7,229 | 8.5 | 57 | 22 | 67 | 35 | 153.7 | 137 | 332 | 2.4 | 39 | 7 |



HOMETOWN: West Columbia, SC » HIGH SCHOOL: Brookland-Cayce (SC) » COLLEGE: Furman

PRO CAREER

• Fifth-year lineman who was selected by the Jets in the fourth round of the 2014 NFL Draft...Has appeared in 32 games (five starts), seeing his most extensive playing time in 2017 as he appeared in 14 games (three starts).

• Recognized by the team's equipment staff and past winners with the club's Bill Hampton Award (2014), given to the rookie who most conducts himself as a professional in the locker room.

CAREER TRANSACTIONS

- 04/06/18, NYJ, Re-Signed, UFA
- 05/10/14, NYJ, D4c (137)

SEASON-BY-SEASON REVIEW

2017 NEW YORK JETS

(GP|GS|DNP|IA): 14|3|1|1

Played in a career high 14 games (three starts), In his first start of the season he was a part of the offensive line that helped block for QB Josh McCown as he completed 18 of 23 passes for 249 yards and a touchdown. **SEASON HIGHLIGHTS: (12/24 vs. LAC)**...Started at right guard, blocking for a rushing offense that totaled 197 yards and a touchdown on 30 carries (6.6 average). **(11/2 vs. BUF)**...Saw snaps on an offensive line that blocked for an offense that ran for 194 yards **(10/15 vs. NE)**...Blocked for an offense that threw for 354 yards. **(9/24 vs. MIA)**... In his first start of the season he was a part of the offensive line that helped block for McCown as he completed 18 of 23 passes for 249 yards and a touchdown...**(09/17 at OAK)**...Saw extended playing time, filling in for an injured Brian Winters.

2016 NEW YORK JETS

(GP|GS|DNP|IA): 13|2|1|2

Appeared in 13 games and started the last two games of the season. **SEASON HIGHLIGHTS: (12/24 at NE)**...Made first career start at right guard in place of an injured Brian Winters.

2015 NEW YORK JETS

(GP|GS|DNP|IA): 5|0|2|9

Appeared in his first five NFL games, mostly on special teams.

SEASON HIGHLIGHTS: (9/13 vs. CLV)...Saw his first play on offense when he entered the game for an injured C Nick Mangold in the third quarter...Blocked as QB Ryan Fitzpatrick connected with WR Brandon Marshall for a one-yard touchdown on third down.

2014 NEW YORK JETS

(GP|GS|DNP|IA): 0|0|1|15

Spent the entire season on the active roster, but was inactive for 15of-16 games...Recognized by the team's equipment staff and past winners with the club's Bill Hampton Award, given to the rookie who most conducts himself as a professional in the locker room.

FOLLOW DAKOTA

@BullDozier78

O) @bulldozier78

| | | | CAR | EER STAT | ISTICS |
|--------|--------|----|-----|----------|--------|
| Year | Team | GP | GS | Off PT | ST PT |
| 2014 | Jets | 0 | 0 | 0.00 | 0.00 |
| 2015 | Jets | 5 | 0 | 0.36 | 2.31 |
| 2016 | Jets | 13 | 2 | 13.81 | 11.23 |
| 2017 | Jets | 14 | 3 | 23.96 | 12.97 |
| Career | Totals | 32 | 5 | 9.27 | 6.57 |

BEFORE THE NFL

• Appeared in 45 games (44 starts) with 43 starts at left tackle and one start at left guard during his four-year career with the Paladins.

• Started in all 14 games (13 at left tackle, one at left guard) and served as co-captain of Furman's 2013 Southern Conference championship team.

• Played offensive tackle, defensive tackle and defensive end at Brookland-Cayce (SC) HS...Earned all-region, all-area and High School Sports Report all-state honors.

OFF THE FIELD

• Majored in health sciences at Furman...Married his Furman University crush, Haley.





PRO **CAREER**

• Third-year punter who joined the Jets as a seventh-round selection in the 2016 NFL Draft...Punted in all 32 games of his career, registering 169 punts for 7,614 yards and placing 57 kicks inside the 20-yard line...Since entering the league, ranks third in total punts and sixth in punting yardage.

• Last season (2017), set a franchise record in gross punting average (46.6) and net average (40.5)...Tied for third in the NFL with 33 punts downed inside the 20-yard line, the second-highest total in franchise history...Set an NFL overtime record with a 70-yard boot vs. JAX (10/1).

• In his first season (2016), established a Jets rookie record, surpassing former punter Ben Graham's 3,233 punt yards in 2005... Also matched Graham's 2005 rookie record with 75 punts...Selected by the team's equipment staff as the Bill Hampton Award recipient, given annually to the rookie who most conducts himself as a professional in the locker room.

| | | | | | CAR | REE | r s 1 | ΤΑΤ | IST | ICS |
|-------|-----------|----|-----|-------|------|-----|--------------|-----|-----|------|
| Year | Team | GP | No | Yds | Avg | TB | in 20 | Lg | Blk | Net |
| 2016 | Jets | 16 | 75 | 3,236 | 43.1 | 4 | 24 | 59 | 1 | 37.3 |
| 2017 | Jets | 16 | 94 | 4,378 | 46.6 | 4 | 33 | 70 | 0 | 40.5 |
| Caree | er Totals | 32 | 169 | 7,614 | 45.1 | 8 | 57 | 70 | 1 | 39.1 |
| | | | | | | | | | | TIAC |

ADDITIONAL STATISTICS

Special Teams Tackles: 3 (Career): 2 (2017); 1 (2016) Passing: 1att-1cmp-31yds (Career): 1-1-31 (2017)



FOLLOW LACHLAN

@Lach_Edwards49

(O) @ledwards49

SEASON-BY-SEASON REVIEW

2017 NEW YORK JETS

(GP|GS|DNP|IA): 16|0|0|0

Established franchise records in gross punting average [46.6] and net average [40.5], while tying for third in the NFL with 33 punts downed inside the 20-yard line, the second-highest total in franchise history... Finished with 94 punts for 4,378 yards, with four touchbacks...Added two special teams tackles...Registered a punt of at least 50 yards in 12 of 16 games this season...Set an NFL record with a 70-yard punt in overtime vs. JAX (10/1).**SEASON HIGHLIGHTS: (12/24 vs. LAC)**... Placed a career-high five punts inside the 20-yard line and limited the LAC average starting field position after punts to their 15-yard line.

(10/29 vs. ATL)...Generated a career-high with a gross average of 52.4 yards on five punts and a net average of 45.8, the second best mark of his career...Also landed three punts inside the 20, limiting the ATL average starting field position following punts to their own 11-yard line. (10/8 at CLV)...Tied career high in gross punting average (51.3) with six punts for 308 yards, including a 62-yard punt, marking the third straight week with a 60-plus yard punt. (10/1 vs. JAX)... Set career long for second game in a row with 70-yard punt in overtime, the third-longest in the NFL during the 2017 season and the longest in overtime in NFL history. (9/24 vs. MIA)...Established a then career long with a 61-yard punt in the first quarter as part of a day that saw him post a 46.0 net punting average and place three of five punts inside the 20-yard line. (9/10 at BUF)...Recorded six punts for a total of 297 yards, with a long of 58, the second longest punt of his career.

2016 NEW YORK JETS

(GP|GS|DNP|IA): 16|0|0|0

Punted in all 16 games, registering 75 punts for 3,236 yards and placing 24 kicks inside the 20-yard line...Established a Jets rookie record, surpassing former P Ben Graham's 3,233 punt yards in 2005... Also matched Graham's 2005 rookie record with 75 punts last season... Finished his rookie campaign with a 43.1 gross punting average and a net average of 37.3...Recorded at least one punt of 50+ yards in 12 of 16 games. **SEASON HIGHLIGHTS:** (12/11 at SF)...Placed four of his six punts inside the 20-yard line, a single-game best. (11/13 vs. LA)... Recorded a season-high eight punts, including a career-long 59-yard punt. (9/11 vs. CIN)...Made his NFL debut and registered a 44.3 net punt average, the highest of his rookie season.

CAREER TRANSACTIONS

• 04/30/16, NYJ, D7a (235)



LACHLAN EDWARDS

OFF THE FIELD

BEFORE THE NFL

• Played in 30 games at Sam Houston State and recorded 111 punts for 4,836 yards (43.3 avg)...Had 41 punts downed inside the 20-yard line and 30 punts of 50+ yards in his career...Named All-Southland Conference punter and a third-team FCS All-American...Owns school marks for most punts in one season (80), most yards in one season (3,525) and best single game punting average (49.8)...Appeared in all 16 games of his final season at Sam Houston State, recording 80 punts for a total of 1,311 yards, 13 punts inside the 20 and five 50+ yard punts. Majored in kinesiology.

- Played rugby, cricket and ran track.
- First picked up an American football in a park in 2012.
- Involved in the Annual NJ Walk with Us to Cure Lupus 2017.

• Participated in the NFL's 18th annual Hometown Huddle where New York Jets players unveiled an outdoor PLAY 60 multi-purpose game court for 30 children.

• Went to Mornington (Australia) HS and was a first-team All-Australian University selection.

| | | | | 2 | 017 | NEV | N Y | OR | K JETS |
|-------|--------|----|----|-------|------|------|------|----|---------|
| Date | Орр | GP | No | Yds | Avg | TB I | n 20 | Lg | Blk Net |
| 9/10 | at BUF | 1 | 6 | 297 | 49.5 | 0 | 2 | 58 | - 43.7 |
| 9/17 | at OAK | 1 | 3 | 119 | 39.7 | 0 | 2 | 52 | - 35.3 |
| 9/24 | MIA | 1 | 5 | 243 | 48.6 | 0 | 3 | 61 | - 46.0 |
| 10/1 | JAX | 1 | 6 | 262 | 43.7 | 1 | 3 | 70 | - 40.3 |
| 10/8 | at CLV | 1 | 6 | 308 | 51.3 | 1 | 1 | 62 | - 43.3 |
| 10/15 | NE | 1 | 4 | 187 | 46.8 | 0 | 1 | 51 | - 41.8 |
| 10/22 | at MIA | 1 | 7 | 321 | 45.9 | 0 | 2 | 60 | - 41.1 |
| 10/29 | ATL | 1 | 5 | 262 | 52.4 | 1 | 3 | 60 | - 45.8 |
| 11/2 | BUF | 1 | 5 | 208 | 41.6 | 0 | 2 | 56 | - 41.6 |
| 11/12 | at TB | 1 | 7 | 354 | 50.6 | 0 | 2 | 59 | - 43.7 |
| 11/26 | CAR | 1 | 7 | 318 | 45.4 | 0 | 2 | 60 | - 31.9 |
| 12/3 | KC | 1 | 2 | 73 | 36.5 | 0 | 1 | 40 | - 24.5 |
| 12/10 | at DEN | 1 | 8 | 365 | 45.6 | 0 | 0 | 56 | - 37.9 |
| 12/17 | at NO | 1 | 7 | 316 | 45.1 | 0 | 2 | 58 | - 40.0 |
| 12/24 | LAC | 1 | 9 | 421 | 46.8 | 0 | 5 | 50 | - 43.6 |
| 12/31 | at NE | 1 | 7 | 324 | 46.3 | 1 | 2 | 54 | - 40.0 |
| 2017 | Totals | 16 | 94 | 4,378 | 46.6 | 4 | 33 | 70 | 0 40.5 |

| | | | | 2 | 016 | NE\ | N Y | OR | K JI | ETS |
|-------|--------|----|----|-------|------|-----|-------|----|------|------|
| Date | Орр | GP | No | Yds | Avg | TB | In 20 | Lg | Blk | Net |
| 9/11 | CIN | 1 | 3 | 154 | 51.3 | 0 | 1 | 54 | 0 | 44.3 |
| 9/15 | at BUF | 1 | 2 | 82 | 41.0 | 0 | 1 | 47 | 0 | 37.0 |
| 9/25 | at KC | 1 | 2 | 86 | 43.0 | 0 | 1 | 51 | 0 | 28.5 |
| 10/2 | SEA | 1 | 5 | 202 | 40.4 | 0 | 3 | 52 | 0 | 38.8 |
| 10/9 | at PIT | 1 | 6 | 260 | 43.3 | 2 | 0 | 52 | 0 | 28.2 |
| 10/17 | at ARZ | 1 | 7 | 295 | 42.1 | 0 | 1 | 49 | 0 | 41.6 |
| 10/23 | BLT | 1 | 6 | 237 | 39.5 | 0 | 3 | 52 | 0 | 38.0 |
| 10/30 | at CLV | 1 | 6 | 282 | 47.0 | 0 | 3 | 57 | 0 | 42.3 |
| 11/6 | at MIA | 1 | 3 | 121 | 40.3 | 0 | 0 | 44 | 0 | 36.3 |
| 11/13 | LA | 1 | 8 | 342 | 42.8 | 0 | 2 | 59 | 0 | 38.0 |
| 11/27 | NE | 1 | 4 | 178 | 44.5 | 0 | 1 | 50 | 0 | 42.5 |
| 12/5 | IND | 1 | 5 | 230 | 46.0 | 1 | 0 | 56 | 0 | 34.8 |
| 12/11 | at SF | 1 | 6 | 237 | 39.5 | 0 | 4 | 54 | 0 | 37.8 |
| 12/17 | MIA | 1 | 3 | 119 | 39.7 | 0 | 1 | 52 | 1 | 25.5 |
| 12/24 | NE | 1 | 4 | 180 | 45.0 | 0 | 2 | 49 | 0 | 41.0 |
| 1/1 | BUF | 1 | 5 | 231 | 46.2 | 1 | 1 | 53 | 0 | 37.4 |
| 2016 | Totals | 16 | 75 | 3,236 | 43.1 | 4 | 24 | 59 | 1 | 37.3 |





PRO CAREER

 Fourth-year wide receiver who was a sixth-round selection (2014) by the Jets...Has appeared in 29 games (19 starts) after spending the majority of his rookie season as a member of the practice squad... Averages 14.7 yards per reception and has gained 1,172 yards on 80 catches with four touchdowns.

• Last season (2017), was placed on injured reserve (9/1) prior to Week One due to a neck injury suffered in training camp.

• In 2016, posted career numbers in every category after starting 13of-16 games and registering 58 receptions (tied for second on the team) for a team-leading 857 yards and four touchdowns...Notched three receptions of 50+ yards, tied for the fourth most in the NFL... His 857 yards receiving (2016) represent the most in team history by a Jets sixth-round draft pick.

| | | | | CA | REEF | R ST/ | ATIS1 | FICS |
|-------|-----------|----|----|-----|-------|-------|-------|-------------|
| Year | Team | GP | GS | Rec | Yds | Avg | Lg | TD |
| 2014 | Jets | 1 | 0 | 0 | 0 | 0.0 | 0 | 0 |
| 2015 | Jets | 12 | 6 | 22 | 315 | 14.3 | 48 | 0 |
| 2016 | Jets | 16 | 13 | 58 | 857 | 14.8 | 69t | 4 |
| Caree | er Totals | 29 | 19 | 80 | 1,172 | 14.7 | 69t | 4 |

| | | | 1 | 00-1 | /ARI |) GA | MES |
|----------|------------|-----|-----|------|------|------|-----|
| Date | Game | W/L | Rec | Yds | Avg | Lg | TD |
| 11/27/16 | NYJ vs. NE | L | 5 | 109 | 21.8 | 40 | 1 |

OFF THE FIELD

• Nominated for the 2017 Walter Payton Man of the Year Award for his outstanding community service activities off the field, as well as excellence on the field.

• Awarded the 2016 Marty Lyons Community Service Award for his work with Jets' Community Relations program, including PLAY 60 programing, the launch of the team's flag football program with the NYC PAL, the SNY Play Ball Football Clinic, and high school football field grant donations to Whippany Park and Hanover Park.

- Honored as United Way's 2017 Jets Hometown Hero.
- Involved in the Annual NJ Walk with Us to Cure Lupus 2017.
- Took part in the 2015 American Heart Association's PLAY 60 Wrap up with New Jersey middle school students.

• In addition to football, he was a very accomplished high jumper in high school, finishing third in his league with a jump of 6-feet-5 inches.

FOLLOW QUINCY

@QuincyEnunwa

O @quincyenunwa

CAREER TOUCHDOWNS

| Date | Game | Туре | Qtr | Dwn | Yds | Note |
|---------|---------------|------|-----|-----|-----|------------------|
| 09/11/1 | 6 NYJ vs. CIN | Rec | 1 | 1 | 3 | Ryan Fitzpatrick |
| 10/23/1 | 6 NYJ vs. BLT | Rec | 1 | 2 | 69 | Geno Smith |
| 10/30/1 | 6 NYJ at CLV | Rec | 3 | 2 | 24 | Ryan Fitzpatrick |
| 11/27/1 | 6 NYJ vs. NE | Rec | 4 | 2 | 22 | Ryan Fitzpatrick |

SEASON-BY-SEASON REVIEW

2017 NEW YORK JETS

Missed the entire season after being placed on injured reserve (9/1) with an injury suffered during training camp.

2016 NEW YORK JETS

(GP|GS|DNP|IA): 16|13|0|0 Registered career best in every category after starting 13-of-16 contests, playing in all 16 games for the first time in his career... Tied for second on the team with 58 receptions while posting a teamleading 857 yards receiving and four receiving touchdowns...Logged three receptions of 50+ yards, tied for the fourth most in the league... Recorded the first 100-yard receiving game of his career and added two other games with 90+ receiving yards...His 857 receiving yards represent the most in team history by a Jets sixth-round pick... Recognized by the community relations staff as the 2016 Marty Lyons Community Service Award winner. SEASON HIGHLIGHTS: (11/27 vs. NE)...Posted the first 100-yard receiving game of his career when he caught five passes for 109 yards, including a 22-yard touchdown. (10/23 at CLV)...Started the second-half comeback with a thirdquarter opening score after pulling in a 24-yard touchdown pass as part of his four catches for 93 yards. (10/23 vs. BLT)...Hauled in two receptions for 73 yards, including a career-long 69-yard touchdown catch (the longest reception from any Jet this season). (9/15 at BUF)... Had six receptions for 92 yards, joining WRs Eric Decker and Brandon Marshall with 90+ yard receiving - the fifth time in Jets history that three players each posted 90+ receiving yards in a game and only the second time that three wide receivers accomplished the feat. (9/11 vs **CIN)**...Started in season opener and finished with a single-game best seven receptions good for 54 yards...Scored his first career touchdown after bringing in a three-yard pass.



2015 NEW YORK JETS

(GPIGSIDNPIIA): 12161010

Appeared in 12 games (six starts), missing four weeks due to a suspension...Logged 22 receptions for 315 yards, including a long of 48 yards. **SEASON HIGHLIGHTS: (12/27 vs. NE)**...Helped set up the game-winning score with a 48-yard reception on second down during the opening drive of overtime...The reception (his longest of the season) positioned the Jets at the NE 30-yard line where they scored two plays later...Finished the day with two catches for 69 yards.

2014 NEW YORK JETS

(GP|GS|DNP|IA): 1|0|0|0

Spent the first 16 weeks on the practice squad before signing to the active roster prior to the season finale. **SEASON HIGHLIGHTS: (12/28 at MIA)**...Promoted to the active roster prior to the game and made his NFL debut, seeing action on special teams.

CAREER TRANSACTIONS

• 09/01/17, NYJ, IR

- 10/19/15, NYJ, Reserve/Suspended
- 12/27/14, NYJ, Signed from Practice Squad
- 09/03/14, NYJ, Signed, Practice Squad
- 09/01/14, NYJ, Waived
- 05/10/14, NYJ, D6b (209)

BEFORE THE NFL

• Started 34-of-50 games during his four years at Nebraska and totaled 115 receptions for 1,526 yards and 15 touchdowns...As a senior, his 753 receiving yards ranked among the top ten in school history and his 51 receptions are tied for eighth most among the single-season record holders at Nebraska...As a member of the Huskers, he was also known for his outstanding blocking on the outside which helped fuel Nebraska's running game.

• Named a team captain as a senior (2013) and was honored as Nebraska's Offensive MVP...Finished in the top 10 for career receiving yardage and receptions...During his final two seasons with the Huskers, he started in all 27 games and was named the 2014 Gator Bowl MVP as a result of his career-high 129 receiving yards during the game, which he capped off with two touchdown catches.

| | | CAREE | R BESTS |
|-------------------|-----|-----------------|----------|
| Category | No. | Орр | Date |
| Receptions | 7 | vs. CIN | 09/11/16 |
| Receiving Yards | 109 | vs. NE | 11/27/16 |
| Receiving TDs | 1 | 4X, last vs. NE | 11/27/16 |
| Longest Reception | 69t | vs. BLT | 10/23/16 |

| | | | | 2016 | | | KK J | EIS |
|-------|--------|----|----|------|-----|------|------|-----|
| Date | Орр | GP | GS | Rec | Yds | Avg | Lg | TD |
| 9/11 | CIN | 1 | 1 | 7 | 54 | 7.7 | 23 | 1 |
| 9/15 | at BUF | 1 | 0 | 6 | 92 | 15.3 | 34 | 0 |
| 9/25 | at KC | 1 | 1 | 4 | 37 | 9.3 | 18 | 0 |
| 10/2 | SEA | 1 | 1 | 6 | 60 | 10.0 | 15 | 0 |
| 10/9 | at PIT | 1 | 1 | 4 | 51 | 12.8 | 18 | 0 |
| 10/17 | at ARZ | 1 | 1 | 3 | 42 | 14 | 17 | 0 |
| 10/23 | BLT | 1 | 0 | 2 | 73 | 36.5 | 69t | 1 |
| 10/30 | at CLV | 1 | 0 | 4 | 93 | 23.3 | 57 | 1 |
| 11/6 | at MIA | 1 | 1 | 1 | 25 | 25 | 25 | 0 |
| 11/13 | LA | 1 | 1 | 1 | 7 | 7.0 | 7 | 0 |
| 11/27 | NE | 1 | 1 | 5 | 109 | 21.8 | 40 | 1 |
| 12/5 | IND | 1 | 1 | 1 | 10 | 10 | 10 | 0 |
| 12/11 | at SF | 1 | 1 | 3 | 29 | 9.7 | 16 | 0 |
| 12/17 | MIA | 1 | 1 | 5 | 64 | 12.8 | 27 | 0 |
| 12/24 | at NE | 1 | 1 | 1 | 30 | 30 | 30 | 0 |
| 1/1 | BUF | 1 | 1 | 5 | 81 | 16.2 | 51 | 0 |
| 2016 | Totals | 16 | 13 | 58 | 857 | 14.8 | 69t | 4 |

2015 NEW YORK JETS

| | • | | | - | | | | |
|-------|--------|-----|-------|--------|------|------|----|----|
| Date | Орр | GP | GS | Rec | Yds | Avg | Lg | TD |
| 9/13 | CLV | 1 | 0 | - | - | - | - | - |
| 9/21 | at IND | 1 | 0 | 1 | 27 | 27.0 | 27 | 0 |
| 9/27 | PHI | 1 | 0 | 5 | 50 | 10.0 | 26 | 0 |
| 10/4 | at MIA | 1 | 0 | - | - | - | - | - |
| 10/18 | WAS | 1 | 1 | 2 | 17 | 8.5 | 10 | 0 |
| 10/25 | at NE | RES | ERVE/ | SUSPEN | NDED | | | |
| 11/1 | at OAK | RES | ERVE/ | SUSPEN | NDED | | | |
| 11/8 | JAX | RES | ERVE/ | SUSPEN | NDED | | | |
| 11/12 | BUF | RES | ERVE/ | SUSPEN | NDED | | | |
| 11/22 | at HST | 1 | 1 | 2 | 22 | 11.0 | 16 | 0 |
| 11/29 | MIA | 1 | 1 | 2 | 29 | 14.5 | 18 | 0 |
| 12/6 | at NYG | 1 | 1 | 2 | 37 | 18.5 | 28 | 0 |
| 12/13 | TEN | 1 | 0 | 1 | 10 | 10.0 | 10 | 0 |
| 12/19 | at DAL | 1 | 1 | 4 | 49 | 12.3 | 24 | 0 |
| 12/27 | NE | 1 | 1 | 2 | 69 | 34.5 | 48 | 0 |
| 1/3 | at BUF | 1 | 0 | 1 | 5 | 5.0 | 5 | 0 |
| 2015 | Totals | 12 | 6 | 22 | 315 | 14.3 | 48 | 0 |

2016 NEW YORK JETS

QUINCY ENUNWA



HOMETOWN: Far Rockaway, NY » HIGH SCHOOL: Beach Channel (NY) » COLLEGE: Connecticut

PRO CAREER

• Selected by the Jets with the 180th overall pick in the 2018 NFL Draft.

(O) @That_Boi_Dhawk

• 04/28/18, NYJ, D6b (180)

CAREER TRANSACTIONS

FOLLOW FOLORUNSO

BEFORE THE NFL

• While playing four years at Uconn, accumulated 169 total tackles, 13 tackles for loss and seven sacks.

• Last season (2017), played in all 12 games, collecting 45 total tackles (30 solo), 7.5 tackles for loss and four sacks.

• As a junior (2016), started all 12 games at DT...Completed the season with 43 tackles, 2.5 tackles for loss, three sacks, four quarterback hurries and a blocked kick...

• In his sophomore season (2015), named All-American Athletic Conference honorable mention...emerged as a standout on the husky defensive line this year with stars in 11-of-13 games...has now played 24 games over the past two seasons with 14 starts...Had 50 tackles on the season, which was sixth on the team.

• During freshman year (2014), played in all 12 games on defensive line, starting three at DT...Posted 31 tackles with 3.0 tackles for loss.

• Redshirted during the 2013 season.

• In high school had 78 tackles as a senior with ten sacks...Named second-team All-Queens/Long Island by the New York Daily News as a senior...Played in Empire Challenge All-Star Game.

OFF THE FIELD

• Team reached PSAL Bowl Division finals in sophomore year and was 6-3 in junior year...Majored in communication sciences.

<image>

COLLEGE STATISTICS

| Year | Team | GP | GS | TT | S | Α | Sk | Yds | Int | Yds | Lg | TD | PD | FF | FR | Yds | TD |
|-------|-----------|----|----|-----|-----|----|------|------|-----|-----|----|----|----|----|----|-----|----|
| 2014 | UConn | 12 | 3 | 31 | 18 | 13 | 0.0 | 0.0 | 0 | 0 | 0 | 0 | 0 | 0 | 0 | 0 | 0 |
| 2015 | UConn | 13 | 11 | 51 | 33 | 18 | 7.5 | 26.0 | 0 | 0 | 0 | 0 | 0 | 4 | 0 | 0 | 0 |
| 2016 | UConn | 12 | 12 | 43 | 22 | 21 | 2.5 | 23.0 | 0 | 0 | 0 | 0 | 0 | 0 | 0 | 0 | 0 |
| 2017 | UConn | 12 | 12 | 45 | 30 | 15 | 4.0 | 27.0 | 0 | 0 | 0 | 0 | 0 | 0 | 0 | 0 | 0 |
| Colle | ge Totals | 49 | 38 | 170 | 103 | 67 | 14.0 | 76.0 | 0 | 0 | 0 | 0 | 0 | 4 | 0 | 0 | 0 |



HOMETOWN: Mascotte, FL » HIGH SCHOOL: South Lake, FL» COLLEGE: Florida

FOLLOW JONOTTHAN

@JHarrison_72

(O) @jharrison72

PRO CAREER

• Fifth-year offensive lineman who originally signed with IND as an undrafted free agent (2014) before joining the Jets as a free agent (2017)...Has appeared in 53 games, including (24 starts at center and left guard).

• Last season (2017), appeared in nine games (one start) during his first season with the Jets.

| | | | CAR | EER STAT | ISTICS |
|--------|--------|----|-----|----------|--------|
| Year | Team | GP | GS | Off PT | ST PT |
| 2014 | IND | 15 | 10 | 59.94 | 6.41 |
| 2015 | IND | 16 | 9 | 60.89 | 18.87 |
| 2016 | IND | 13 | 4 | 41.31 | 13.11 |
| 2017 | Jets | 9 | 1 | 9.85 | 9.14 |
| Career | Totals | 53 | 24 | 43.70 | 11.89 |

CAREER TRANSACTIONS

• 03/28/17, NYJ, Signed, FA

• 05/12/14, IND, Signed, Undrafted FA

SEASON-BY-SEASON REVIEW

2017 NEW YORK JETS

(GP|GS|DNP|IA): 9|1|0|7

Appeared in nine games (one start) during his first season with the Jets. **SEASON HIGHLIGHTS:**(12/24 vs. LAC)...Made his first start as a Jet, blocking for a rushing offense that totaled 197 yards and a touchdown on 30 carries (6.6 avg). (9/10 at BUF)...Appeared on special teams in his Jets debut.

2016 IND

(GP|GS|DNP|IA): 13|4|0|3

Appeared in 13 games (four starts), including the last three contests at left guard...Blocked for an IND offense that finished in the top 10 in points per game (eighth), total offense (ninth), total touchdowns (ninth), net passing yards (tied for fifth), passing touchdowns (tied for sixth) and passer rating (10th). **SEASON HIGHLIGHTS: (12/18 at MIN)**...Blocked for an offense that tallied 411 yards of total offense and 161 rushing yards (tied for their best mark of the season) in the 28-point victory at MIN.**(11/6 at GB)**...Made first start of the season at left guard in the victory. Saw action in all 16 games (nine starts) at center and blocked for an IND offense that totaled 5,142 yards of net offense and assisted RB Frank Gore in posting the most single-season rushing yards for IND since 2007. **SEASON HIGHLIGHTS: (1/3 vs. TEN)**...Started at center in a Week 17 victory and blocked for an IND offense that amassed 327 yards and two touchdowns.**(11/2 at CAR)**...Started his first game of the season at center and blocked for an IND rushing attack that netted 136 yards.

2014 IND

(GP|GS|DNP|IA): 15|10|0|1

(GPIGSIDNPIIA): 16/9/0/0

In his rookie season, competed in 15 games (10 starts) at center and was part of a unit that assisted the offense in setting a single-season franchise record for net yards (6,506).

POSTSEASON HIGHLIGHTS: (WILD CARD: 1/4 vs. CIN) ... Participated in his first career postseason contest on special teams. SEASON HIGHLIGHTS: (11/30 vs. WAS)...In a Week 13 victory, started at center and provided time for the offense to record 487 net yards (the team's ninth game with 400-plus net yards, which set a franchise singleseason record)...Blocked for Andrew Luck to throw for 370 yards and a new career-high five touchdown passes. (11/23 vs. JAX) ... Started at center and helped pave the way for 175 rushing yards, the team's highest total of the season. (11/3 at NYG)...In Week Nine victory, started at center and blocked for Luck to throw four touchdowns as the offense compiled 443 net yards...Was part of an offensive line that allowed only one sack.(10/19 vs. CIN)...Started at center in a Week Seven win and assisted the IND offense in generating 506 net yards...Blocked for Luck to throw for his franchise-best-tying fifth consecutive 300plus yard passing outing. (10/9 at HST)...In a Week Six victory, started at center and provided time for the offense to register 456 net yards as Luck threw for 370 yards and three touchdowns. (10/5 vs. BLT)... Started for the first time at center in the team's Week Five win...Part of an offensive line that allowed only one sack as the offense generated 432 yards of net offense. (9/7 at DEN)...Made NFL debut, seeing action on special teams.

BEFORE THE NFL

• Appeared in 51 games (39 starts) over four years at Florida, where he was voted a team captain as a senior and was named to the 2013 Rimington Award watch list after starting all 12 games at center... Also earned All-SEC third-team honors as a junior after starting at center in all 13 games.

• At South Lake (FL) HS, was selected to the Orlando Sentinel's All-Central Florida First Team, rated as a four-star offensive guard prospect by Rivals.com and was selected as the team's MVP and Offensive Player of the Year...Participated in the Offense/Defense All-American Bowl and was selected as the Offense/Defense All-American Bowl Offensive Lineman of the Year.



HOMETOWN: Bardonia, NY » HIGH SCHOOL: Don Bosco (NJ) » COLLEGE: Duke

PRO CAREER

• Second-year long snapper who entered the league as an undrafted free agent (2017) with IND, joining the Jets via trade prior to the start of the season. In his rookie year, saw action in all 16 games, snapping for Chandler Catanzaro's 25 field goals and 29 extra points and Lachlan Edwards' 94 punts, helping the punter establish franchise records in both gross (46.6) and net (40.5) punting average...Part of two record long kicks, first an NFL-record 70-yard punt by Edwards in overtime, and a week later, a 57-yard field goal by Catanzaro to set a new franchise best.

SEASON-BY-SEASON REVIEW

2017 NEW YORK JETS

(GP|GS|DNP|IA): 16|0|0|0

After joining the Jets following a trade prior to the start of the regular season, snapped in all 16 games for Chandler Catanzaro's 25 field goals and 29 extra points and Lachlan Edwards' 94 punts, helping the punter establish franchise records in both gross (46.6) and net (40.5) punting average...Part of two record long kicks, first an NFL-record 70-yard punt by Edwards in overtime, and a week later, a 57-yard field goal by Catanzaro to set a new franchise best...Added five special teams tackles and one special teams forced fumbles.**SEASON HIGHLIGHTS: (10/8 at CLV)**...Snapped for Catanzaro's 57-yard field goal before halftime, the longest kick in franchise history...On punt coverage, forced a S Jabrill Peppers fumble. **(10/1 vs. JAX)**...Contributed to two key plays in the Jets victory, a 70-yard Edwards punt, the longest in NFL overtime history, and Catanzaro's 41-yard game-winning field goal. **(9/10 at BUF)**...In his NFL debut, helped Catanzaro convert on a 52-yard field goal and a 48-yard field goal.

FOLLOW THOMAS

@THenny43

BEFORE THE NFL

(O) @thenny43

• Lettered four seasons and started in all 52 games in which he appeared at Duke, totaling 545 career snaps and four tackles...During his four seasons, helped the Blue Devils convert 61-of-80 (.763) field goal attempts and 187-of-188 (.995) extra point tries with a team average of 30.19 points per game...Helped the Blue Devils rank among the ACC's leaders in net punting in three of his four seasons (fourth in both 2013 and 2014; sixth in 2015 while Duke yielded the fewest return yards in two seasons (33 in 2014 & 42 in 2015)...As a senior, started all 13 games as the long snapper on both punts and placement kicks, serving as part of a unit that converted 37-of-38 (.974) extra point tries...Played 119 snaps.

• Three-year letterman at Don Bosco (NJ) Prep and rated the No. 9 long snapper in the nation by Kohl's...Over his three seasons, team went 35-0 with two national championships (2009 & 2011 by USA Today) and three state titles.

OFF THE FIELD

• Graduated Duke with a degree in biology and a master's in management.

• Younger brother, Matt, is the starting center at Temple.

CAREER TRANSACTIONS

08/28/17, NYJ, Trade, IND, Compensation: S Ronald Martin
05/04/17, IND, Signed, Undrafted FA

| | | | | | | | | | | CAREE | R STATIS | TICS |
|--------|--------|----|--------------|-----|-----|------|-----|-----|-------|------------|-----------|--------|
| Year | Team | GP | Kicker | FGM | FGA | Pct | ХРМ | XPA | Pct | Punter | Punts | Blk |
| 2017 | Jets | 16 | C. Catanzaro | 25 | 30 | 83.3 | 29 | 29 | 100.0 | L. Edwards | 94 | 0 |
| Career | Totals | 16 | | 25 | 30 | 83.3 | 29 | 29 | 100.0 | | 94 | 0 |
| | | | | | | | | | | ADDITI | ONAL STAT | ISTICS |

Special Teams Tackles: 5 (Career): 5 (2017) Special Forced Fumbles: 1 (Career): 1 (2017)



PRO CAREER

• Selected by the Jets in the fourth round of the 2018 NFL Draft.

| | | | | COL | LEG | E STA | TIST | IICS |
|----------------|------------|----|----|-----|-------|-------|------|-------------|
| Year | Team | GP | GS | Rec | Yds | Avg | Lg | TD |
| 2014 | Miami (FL) | 3 | 0 | 0 | 0 | 0.0 | 0 | 0 |
| 2015 | Miami (FL) | 13 | 3 | 18 | 237 | 13.2 | 46 | 1 |
| 2016 | Miami (FL) | 13 | 12 | 28 | 334 | 11.9 | 48 | 2 |
| 2017 | Miami (FL) | 11 | 11 | 40 | 477 | 11.9 | 37 | 4 |
| College Totals | | 40 | 26 | 86 | 1,048 | 12.2 | 48 | 7 |

CAREER TRANSACTIONS

• 04/28/17, NYJ, D4(107)

QUOTES TO NOTE

• "He's the next great tight end that the U has produced. Chris has all the tools."-former University of Miami tight end Jeremy Shockey

• "He's a very good run-blocker. He's the best pass-protecting tight end I've ever been around. There are some things that fans don't really see, but coaches do. So he can play a true on-the-line tight end. A lot of tight ends are just glorified receivers, but he can play that and he can play a true fullback position if need be. And he can still split out."-University of Miami Head Coach Mark Richt

FOLLOW CHRIS

Chris_Authentic

(O) @c_herndon23

BEFORE THE NFL

• In four seasons at the University of Miami, appeared in 40 games (26 starts), catching 86 passes for 1,048 yards and seven touchdowns... Increased his production each season on campus.

• In his final season with the Hurricanes (2017), started first 11 games before suffering season-ending injury in regular season finale...Selected to All-ACC second team and was a Mackey Award semifinalist after ranking second on team in receptions (40), receiving yards (477) and receiving touchdowns (four) despite missing final two games of season.

• As a junior (2016), played in all 13 games (12 starts) and caught 28 passes for 334 yards and two touchdowns...Averaged 11.9 yards per reception while both his receptions and receiving yards were fourth most on team.

• Ranked second among Hurricane tight ends with 18 receptions and 237 yards in his sophomore season (2015)...Played in all 13 games, starting three.

• Saw time in three games as a true freshman (2014) but did not record any statistics.

• Ranked as the No. 17 tight end by ESPN and No. 18 by Rivals... Earned third-team all-county receiver honors by the Gwinnett Daily Post...As a senior, hauled in 33 catches for 543 yards with six touchdowns in helping to lead Norcross to Georgia Class 6A State Championship.





PRO CAREER

• Fourth-year linebacker who entered the NFL as an undrafted free agent (2015) with MIA before joining the Jets as a free agent this offseason...Has appeared in 38 games (seven starts), logging 89 tackles, one sack, an interception, four passes defensed and a fumble recovery on defense and 15 tackles on special teams.

• Last season (2017), re-joined the roster in Week Six, spending the next six weeks as a member of the practice squad...Saw action in the final six games, primarily on special teams, posting one tackle.

BEFORE THE NFL

• Spent two season at Marshall, appearing in 28 games with 25 starts and recording 208 tackles, 7.5 sacks, with two interceptions, four passes defensed, two fumble recoveries and one forced fumble... Earned 2014 Conference USA Defensive Player of the Year recognition by league coaches as a senior and selected as the school's Defensive MVP by his coaches after registering a conference-high 123 tackles in a 13-1 season for the Herd.

• Prior to his time at Marshall, spent two years at Georgia Military College, amassing 65 tackles, and five pass breakups in 2012 playing a hybrid safety/linebacker position.

OFF THE FIELD

• Graduated in May 2015 from Marshall with a degree in business management.

CAREER TRANSACTIONS

- 03/30/18, NYJ, Signed, FA
- 11/22/17, MIA, Signed from Practice Squad
- 10/09/17, MIA, Signed, Practice Squad
- 09/02/17, MIA, Waived
- 05/08/15, MIA, Signed, Undrafted FA

FOLLOW NEVILLE

@Neville_Hewitt

(O) @neville_hewitt

SEASON-BY-SEASON REVIEW

2017 MIA

(GP|GS|DNP|IA): 6|0|0|0

Re-joined the roster in Week Six, spending the next six weeks as a member of the practice squad...Saw action in the final six games, primarily on special teams, posting one tackle.

2016 MIA

(GP|GS|DNP|IA): 16|5|0|0

Registered a single-season best 57 tackles, while posting the first sack and fumble recovery of his career...Saw action in all 16 games for the second consecutive season, starting a career best five...Matched his season high with seven special teams tackles.

POSTSEASON HIGHLIGHTS: (WILD CARD: 1/8 at PIT)...Made his postseason debut as he registered five tackles.

SEASON HIGHLIGHTS: (12/24 at BUF)...Established his single-game career high with nine tackles, six of which were solo. **(12/17 at NYJ)**... Recorded the first sack of his career, bringing down Bryce Petty. **(12/4 at BLT)**...Logged the first fumble recovery of his career, recovering a TE Dennis Pitta fumble after it was forced by CB Byron Maxwell.

2015 MIA

(GP|GS|DNP|IA): 16|2|0|0

Appeared in all 16 games (two starts) as an undrafted rookie...Posted 32 tackles, one interception and three passes defensed...Added seven tackles on special teams.**SEASON HIGHLIGHTS: (1/3 vs. NE)**...Matched his season high with six tackles while also recording a pass defensed. **(11/22 vs. DAL)**...Started for the first time in his career and recorded the first interception of his career, picking off Tony Romo on a pass intended for RB Robert Turbin. **(11/15 at PHI)**...Registered a season-high six tackles, all of which were solo.

| | | | | | | | | | | | | | C | AREE | R ST | ATIS | FICS |
|-------|----------|----|----|----|----|----|-----|-----|-----|-----|----|----|----|-------|------|--------|-------------|
| Year | Team | GP | GS | TT | S | Α | Sk | Yds | Int | Yds | Lg | TD | PD | FF | FR | Yds | TD |
| 2015 | MIA | 16 | 2 | 32 | 22 | 10 | 0.0 | 0.0 | 1 | 0 | 0 | 0 | 3 | 0 | 0 | 0 | 0 |
| 2016 | MIA | 16 | 5 | 57 | 35 | 22 | 1.0 | 9.0 | 0 | 0 | 0 | 0 | 1 | 0 | 1 | 0 | 0 |
| 2017 | MIA | 6 | 0 | 0 | 0 | 0 | 0.0 | 0.0 | 0 | 0 | 0 | 0 | 0 | 0 | 0 | 0 | 0 |
| Caree | r Totals | 38 | 7 | 89 | 57 | 32 | 1.0 | 9.0 | 1 | 0 | 0 | 0 | 4 | 0 | 1 | 0 | 0 |
| | | | | | | | | | | | | | | ודוחח | | CTATIC | TICS |

Special Teams Tackles: 15 (Career); 1 (2017), 7 (2016), 7 (2015)

NEWYORKJETS.com • @NYJETS • @NYJETSPR >>>> 2018 NEW YORK JETS MEDIA GUIDE



NEVILLE HEWITT

2017 MIAMI DOLPHINS

| Date | Орр | GP | GS | TT | S | Α | Sk | Yds | Int | Yds | Lg | TD | PD | FF | FR | Yds | TD |
|-------|--------|-----|----------|------|---|---|-----|-----|-----|-----|----|----|----|----|----|-----|----|
| 9/17 | at LAC | NOT | WITH TE | EAM | | | | | | | | | | | | | |
| 9/24 | at NYJ | NOT | WITH TE | EAM | | | | | | | | | | | | | |
| 10/1 | NO | NOT | WITH TE | EAM | | | | | | | | | | | | | |
| 10/8 | TEN | NOT | WITH TE | EAM | | | | | | | | | | | | | |
| 10/15 | at ATL | PRA | CTICE SO | QUAD | | | | | | | | | | | | | |
| 10/22 | NYJ | | CTICE SO | | | | | | | | | | | | | | |
| 10/26 | at BLT | | CTICE SO | | | | | | | | | | | | | | |
| 11/5 | OAK | PRA | CTICE SO | DAU | | | | | | | | | | | | | |
| 11/13 | at CAR | PRA | CTICE SO | DAU | | | | | | | | | | | | | |
| 11/19 | ТВ | PRA | CTICE SO | DAU | | | | | | | | | | | | | |
| 11/26 | at NE | 1 | 0 | - | - | - | - | - | - | - | - | - | - | - | - | - | - |
| 12/3 | DEN | 1 | 0 | - | - | - | - | - | - | - | - | - | - | - | - | - | - |
| 12/11 | NE | 1 | 0 | - | - | - | - | - | - | - | - | - | - | - | - | - | - |
| 12/17 | at BUF | 1 | 0 | - | - | - | - | - | - | - | - | - | - | - | - | - | - |
| 12/24 | at KC | 1 | 0 | - | - | - | - | - | - | - | - | - | - | - | - | - | - |
| 12/31 | BUF | 1 | 0 | - | - | - | - | - | - | - | - | - | - | - | - | - | - |
| 2017 | Totals | 6 | 0 | 0 | 0 | 0 | 0.0 | 0.0 | 0 | 0 | 0 | 0 | 0 | 0 | 0 | 0 | 0 |

2016 MIAMI DOLPHINS

| Date | Орр | GP | GS | TT | S | Α | Sk | Yds | Int | Yds | Lg | TD | PD | FF | FR | Yds | TD |
|--------|----------------|----|----|----|----|----|-----|-----|-----|-----|----|----|----|----|----|-----|----|
| 9/11 | at SEA | 1 | 0 | - | - | - | - | - | - | - | - | - | - | - | - | - | - |
| 9/18 | at NE | 1 | 0 | 1 | 1 | 0 | - | - | - | - | - | - | - | - | - | - | - |
| 9/25 | CLV | 1 | 0 | 6 | 5 | 1 | - | - | - | - | - | - | - | - | - | - | - |
| 9/29 | at CIN | 1 | 1 | 4 | 3 | 1 | - | - | - | - | - | - | - | - | - | - | - |
| 10/9 | TEN | 1 | 1 | 3 | 0 | 3 | - | - | - | - | - | - | - | - | - | - | - |
| 10/16 | PIT | 1 | 0 | 3 | 1 | 2 | - | - | - | - | - | - | - | - | - | - | - |
| 10/23 | BUF | 1 | 0 | 3 | 3 | 0 | - | - | - | - | - | - | - | - | - | - | - |
| 11/6 | NYJ | 1 | 0 | - | - | - | - | - | - | - | - | - | - | - | - | - | - |
| 11/13 | at SD | 1 | 1 | 4 | 2 | 2 | - | - | - | - | - | - | - | - | - | - | - |
| 11/20 | at LAR | 1 | 1 | 4 | 4 | 0 | - | - | - | - | - | - | - | - | - | - | - |
| 11/27 | SF | 1 | 0 | 6 | 2 | 4 | - | - | - | - | - | - | - | - | - | - | - |
| 12/4 | at BLT | 1 | 0 | 3 | 2 | 1 | - | - | - | - | - | - | - | - | 1 | 0 | 0 |
| 12/11 | ARZ | 1 | 0 | 3 | 1 | 2 | - | - | - | - | - | - | 1 | - | - | - | - |
| 12/17 | at NYJ | 1 | 0 | 4 | 3 | 1 | 1.0 | 9.0 | - | - | - | - | - | - | - | - | - |
| 12/24 | at BUF | 1 | 1 | 9 | 6 | 3 | - | - | - | - | - | - | - | - | - | - | - |
| 1/1 | NE | 1 | 0 | 4 | 2 | 2 | - | - | - | - | - | - | - | - | - | - | - |
| 2016 | Totals | 16 | 5 | 57 | 35 | 22 | 1.0 | 9.0 | 0 | 0 | 0 | 0 | 1 | 0 | 1 | 0 | 0 |
| POST | TSEASON | | | | | | | | | | | | | | | | |
| Date | Орр | GP | GS | TT | S | Α | Sk | Yds | Int | Yds | Lg | TD | PD | FF | FR | Yds | TD |
| 1/8 | at PIT | 1 | 0 | 5 | 3 | 2 | - | - | - | - | - | - | - | - | - | - | - |
| Totals | 5 | 1 | 0 | 5 | 3 | 2 | 0.0 | 0.0 | 0 | 0 | 0 | 0 | 0 | 0 | 0 | 0 | 0 |

CAREER FUMBLES

| Date | Орр | Qtr | Dwn | Last LOS | Fumbled | | Forced | Recovered | Yds |
|----------|------------|-----|-----|----------|-----------|-------------|------------------|-----------|---------|
| 12/04/16 | MIA at BLT | 4 | 2 | BLT 26 | TE Dennis | Pitta | CB Byron Maxwell | Hewitt | 0 |
| | | | | | | | | CAREE | R SACKS |
| Date | Орр | | Qtr | Dwn | Last LOS | Quarterbac | k Sha | red With | Yds |
| 12/17/16 | MIA vs. N | ۲J | 3 | 1 | MIA 46 | Bryce Petty | - | | 9 |

NEVILLE HEWITT



2015 MIAMI DOLPHINS

| Date | Орр | GP | GS | TT | S | Α | Sk | Yds | Int | Yds | Lg | TD | PD | FF | FR | Yds | TD |
|-------|--------|----|----|----|----|----|-----|-----|-----|-----|----|----|----|----|----|-----|----|
| 9/13 | at WAS | 1 | 0 | - | - | - | - | - | - | - | - | - | - | - | - | - | - |
| 9/20 | at JAX | 1 | 0 | - | - | - | - | - | - | - | - | - | - | - | - | - | - |
| 9/27 | BUF | 1 | 0 | - | - | - | - | - | - | - | - | - | - | - | - | - | - |
| 10/4 | NYJ | 1 | 0 | - | - | - | - | - | - | - | - | - | - | - | - | - | - |
| 10/18 | at TEN | 1 | 0 | 2 | 1 | 1 | - | - | - | - | - | - | - | - | - | - | - |
| 10/25 | HST | 1 | 0 | 2 | 2 | 0 | - | - | - | - | - | - | - | - | - | - | - |
| 10/29 | at NE | 1 | 0 | - | - | - | - | - | - | - | - | - | - | - | - | - | - |
| 11/8 | at BUF | 1 | 0 | - | - | - | - | - | - | - | - | - | - | - | - | - | - |
| 11/15 | at PHI | 1 | 0 | 6 | 6 | 0 | - | - | - | - | - | - | - | - | - | - | - |
| 11/22 | DAL | 1 | 1 | 4 | 2 | 2 | - | - | 1 | 0 | 0 | 0 | 1 | - | - | - | - |
| 11/29 | at NYJ | 1 | 0 | 4 | 2 | 2 | - | - | - | - | - | - | - | - | - | - | - |
| 12/6 | BLT | 1 | 0 | 2 | 1 | 1 | - | - | - | - | - | - | - | - | - | - | - |
| 12/14 | NYG | 1 | 0 | - | - | - | - | - | - | - | - | - | - | - | - | - | - |
| 12/20 | at SD | 1 | 0 | 3 | 2 | 1 | - | - | - | - | - | - | - | - | - | - | - |
| 12/27 | IND | 1 | 0 | 3 | 2 | 1 | - | - | - | - | - | - | 1 | - | - | - | - |
| 1/3 | NE | 1 | 1 | 6 | 4 | 2 | - | - | - | - | - | - | 1 | - | - | - | - |
| 2015 | Totals | 16 | 2 | 32 | 22 | 10 | 0.0 | 0.0 | 1 | 0 | 0 | 0 | 3 | 0 | 0 | 0 | 0 |

CAREER INTERCEPTIONS

| Date | Орр | Qtr | Dwn | Last LOS | Quarterback | Target | Yds |
|----------|-------------|-----|-----|----------|-------------|------------------|-----|
| 11/22/15 | MIA vs. DAL | 3 | 2 | MIA 45 | Tony Romo | RB Robert Turbin | 0 |



NEWYORKJETS.com • @NYJETS • @NYJETSPR >>>> 2018 NEW YORK JETS MEDIA GUIDE



HOMETOWN: New Brunswick, NJ » HIGH SCHOOL: Rancocas Valley (NJ) » COLLEGE: Villanova

PRO CAREER

• Eighth-year offensive lineman who was originally drafted in the second round by IND (2011), where he appeared in four games over two seasons...Joined the Jets after being claimed (2013) and has appeared in 34 games (13 starts) in five seasons with the Jets.

• Made the first 13 starts of his career (2016), and was one of just two offensive lineman to appear in all 16 games after beginning the season at right tackle and switching to left tackle for the final eight games...Helped RB Bilal Powell to his second-best rushing total (722 yards) and best rushing average (5.5 yards-per-carry, which ranked second in the NFL), and paved the way for RB Matt Forté's seven rushing touchdowns (the third-highest total in his career).

| | | | CAF | REER STAT | STICS |
|--------|--------|----|-----|-----------|-------|
| Year | Team | GP | GS | Off PT | ST PT |
| 2011 | IND | 4 | 0 | 3.66 | 7.65 |
| 2012 | IND | 0 | 0 | 0.00 | 0.00 |
| 2013 | Jets | 0 | 0 | 0.00 | 0.00 |
| 2014 | Jets | 3 | 0 | 0.55 | 0.00 |
| 2015 | Jets | 0 | 0 | 0.00 | 0.00 |
| 2016 | Jets | 16 | 13 | 83.20 | 12.80 |
| 2017 | Jets | 11 | 0 | 5.41 | 8.93 |
| Career | Totals | 34 | 13 | 12.91 | 4.11 |

CAREER TRANSACTIONS

- 08/15/18, NYJ, IR
- 04/05/18, NYJ, Re-Signed, UFA
- 03/24/17, NYJ, Re-Signed, UFA
- 04/14/16, NYJ, Re-Signed, UFA
- 04/02/15, NYJ, Re-Signed, UFA
- 09/01/13, NYJ, Claimed off Waivers (IND)
- 08/31/13, IND, Waived
- 08/03/12, IND, IR
- 10/05/11, IND, IR
- 04/29/11, IND, D2 (49)

BEFORE THE NFL

At Villanova, started all 53 career games at left tackle, posting a 40-13 record...One of four players in school history to earn All-America honors in multiple seasons and one of two to earn all-conference honors three times after he was named first-team All-CAA three straight years...As a senior, was a first-team All-America selection by The NFL Draft Report, Walter Camp and Sports Network. TheBiggerBen @

SEASON-BY-SEASON REVIEW

2017 NEW YORK JETS

Appeared in 11 games in a reserve role.

2016 NEW YORK JETS

(GP|GS|DNP|IA): 11|0|0|5

FOLLOW BEN

(GP|GS|DNP|IA): 16|13|0|0

Was one of just two offensive linemen to appear in all 16 games...Made the first 13 starts of his career, beginning the season at right tackle before switching to left tackle for the final eight games...Helped lead RB Bilal Powell to career-bests in rushing (722 yards) and rushing average (5.5 yards-per-carry, which ranked second in the NFL), and paved the way for RB Matt Forte's seven rushing touchdowns (the third-highest total in his career). SEASON HIGHLIGHTS: (1/1 vs. BUF)...Helped pave the way for Powell's 122 yards rushing and 5.5 yards-per-carry average in a 20-point win. (12/11 vs. SF)...Started on the offensive line in which Powell rushed for 145 yards and two touchdowns, including the game winning touchdown in overtime. (11/13 vs. LA)...Replaced LT Ryan Clady at left tackle for the remainder of the season. (10/30 at CLV)...Rotated at right tackle with RT Breno Giacomini on an offensive line that powered 171 rushing yards and three rushing touchdowns. (9/15 at BUF)...Rotated with OL Brent Qvale throughout the game on an offensive line that helped Forté rush for three touchdowns. (9/11 vs. **CIN)**...Made first career start at right tackle, as he rotated with Qvale throughout the game...Blocked for rushing offense that produced 152 yards and allowed only one sack to a defense that ranked 10th in sacks in 2015.

2015 NEW YORK JETS

(GP|GS|DNP|IA): 0|0|1|15

Inactive for the first 16 weeks before being activated for the season finale but did not play.

2014 NEW YORK JETS

(GP|GS|DNP|IA): 3|0|0|13

Appeared in three games in a reserve role.

2013 NEW YORK JETS

(GP|GS|DNP|IA): 0|0|0|16

Inactive for all 16 games after being claimed from IND (9/1).

2012 IND

Missed the entire season after being placed on injured reserve during training camp (8/3).

2011 IND

(GP|GS|DNP|IA): 4|0|0|0

(GPIGSIDNPIIA): 0101010

Appeared in four games before being placed on injured reserve (10/5). **SEASON HIGHLIGHTS: (10/3 at TB)**...Saw action at left tackle before leaving the game with a knee injury. **(9/11 at HST)**...Made NFL debut, seeing action on special teams.





PRO CAREER

• Third-year linebacker who joined the Jets after his selection in the third round of the 2016 NFL Draft...Has appeared in 30 games (26 starts), posting 108 tackles, 5.5 sacks, two fumble recoveries and two forced fumbles.

• Last season (2017), appeared in 16 games (15 starts) and posting career highs in tackles (60), sacks (3.0) and fumble recoveries (two), adding two passes defensed and a forced fumble...Recognized as the AFC Defensive Player of the Week for his efforts in the Week Nine victory vs. BUF (11/2).

| | | CAREE | R BESTS |
|----------|-----|---------|----------|
| Category | No. | Орр | Date |
| Tackles | 8 | vs. LAC | 12/24/17 |
| Sacks | 2.0 | vs. BUF | 11/02/17 |

OFF THE FIELD

 Majored in risk management and insurance at the University of Georgia.

• Participated in the NFL's 18th annual Hometown Huddle, where New York Jets players unveiled an outdoor PLAY 60 multi-purpose game court for 30 children.

• Involved in the Eat Right, Move More PLAY 60 Program, where he presented an elementary school with a \$5,000 grant for being a runner up in the program.

- Gave \$5,000 to his high school's athletic program.
- Taught at his middle school, Creekside Intermediate School.
- Hosts youth camps in hometown.

CAREER TRANSACTIONS

• 04/29/16, NYJ, D3 (83)

FOLLOW JORDAN

@JordanOLB

(O) @jordan59jenkins

SEASON-BY-SEASON REVIEW

2017 NEW YORK JETS

(GP|GS|DNP|IA): 16|15|0|0

Saw action in all 16 games, posting career highs in tackles (60), sacks (3.0), tackles for loss (nine), quarterback hits (18) and fumbles recovered (two)...Added two passes defensed and a forced fumble... Contributor on special teams with six tackles, the sixth-most and second-most among starters. SEASON HIGHLIGHTS: (12/24 vs. LAC)... Logged a career-high eight tackles while adding a pass defensed. (12/17 at NO)...Tallied three tackles and recovered a fumble forced by S Jamal Adams. (12/3 vs. KC)...Posted three tackles (including two for loss), a sack, a special teams tackle and led all linebackers with four quarterback hits in the victory. (11/26 vs. CAR)...Tallied a then career-high seven tackles, including one for loss. (11/2 vs. BUF) ... Recognized as AFC Defensive Player of the Week after his first multisack game...Victimized Tyrod Taylor on both sacks, the first on the first BUF offensive play and the second in the fourth quarter, forcing the first fumble of his career on the play. (10/29 vs. ATL)...Recovered aborted snap to set the Jets offense up in ATL territory.

2016 NEW YORK JETS

(GP|GS|DNP|IA): 14|11|0|2

Played in 14 games (11 starts) after missing the first two games due to injury...Registered 48 tackles, three passes defensed, a forced fumble, a fumble recovery and 2.5 sacks. **SEASON HIGHLIGHTS: (1/1 vs. BUF)**...Strip-sacked E.J. Manuel and recovered the fumble on the BUF 14-yard line in the third quarter, leading to a Jets touchdown three plays later...Both the forced fumble and fumble recovery were the first of his career. **(12/17 vs. MIA)**...Recorded his first full sack when he brought down Matt Moore on third down to force a punt. **(12/11 at SF)**...Registered his first-career half-sack when he and DL Leonard Williams brought down Colin Kaepernick for an eight-yard loss. **(9/25 at KC)**...Earned the start in his NFL debut and registered six tackles (including 1.0 for loss).

| | | | | | | | | | | | | | C | AREE | R ST | ATIS | FICS |
|-------|----------|----|----|-----|----|----|-----|------|-----|-----|----|----|----|------|------|------|-------------|
| Year | Team | GP | GS | TT | S | Α | Sk | Yds | Int | Yds | Lg | TD | PD | FF | FR | Yds | TD |
| 2016 | Jets | 14 | 11 | 48 | 35 | 13 | 2.5 | 15.0 | 0 | 0 | 0 | 0 | 3 | 1 | 1 | 1 | 0 |
| 2017 | Jets | 16 | 15 | 60 | 34 | 26 | 3.0 | 16.0 | 0 | 0 | 0 | 0 | 2 | 1 | 2 | 0 | 0 |
| Caree | r Totals | 30 | 26 | 108 | 69 | 39 | 5.5 | 31.0 | 0 | 0 | 0 | 0 | 5 | 2 | 3 | 1 | 0 |

ADDITIONAL STATISTICS

Special Teams Tackles: 8 (Career); 7 (2017), 1 (2016)

112

JORDAN JENKINS



BEFORE THE NFL

2017 NEW YORK JETS

• Started 42-of-52 games for Georgia...Totaled 205 tackles (108 solo and 40.0 for a loss of a combined 195 yards)...Recorded 19.0 sacks for 127 yards along with forcing six fumbles and logging five passes defensed...Named Georgia's Newcomer of the Year, Most Improved Player of the Year, Defensive MVP and All-SEC second and third team. • Started in 10-of-12 games during his final season...Recorded 59 total tackles (28 solo, 10.5 for loss), 4.0 sacks and two forced fumbles... Named the team's Defensive MVP.

• Named to the Class AAAA All-State Team at Harris County (GA) HS...Participated in the Under Armour All-America game.

| | | | | | | | | | | | | | LV | | | | |
|-------|--------|----|----|----|----|----|-----|------|-----|-----|----|----|----|----|----|-----|----|
| Date | Орр | GP | GS | TT | S | Α | Sk | Yds | Int | Yds | Lg | TD | PD | FF | FR | Yds | TD |
| 9/10 | at BUF | 1 | 0 | 3 | 2 | 1 | - | - | - | - | - | - | - | - | - | - | - |
| 9/17 | at OAK | 1 | 1 | 6 | 3 | 3 | - | - | - | - | - | - | - | - | - | - | - |
| 9/24 | MIA | 1 | 1 | 1 | 0 | 1 | - | - | - | - | - | - | - | - | - | - | - |
| 10/1 | JAX | 1 | 1 | 3 | 1 | 2 | - | - | - | - | - | - | - | - | - | - | - |
| 10/8 | at CLV | 1 | 1 | 2 | 2 | 0 | - | - | - | - | - | - | - | - | - | - | - |
| 10/15 | NE | 1 | 1 | 3 | 1 | 2 | - | - | - | - | - | - | - | - | - | - | - |
| 10/22 | at MIA | 1 | 1 | 3 | 2 | 1 | - | - | - | - | - | - | - | - | - | - | - |
| 10/29 | ATL | 1 | 1 | 1 | 1 | 0 | - | - | - | - | - | - | - | - | 1 | 0 | 0 |
| 11/2 | BUF | 1 | 1 | 3 | 2 | 1 | 2.0 | 15.0 | - | - | - | - | - | 1 | - | - | - |
| 11/12 | at TB | 1 | 1 | 5 | 2 | 3 | - | - | - | - | - | - | - | - | - | - | - |
| 11/26 | CAR | 1 | 1 | 7 | 4 | 3 | - | - | - | - | - | - | - | - | - | - | - |
| 12/3 | KC | 1 | 1 | 3 | 1 | 2 | 1.0 | 1.0 | - | - | - | - | - | - | - | - | - |
| 12/10 | at DEN | 1 | 1 | 4 | 4 | 0 | - | - | - | - | - | - | - | - | - | - | - |
| 12/17 | at NO | 1 | 1 | 3 | 1 | 2 | - | - | - | - | - | - | - | - | 1 | 0 | 0 |
| 12/24 | LAC | 1 | 1 | 8 | 4 | 4 | - | - | - | - | - | - | 1 | - | - | - | - |
| 12/31 | at NE | 1 | 1 | 5 | 4 | 1 | - | - | - | - | - | - | 1 | - | - | - | - |
| 2017 | Totals | 16 | 15 | 60 | 34 | 26 | 3.0 | 16.0 | 0 | 0 | 0 | 0 | 2 | 1 | 2 | 0 | 0 |

CAREER FUMBLES

| Date | Орр | Qtr | Dwn | Last LOS | Fumbled | Forced | Recovered | Yds |
|----------|-------------|-----|-----|----------|-----------------|---------------|------------------|-----|
| 01/01/17 | NYJ vs. BUF | 3 | 3 | BUF 26 | E.J. Manuel** | Jenkins | Jenkins | 0 |
| 10/29/17 | NYJ vs. ATL | 1 | 1 | ATL 34 | Matt Ryan | Aborted | Jenkins | 0 |
| 11/02/17 | NYJ vs. BUF | 4 | 3 | BUF 20 | Tyrod Taylor** | Jenkins | LB Demario Davis | 12 |
| 12/17/17 | NYJ at NO | 3 | 2 | NYJ 13 | Brandon Coleman | S Jamal Adams | Jenkins | 0 |

**Caused on a sack

CAREER SACKS

| Date | Орр | Qtr | Dwn | Last LOS | Quarterback | Shared With | Yds |
|--------------|-------------|-----|-----|----------|------------------|---------------------|-----|
| 12/11/16 | NYJ at SF | 2 | 1 | NYJ 46 | Colin Kaepernick | DL Leonard Williams | 8 |
| 12/17/16 | NYJ vs. MIA | 3 | 3 | MIA 14 | Matt Moore | - | 0 |
| 01/01/17 | NYJ vs. BUF | 3 | 3 | BUF 26 | E.J. Manuel** | - | 11 |
| 11/02/17 | NYJ vs. BUF | 1 | 1 | BUF 4 | Tyrod Taylor | - | 3 |
| 11/02/17 | NYJ vs. BUF | 4 | 3 | BUF 20 | Tyrod Taylor** | - | 12 |
| 12/03/17 | NYJ vs. KC | 2 | 3 | NYJ 18 | Alex Smith | - | 1 |
| **Forced Fur | mble | | | | | | |

JORDAN JENKINS



| | | | | | | | | | | | | | 201 | 16 NE | WYC | JRK J | ETS |
|-------|--------|-----|-------|----|----|----|-----|------|-----|-----|----|----|-----|-------|-----|-------|-----|
| Date | Орр | GP | GS | TT | S | Α | Sk | Yds | Int | Yds | Lg | TD | PD | FF | FR | Yds | TD |
| 9/11 | CIN | INA | CTIVE | | | | | | | | | | | | | | |
| 9/15 | at BUF | INA | CTIVE | | | | | | | | | | | | | | |
| 9/25 | at KC | 1 | 1 | 6 | 4 | 2 | - | - | - | - | - | - | - | - | - | - | - |
| 10/2 | SEA | 1 | 1 | 1 | 1 | 0 | - | - | - | - | - | - | - | - | - | - | - |
| 10/9 | at PIT | 1 | 0 | 2 | 1 | 1 | - | - | - | - | - | - | - | - | - | - | - |
| 10/17 | at ARZ | 1 | 1 | 6 | 5 | 1 | - | - | - | - | - | - | - | - | - | - | - |
| 10/23 | BLT | 1 | 0 | - | - | - | - | - | - | - | - | - | - | - | - | - | - |
| 10/30 | at CLV | 1 | 1 | 1 | 1 | 0 | - | - | - | - | - | - | 1 | - | - | - | - |
| 11/6 | at MIA | 1 | 1 | 4 | 2 | 2 | - | - | - | - | - | - | 1 | - | - | - | - |
| 11/13 | LA | 1 | 1 | 2 | 1 | 1 | - | - | - | - | - | - | - | - | - | - | - |
| 11/27 | NE | 1 | 0 | 4 | 3 | 1 | - | - | - | - | - | - | - | - | - | - | - |
| 12/5 | IND | 1 | 1 | 5 | 3 | 2 | - | - | - | - | - | - | 1 | - | - | - | - |
| 12/11 | at SF | 1 | 1 | 4 | 3 | 1 | 0.5 | 4.0 | - | - | - | - | - | - | - | - | - |
| 12/17 | MIA | 1 | 1 | 4 | 4 | 0 | 1.0 | 0.0 | - | - | - | - | - | - | - | - | - |
| 12/24 | at NE | 1 | 1 | 6 | 4 | 2 | - | - | - | - | - | - | - | - | - | - | - |
| 1/1 | BUF | 1 | 1 | 3 | 3 | 0 | 1.0 | 11.0 | - | - | - | - | - | 1 | 1 | 1 | 0 |
| 2016 | Totals | 14 | 11 | 48 | 35 | 13 | 2.5 | 15.0 | 0 | 0 | 0 | 0 | 3 | 1 | 1 | 1 | 0 |



NEWYORKJETS.com • @NYJETS • @NYJETSPR >>>> 2018 NEW YORK JETS MEDIA GUIDE



PRO CAREER

• Seventh-year cornerback who joined the Jets this offseason as an unrestricted free agent from LAR...Designated by LAR as their franchise player each of the last two seasons after entering the league as a third-round selection by SL in the 2012 NFL Draft.

• Recorded multiple interceptions in five of his six seasons and ranks tied for ninth (sixth among cornerbacks) in the league with 18 interceptions since entering the league in 2012, with his teams posting a 14-3 record in games where he records an interception...His three interception returns for touchdowns are tied for the fifth most in the league since 2014.

• Last season (2017), saw action in all 16 games (15 starts) for the first time since 2013...Registered career highs in tackles (70) and passes defensed (14) while also recording two interceptions, one returned for a touchdown, a forced fumble and a fumble recovery.

• During the 2015 season, posted a single-season best seven interceptions, second most among cornerbacks that season... Returned the picks for 136 total yards (second highest total in the league), including a 58-yard touchdown return, the longest of his career.

| | | CARE | ER BESTS |
|--------------------|-----|---------------------|----------|
| Category | No. | Орр | Date |
| Tackles | 10 | at SF | 01/03/15 |
| Interceptions | 2 | vs. OAK | 11/30/14 |
| Interception Yards | 65 | vs. OAK | 11/30/14 |
| Passes Defensed | 6 | at ARZ | 10/02/16 |
| Forced Fumbles | 1 | twice, last vs. IND | 09/10/17 |
| Fumble Recoveries | 1 | 3X, last vs. IND | 09/10/17 |
| Longest INT Return | 58t | vs. DET | 12/13/15 |

FOLLOW TRUMAINE

@Trujohnson2

(O) @truj2

CAREER TOUCHDOWNS

(GP|GS|DNP|IA): 16|15|0|0

| Date | Game | Туре | Qtr | Dwn | Yds | Note |
|----------|-------------|------|-----|-----|-----|--------------|
| 11/30/14 | SL vs. OAK | Ret | 4 | 3 | 43 | Interception |
| 12/13/15 | SL vs. DET | Ret | 2 | 1 | 58 | Interception |
| 09/10/17 | LAR vs. IND | Ret | 1 | 3 | 39 | Interception |

SEASON-BY-SEASON REVIEW

2017 LAR

Saw action in all 16 games (with a career high 15 starts) for the first time since 2013...Registered career highs in tackles (70) and passes defensed (14) while also recording two interceptions, one returned for a touchdown, a forced fumble and a fumble recovery...Part of a secondary that limited opposing quarterbacks to a 58.4 completion percentage, the fourth lowest in the league, and a 78.4 quarterback rating, the fifth lowest in the league.

POSTSEASON HIGHLIGHTS:[WILD CARD: 1/6 vs. ATL]...Made his postseason debut, collecting three tackles. **SEASON HIGHLIGHTS:** (12/17 at SEA]...Registered a season high three passes defensed. (11/5 at NYG)...Picked off Eli Manning with under 3:00 to play in the first half, helping set up a field goal drive that capped a 20-3 second quarter run. (9/10 vs. IND)...In the kickoff weekend victory, earned NFC Defensive Player of the Week honors after registering an interception, which he returned 39 yards for a touchdown, a forced fumble and a fumble recovery...Picked off Scott Tolzien on the opening IND possession, returning the ball 39 yards for a touchdown and a 10-0 lead less than four minutes into the game...Later forced a fumble on WR T.Y. Hilton, recovering the ball to halt the final IND possession of the first half.

| | | | | | | | | | | | | | C | AREE | R ST | ATIS' | TICS |
|-------|-----------|----|----|-----|-----|----|-----|-----|-----|-----|-----|----|----|------|------|-------|------|
| Year | Team | GP | GS | TT | S | Α | Sk | Yds | Int | Yds | Lg | TD | PD | FF | FR | Yds | TD |
| 2012 | SL | 16 | 3 | 35 | 30 | 5 | 0.0 | 0.0 | 2 | 4 | 4 | 0 | 8 | 0 | 0 | 0 | 0 |
| 2013 | SL | 16 | 12 | 66 | 58 | 8 | 0.0 | 0.0 | 3 | 36 | 29 | 0 | 7 | 1 | 0 | 0 | 0 |
| 2014 | SL | 9 | 5 | 42 | 35 | 7 | 0.0 | 0.0 | 3 | 69 | 43t | 1 | 3 | 0 | 0 | 0 | 0 |
| 2015 | SL | 14 | 13 | 69 | 62 | 7 | 0.0 | 0.0 | 7 | 136 | 58t | 1 | 11 | 0 | 1 | 0 | 0 |
| 2016 | LAR | 14 | 14 | 58 | 53 | 5 | 0.0 | 0.0 | 1 | 0 | 0 | 0 | 13 | 0 | 1 | 0 | 0 |
| 2017 | LAR | 16 | 15 | 70 | 56 | 14 | 0.0 | 0.0 | 2 | 39 | 39t | 1 | 14 | 1 | 1 | 0 | 0 |
| Caree | er Totals | 85 | 62 | 340 | 294 | 46 | 0.0 | 0.0 | 18 | 284 | 58t | 3 | 56 | 2 | 3 | 0 | 0 |

Special Teams Tackles: 3 (career): 3 (2012)

2018 NEW YORK JETS MEDIA GUIDE DE NEWYORKJETS.com • @NYJETS • @NYJETSPR

115

ADDITIONAL STATISTICS



2016 LAR

(GPIGSIDNPIIA): 141141012 pass of the season, a Carson Palmer pass to V

Started all 14 games he played and collected 58 tackles, one interception, 13 passes defensed and a fumble recovery. **SEASON HIGHLIGHTS:** (10/2 at ARZ)...Registered a single-game high six passes defensed, while also picking off Carson Palmer. (9/25 at TB)... Posted a season best eight tackles, seven of which were solo. (9/12 at SF)...Recovered a RB Shaun Draughn fumble after it was knocked loose by DT Dominique Easley.

2015 | SL

(GP|GS|DNP|IA): 14|13|0|2

Started 13-of-14 games, missing Weeks 12 and 13...Posted a singleseason best seven interceptions, second most among cornerbacks that season...Returned the picks for 136 total yards (second highest total in the league), including a 58-yard touchdown return, the longest of his career...Also logged 69 tackles, 11 passes defensed and the first fumble recovery of his career. SEASON HIGHLIGHTS: (1/3 at SF) ... Registered a single-game best 10 tackles, nine of which were solo. (12/27 at SEA)...Logged an interception for the third-consecutive week and for the fourth consecutive game after picking off Russell Wilson for the third time in his career and second time that season. (12/17 vs. TB)...Picked off Jameis Winston in the fourth quarter with just over five minutes to play in a one-score victory. (12/13 vs. DET)...Returned after missing the previous two contests and registered an interception off of Matthew Stafford, returning the ball 58 yards for a touchdown, the longest interception return of his career. (11/22 at BLT)...Stepped in front of a Joe Flacco pass intended for TE Maxx Williams, returning it 25 yards for a score. (11/8 at MIN) ... Picked off current teammate Teddy Bridgewater in the second half on a pass intended for WR Stefon Diggs. (10/11 at GB)...Intercepted an Aaron Rodgers pass intended for WR James Jones, returning the ball 29 yards. (10/4 at ARZ) Registered the first fumble recovery of his career when he picked up a WR Larry Fitzgerald fumble. (9/13 vs. SEA)...Opened the season with an interception of Wilson, on a pass intended for RB Marshawn Lynch, the second time he has picked the quarterback in his career.

2014 SL

(GP|GS|DNP|IA): 9|5|0|7

Missed the first seven games of the season before appearing in the final nine games with five starts...Collected 42 tackles, three interceptions (one of which was returned for a touchdown) and three passes defensed. **SEASON HIGHLIGHTS:** (12/7 at WAS)...Posted a season high with eight tackles, all of which were solo. (11/30 vs. **OAK)**...Registered a single-game best with two interceptions, first off of Derek Carr and later off of Matt Schaub...Recorded 65 yards in interception return yardage (a single-game best), including a 43-yard touchdown return on his second pick. (11/16 vs. DEN)...Stepped in front of a Peyton Manning pass intended for WR Demaryius Thomas, returning the ball four yards.

2013 SL

(GP|GS|DNP|IA): 16|12|0|0

Appeared in all 16 games for the second consecutive season...Started a career-high 12 games, increasing his tackles (66) and interceptions (three) in his second season...Also registered seven passes defensed and his first career forced fumble. **SEASON HIGHLIGHTS: (12/15 vs. NO**)...Collected his third interception of the season, a pick of Drew Brees in the endzone...Finished with five tackles. (**12/8 at ARZ**)... Matched his season high with nine tackles, all solo. (**11/24 vs. CHI**)... Forced the first fumble of his career, dislodging the ball from RB Matt Forté after tackling him for a two-yard loss on the opening CHI possession...The fumble was recovered at the CHI 7, setting up a touchdown three plays later. (**11/10 at IND**)...Intercepted Andrew Luck in the endzone to stop a potential scoring drive that had already gone 78 yards in five plays. (**10/20 at CAR**)...Logged a season high with nine tackles, eight of which were solo. (**9/8 vs. ARZ**)...Picked off his first pass of the season, a Carson Palmer pass to WR Larry Fitzgerald to halt the opening drive of the second half...Returned the interception 29 yards to the four yard-line helping set up a field goal.

2012 SL

(GP|GS|DNP|IA): 16|3|0|0

Saw action in all 16 games (three starts) as a rookie...Posted season totals of 35 tackles (30 solo), two interceptions (tied for third on the team) and eight passes defensed (tied for second)...Saw action on special teams, registering three tackles. **SEASON HIGHLIGHTS: (12/30 at SEA)**...Posted a season high eight tackles while also registering a pass defensed. **(12/23 at TB)**...Logged his second interception of the season, stepping in front of a Josh Freeman pass intended for WR Mike Williams in the third quarter...Finished the game with a season-best three passes defensed. **(11/11 at SF)**...Started for the first time in his career, logging five tackles. **(9/30 vs. SEA)**...Registered the first interception of his career when he picked off a Russell Wilson pass near midfield, returning it four yards...The ensuing offensive possession led to the only SL touchdown of the game in the victory.

BEFORE THE NFL

Started 42-of-47 games at Montana, recording 173 tackles, 1.5 sacks, 35 passes defensed (most in school history) and had 15 interceptions (fourth in school history) returned for 188 yards and a pair of touchdowns...For his college career, was targeted 305 times, with only 102 being completed (33.4%).

Three-time letterman as a defensive back (mostly at strong safety), wide receiver and quarterback at Thomas Edison (CA) HS.

CAREER TRANSACTIONS

- 03/16/18, NYJ, Signed, UFA (LAR)
- 03/06/17, LAR, Signed, Franchise Tender
- 03/01/17, LAR, Designated Franchise Player
- 03/09/16, LAR, Signed, Franchise Tender
- 03/01/16, LAR, Designated Franchise Player
- 04/27/12, SL, D3 (65)







CAREER INTERCEPTIONS

| Date | Орр | Qtr | Dwn | Last LOS | Quarterback | Target | Yds |
|-------------|----------------------|-----------|-----|----------|-------------------|------------------------|-----|
| 09/30/12 | SL vs. SEA | 2 | 3 | SL 49 | Russell Wilson | WR Doug Baldwin | 4 |
| 12/23/12 | SL at TB | 3 | 3 | TB 26 | Josh Freeman | WR Mike Williams | 0 |
| 09/08/13 | SL vs. ARZ | 3 | 3 | ARZ 20 | Carson Palmer | WR Larry Fitzgerald | 29 |
| 11/10/13 | SL at IND | 3 | 3 | SL 9*** | Andrew Luck | WR Darrius Heyward-Bey | 0 |
| 12/15/13 | SL vs. NO | 1 | 2 | SL 10*** | Drew Brees | TE Jimmy Graham | 7 |
| 11/16/14 | SL vs. DEN | 4 | 1 | DEN 28 | Peyton Manning | WR Demaryius Thomas | 4 |
| 11/30/14 | SL vs. OAK | 2 | 3 | 0AK 22 | Derek Carr | WR Vincent Brown | 22 |
| 11/30/14 | SL vs. OAK | 4 | 3 | 0AK 35 | Matt Schaub | WR Kenbrell Thompkins | 43t |
| 09/13/15 | SL vs. SEA | 2 | 3 | SEA 38 | Russell Wilson | RB Marshawn Lynch | 15 |
| 10/11/15 | SL at GB | 2 | 1 | SL 40 | Aaron Rodgers | WR James Jones | 29 |
| 11/08/15 | SL at MIN | 3 | 1 | SL 38 | Teddy Bridgewater | WR Stefon Diggs | 0 |
| 11/22/15 | SL at BLT | 3 | 2 | SL 29 | Joe Flacco | TE Maxx Williams | 25 |
| 12/13/15 | SL vs. DET | 2 | 1 | DET 45 | Matthew Stafford | WR Calvin Johnson | 58t |
| 12/17/15 | SL vs. TB | 4 | 1 | SL 39 | Jameis Winston | WR Mike Evans | 9 |
| 12/27/15 | SL at SEA | 1 | 3 | SEA 37 | Russell Wilson | WR Tyler Lockett | 0 |
| 10/02/16 | LAR at ARZ | 2 | 1 | LAR 33 | Carson Palmer | WR John Brown | 0 |
| 09/10/17 | LAR vs. IND | 1 | 3 | IND 25 | Scott Tolzien | WR T.Y. Hilton | 39t |
| 11/05/17 | LAR at NYG | 2 | 3 | NYG 14 | Eli Manning | WR Roger Lewis | 0 |
| ***Intercep | tion Occurred in the | e Endzone | | | | | |

CAREER FUMBLES

| Date | Орр | Qtr | Dwn | Last LOS | Fumbled | Forced | Recovered | Yds |
|----------|-------------|-----|-----|----------|---------------------|---------------------|----------------------|-----|
| 11/24/13 | SL vs. CHI | 1 | 1 | CHI 9 | RB Matt Forté | Johnson | LB James Laurinaitis | 0 |
| 10/04/15 | SL at ARZ | 3 | 3 | ARZ 38 | WR Larry Fitzgerald | S Rodney McLeod | Johnson | 0 |
| 09/12/16 | LAR at SF | 2 | 1 | 50 | RB Shaun Draughn | DT Dominique Easley | Johnson | 0 |
| 09/10/17 | LAR vs. IND | 1 | 2 | LAR 43 | WR T.Y. Hilton | Johnson | Johnson | 0 |



2017 LOS ANGELES RAMS

22

| | _ | _ | _ | _ | _ | _ | _ | _ | _ | _ | _ | _ | _ | _ | _ | _ | _ |
|--------|-------------|----|----|----|----|----|-----|-----|-----|-----|-----|----|----|----|----|-----|----|
| Date | Орр | GP | GS | TT | S | Α | Sk | Yds | Int | Yds | Lg | TD | PD | FF | FR | Yds | TD |
| 9/10 | Ind | 1 | 1 | 2 | 2 | 0 | - | - | 1 | 39 | 39t | 1 | 1 | 1 | 1 | 0 | 0 |
| 9/17 | WAS | 1 | 1 | - | - | - | - | - | - | - | - | - | 1 | - | - | - | - |
| 9/21 | at SF | 1 | 1 | 6 | 4 | 2 | - | - | - | - | - | - | 1 | - | - | - | - |
| 10/1 | at DAL | 1 | 1 | 4 | 4 | 0 | - | - | - | - | - | - | 2 | - | - | - | - |
| 10/8 | Sea | 1 | 1 | 4 | 2 | 2 | - | - | - | - | - | - | - | - | - | - | - |
| 10/15 | დJax | 1 | 1 | 7 | 6 | 1 | - | - | - | - | - | - | - | - | - | - | - |
| 10/22 | Ari | 1 | 1 | 5 | 3 | 2 | - | - | - | - | - | - | - | - | - | - | - |
| 11/5 | @NYG | 1 | 1 | 7 | 6 | 1 | - | - | 1 | 0 | 0 | 0 | 1 | - | - | - | - |
| 11/12 | Hou | 1 | 1 | 5 | 5 | 0 | - | - | - | - | - | - | 2 | - | - | - | - |
| 11/19 | նMin | 1 | 1 | 6 | 5 | 1 | - | - | - | - | - | - | - | - | - | - | - |
| 11/26 | NO | 1 | 1 | 6 | 5 | 1 | - | - | - | - | - | - | 1 | - | - | - | - |
| 12/3 | նAri | 1 | 1 | 7 | 7 | 0 | - | - | - | - | - | - | 1 | - | - | - | - |
| 12/10 | Phi | 1 | 1 | 4 | 2 | 2 | - | - | - | - | - | - | 3 | - | - | - | - |
| 12/17 | ດSea | 1 | 1 | 2 | 1 | 1 | - | - | - | - | - | - | 1 | - | - | - | - |
| 12/24 | նTen | 1 | 1 | 5 | 4 | 1 | - | - | - | - | - | - | - | - | - | - | - |
| 12/31 | SF | 1 | 0 | - | - | - | - | - | - | - | - | - | - | - | - | - | - |
| 2017 | Totals | 16 | 15 | 70 | 56 | 14 | 0.0 | 0.0 | 2 | 39 | 39t | 1 | 14 | 1 | 1 | 0 | 0 |
| Post | season | | | | | | | | | | | | | | | | |
| Date | Орр | GP | GS | TT | S | Α | Sk | Yds | Int | Yds | Lg | TD | PD | FF | FR | Yds | TD |
| 1/6 | ATL | 1 | 1 | 3 | 1 | 2 | - | - | - | - | - | - | - | - | - | - | - |
| Totals | 5 | 1 | 1 | 3 | 1 | 2 | 0.0 | 0.0 | 0 | 0 | 0 | 0 | 0 | 0 | 0 | 0 | 0 |

2016 LOS ANGELES RAMS

| Date | Орр | GP | GS | TT | S | Α | Sk | Yds | Int | Yds | Lg | TD | PD | FF | FR | Yds | TD |
|-------|--------|------|-------|-----------|----|---|-----|-----|-----|-----|----|----|----|----|----|-----|----|
| 9/12 | at SF | 1 | 1 | 4 | 3 | 1 | - | - | - | - | - | - | - | - | 1 | 0 | 0 |
| 9/18 | SEA | 1 | 1 | 6 | 5 | 1 | - | - | - | - | - | - | - | - | - | - | - |
| 9/25 | at TB | 1 | 1 | 8 | 7 | 1 | - | - | - | - | - | - | 2 | - | - | - | - |
| 10/2 | at ARZ | 1 | 1 | 5 | 5 | 0 | - | - | 1 | 0 | 0 | 0 | 6 | - | - | - | - |
| 10/9 | BUF | 1 | 1 | 2 | 2 | 0 | - | - | - | - | - | - | 1 | - | - | - | - |
| 10/16 | at DET | INAC | CTIVE | | | | | | | | | | | | | | |
| 10/23 | NYG | INAC | CTIVE | | | | | | | | | | | | | | |
| 11/6 | CAR | 1 | 1 | 3 | 3 | 0 | - | - | - | - | - | - | - | - | - | - | - |
| 11/13 | at NYJ | 1 | 1 | 3 | 3 | 0 | - | - | - | - | - | - | - | - | - | - | - |
| 11/20 | MIA | 1 | 1 | 4 | 4 | 0 | - | - | - | - | - | - | 1 | - | - | - | - |
| 11/27 | at NO | 1 | 1 | 2 | 2 | 0 | - | - | - | - | - | - | 1 | - | - | - | - |
| 12/4 | at NE | 1 | 1 | 5 | 4 | 1 | - | - | - | - | - | - | - | - | - | - | - |
| 12/11 | ATL | 1 | 1 | 6 | 6 | 0 | - | - | - | - | - | - | 2 | - | - | - | - |
| 12/15 | at SEA | 1 | 1 | 3 | 2 | 1 | - | - | - | - | - | - | - | - | - | - | - |
| 12/24 | SF | 1 | 1 | 2 | 2 | 0 | - | - | - | - | - | - | - | - | - | - | - |
| 1/1 | ARZ | 1 | 1 | 5 | 5 | 0 | - | - | - | - | - | - | - | - | - | - | - |
| 2016 | Totals | 14 | 14 | 58 | 53 | 5 | 0.0 | 0.0 | 1 | 0 | 0 | 0 | 13 | 0 | 1 | 0 | 0 |



2015 ST. LOUIS RAMS

| Date | Орр | GP | GS | TT | S | Α | Sk | Yds | Int | Yds | Lg | TD | PD | FF | FR | Yds | TD |
|-------|--------|------|-------|----|----|---|-----|-----|-----|-----|-----|----|----|----|----|-----|----|
| 9/13 | SEA | 1 | 1 | 4 | 3 | 1 | - | - | 1 | 15 | 15 | 0 | - | - | - | - | - |
| 9/20 | at WAS | 1 | 0 | 1 | 1 | 0 | - | - | - | - | - | - | 1 | - | - | - | - |
| 9/27 | PIT | 1 | 1 | 4 | 4 | 0 | - | - | - | - | - | - | 1 | - | - | - | - |
| 10/4 | at ARZ | 1 | 1 | 9 | 8 | 1 | - | - | - | - | - | - | 2 | - | 1 | 0 | 0 |
| 10/11 | at GB | 1 | 1 | 4 | 4 | 0 | - | - | 1 | 29 | 29 | 0 | - | - | - | - | - |
| 10/25 | CLV | 1 | 1 | 8 | 7 | 1 | - | - | - | - | - | - | - | - | - | - | - |
| 11/1 | SF | 1 | 1 | 5 | 4 | 1 | - | - | - | - | - | - | 1 | - | - | - | - |
| 11/8 | at MIN | 1 | 1 | 3 | 3 | 0 | - | - | 1 | 0 | 0 | 0 | 1 | - | - | - | - |
| 11/15 | СНІ | 1 | 1 | 1 | 1 | 0 | - | - | - | - | - | - | 1 | - | - | - | - |
| 11/22 | at BLT | 1 | 1 | 1 | 1 | 0 | - | - | 1 | 25 | 25 | 0 | - | - | - | - | - |
| 11/29 | at CIN | INAC | TIVE | | | | | | | | | | | | | | |
| 12/6 | ARZ | INAC | CTIVE | | | | | | | | | | | | | | |
| 12/13 | DET | 1 | 1 | 5 | 4 | 1 | - | - | 1 | 58 | 58t | 1 | 2 | - | - | - | - |
| 12/17 | ТВ | 1 | 1 | 9 | 8 | 1 | - | - | 1 | 9 | 9 | 0 | - | - | - | - | - |
| 12/27 | at SEA | 1 | 1 | 5 | 5 | 0 | - | - | 1 | 0 | 0 | 0 | 2 | - | - | - | - |
| 1/3 | at SF | 1 | 1 | 10 | 9 | 1 | - | - | - | - | - | - | - | - | - | - | - |
| 2015 | Totals | 14 | 13 | 69 | 62 | 7 | 0.0 | 0.0 | 7 | 136 | 58t | 1 | 11 | 0 | 1 | 0 | 0 |

| | | | | | | | | | | | | | 20 | 14 ST | . LOL | JIS R/ | AMS |
|-------|--------|------|-------|----|----|---|-----|-----|-----|-----|-----|----|----|-------|-------|--------|-----|
| Date | Орр | GP | GS | TT | S | Α | Sk | Yds | Int | Yds | Lg | TD | PD | FF | FR | Yds | TD |
| 9/7 | MIN | INAC | CTIVE | | | | | | | | | | | | | | |
| 9/14 | at TB | INAC | CTIVE | | | | | | | | | | | | | | |
| 9/21 | DAL | INAC | CTIVE | | | | | | | | | | | | | | |
| 10/5 | at PHI | INAC | CTIVE | | | | | | | | | | | | | | |
| 10/13 | SF | INAC | CTIVE | | | | | | | | | | | | | | |
| 10/19 | SEA | INAC | CTIVE | | | | | | | | | | | | | | |
| 10/26 | at KC | INAC | CTIVE | | | | | | | | | | | | | | |
| 11/2 | at SF | 1 | 0 | 3 | 3 | 0 | - | - | - | - | - | - | - | - | - | - | - |
| 11/9 | at ARZ | 1 | 1 | 5 | 3 | 2 | - | - | - | - | - | - | - | - | - | - | - |
| 11/16 | DEN | 1 | 1 | 2 | 2 | 0 | - | - | 1 | 4 | 4 | 0 | 1 | - | - | - | - |
| 11/23 | at SD | 1 | 1 | 6 | 5 | 1 | - | - | - | - | - | - | - | - | - | - | - |
| 11/30 | OAK | 1 | 0 | 5 | 5 | 0 | - | - | 2 | 65 | 43t | 1 | - | - | - | - | - |
| 12/7 | at WAS | 1 | 0 | 8 | 8 | 0 | - | - | - | - | - | - | 1 | - | - | - | - |
| 12/11 | ARZ | 1 | 1 | 4 | 1 | 3 | - | - | - | - | - | - | 1 | - | - | - | - |
| 12/21 | NYG | 1 | 0 | 5 | 4 | 1 | - | - | - | - | - | - | - | - | - | - | - |
| 12/28 | at SEA | 1 | 1 | 4 | 4 | 0 | - | - | - | - | - | - | - | - | - | - | - |
| 2014 | Totals | 9 | 5 | 42 | 35 | 7 | 0.0 | 0.0 | 3 | 69 | 43t | 1 | 3 | 0 | 0 | 0 | 0 |

2013 ST. LOUIS RAMS

22

| Date | Орр | GP | GS | TT | S | Α | Sk | Yds | Int | Yds | Lg | TD | PD | FF | FR | Yds | TD |
|-------|--------|----|----|----|-----------|---|-----|-----|-----|-----|----|----|----|----|----|-----|----|
| 9/8 | ARZ | 1 | 0 | 4 | 4 | 0 | - | - | 1 | 29 | 29 | 0 | 1 | - | - | - | - |
| 9/15 | at ATL | 1 | 0 | - | - | - | - | - | - | - | - | - | - | - | - | - | - |
| 9/22 | at DAL | 1 | 1 | 1 | 1 | 0 | - | - | - | - | - | - | - | - | - | - | - |
| 9/26 | SF | 1 | 0 | - | - | - | - | - | - | - | - | - | - | - | - | - | - |
| 10/6 | JAX | 1 | 1 | 5 | 3 | 2 | - | - | - | - | - | - | 1 | - | - | - | - |
| 10/13 | at HST | 1 | 1 | 8 | 6 | 2 | - | - | - | - | - | - | 1 | - | - | - | - |
| 10/20 | at CAR | 1 | 1 | 9 | 8 | 1 | - | - | - | - | - | - | - | - | - | - | - |
| 10/28 | SEA | 1 | 1 | 2 | 2 | 0 | - | - | - | - | - | - | - | - | - | - | - |
| 11/3 | TEN | 1 | 0 | 2 | 2 | 0 | - | - | - | - | - | - | - | - | - | - | - |
| 11/10 | at IND | 1 | 1 | 5 | 4 | 1 | - | - | 1 | 0 | 0 | 0 | 1 | - | - | - | - |
| 11/24 | CHI | 1 | 1 | 4 | 4 | 0 | - | - | - | - | - | - | - | 1 | - | - | - |
| 12/1 | at SF | 1 | 1 | 3 | 3 | 0 | - | - | - | - | - | - | 1 | - | - | - | - |
| 12/8 | at ARZ | 1 | 1 | 9 | 9 | 0 | - | - | - | - | - | - | 1 | - | - | - | - |
| 12/15 | NO | 1 | 1 | 5 | 5 | 0 | - | - | 1 | 7 | 7 | 0 | - | - | - | - | - |
| 12/22 | ТВ | 1 | 1 | 2 | 1 | 1 | - | - | - | - | - | - | 1 | - | - | - | - |
| 12/29 | at SEA | 1 | 1 | 7 | 6 | 1 | - | - | - | - | - | - | - | - | - | - | - |
| 2013 | Totals | 16 | 12 | 66 | 58 | 8 | 0.0 | 0.0 | 3 | 36 | 29 | 0 | 7 | 1 | 0 | 0 | 0 |

2012 ST. LOUIS RAMS

| Date | Орр | GP | GS | TT | S | Α | Sk | Yds | Int | Yds | Lg | TD | PD | FF | FR | Yds | TD |
|-------|--------|----|----|----|----|---|-----|-----|-----|-----|----|----|----|----|----|-----|----|
| 9/9 | at DET | 1 | 0 | - | - | - | - | - | - | - | - | - | - | - | - | - | - |
| 9/16 | WAS | 1 | 0 | - | - | - | - | - | - | - | - | - | - | - | - | - | - |
| 9/23 | at CHI | 1 | 0 | - | - | - | - | - | - | - | - | - | - | - | - | - | - |
| 9/30 | SEA | 1 | 0 | - | - | - | - | - | 1 | 4 | 4 | 0 | 1 | - | - | - | - |
| 10/4 | ARZ | 1 | 0 | 4 | 4 | 0 | - | - | - | - | - | - | - | - | - | - | - |
| 10/14 | at MIA | 1 | 0 | - | - | - | - | - | - | - | - | - | - | - | - | - | - |
| 10/21 | GB | 1 | 0 | - | - | - | - | - | - | - | - | - | 1 | - | - | - | - |
| 10/28 | NE | 1 | 0 | - | - | - | - | - | - | - | - | - | 1 | - | - | - | - |
| 11/11 | at SF | 1 | 1 | 5 | 4 | 1 | - | - | - | - | - | - | - | - | - | - | - |
| 11/18 | NYJ | 1 | 0 | 3 | 3 | 0 | - | - | - | - | - | - | - | - | - | - | - |
| 11/25 | at ARZ | 1 | 0 | 3 | 3 | 0 | - | - | - | - | - | - | - | - | - | - | - |
| 12/2 | SF | 1 | 0 | 1 | 1 | 0 | - | - | - | - | - | - | - | - | - | - | - |
| 12/9 | at BUF | 1 | 0 | 4 | 4 | 0 | - | - | - | - | - | - | - | - | - | - | - |
| 12/16 | MIN | 1 | 0 | 3 | 2 | 1 | - | - | - | - | - | - | 1 | - | - | - | - |
| 12/23 | at TB | 1 | 1 | 4 | 3 | 1 | - | - | 1 | 0 | 0 | 0 | 3 | - | - | - | - |
| 12/30 | at SEA | 1 | 1 | 8 | 6 | 2 | - | - | - | - | - | - | 1 | - | - | - | - |
| 2012 | Totals | 16 | 3 | 35 | 30 | 5 | 0.0 | 0.0 | 2 | 4 | 4 | 0 | 8 | 0 | 0 | 0 | 0 |



HEIGHT: 6-2 » WEIGHT: 188 » AGE: 23 (as of opening weekend) » HOW ACQUIRED: Drafted (Round 6, Pick 204), 2017 » NFL EXP: 2nd • JETS: 2nd HOMETOWN: Eupora, MS » HIGH SCHOOL: Eupora (MS) » COLLEGE: Mississippi

PRO CAREER

• Second-year corner back who joined the Jets as a sixth-round selection in the 2017 NFL Draft...Appeared on special teams in three games during his rookie season.

SEASON-BY-SEASON REVIEW

2017 NEW YORK JETS

(GP|GS|DNP|IA): 3|0|1|12

Appeared on special teams in three games during his rookie season.

OFF THE FIELD

• Majored in general studies.

• Participated in the Jets PLAY 60 Character Camp, where Jets rookies taught young fans the value of good character.

CAREER TRANSACTIONS

• 04/29/17, NYJ, D6c (204)



@Belegendary19

FOLLOW DERRICK

(O) @belegendary19

BEFORE THE NFL

• Appeared in 44 games (eight starts) over four years at Mississippi... Played both wide receiver and cornerback, totaling 11 receptions for 175 yards and two touchdowns as well as 54 tackles (3.0 for loss), one forced fumble, six passes defensed and two interceptions (one of which he returned 52 yards for a touchdown)...As a senior, played in nine games with three starts at cornerback...Tied for second on the team with five passes defensed and ranked second with two interceptions...Added 21 tackles (2.0 for loss) after beginning the season at receiver.

• While at Eupora (MS) HS, tabbed as a three-star prospect and listed as the ninth-best recruit in Mississippi by Scout.com and ESPN.com... Listed among the top-40 recruits in the state by The Clarion-Ledger... Participated in the Alabama-Mississippi All-Star Game where he caught a 41-yard touchdown pass...Named a first-team all-state receiver by The Clarion-Ledger and the Mississippi Association of Coaches...Caught 44 passes for 975 yards and 15 touchdowns to help Eupora reach the Class 2A state title game...Also had 39 tackles and six interceptions on defense...All-district in football and basketball.

| | | | | | | | | | | | | | C | AREE | R ST | ATIS | FICS |
|-------|----------|----|----|----|---|---|-----|-----|-----|-----|----|----|----|------|------|------|-------------|
| Year | Team | GP | GS | TT | S | Α | Sk | Yds | Int | Yds | Lg | TD | PD | FF | FR | Yds | TD |
| 2017 | Jets | 3 | 0 | 0 | 0 | 0 | 0 | 0 | 0 | 0 | 0 | 0 | 0 | 0 | 0 | 0 | 0 |
| Caree | r Totals | 3 | 0 | 0 | 0 | 0 | 0.0 | 0.0 | 0 | 0 | 0 | 0 | 0 | 0 | 0 | 0 | 0 |



2018 NEW YORK JETS MEDIA GUIDE 🎇 NEWYORKJETS.com • @NYJETS • @NYJETSPR



HOMETOWN: Lakewood, WA >>> HIGH SCHOOL: Lakes (WA) >>>> COLLEGE: Washington

FOLLOW JERMAINE

@JKearse 15

SEA

SEA

Career Totals

Year

2012

2013

2014

2015

2016

(O) @jkearse15

POSTSEASON STATISTICS Avg Team GP GS Rec Yds TD Lg SEA 2 0 0 0 0.0 0 0 7 SEA 3 1 134 19.1 35t 2 3 7 29.9 2 SEA 3 209 63t 2

14

3

12 7 31 493 15.9 63t

ADDITIONAL STATISTICS

9.1

7.3

17

8

2

0

6

Special Teams Tackles: 1 (Career); 1 (2012)

2

2

1

SEASON-BY-SEASON REVIEW

128

22

2017 NEW YORK JETS

(GPIGSIDNPIIA): 161141010

Appeared in all 16 games (14 starts) for the third consecutive season after joining the Jets prior to the end of training camp...Established career-highs with 65 receptions for 810 yards and five touchdowns... Along with WR Robby Anderson, was part of the only receiving duo in the NFL to both record 100-yard receiving games in back-to-back weeks (Weeks 12 and 13), while the pair were just one of seven duos in the league to each record 60 receptions. SEASON HIGHLIGHTS: (12/3 vs. **KC)**...Hauled in nine receptions for a career-high 157 yards, including a season-long 51-yard reception to set up the go-ahead touchdown. (11/26 vs. CAR)...Recorded his first 100-yard receiving game as a Jet, tallying seven receptions for 105 yards and one touchdown. (10/22 at MIA)...Scored fourth touchdown of the season on the first drive of the game on a 29-yard pass. (10/15 vs. NE)...Led the team in receiving yards with 79 on four receptions. (10/8 at CLV)...Tallied his third receiving touchdown of the season with a 24-yard grab to cap off a Jets season-long 97-yard touchdown drive. (9/24 vs. MIA)...Logged three receptions for 42 yards in the victory. (9/17 at OAK) ... Hauled in first two touchdown receptions as a Jet on passes of 11 and 35 yards from QB Josh McCown, marking his third career multi-touchdown game... Finished the game with four receptions for 64 yards, leading the team in both categories for the second consecutive week. (9/10 at BUF) ... Recorded 59 receiving yards on seven receptions in his debut with the Jets.

PRO CAREER

 Seventh-year wide receiver who originally entered the NFL as an undrafted free agent (2012) with SEA before joining the Jets via trade (09/01/17)...Has appeared in 85 regular season games (65 starts), contributing on both offense and special teams, logging 218 receptions for 2,920 yards (13.4 avg.) and 16 touchdowns, while adding 13 career special teams tackles, a forced fumble and a blocked punt.

• Has appeared in 12 postseason contests (seven starts) since entering the league in 2012...Registered 31 receptions for 493 yards throughout his postseason career, while his six career postseason receiving touchdowns are the most among any active wide receiver.

• Last season (2017), appeared in all 16 games (14 starts) for the third consecutive season, after joining the Jets prior to the end of training camp...Established career-highs with 65 receptions for 810 yards and five touchdowns...Along with WR Robby Anderson, was part of the only receiving duo in the NFL to both record 100-yard receiving games in back-to-back weeks (Weeks 12 and 13), while the pair were just one of seven duos in the league to each record 60 receptions.

| | | | | CA | REE | R ST/ | ATIS | FICS |
|-------|-----------|----|----|-----|-------|-------|------|-------------|
| Year | Team | GP | GS | Rec | Yds | Avg | Lg | TD |
| 2012 | SEA | 7 | 1 | 3 | 31 | 10.3 | 17 | 0 |
| 2013 | SEA | 15 | 5 | 22 | 346 | 15.7 | 43t | 4 |
| 2014 | SEA | 15 | 14 | 38 | 537 | 14.1 | 60 | 1 |
| 2015 | SEA | 16 | 16 | 49 | 685 | 14.0 | 50 | 5 |
| 2016 | SEA | 16 | 15 | 41 | 511 | 12.5 | 36 | 1 |
| 2017 | Jets | 16 | 14 | 65 | 810 | 12.5 | 51 | 5 |
| Caree | er Totals | 85 | 65 | 218 | 2,920 | 13.4 | 60 | 16 |

ADDITIONAL STATISTICS

Special Teams Tackles: 13 (Career); 3 (2015); 2 (2014); 5 (2013); 3 (2012)

Special Teams Forced Fumbles: 1 (Career); 1 (2014) Blocked Punts: 1 (Career); 1 (2013)

CAREER TRANSACTIONS

- 09/01/17, NYJ, Trade, SEA, Compensation: DL Sheldon Richardson
- 03/11/16, SEA, Re-Signed, UFA
- 10/30/12, SEA, Signed from SEA Practice Squad
- 09/03/12, SEA, Signed, Practice Squad
- 09/01/12, SEA, Waived
- 05/07/12, SEA, Signed, UFA



JERMAINE KEARSE

2016 SEA

(GP|GS|DNP|IA): 16|15|0|0

Appeared in all 16 games (15 starts), logging 41 receptions for 511 yards and one touchdown...Also appeared in both postseason matchups, starting one, and notched three receptions for 22 yards. **SEASON HIGHLIGHTS: (1/1 at SF)**...Recorded two catches for 45 yards and a season-high reception of 36 yards. **(12/24 vs. ARZ)**...Hauled in four receptions for 37 yards and recorded his only touchdown of the season. **(12/4 vs. CAR)**...Logged five receptions for 68 yards.

2015 SEA

(GP|GS|DNP|IA): 16|16|0|0

Started in all 16 games and set career-highs in catches (49), yards (685) and touchdowns (five)...Started in both postseason matchups and notched 14 receptions for 128 yards (9.1 avg.) and two touchdowns. **POSTSEASON HIGHLIGHTS: (DIVISIONAL: 1/17 at CAR)**...Recorded 11 receptions for 110 yards and a postseason single-game high two touchdowns. **SEASON HIGHLIGHTS: (12/20 vs. CLV)**...Amassed seven receptions for a regular season career high of 110 yards. **(11/29 vs. PIT)**...Recorded four receptions for 47 yards and a career-high two touchdowns. **(9/13 at SL)**...Hauled in a career-high eight receptions for 76 yards.

2014 SEA

(GP|GS|DNP|IA): 15|14|0|1

Started 14-of-15 games in which he appeared...Logged 38 catches for 537 yards and a touchdown...Started all three postseason games, posting seven receptions for 209 yards with a long of 63 and two touchdowns. **POSTSEASON HIGHLIGHTS: (SUPER BOWL XLIX: 2/1 vs. NE)**...Amassed three receptions for 45 yards, including a 33yard juggling catch late in the fourth quarter. (**NFC CHAMPIONSHIP GAME: 1/18 vs. GB)**...Caught the game-winning 35-yard touchdown pass in overtime to advance to the Super Bowl. (**DIVISIONAL: 1/10 vs. CAR)**...Recorded three receptions for 129 yards and set the franchise postseason record for longest touchdown with a 63-yard grab in the victory. **SEASON HIGHLIGHTS: (11/9 vs. NYG)**...Hauled in a careerlong reception of 60 yards in the 38-17 victory.

2013 SEA

(GP|GS|DNP|IA): 15|5|1|0

Started five-of-15 games played during the regular season and one of three postseason contests...Posted 22 catches for 346 yards and four touchdowns...In Super Bowl XLVIII, tallied four receptions for 65 yards and broke four tackles during his 24-yard touchdown in the victory.

POSTSEASON HIGHLIGHTS: (SUPER BOWL XLVIII: 2/2 vs. DEN)... Tallied four receptions for 65 yards and one touchdown to aid in the victory. **(NFC CHAMPIONSHIP: 1/19 vs. SF)**...Recorded his first NFL postseason touchdown with a 35-yard reception and recorded 2 catches for 44 yards in the win. **(DIVISIONAL: 1/11 vs. NO)**...Made his NFL postseason debut, logging one reception for 25 yards in the win.

SEASON HIGHLIGHTS: (11/10 at ATL)...Recorded three receptions for 75 yards and a 43-yard touchdown. **(11/3 at ATL)**...Logged two receptions for 43 yards and a 27-yard touchdown. **(9/8 at CAR)**...Hauled in two receptions for 49 yards and recorded his first NFL touchdown on a 43-yard catch.

2012 SEA

(GP|GS|DNP|IA): 7|1|0|1

Spent the first eight weeks of the season on the practice squad before being signed to the active roster (10/30)...Appeared in seven games (one start) and tallied three receptions for 31 yards during his rookie season.

SEASON HIGHLIGHTS:

(11/4 vs. MIN)...Made NFL debut, logging one reception for six yards.

BEFORE THE NFL

• Started 36-of-50 games during his four years at Washington and finished his career ranked second in school history in receptions (180), receiving yards (2,871) and receiving touchdowns (29), and averaged 57.4 receiving yards per game.

• Named a team captain as a senior (2011)...Started in 12-of-13 games, recording 47 receptions for 699-yards and seven touchdowns... Earned honorable mention All-Pac-12.

• Started in all 13 games as a junior (2010) and finished the season ranked third in the Pac-10 in both receptions (5.17) and receiving yards (83.42) per game...Recorded 1,006 receiving yards on the season, which ranked seventh on the UW single-season list, while his 63 catches ranked sixth and 12 receiving touchdowns ranked second all-time...Named to the All-Pac-10 second team.

• As a sophomore, played in 12 games (nine starts) as the Huskies top receiver for the 2009 season...Finished the year with 50 receptions for 866 yards and eight touchdowns...Named to the All-Pac-10 second team...Finished the season year having scored in four straight games, posting six touchdowns over that four game stretch.

• Played in 12 games as a true freshman...Finished the season second on the team with 20 catches for 301 yards and two touchdown receptions...Awarded the Travis Spring Most Outstanding Freshman (Offense) Award.

OFF THE FIELD

• Involved in the Safeway Super Market Sweeps while with SEA, where he participated in a game show format competition to distribute \$85,000 to local charities, including Hope Heart Institute, Juvenile Diabetes Research, Rally Point 6, and Mary's Point.

• Awarded Washington's Tyee Sports Council Community Service Award during his senior year.

• Founded of 15 to 1: The Jermaine Kearse Foundation.

| | | | | 2017 | 'NE\ | N YO | RK J | ETS |
|-------|--------|----|----|------|------|------|------|-----|
| Date | Орр | GP | GS | Rec | Yds | Avg | Lg | TD |
| 9/10 | at BUF | 1 | 1 | 7 | 59 | 8.4 | 18 | 0 |
| 9/17 | at OAK | 1 | 1 | 4 | 64 | 16.0 | 34t | 2 |
| 9/24 | MIA | 1 | 1 | 3 | 42 | 14.0 | 18 | 0 |
| 10/1 | JAX | 1 | 1 | 4 | 17 | 4.3 | 10 | 0 |
| 10/8 | at CLV | 1 | 1 | 4 | 38 | 9.5 | 24 | 1 |
| 10/15 | NE | 1 | 1 | 4 | 79 | 19.8 | 44 | 0 |
| 10/22 | at MIA | 1 | 1 | 1 | 29 | 29.0 | 29t | 1 |
| 10/29 | ATL | 1 | 1 | 2 | 14 | 7.0 | 7 | 0 |
| 11/2 | BUF | 1 | 1 | 2 | 38 | 19.0 | 20 | 0 |
| 11/12 | at TB | 1 | 1 | 4 | 35 | 8.8 | 14 | 0 |
| 11/26 | CAR | 1 | 0 | 7 | 105 | 15.0 | 42 | 1 |
| 12/3 | KC | 1 | 1 | 9 | 157 | 17.4 | 51 | 0 |
| 12/10 | at DEN | 1 | 1 | 1 | 4 | 4.0 | 4 | 0 |
| 12/17 | at NO | 1 | 0 | 3 | 28 | 9.3 | 12 | 0 |
| 12/24 | LAC | 1 | 1 | 5 | 42 | 8.4 | 14 | 0 |
| 12/31 | at NE | 1 | 1 | 5 | 59 | 11.8 | 22 | 0 |
| 2017 | Totals | 16 | 14 | 65 | 810 | 12.5 | 51 | 5 |

JERMAINE KEARSE

.



| | | 2 | 016 | SEA | TTLE | E SEA | HAV | VKS |
|--------|--------|----|-----|-----|------|-------|-----|-----|
| Date | Орр | GP | GS | Rec | Yds | Avg | Lg | TD |
| 9/11 | MIA | 1 | 1 | 5 | 57 | 11.4 | 24 | 0 |
| 9/18 | at LA | 1 | 0 | 2 | 11 | 5.5 | 9 | 0 |
| 9/25 | SF | 1 | 1 | 2 | 11 | 5.5 | 9 | 0 |
| 10/2 | at NYJ | 1 | 1 | 3 | 23 | 7.7 | 10 | 0 |
| 10/16 | ATL | 1 | 1 | 3 | 35 | 11.7 | 16 | 0 |
| 10/23 | at ARZ | 1 | 1 | 3 | 51 | 17.0 | 31 | 0 |
| 10/30 | at NO | 1 | 1 | 4 | 57 | 14.3 | 23 | 0 |
| 11/7 | BUF | 1 | 1 | 2 | 36 | 18.0 | 20 | 0 |
| 11/13 | at NE | 1 | 1 | 2 | 26 | 13.0 | 20 | 0 |
| 11/20 | PHI | 1 | 1 | 2 | 29 | 14.5 | 17 | 0 |
| 11/27 | at TB | 1 | 1 | 1 | 18 | 18.0 | 18 | 0 |
| 12/4 | CAR | 1 | 1 | 5 | 68 | 13.6 | 31 | 0 |
| 12/11 | at GB | 1 | 1 | 1 | 7 | 7.0 | 7 | 0 |
| 12/15 | LA | 1 | 1 | - | - | - | - | - |
| 12/24 | ARZ | 1 | 1 | 4 | 37 | 9.3 | 16 | 1 |
| 1/1 | at SF | 1 | 1 | 2 | 45 | 22.5 | 36 | 0 |
| 2016 | Totals | 16 | 15 | 41 | 511 | 12.5 | 36 | 1 |
| Post | season | | | | | | | |
| Date | Орр | GP | GS | Rec | Yds | Avg | Lg | TD |
| 1/7 | DET | 1 | 1 | 2 | 14 | 7.0 | 8 | 0 |
| 1/14 | at ATL | 1 | 0 | 1 | 8 | 8.0 | 8 | 0 |
| Totals | 5 | 2 | 1 | 3 | 22 | 7.3 | 8 | 0 |

2014 SEATTLE SEAHAWKS

| Date | Орр | GP | GS | Rec | Yds | Avg | Lg | TD |
|--------|--------|----|----|-----|-----|------|-----|----|
| 9/13 | at SL | 1 | 1 | 8 | 76 | 9.5 | 23 | 0 |
| 9/20 | at GB | 1 | 1 | - | - | - | - | - |
| 9/27 | CHI | 1 | 1 | 6 | 76 | 12.7 | 22 | 0 |
| 10/5 | DET | 1 | 1 | 2 | 84 | 42.0 | 50 | 0 |
| 10/11 | at CIN | 1 | 1 | 2 | 38 | 19.0 | 30t | 1 |
| 10/18 | CAR | 1 | 1 | - | - | - | - | - |
| 10/22 | at SF | 1 | 1 | 3 | 64 | 21.3 | 36 | 0 |
| 11/1 | at DAL | 1 | 1 | - | - | - | - | - |
| 11/15 | ARZ | 1 | 1 | 1 | 10 | 10.0 | 10 | 0 |
| 11/22 | SF | 1 | 1 | 3 | 34 | 11.3 | 18 | 0 |
| 11/29 | PIT | 1 | 1 | 4 | 47 | 11.8 | 22 | 2 |
| 12/6 | at MIN | 1 | 1 | - | - | - | - | - |
| 12/13 | at BLT | 1 | 1 | 7 | 74 | 10.6 | 20 | 0 |
| 12/20 | CLV | 1 | 1 | 7 | 110 | 15.7 | 39 | 0 |
| 12/27 | SL | 1 | 1 | 3 | 38 | 12.7 | 18t | 1 |
| 1/3 | at ARZ | 1 | 1 | 3 | 34 | 11.3 | 24t | 1 |
| 2015 | Totals | 16 | 16 | 49 | 685 | 14.0 | 50 | 5 |
| Post | season | | | | | | | |
| Date | Орр | GP | GS | Rec | Yds | Avg | Lg | TD |
| 1/10 | at MIN | 1 | 1 | 3 | 18 | 6.0 | 8 | 0 |
| 1/17 | at CAR | 1 | 1 | 11 | 110 | 10.0 | 17 | 2 |
| Totals | 5 | 2 | 2 | 14 | 128 | 9.1 | 17 | 2 |

2013 SEATTLE SEAHAWKS

Lg

43t

_

17

_

28t

11

17

-

27

43t

_

19

9

13

18

43t

Lg

25

35t

24

35t

TD

1

_

0

_

1

0

0

_

1

1

_

0

0

0

0

4

TD

0

1

1

2

| | 4 | 2014 SEATTLE SEARAWR | | | | | | | ZUIS SEATTLE S | | | | | - 3E/ | |
|---|------|----------------------|-----|-----|------|-----|----|--|----------------|--------|-----|-------|-----|-------|------|
| | GP | GS | Rec | Yds | Avg | Lg | TD | | Date | Орр | GP | GS | Rec | Yds | Avg |
| | 1 | 0 | 1 | 8 | 8.0 | 8 | 0 | | 9/8 | at CAR | 1 | 0 | 2 | 49 | 24.5 |
| | 1 | 1 | 4 | 61 | 15.3 | 30 | 0 | | 9/15 | SF | 1 | 1 | - | - | - |
| | 1 | 1 | 2 | 22 | 11.0 | 12 | 0 | | 9/22 | JAX | 1 | 1 | 1 | 17 | 17.0 |
| 5 | 1 | 1 | 1 | 15 | 15.0 | 15t | 1 | | 9/29 | at HST | 1 | 0 | - | - | - |
| | 1 | 1 | 3 | 62 | 20.7 | 53 | 0 | | 10/6 | at IND | 1 | 0 | 1 | 28 | 28.0 |
| | 1 | 1 | 3 | 50 | 16.7 | 29 | 0 | | 10/13 | TEN | 1 | 0 | 3 | 17 | 5.7 |
| 2 | 1 | 1 | 2 | 15 | 7.5 | 12 | 0 | | 10/17 | at ARZ | 1 | 0 | 1 | 17 | 17.0 |
| | 1 | 1 | 1 | 4 | 4.0 | 4 | 0 | | 10/28 | at SL | 1 | 0 | - | - | - |
| | 1 | 1 | 3 | 70 | 23.3 | 60 | 0 | | 11/3 | ТВ | 1 | 0 | 2 | 43 | 21.5 |
| | 1 | 1 | 5 | 54 | 10.8 | 24 | 0 | | 11/10 | at ATL | 1 | 0 | 3 | 75 | 25.0 |
| | 1 | 1 | 1 | 19 | 19.0 | 19 | 0 | | 11/17 | MIN | 1 | 0 | - | - | - |
| | 1 | 1 | 3 | 34 | 11.3 | 17 | 0 | | 12/2 | NO | 1 | 1 | 2 | 26 | 13.0 |
| | 1 | 1 | 3 | 37 | 12.3 | 20 | 0 | | 12/8 | at SF | 1 | 1 | 2 | 15 | 7.5 |
| | 1 | 1 | 5 | 78 | 15.6 | 47 | 0 | | 12/15 | at NYG | 1 | 1 | 2 | 21 | 10.5 |
| | 1 | 1 | 1 | 8 | 8.0 | 8 | 0 | | 12/22 | ARZ | 1 | 0 | 3 | 38 | 12.7 |
| | INAC | CTIVE | | | | | | | 12/29 | SL | DID | NOT P | LAY | | |
| | 15 | 14 | 38 | 537 | 14.1 | 60 | 1 | | 2013 | Totals | 15 | 5 | 22 | 346 | 15.7 |
| n | | | | | | | | | Post | season | | | | | |
| | GP | GS | Rec | Yds | Avg | Lg | TD | | Date | Орр | GP | GS | Rec | Yds | Avg |
| | 1 | 1 | 3 | 129 | 43.0 | 63t | 1 | | 1/11 | NO | 1 | 0 | 1 | 25 | 25.0 |
| | 1 | 1 | 1 | 35 | 35.0 | 35t | 1 | | 1/19 | SF | 1 | 1 | 2 | 44 | 22.0 |
| | 1 | 1 | 3 | 45 | 15.0 | 33 | 0 | | 2/2 | DEN | 1 | 0 | 4 | 65 | 16.3 |
| | 3 | 3 | 7 | 209 | 29.9 | 63t | 2 | | Totals | 5 | 3 | 1 | 7 | 134 | 19.1 |
| | | | | | | | | | | | | | | | |

Date Opp

GB

at SD

DFN

10/6 at WAS

10/12 DAL

10/19 at SL

11/2 OAK

11/16 at KC

11/23 ARZ

11/27 at SF

12/7 at PHI

12/21 at ARZ

Postseasor Date Opp

CAR

GB

NE

12/14 SF

12/28 SL 2014 Totals

1/10

1/18

2/1

Totals

11/9

10/26 at CAR

NYG

9/4

9/14

9/21



10

2012 SEATTLE SEAHAWKS

| Date | Орр | GP | GS | Rec | Yds | Avg | Lg | TD |
|--------|--------|------|-------|-------|-----|------|----|----|
| 9/9 | at ARZ | PRA | CTICE | SQUAD | | | | |
| 9/16 | DAL | PRA | CTICE | SQUAD | | | | |
| 9/24 | GB | PRA | CTICE | SQUAD | | | | |
| 9/30 | at SL | PRA | CTICE | SQUAD | | | | |
| 10/7 | at CAR | PRA | CTICE | SQUAD | | | | |
| 10/14 | NE | PRA | CTICE | SQUAD | | | | |
| 10/18 | at SF | PRA | CTICE | SQUAD | | | | |
| 10/28 | at DET | PRA | CTICE | SQUAD | | | | |
| 11/4 | MIN | 1 | 1 | 1 | 6 | 6.0 | 6 | 0 |
| 11/11 | NYJ | 1 | 0 | - | - | - | - | - |
| 11/25 | at MIA | 1 | 0 | 1 | 8 | 8.0 | 8 | 0 |
| 12/2 | at CHI | INAC | CTIVE | | | | | |
| 12/9 | ARZ | 1 | 0 | - | - | - | - | - |
| 12/16 | at BUF | 1 | 0 | - | - | - | - | - |
| , | SF | 1 | 0 | 1 | 17 | 17.0 | 17 | 0 |
| 12/30 | ARZ | 1 | 0 | - | - | - | - | - |
| 2012 | Totals | 7 | 1 | 3 | 31 | 10.3 | 17 | 0 |
| Post | season | | | | | | | |
| Date | Орр | GP | GS | Rec | Yds | Avg | Lg | TD |
| 1/6 | at WAS | 1 | 0 | - | - | - | - | - |
| 1/13 | at ATL | 1 | 0 | - | - | - | - | - |
| Totals | 5 | 2 | 0 | 0 | 0 | 0.0 | 0 | 0 |

CAREER TOUCHDOWNS

| Date | Game | Туре | Qtr | Dwn | Yds | Note |
|-----------|--------------|------|-----|-----|-----|----------------|
| 09/08/13 | SEA at CAR | Rec | 4 | 2 | 43 | Russell Wilson |
| 10/06/13 | SEA at IND | Rec | 2 | 2 | 26 | Russell Wilson |
| 11/03/13 | SEA vs. TB | Rec | 2 | 1 | 16 | Russell Wilson |
| 11/10/13 | SEA at ATL | Rec | 2 | 1 | 43 | Russell Wilson |
| 01/19/14 | SEA vs. SF* | Rec | 4 | 4 | 35 | Russell Wilson |
| 02/02/14 | SEA at DEN* | Rec | 3 | 1 | 23 | Russell Wilson |
| 10/06/14 | SEA at WAS | Rec | 1 | 1 | 15 | Russell Wilson |
| 01/10/15 | SEA vs. CAR* | Rec | 2 | 3 | 63 | Russell Wilson |
| 01/18/15 | SEA vs. GB* | Rec | OT | 1 | 35 | Russell Wilson |
| 10/11/15 | SEA at CIN | Rec | 1 | 1 | 30 | Russell Wilson |
| 11/29/15 | SEA vs. PIT | Rec | 2 | 1 | 12 | Russell Wilson |
| 11/29/15 | SEA vs. PIT | Rec | 4 | 2 | 9 | Russell Wilson |
| 12/27/15 | SEA vs. SL | Rec | 4 | 1 | 18 | Russell Wilson |
| 01/03/16 | SEA at ARZ | Rec | 2 | 3 | 24 | Russell Wilson |
| 01/17/16 | SEA at CAR* | Rec | 3 | 2 | 13 | Russell Wilson |
| 01/17/16 | SEA at CAR* | Rec | 4 | 3 | 3 | Russell Wilson |
| 12/24/16 | SEA vs. ARZ | Rec | 3 | 3 | 2 | Russell Wilson |
| 09/17/17 | NYJ at OAK | Rec | 2 | 3 | 34 | Josh McCown |
| 09/17/17 | NYJ at OAK | Rec | 4 | 3 | 11 | Josh McCown |
| 10/08/17 | NYJ at CLV | Rec | 4 | 1 | 24 | Josh McCown |
| 10/22/17 | NYJ at MIA | Rec | 2 | 10 | 29 | Josh McCown |
| 11/26/17 | NYJ vs. CAR | Rec | 4 | 1 | 3 | Josh McCown |
| *Postseas | on | | | | | |

CAREER BESTS

| No. | Орр | Date |
|-----|--|---|
| 11 | at CAR* | 01/17/16 |
| 157 | vs. KC | 12/03/17 |
| 2 | 3x, last at OAK | 09/17/17 |
| 2 | at PHI | 12/07/14 |
| 15 | at PHI | 12/07/14 |
| 63t | vs. CAR* | 01/10/15 |
| 63t | vs. CAR* | 01/10/15 |
| 11 | at PHI | 12/07/14 |
| 3 | twice, last vs. TB | 11/03/13 |
| 95 | vs. TEN | 10/13/13 |
| 40 | vs. TEN | 10/13/13 |
| | | |
| | 11 157 2 2 15 63t 63t 11 3 95 | 11at CAR*157vs. KC23x, last at OAK2at PHI15at PHI63tvs. CAR*63tvs. CAR*11at PHI3twice, last vs. TB95vs. TEN |

100-YARD GAMES

| Date | Game | W/L | Rec | Yds | Avg | Lg | TD |
|------------|---------|-----|-----|-----|------|-----|----|
| 01/10/15 | CAR* | W | 3 | 129 | 43.0 | 63t | 1 |
| 12/20/15 | CLV | W | 7 | 110 | 15.7 | 39 | 0 |
| 01/17/16 | at CAR* | L | 11 | 110 | 10.0 | 17 | 2 |
| 11/26/17 | CAR | L | 7 | 105 | 15.0 | 42 | 1 |
| 12/03/17 | vs. KC | W | 9 | 157 | 17.4 | 51 | 0 |
| *Postseaso | on | | | | | | |





PRO CAREER

• Third-year linebacker and former first-round selection (2016) by the Jets...Has appeared in 28 games (24 starts), posting 199 tackles, 4.0 sacks, five passes defensed and two forced fumbles in his career.

• Last season (2017), started all 15 games in which he appeared, posting career numbers in tackles (123, the second-most on the team), tackles for loss (nine), sacks (3.0), quarterback hits (five) and forced fumbles (two)...Combined with fellow inside linebacker Demario Davis to lead all inside linebacker tandems in tackles, sacks, tackles for loss and quarterback hits.

SEASON-BY-SEASON REVIEW

2017 NEW YORK JETS

(GP|GS|DNP|IA): 15|15|0|1

Started all 15 games in which he appeared, posting career numbers in tackles (123, the second-most on the team), tackles for loss (nine), sacks (3.0), quarterback hits (five) and forced fumbles (two)... Combined with fellow inside linebacker Demario Davis to lead all inside linebacker tandems in tackles, sacks, tackles for loss and quarterback hits. **SEASON HIGLIGHTS:(11/26 vs. CAR)**...Posted seven tackles (including one for loss), two quarterback hits and a sack of Cam Newton for a loss of 10 yards. **(11/2 vs. BUF)**...Tied with a teamhigh 11 tackles, as well as one sack for a loss of nine yards. **(10/22 at MIA)**...Led the team with 11 tackles, including one for loss. **(10/15 vs. NE)**...Recorded one pass defensed and his first career forced fumble. Tied for a team-high of eight tackles. **(9/10 at BUF)**...Finished second on the team with 10 tackles, including one for loss...Also recorded one pass defensed and a sack against Tyrod Taylor, his first career full sack. passes defensed in 13 games played (nine starts)...His 76 tackles ranked fourth on the team and second among Jets linebackers, despite missing three games due to injury. **SEASON HIGHLIGHTS: (11/27 vs. NE)**...Recorded a season-high in tackles and co-led the team with 11, all of which were solo. **(11/13 vs. LA)**...Recorded his second halfsack of the season when he and LB David Harris brought down Case Keenum on third down to end a drive. **(9/25 at KC)**...Recorded the first half-sack of his career when he brought down Alex Smith with LB Lorenzo Mauldin on third down during KC's opening drive...Led the team with eight tackles (six solo). **(9/15 at BUF)**...Earned the first start of his career and registered six tackles (co-led team with Harris), including three solo and a tackle for a loss. **(9/11 vs. CIN)**...Made his NFL debut recording six tackles, leading all Jets linebackers.

CAREER TRANSACTIONS

• 04/28/16, NYJ, D1 (20)

OFF THE FIELD

• While at Ohio State, Lee was heavily involved in visiting patients of local hospitals, packing food boxes at various food banks and reading to second graders at local elementary schools.

• Attended a local school for the kickoff event of United Way's new character education program.

• Involved in the United Way Gridiron Gala, which raised nearly \$2 million to benefit the 2.7 million people who struggle to make ends meet.

• Participated in the NFL's 18th annual Hometown Huddle, where New York Jets players unveiled an outdoor PLAY 60 multi-purpose game court for 30 children.

• Joined the New York Jets, United Way of Essex and West Hudson, and Verizon to engage with 37 students as they further explored and discussed topics covered in the Character Playbook course

| | | | | | | | | | | | | | C | AREE | R ST | ATIS | FICS |
|-------|----------|----|----|-----|-----|----|------|------|-----|-----|----|----|----|------|------|--------|-------------|
| Year | Team | GP | GS | TT | S | Α | Sk | Yds | Int | Yds | Lg | TD | PD | FF | FR | Yds | TD |
| 2016 | Jets | 13 | 9 | 76 | 64 | 12 | 1.0 | 7.0 | 0 | 0 | 0 | 0 | 3 | 0 | 0 | 0 | 0 |
| 2017 | Jets | 15 | 15 | 123 | 93 | 30 | 3.0 | 19.0 | 0 | 0 | 0 | 0 | 2 | 2 | 0 | 0 | 0 |
| Caree | r Totals | 28 | 24 | 199 | 157 | 42 | 4.0 | 26.0 | 0 | 0 | 0 | 0 | 5 | 2 | 0 | 0 | 0 |
| | | | | | | | -110 | | • | - | | - | - | | - | STATIS | |

Special Teams Tackles: 3 (career): 3 (2016)



BEFORE THE NFL

• Started 28-of-28 games for Ohio State...Finished with 147 total tackles (90 solo and 27.5 for loss)...Totaled 12.0 sacks...Also grabbed three interceptions and caused three forced fumbles...During his time as a Buckeye, he earned second-team All-Big Ten honors, Defensive MVP of the Sugar Bowl, Freshman All-America honors and second-team All-America recognition.

• Started all 13 games in his final season as a Buckeye...Recorded 66 total tackles (36 solo, 11.0 for loss), 4.5 sacks, one interception, two forced fumbles and two defensive touchdowns...Named a second team All-American and second-team All-Big Ten.

• As a senior quarterback and safety at New Albany (OH) HS, recorded over 1,700 yards of offense, 21 touchdowns and helped lead his team to a state semifinals appearance.

| | | CAREI | ER BESIS |
|-----------------|-----|------------------|----------|
| Category | No. | Орр | Date |
| Tackles | 11 | 3x, last vs. BUF | 11/02/17 |
| Sacks | 1.0 | 3x, last vs. CAR | 11/26/17 |
| Passes Defensed | 1 | 5X, last vs. ATL | 10/29/17 |
| Forced Fumbles | 1 | 2x, last at MIA | 11/22/17 |

| | | | | | | | | | | | | | 201 | 17 NE | W YC | DRK J | ETS |
|-------|--------|-----|-------|-----|----|----|-----|------|-----|-----|----|----|-----|-------|------|-------|-----|
| Date | Орр | GP | GS | TT | S | Α | Sk | Yds | Int | Yds | Lg | TD | PD | FF | FR | Yds | TD |
| 9/10 | at BUF | 1 | 1 | 10 | 7 | 3 | 1.0 | 0.0 | - | - | - | - | - | - | - | - | - |
| 9/17 | at OAK | 1 | 1 | 9 | 8 | 1 | - | - | - | - | - | - | - | - | - | - | - |
| 9/24 | MIA | 1 | 1 | 3 | 2 | 1 | - | - | - | - | - | - | - | - | - | - | - |
| 10/1 | JAX | 1 | 1 | 9 | 5 | 4 | - | - | - | - | - | - | - | - | - | - | - |
| 10/8 | at CLV | 1 | 1 | 6 | 4 | 2 | - | - | - | - | - | - | - | - | - | - | - |
| 10/15 | NE | 1 | 1 | 8 | 5 | 3 | - | - | - | - | - | - | 1 | 1 | - | - | - |
| 10/22 | at MIA | 1 | 1 | 11 | 9 | 2 | - | - | - | - | - | - | - | 1 | - | - | - |
| 10/29 | ATL | 1 | 1 | 7 | 7 | 0 | - | - | - | - | - | - | 1 | - | - | - | - |
| 11/2 | BUF | 1 | 1 | 11 | 9 | 2 | 1.0 | 9.0 | - | - | - | - | - | - | - | - | - |
| 11/12 | at TB | 1 | 1 | 7 | 5 | 2 | - | - | - | - | - | - | - | - | - | - | - |
| 11/26 | CAR | 1 | 1 | 7 | 5 | 2 | 1.0 | 10.0 | - | - | - | - | - | - | - | - | - |
| 12/3 | KC | INA | CTIVE | | | | | | | | | | | | | | |
| 12/10 | at DEN | 1 | 1 | 9 | 7 | 2 | - | - | - | - | - | - | - | - | - | - | - |
| 12/17 | at NO | 1 | 1 | 11 | 9 | 2 | - | - | - | - | - | - | - | - | - | - | - |
| 12/24 | LAC | 1 | 1 | 10 | 7 | 3 | - | - | - | - | - | - | - | - | - | - | - |
| 12/31 | at NE | 1 | 1 | 5 | 4 | 1 | - | - | - | - | - | - | - | - | - | - | - |
| 2017 | Totals | 15 | 15 | 123 | 93 | 30 | 3.0 | 19.0 | 0 | 0 | 0 | 0 | 2 | 2 | 0 | 0 | 0 |

CAREER SACKS

| Date | Орр | Qtr | Dwn | Last LOS | Quarterback | Shared With | Yds |
|----------|-------------|-----|-----|----------|--------------|--------------------|-----|
| 09/25/16 | NYJ at KC | 1 | 3 | NYJ 30 | Alex Smith | LB Lorenzo Mauldin | 4 |
| 11/13/16 | NYJ vs. LA | 3 | 8 | NYJ 41 | Case Keenum | LB David Harris | 6 |
| 09/10/17 | NYJ at BUF | 1 | 2 | BUF 39 | Tyrod Taylor | - | 0 |
| 11/02/17 | NYJ vs. BUF | 2 | 1 | NYJ 40 | Tyrod Taylor | - | 9 |
| 11/26/17 | NYJ vs. CAR | 1 | 3 | CAR 31 | Cam Newton | - | 10 |

DARRON LEE



2016 NEW YORK JETS

| Date | Орр | GP | GS | TT | S | Α | Sk | Yds | Int | Yds | Lg | TD | PD | FF | FR | Yds | TD |
|-------|--------|------|-------|----|----|----|-----|-----|-----|-----|----|----|----|----|----|-----|----|
| 9/11 | CIN | 1 | 0 | 6 | 6 | 0 | - | - | - | - | - | - | - | - | - | - | - |
| 9/15 | at BUF | 1 | 1 | 6 | 4 | 2 | - | - | - | - | - | - | - | - | - | - | - |
| 9/25 | at KC | 1 | 1 | 8 | 6 | 2 | 0.5 | 4.0 | - | - | - | - | - | - | - | - | - |
| 10/2 | SEA | 1 | 0 | 6 | 4 | 2 | - | - | - | - | - | - | - | - | - | - | - |
| 10/9 | at PIT | 1 | 0 | 6 | 5 | 1 | - | - | - | - | - | - | 1 | - | - | - | - |
| 10/17 | at ARZ | 1 | 1 | 3 | 3 | 0 | - | - | - | - | - | - | - | - | - | - | - |
| 10/23 | BLT | INAC | CTIVE | | | | | | | | | | | | | | |
| 10/30 | at CLV | INAC | CTIVE | | | | | | | | | | | | | | |
| 11/6 | at MIA | INAC | CTIVE | | | | | | | | | | | | | | |
| 11/13 | LA | 1 | 0 | 1 | 0 | 1 | 0.5 | 3.0 | - | - | - | - | 1 | - | - | - | - |
| 11/27 | NE | 1 | 1 | 11 | 11 | 0 | - | - | - | - | - | - | 1 | - | - | - | - |
| 12/5 | IND | 1 | 1 | 8 | 8 | 0 | - | - | - | - | - | - | - | - | - | - | - |
| 12/11 | at SF | 1 | 1 | 5 | 5 | 0 | - | - | - | - | - | - | - | - | - | - | - |
| 12/17 | MIA | 1 | 1 | 3 | 3 | 0 | - | - | - | - | - | - | - | - | - | - | - |
| 12/24 | at NE | 1 | 1 | 7 | 5 | 2 | - | - | - | - | - | - | - | - | - | - | - |
| 1/1 | BUF | 1 | 1 | 6 | 4 | 2 | - | - | - | - | - | - | - | - | - | - | - |
| 2016 | Totals | 13 | 9 | 76 | 64 | 12 | 1.0 | 7.0 | 0 | 0 | 0 | 0 | 3 | 0 | 0 | 0 | 0 |



NEWYORKJETS.com • @NYJETS • @NYJETSPR DO 2018 NEW YORK JETS MEDIA GUIDE



PRO CAREER

• Second-year tight end who joined the Jets as a fifth-round selection in the 2017 NFL Draft...Did not appear in a game as a rookie as he was inactive and did not play for the first eight weeks before being placed on injured reserve.

SEASON-BY-SEASON REVIEW

2017 NEW YORK JETS

(GP|GS|DNP|IA): 0|0|1|7

Did not appear in a game as a rookie, dressing at CLV (10/8) but did not play...Placed on injured reserve after Week Eight.

OFF THE FIELD

• Earned undergraduate degree in parks, recreation & tourism management in December 2016.

• Participated in the Jets PLAY 60 Character Camp, where Jets rookies taught young fans the value of good character.

CAREER TRANSACTIONS

- 10/31/17, NYJ, IR
- 04/29/17, NYJ, D5a (150)

FOLLOW JORDAN

JordanLeggett16

(O) @jordanleggett16

BEFORE THE NFL

• Appeared in 51 games (38 starts) over four years at Clemson... Two-time Mackey Award finalist who finished his career with 112 receptions for 1,598 yards and 18 touchdowns, all of which are the most in school history by a tight end...Member of Clemson's 2016 National Championship Team and was also an ACC champion during the 2015 and 2016 seasons...As a senior, started all 15 games on way to earning second-team All-America honors and first-team All-ACC as well as being named a finalist for the John Mackey Award...Posted 46 receptions for 736 yards and seven touchdowns...Set Clemson single-season record for receiving yardage by a tight end in the ACC Championship Game.

• As a junior, started all 15 games on way to being named a secondteam All-American as well as first-team All-ACC...Also was one of three finalists for the John Mackey Award...Finished third on the team with 40 catches for 525 yards and a team-high eight touchdowns... Notched his eighth touchdown reception against Alabama in the National Championship Game to tie the school single-season record by a tight end...Also was the first Tiger tight end with a touchdown reception in five consecutive games.

• At Navarre (FL) HS, rated as the No. 7 tight end in the nation and No. 76 player in Florida by ESPN...No. 13 tight end in the nation and No. 83 player in Florida by Rivals.com...PrepStar All-Southeast Region selection...No. 18 tight end in the nation by MaxPreps...Caught 45 passes for 608 yards and three touchdowns as a junior.



2018 NEW YORK JETS MEDIA GUIDE NEWYORKJETS.com • @NYJETS • @NYJETSPR





HEIGHT: 6-5 » WEIGHT: 318 » AGE: 27 (as of opening weekend) » HOW ACQUIRED: Unrestricted FA (WAS), 2018 » NFL EXP: 5th • JETS: 1st HOMETOWN: Elkhorn, NE » HIGH SCHOOL: Elkhorn (NE)» COLLEGE: Nebraska

FOLLOW SPENCER

@slong_61

O @spencerlong61

PRO CAREER

• Fifth-year offensive lineman who joined the Jets this offseason after entering the league as a third-round selection (2014) by WAS... Has appeared at center and left guard for an offense that has ranked top five in total offense over his three seasons as a starter.

• Last season (2017), started the first six games of the season at center, before appearing in one of the next four contests...Placed on injured reserve (11/21) for the remainder of the season after Week 10...Following his departure from the lineup, offense saw the per game numbers in total offense, rushing yards and passing yards drop in the 10 games he did not start.

| | | | CAR | EER STAT | ISTICS |
|--------|---------------------|----|-----|----------|--------|
| Year | Team | GP | GS | Off PT | ST PT |
| 2014 | WAS | 5 | 0 | 1.51 | 5.59 |
| 2015 | WAS | 13 | 13 | 79.26 | 13.40 |
| 2016 | WAS | 15 | 12 | 75.84 | 15.31 |
| 2017 | WAS | 7 | 6 | 39.22 | 5.88 |
| Career | [.] Totals | 40 | 31 | 49.19 | 9.95 |

OFF THE FIELD

• Member of the state championship baseball team at Elkhorn (NE) HS in 2008.

• Father, Doug, is a neurosurgeon and mother, Ann, is chemist... Both he and his twin brother, Jake, a tight end at Nebraska, took the MCAT during their senior playing season...One of 16 football studentathletes to earn prestigious National Football Foundation Scholar-Athlete Award, whose postgraduate scholarship he intends to put toward medical school.

• A three-time Academic All-Big Ten selection and was a Capital One/CoSIDA first-team Academic All-American in 2013.

CAREER TRANSACTIONS

- 03/18/18, NYJ, Signed, UFA (WAS)
- 11/21/17, WAS, IR
- 05/09/14, WAS, D3b (79





SPENCER LONG

SEASON-BY-SEASON REVIEW

2017 WAS

(GP|GS|DNP|IA): 7|6|0|3

Started the first six games of the season at center, before appearing in one of the next four contests...Placed on injured reserve (11/21) for the remainder of the season after Week 10...Following his departure from the lineup, offense saw the per game numbers in total offense, rushing yards and passing yards drop in the 10 games he did not start. **SEASON HIGHLIGHTS: (9/24 vs. OAK)**...In a 17-point win, helped block for an offense that produced 472 total yards, a season high, as they held the ball for 38:06.

2016 WAS

(GP|GS|DNP|IA): 15|12|0|1

Appeared in 15 games, starting at center for 12 of the final 13 contests...Part of an offensive line that helped block for the NFL's third-ranked total offense (403.4 per game) as they finished second in net passing yards (297.4 per game), fourth in fewest sacks allowed (23), fifth in completion percentage (67.1%) and ninth in yards per carry average (4.47). **SEASON HIGHLIGHTS: (11/24 at DAL)**...Helped block for an offense that registered 505 total yards, the second 500-yard performance in five days and the third in his last four games. **(11/20 vs. GB)**...Part of an offensive helped produced 515 total yards, including a 300-yard passer, 100-yard rusher and two 100-yard receivers. **(10/30 at CIN)**...Helped Kirk Cousins establish a career high with 458 yards passing, part of a season-high 546 total yards in the overtime tie.

2015 WAS

(GP|GS|DNP|IA): 13|13|0|3

Started 13 games at left guard and was inactive for three contests...

Helped block for an offense that finished 10th in the league in points per game (24.3) while also leading the league in completion percentage (69.5%). **POSTSEASON HIGHLIGHTS: (WILD CARD: 1/10 vs. GB)**...Started at left guard in his first postseason game...Part of an offensive line that helped Kirk Cousins pass for 329 yards. **SEASON HIGHLIGHTS: (11/15 vs. NO)**...Blocked for an offense that produced 47 points and 510 net yards, including 301 passing and 209 rushing, one of just 13 300/200 games in the NFL the last five seasons. **(10/4 vs. PHI)**...After missing the first three weeks of the season, made his first career NFL start at left guard, helping the offense drive 90 yards on its final possession for the come-from-behind win.

2014 WAS

(GP|GS|DNP|IA): 5|0|2|9

Appeared in five games on offense and special teams as a rookie. **SEASON HIGHLIGHTS: (9/21 at PHI)**...Made his NFL debut on special teams.

BEFORE THE NFL

• Entered Nebraska as a walk-on, starting all 33 career games in which he played...As a senior (2013), started the first six games at right guard before suffering a knee injury...A consensus first-team All-Big Ten honoree as a junior (2012) after starting every game at right guard and helping the offense lead the Big Ten in both rushing offense and total offense...Earned second-team All-American honors from the Associated Press and Walter Camp.

• Attended Elkhorn (NE) HS, where he helped the school to a 7-3 record in their first season of Class A participation in 2008...Was an honorable-mention all-area selection.





PRO CAREER

• Sixth-year linebacker who entered the league as an undrafted free agent with KC (2013) joining the Jets via the IND practice squad (2015)...For his career, has played in 50 games (10 starts), posting 62 tackles, 2.5 sacks, two passes defensed and a forced fumble.

• Has registered 43 special teams tackles in his career, including 31 over the past two season, the second most on the team...According to Radar360, ranks in the top 10 in the league in total special teams tackles since 2016.

• Last season (2017), saw action in 14 games and led the team in tackles for loss (12) and finished second in quarterback hits (20), while also posting career highs in starts (nine), tackles (48), sacks (1.5) and passes defensed.

CAREER TRANSACTIONS

- 03/09/17, NYJ, Re-Signed, UFA
- 11/24/15, NYJ, Signed, FA (IND)
- 10/31/15, IND, Signed, Practice Squad
- 10/14/15, TB, Waived
- 10/08/15, TB, IR
- 09/22/15, TB, Signed, FA
- 09/09/15, KC, Released
- 11/30/13, KC, Signed from Practice Squad
- 09/26/13, KC, Signed, Practice Squad
- 09/24/13, KC, Waived
- 05/01/13, KC, Signed, Undrafted FA

FOLLOW JOSH

@joshmartin95

(O) @joshmartin95

OFF THE FIELD

• Served as the NFL's Person Finance Bootcamp Player Amdavidador

• On the Harlem School of the Arts Board of Directors, aiming to increase access to arts education.

• Involved with Project Rousseau, aiming to empower youth in communities with the greatest need to reach their full potential and pursue higher education.

SEASON-BY-SEASON REVIEW

2017 NEW YORK JETS

(GP|GS|DNP|IA): 14|9|0|2

Established career highs in almost every major defensive category after he saw action in 14 games (nine starts) and led the team in tackles for loss (12) and finished second in quarterback hits (20)...Also posted career highs in tackles (48), sacks (1.5) and passes defensed... Added 17 tackles on special teams, the third-highest total on the team. **SEASON HIGHLIGHTS: (12/24 vs. LAC)**...Recorded four tackles (including two for loss) and two quarterback hits. **(12/3 vs. KC)**... Tallied a tackle, three quarterback hits, a pass defensed and three special teams tackles in the victory. **(10/26 vs. CAR)**...Posted a new career high in tackles for a game with seven (including one for loss) while adding two quarterback hits.

(10/22 at MIA)...Recorded the first full sack of his career when he brought down Jay Cutler in the second quarter...Finished with five tackles. (9/10 at BUF)...Recorded five tackles, including a career-high four for loss, and a half-sack.

| | | | | | | | | | | | | | C | AREE | R ST | ATIS | FICS |
|-------|-------------|----|----|----|----|----|-----|------|-----|-----|----|----|----|------|------|------|-------------|
| Year | Team | GP | GS | TT | S | Α | Sk | Yds | Int | Yds | Lg | TD | PD | FF | FR | Yds | TD |
| 2013 | KC | 5 | 1 | 9 | 8 | 1 | 0.0 | 0.0 | 0 | 0 | 0 | 0 | 0 | 1 | 0 | 0 | 0 |
| 2014 | KC | 14 | 0 | 5 | 2 | 3 | 0.5 | 0.0 | 0 | 0 | 0 | 0 | 0 | 0 | 0 | 0 | 0 |
| 2015 | TB IND Jets | 2 | 0 | 0 | 0 | 0 | 0.0 | 0.0 | 0 | 0 | 0 | 0 | 0 | 0 | 0 | 0 | 0 |
| 2016 | Jets | 15 | 0 | 0 | 0 | 0 | 0.5 | 6.0 | 0 | 0 | 0 | 0 | 0 | 0 | 0 | 0 | 0 |
| 2017 | Jets | 14 | 9 | 48 | 23 | 25 | 1.5 | 8.0 | 0 | 0 | 0 | 0 | 2 | 0 | 0 | 0 | 0 |
| Caree | er Totals | 50 | 10 | 62 | 33 | 29 | 2.5 | 14.0 | 0 | 0 | 0 | 0 | 2 | 1 | 0 | 0 | 0 |

ADDITIONAL STATISTICS

Special Teams Tackles: 42 (Career): 16 (2017), 14 (2016); 10 (2014); 3 (2013) **Special Teams Forced Fumbles:** 1 (Career): 1 (2013)



JOSH MARTIN

BEFORE THE NF

2016 NEW YORK JETS

(GP|GS|DNP|IA): 15|0|0|1

Played in a career-high 15 games and recorded his second-career halfsack...Led team with 14 special teams tackles. **SEASON HIGHLIGHTS: (11/6 at MIA)**...Recorded his first half-sack as a Jet when he and LB Lorenzo Mauldin brought down Ryan Tannehill for a loss of 12 yards on the final play of the first half, taking MIA out of field goal range.

2015 TB•IND•NEW YORK JETS

IETS (GPIGSIDNPIIA): 2101016

Began the 2015 season with TB, appearing in two games before being placed on injured reserve (10/8) and being waived (10/14)...Signed with the IND practice squad (10/31) before signing to the Jets active roster (11/24) and spending the final six weeks inactive.

2014 KC

(GP|GS|DNP|IA): 14|0|0|2

Registered 14 tackles and a half-sack in 14 games played. **SEASON HIGHLIGHTS:** (11/20 at OAK)...Recorded his first-career half-sack when he and LB Dee Ford brought down Derek Carr for a loss of nine yards.

2013 KC

(GP|GS|DNP|IA): 5|1|0|3

Started his rookie season inactive for the first three games before being signed to the practice squad...After being activated in Week 12, he made his NFL debut against DEN (12/1)...Saw action in five games (one start), registering 12 tackles (11 solo). **SEASON HIGHLIGHTS: (12/29 at SD)**...Made his first career start and posted six tackles (five solo) on defense.

• In 30 games at Columbia, recorded 140 tackles, 29.5 tackles for loss, 17.5 sacks, two forced fumbles, five fumble recoveries and two passes defensed...In his final season (2012), earned first-team Alllvy League honors after registering 50 tackles (29 solo), 11.5 tackles for loss, five fumble recoveries and 6.5 sacks...Received second-team All-lvy League honors again after his junior year after tallying 63 tackles (39 solo), 13.0 tackles for loss, 7.0 sacks, one forced fumble, one blocked kick and two passes defensed.

• Earned all-conference honors on offense and defense as a senior at Cherokee Trail (CO) HS in addition to being a two-time honorable mention academic all-conference and all-state selection.

| | | | | | | | | | | | | | 201 | 17 NE | W YC | ORK J | ETS |
|-------|--------|------|-------|----|----|----|-----|-----|-----|-----|----|----|-----|-------|------|-------|-----|
| Date | Орр | GP | GS | TT | S | A | Sk | Yds | Int | Yds | Lg | TD | PD | FF | FR | Yds | TD |
| 9/10 | at BUF | 1 | 0 | 5 | 4 | 1 | 0.5 | 3.0 | - | - | - | - | - | - | - | - | - |
| 9/17 | at OAK | 1 | 1 | 3 | 1 | 2 | - | - | - | - | - | - | - | - | - | - | - |
| 9/24 | MIA | 1 | 0 | 1 | 0 | 1 | - | - | - | - | - | - | - | - | - | - | - |
| 10/1 | JAX | INAC | CTIVE | | | | | | | | | | | | | | |
| 10/8 | at CLV | INAC | CTIVE | | | | | | | | | | | | | | |
| 10/15 | NE | 1 | 0 | 1 | 0 | 1 | - | - | - | - | - | - | - | - | - | - | - |
| 10/22 | at MIA | 1 | 0 | 5 | 3 | 2 | 1.0 | 5.0 | - | - | - | - | - | - | - | - | - |
| 10/29 | ATL | 1 | 1 | 1 | 1 | 0 | - | - | - | - | - | - | - | - | - | - | - |
| 11/2 | BUF | 1 | 1 | 1 | 0 | 1 | - | - | - | - | - | - | - | - | - | - | - |
| 11/12 | at TB | 1 | 1 | 4 | 2 | 2 | - | - | - | - | - | - | 1 | - | - | - | - |
| 11/26 | CAR | 1 | 1 | 7 | 4 | 3 | - | - | - | - | - | - | - | - | - | - | - |
| 12/3 | KC | 1 | 0 | 1 | 0 | 1 | - | - | - | - | - | - | 1 | - | - | - | - |
| 12/10 | at DEN | 1 | 1 | 4 | 2 | 2 | - | - | - | - | - | - | - | - | - | - | - |
| 12/17 | at NO | 1 | 1 | 4 | 2 | 2 | - | - | - | - | - | - | - | - | - | - | - |
| 12/24 | LAC | 1 | 1 | 7 | 2 | 5 | - | - | - | - | - | - | - | - | - | - | - |
| 12/31 | at NE | 1 | 1 | 4 | 2 | 2 | - | - | - | - | - | - | - | - | - | - | - |
| 2017 | Totals | 14 | 9 | 48 | 23 | 25 | 1.5 | 8.0 | 0 | 0 | 0 | 0 | 2 | 0 | 0 | 0 | 0 |

JOSH MARTIN



2016 NEW YORK JETS

| Date | Орр | GP | GS | TT | S | Α | Sk | Yds | Int | Yds | Lg | TD | PD | FF | FR | Yds | TD |
|-------|--------|------|------|----|---|---|-----|-----|-----|-----|----|----|----|----|----|-----|----|
| 9/11 | CIN | 1 | 0 | - | - | - | - | - | - | - | - | - | - | - | - | - | - |
| 9/15 | at BUF | 1 | 0 | - | - | - | - | - | - | - | - | - | - | - | - | - | - |
| 9/25 | at KC | 1 | 0 | - | - | - | - | - | - | - | - | - | - | - | - | - | - |
| 10/2 | SEA | 1 | 0 | - | - | - | - | - | - | - | - | - | - | - | - | - | - |
| 10/9 | at PIT | 1 | 0 | - | - | - | - | - | - | - | - | - | - | - | - | - | - |
| 10/17 | at ARZ | 1 | 0 | - | - | - | - | - | - | - | - | - | - | - | - | - | - |
| 10/23 | BLT | 1 | 0 | - | - | - | - | - | - | - | - | - | - | - | - | - | - |
| 10/30 | at CLV | 1 | 0 | - | - | - | - | - | - | - | - | - | - | - | - | - | - |
| 11/6 | at MIA | 1 | 0 | - | - | - | 0.5 | 6.0 | - | - | - | - | - | - | - | - | - |
| 11/13 | LA | INAC | TIVE | | | | | | | | | | | | | | |
| 11/27 | NE | 1 | 0 | - | - | - | - | - | - | - | - | - | - | - | - | - | - |
| 12/5 | IND | 1 | 0 | - | - | - | - | - | - | - | - | - | - | - | - | - | - |
| 12/11 | at SF | 1 | 0 | - | - | - | - | - | - | - | - | - | - | - | - | - | - |
| 12/17 | MIA | 1 | 0 | - | - | - | - | - | - | - | - | - | - | - | - | - | - |
| 12/24 | at NE | 1 | 0 | - | - | - | - | - | - | - | - | - | - | - | - | - | - |
| 1/1 | BUF | 1 | 0 | - | - | - | - | - | - | - | - | - | - | - | - | - | - |
| 2016 | Totals | 15 | 0 | 0 | 0 | 0 | 0.5 | 6.0 | 0 | 0 | 0 | 0 | 0 | 0 | 0 | 0 | 0 |

2015 TB•IND•NEW YORK JETS

| Date | Орр | GP | GS | TT | S | A | Sk | Yds | Int | Yds | Lg | TD | PD | FF | FR | Yds | TD |
|-------|-------------|-----|-------|-------|---|---|-----|-----|-----|-----|----|----|----|----|----|-----|----|
| 9/13 | TB vs. TEN | NOT | WITH | TEAM | | | | | | | | | | | | | |
| 9/20 | TB at NO | NOT | WITH | TEAM | | | | | | | | | | | | | |
| 9/27 | TB at HST | 1 | 0 | - | - | - | - | - | - | - | - | - | - | - | - | - | - |
| 10/4 | TB vs CAR | 1 | 0 | - | - | - | - | - | - | - | - | - | - | - | - | - | - |
| 10/11 | TB vs. JAX | NOT | WITH | TEAM | | | | | | | | | | | | | |
| 10/25 | TB at WAS | NOT | WITH | TEAM | | | | | | | | | | | | | |
| 11/2 | IND at CAR | PRA | CTICE | SQUAD | | | | | | | | | | | | | |
| 11/8 | IND vs. DEN | PRA | CTICE | SQUAD | | | | | | | | | | | | | |
| 11/22 | IND at ARZ | PRA | CTICE | SQUAD | | | | | | | | | | | | | |
| 11/29 | NYJ vs. MIA | INA | CTIVE | | | | | | | | | | | | | | |
| 12/6 | NYJ at NYG | INA | CTIVE | | | | | | | | | | | | | | |
| 12/13 | NYJ vs. TEN | INA | CTIVE | | | | | | | | | | | | | | |
| 12/19 | NYJ at DAL | INA | CTIVE | | | | | | | | | | | | | | |
| 12/27 | NYJ vs. NE | INA | CTIVE | | | | | | | | | | | | | | |
| 1/3 | NYJ at BUF | INA | CTIVE | | | | | | | | | | | | | | |
| 2015 | Totals | 2 | 0 | 0 | 0 | 0 | 0.0 | 0.0 | 0 | 0 | 0 | 0 | 0 | 0 | 0 | 0 | 0 |

| | | | | | | CAREE | RSACKS |
|----------|------------|-----|-----|----------|----------------|--------------------|--------|
| Date | Орр | Qtr | Dwn | Last LOS | Quarterback | Shared | Yds |
| 12/14/14 | KC vs. OAK | 4 | 3 | 0AK 15 | Derek Carr | LB Dee Ford | 9 |
| 11/06/16 | NYJ at MIA | 2 | 2 | NYJ 44 | Ryan Tannehill | LB Lorenzo Mauldin | 12 |
| 09/10/17 | NYJ at BUF | 2 | 2 | NYJ 46 | Tyrod Taylor | LB Demario Davis | 3 |
| 10/22/17 | NYJ at MIA | 2 | 2 | MIA 45 | Jay Cutler | - | 5 |
| | | | | | | | UMBLES |

| Date | Орр | Qtr | Dwn | Last LOS | Fumbled | Forced | Recovered | Yds |
|----------|-----------|-----|-----|----------|-----------------|--------|-------------------|-----|
| 12/15/13 | KC at OAK | 3 | ST | Kickoff | RB Taiwan Jones | Martin | S Husain Abdullah | 0 |

JOSH MARTIN



2014 KANSAS CITY CHIEFS

| | | | _ | | _ | _ | | | _ | _ | _ | | | | | | |
|-------|--------|------|------|----|---|---|-----|-----|-----|-----|----|----|----|----|----|-----|----|
| Date | Орр | GP | GS | TT | S | Α | Sk | Yds | Int | Yds | Lg | TD | PD | FF | FR | Yds | TD |
| 9/7 | vs TEN | 1 | 0 | - | - | - | - | - | - | - | - | - | - | - | - | - | - |
| 9/14 | at DEN | 1 | 0 | - | - | - | - | - | - | - | - | - | - | - | - | - | - |
| 9/21 | at MIA | 1 | 0 | - | - | - | - | - | - | - | - | - | - | - | - | - | - |
| 9/29 | vs NE | 1 | 0 | 1 | 1 | 0 | - | - | - | - | - | - | - | - | - | - | - |
| 10/5 | at SF | 1 | 0 | 2 | 0 | 2 | - | - | - | - | - | - | - | - | - | - | - |
| 10/19 | at SD | 1 | 0 | 1 | 1 | 0 | - | - | - | - | - | - | - | - | - | - | - |
| 10/26 | vs SL | 1 | 0 | - | - | - | - | - | - | - | - | - | - | - | - | - | - |
| 11/2 | vs NYJ | INAC | TIVE | | | | | | | | | | | | | | |
| 11/9 | at BUF | INAC | TIVE | | | | | | | | | | | | | | |
| 11/16 | vs SEA | 1 | 0 | - | - | - | - | - | - | - | - | - | - | - | - | - | - |
| 11/20 | at OAK | 1 | 0 | 1 | 0 | 1 | 0.5 | 0.0 | - | - | - | - | - | - | - | - | - |
| 11/30 | vs DEN | 1 | 0 | - | - | - | - | - | - | - | - | - | - | - | - | - | - |
| 12/7 | at ARZ | 1 | 0 | - | - | - | - | - | - | - | - | - | - | - | - | - | - |
| 12/14 | vs OAK | 1 | 0 | - | - | - | - | - | - | - | - | - | - | - | - | - | - |
| 12/21 | at PIT | 1 | 0 | - | - | - | - | - | - | - | - | - | - | - | - | - | - |
| 12/28 | vs SD | 1 | 0 | - | - | - | - | - | - | - | - | - | - | - | - | - | - |
| 2014 | Totals | 14 | 0 | 5 | 2 | 3 | 0.5 | 0.0 | 0 | 0 | 0 | 0 | 0 | 0 | 0 | 0 | 0 |

2013 KANSAS CITY CHIEFS

| Date | Орр | GP | GS | TT | S | Α | Sk | Yds | Int | Yds | Lg | TD | PD | FF | FR | Yds | TD |
|--------|--------|------|---------|-------|---|---|-----|-----|-----|-----|----|----|----|----|----|-----|----|
| 9/8 | at JAX | INAC | CTIVE | | | | | | | | | | | | | | |
| 9/15 | DAL | INAC | CTIVE | | | | | | | | | | | | | | |
| 9/19 | at PHI | INAC | CTIVE | | | | | | | | | | | | | | |
| 9/29 | NYG | PRA | CTICE S | SQUAD | | | | | | | | | | | | | |
| 10/6 | at TEN | PRA | CTICE S | SQUAD | | | | | | | | | | | | | |
| 10/13 | OAK | PRA | CTICE S | SQUAD | | | | | | | | | | | | | |
| 10/20 | HST | PRA | CTICE S | SQUAD | | | | | | | | | | | | | |
| 10/27 | CLV | PRA | CTICE S | SQUAD | | | | | | | | | | | | | |
| 11/3 | at BUF | PRA | CTICE S | SQUAD | | | | | | | | | | | | | |
| 11/17 | at DEN | PRA | CTICE S | SQUAD | | | | | | | | | | | | | |
| 11/24 | SD | PRA | CTICE S | SQUAD | | | | | | | | | | | | | |
| 12/1 | DEN | 1 | 0 | - | - | - | - | - | - | - | - | - | - | - | - | - | - |
| 12/8 | at WAS | 1 | 0 | - | - | - | - | - | - | - | - | - | - | - | - | - | - |
| 12/15 | at OAK | 1 | 0 | - | - | - | - | - | - | - | - | - | - | 1 | - | - | - |
| 12/22 | IND | 1 | 0 | 3 | 3 | 0 | - | - | - | - | - | - | - | - | - | - | - |
| 12/29 | at SD | 1 | 1 | 6 | 5 | 1 | - | - | - | - | - | - | - | - | - | - | - |
| 2013 | Totals | 5 | 1 | 9 | 8 | 1 | 0.0 | 0.0 | 0 | 0 | 0 | 0 | 0 | 1 | 0 | 0 | 0 |
| Postse | eason | | | | | | | | | | | | | | | | |
| Date | Орр | GP | GS | TT | S | A | Sk | Yds | Int | Yds | Lg | TD | PD | FF | FR | Yds | TD |
| 1/4 | at IND | 1 | 0 | - | - | - | - | - | - | - | - | - | - | - | - | - | - |
| Totals | 5 | 1 | 0 | 0 | 0 | 0 | 0.0 | 0.0 | 0 | 0 | 0 | 0 | 0 | 0 | 0 | 0 | 0 |



PRO CAREER

• Second-year safety who joined the Jets as a second-round selection in the 2017 NFL Draft...Started all 16 games in his rookie season, finishing second among all rookie defensive backs in tackles (stats according to NFL.com).

• Last season (2017), totaled 76 tackles, three passes defensed and a forced fumble, while tying the team lead of two interceptions, the sixth-most among rookies last season...Along with fellow rookie safety Jamal Adams, finished first and second in the league among rookie defensive backs in total tackles (stats according to NFL.com).

| | | CAREE | R BESTS |
|--------------------|-----|------------------|----------|
| Category | No. | Орр | Date |
| Tackles | 7 | 4x, last vs. CAR | 11/26/17 |
| Interceptions | 1 | 2x, last at MIA | 10/22/17 |
| Interception Yards | 32 | at MIA | 10/22/17 |
| Passes Defensed | 1 | 3x, last at MIA | 10/22/17 |
| Forced Fumbles | 1 | vs. BUF | 11/02/17 |
| Longest INT Return | 32 | at MIA | 10/22/17 |

OFF THE FIELD

• Graduated with a degree in African American studies, forgoing an invitation to the NFL Draft to keep a promise to his mother of walking across the stage at his graduation ceremony.

- Inducted in the Space Coast Hall of Fame in 2018, recognizing him as one of Brevard County's (FL) most outstanding athletes.
- Participated in the Jets PLAY 60 Character Camp, where Jets rookies taught young fans the value of good character.

FOLLOW MARCUS

@alldayMAYE

(O) @alldaymaye_

SEASON-BY-SEASON REVIEW

2017 NEW YORK JETS (GP|GS|DNP|IA): 16|16|0|0

Started all 16 games as a rookie, finishing fourth on the team (second among defensive backs) in tackles (76) and tied for first (tied for sixth among rookies) in interceptions (two)...Added three passes defensed and a forced fumble...Along with fellow rookie safety Jamal Adams, finished first and second in the league among rookie defensive backs in total tackles (stats according to NFL.com). SEASON HIGHLIGHTS: (11/2 vs. BUF)...Recorded his first-career forced fumble late in the third guarter, which helped set up an Adams fumble recovery. (10/22 at MIA)...Intercepted a Matt Moore pass and returned it 32 yards, setting up a TE Austin Seferian-Jenkins touchdown. (10/8 at CLV)...Recorded his first career interception, stepping in front of a DeShone Kizer pass in the endzone. (10/1 vs. JAX)...Started at safety for a Jets secondary that limited JAX to 136 net passing yards and held Blake Bortles to a 52.1 passer rating. (9/24 vs. MIA)...Contributed to a secondary that, prior to MIA's final drive, limited the MIA wide receiving corps to just 13 catches on 25 targets and held QB Jay Cutler to a 46.8 passer rating with one interception. (9/17 at OAK)...Led the Jets secondary for the second consecutive week with seven tackles (six solo). (9/10 at BUF)... Started in his NFL debut, logging seven tackles while contributing to a secondary that limited BUF wide receivers to just four receptions.

CAREER TRANSACTIONS

• 04/28/17, NYJ, D2 (39)

| | | | | | | | | | | | | | C | AREE | R ST | | ГICS |
|-------|----------|----|----|----|----|----|-----|-----|-----|-----|----|----|----|------|------|-----|------|
| Year | Team | GP | GS | TT | S | Α | Sk | Yds | Int | Yds | Lg | TD | PD | FF | FR | Yds | TD |
| 2017 | Jets | 16 | 16 | 76 | 60 | 16 | 0.0 | 0.0 | 2 | 44 | 32 | 0 | 3 | 1 | 0 | 0 | 0 |
| Caree | r Totals | 16 | 16 | 76 | 60 | 16 | 0.0 | 0.0 | 2 | 44 | 32 | 0 | 3 | 1 | 0 | 0 | 0 |

Special Teams Tackles: 1(career): 1 (2017)





BEFORE THE NFL

• Appeared in 45 games (32 starts) over four years at Florida... Recorded 210 tackles (7.0 for loss), seven forced fumbles, two fumble recoveries, five interceptions, 17 passes defensed and a sack...As a senior, named second-team All-SEC after starting the first nine games of the season before suffering a season-ending shoulder injury...Totaled 50 tackles (1.5 for loss), one interception and a sack in addition to his six passes defensed.

• Recorded four interceptions and 45 tackles during his senior season at Holy Trinity (FL) HS...Also played running back for the Tigers, rushing for 712 yards and nine touchdowns as a senior...Rated a four-star prospect by ESPN, Scout.com and Rivals.com... Ranked the No. 5 safety in the country and the No. 70 player overall by Rivals. com...Ranked the No. 13 player in the state of Florida by Rivals.com... Competed in the Under Armour All-America Game.




2017 NEW YORK JETS

| | _ | | | | - | - | | | - | | - | | | | | | |
|-------|--------|----|----|----|----|----|-----|-----|-----|-----|----|----|----|----|----|-----|----|
| Date | Орр | GP | GS | TT | S | A | Sk | Yds | Int | Yds | Lg | TD | PD | FF | FR | Yds | TD |
| 9/10 | at BUF | 1 | 1 | 7 | 4 | 3 | - | - | - | - | - | - | - | - | - | - | - |
| 9/17 | at OAK | 1 | 1 | 7 | 6 | 1 | - | - | - | - | - | - | - | - | - | - | - |
| 9/24 | MIA | 1 | 1 | - | - | - | - | - | - | - | - | - | - | - | - | - | - |
| 10/1 | JAX | 1 | 1 | 5 | 5 | 0 | - | - | - | - | - | - | 1 | - | - | - | - |
| 10/8 | at CLV | 1 | 1 | 4 | 3 | 1 | - | - | 1 | 12 | 12 | - | 1 | - | - | - | - |
| 10/15 | NE | 1 | 1 | 6 | 4 | 2 | - | - | - | - | - | - | - | - | - | - | - |
| 10/22 | at MIA | 1 | 1 | 7 | 3 | 4 | - | - | 1 | 32 | 32 | - | 1 | - | - | - | - |
| 10/29 | ATL | 1 | 1 | 5 | 4 | 1 | - | - | - | - | - | - | - | - | - | - | - |
| 11/2 | BUF | 1 | 1 | 1 | 1 | 0 | - | - | - | - | - | - | - | 1 | - | - | - |
| 11/12 | at TB | 1 | 1 | 4 | 4 | 0 | - | - | - | - | - | - | - | - | - | - | - |
| 11/26 | CAR | 1 | 1 | 7 | 6 | 1 | - | - | - | - | - | - | - | - | - | - | - |
| 12/3 | KC | 1 | 1 | 5 | 4 | 1 | - | - | - | - | - | - | - | - | - | - | - |
| 12/10 | at DEN | 1 | 1 | 5 | 5 | 0 | - | - | - | - | - | - | - | - | - | - | - |
| 12/17 | at NO | 1 | 1 | 5 | 4 | 1 | - | - | - | - | - | - | - | - | - | - | - |
| 12/24 | LAC | 1 | 1 | 6 | 5 | 1 | - | - | - | - | - | - | - | - | - | - | - |
| 12/31 | at NE | 1 | 1 | 2 | 2 | 0 | - | - | - | - | - | - | - | - | - | - | - |
| 2017 | Totals | 16 | 16 | 76 | 60 | 16 | 0.0 | 0.0 | 2 | 44 | 32 | 0 | 3 | 1 | 0 | 0 | 0 |

CAREER FUMBLES

| Date | Орр | Qtr | Dwn | Last LOS | Fumbled | Forced | Recovered | Yds |
|----------|-------------|-----|-----|----------|-----------------|--------|---------------|-----|
| 11/02/17 | NYJ vs. BUF | 3 | 3 | BUF 46 | TE Nick O'Leary | Maye | S Jamal Adams | 0 |

| | | | | | | CAREER INTERCI | EPTIONS |
|----------|------------|-----|-----|----------|---------------|-------------------|---------|
| Date | Орр | Qtr | Dwn | Last LOS | Quarterback | Target | Yds |
| 10/08/17 | NYJ at CLV | 2 | 3 | NYJ 4 | DeShone Kizer | TE Seth DeValve | 12 |
| 10/22/17 | NYJ at MIA | 3 | 3 | NYJ 41 | Matt Moore | TE Anthony Fasano | 32 |



HEIGHT: 6-4 » WEIGHT: 218 » AGE: 39 (as of opening weekend) » HOW ACQUIRED: Free Agent, 2017 » NFL EXP: 16th • JETS: 2nd HOMETOWN: Jacksonville, TX » HIGH SCHOOL: Jacksonville » COLLEGE: Sam Houston State

PRO CAREER

• 16th-year quarterback who has appeared in 97 games (73 starts) after entering the league as a third-round selection by ARZ in the 2002 NFL Draft...Posted career marks of 17,168 yards on 60.4% passing with 97 touchdowns and 78 interceptions for a passer rating of 80.8...Added 1,056 yards rushing and 13 rushing touchdowns.

• Last season (2017), his first season with the Jets, was voted by his teammates as the 2017 Curtis Martin Team MVP after starting the first 13 games of the season before being placed on injured reserve... The 13 starts match his career best, initially set in 2004...Completed 267-of-397 passes for 2,926 yards and 18 passing touchdowns, setting career-highs in completions, completion percentage (67.3), yards, passing touchdowns and rushing touchdowns (five) while going 5-8 as a starter...His 67.3 competition percentage is the third-highest in franchise history...Through the 13 games he started, ranked third in the NFL in overall completion percentage and first half completion percentage (68.4) while leading the league in third-down completion percentage (69.4)...Also had a 100.0 guarterback rating in eight of his 13 games played this season...Set a franchise record for completion percentage over the first nine games of the season, connecting on 70.4 percent of his passes...Finished tied for second in the league in rushing touchdowns by a guarterback with five...Earned AFC Offensive Player of the Week honors after a 26-for-36, 331 yard, two rushing touchdown performance in a 38-31 win vs. KC (12/3).

• Became the first quarterback to win the Curtis Martin Team MVP Award since Chad Pennington in 2002...Also won the Kyle Clifton "Good Guy Award", given by the various departments at the Jets that interact with the players.

• In his final season with CHI (2013), posted a 13-to-1 touchdown-to-interception ratio, compiling a 109.0 passer rating in five starts while filling in Jay Cutler...His passer rating ranked third that season while his 66.5% completion percentage ranked sixth.

OFF THE FIELD

 \bullet Younger brother, Luke, played quarterback at Louisiana Tech and was a fourth-round pick of CLV in the 2004 NFL Draft, spending time with TB, JAX, ATL and NO.

• Awarded the Piccolo Award in CHI for the teammate that exemplifies courage, loyalty, teamwork, dedication and sense of humor similar to Brian Piccolo, a CHI running back who died from embryonal cell carcinoma at the age of 26.

• Named the CLV 2015 NFL Sportsmanship Award winner and was voted by the CLV media as the 2015 Dino Lucarelli Good Guy Award winner.

• Worked as an assistant football coach at Marvin Ridge (NC) HS in 2011 and 2012, serving as the scout team QB and cooked pancake breakfasts for players on Friday mornings.

FOLLOW JOSH

@JoshMcCown12

(O) @joshmccown12

SEASON-BY-SEASON REVIEW

2017 NEW YORK JETS

(GP|GS|DNP|IA): 13|13|0|0

Earned the 2017 Curtis Martin Team MVP Award from his teammates after posting career best in completion percentage, passing yards, passing touchdowns and rushing touchdowns...Started the first 13 games, matching his career best, before an injury ended his season... Completed 67.3% (the third highest percentage in franchise history) of his passes for 2,926 yards, 18 touchdowns and nine interceptions for a 94.5 passer rating (the fourth highest in franchise history)...Added 124 yards and a league-leading five touchdowns rushing, the most by a quarterback aged 35 or older since Steve Young registered six in 1998...Amassed eight 100+ passer rating performances, one of just eight quarterbacks in the league to do so...Led the league with a 69.4% completion percentage on third down, while his 101.0 passer rating on third down was fourth best. SEASON HIGHLIGHTS: (12/3 vs. KC) ... Named AFC Offensive Player of the Week, after registering his second-consecutive 300-yard passing performance...Finished with 331 yards and a touchdown...Added two rushing touchdowns, becoming the oldest guarterback with a multi-rushing touchdown game and the first guarterback, aged 37 years or older to register multiple rushing touchdown in a game since Steve Young did so vs. IND (10/18/98). (11/26 vs. CAR)...Threw for 307 yards, a 109.4 rating and three touchdowns, matching his season high. (11/12 at TB)...Became the oldest quarterback (38 years) to record a single-season best in touchdown passes, surpassing Y.A. Tittle, Roger Staubach, John Elway, Steve Young and Peyton, all of whom established a new career high at age 37...The pass, a 38-yard catch by WR Robby Anderson, was his 14th of the season. (11/2 vs. BUF)...Registered a 106.3 passer rating, the third consecutive week he recorded a rating of 100+, matching the longest streak of his career. (10/29 vs. ATL)...Completed 26-of-33 passes for 257 yards, two touchdowns and a 119.3 passer rating. (10/22 at MIA)... Established his season high with three touchdown passes, to three different receivers. (10/15 vs. NE)...Threw for a season-high 354 yards and two touchdowns. (10/8 at CLV)...Completed 92.3% (12 of 13) of his second half passes with two touchdowns en route to the come-frombehind victory. (10/1 vs. JAX)...Completed 10-of-11 pass attempts in the first half, marking his fourth straight week of completing over 70% of his passes in the first half. (9/24 vs. MIA)...In his first victory as a Jet, completed over 70% of his passes in the first half for the third consecutive week, finishing 11-of-14 for 198 yards with a touchdown and a 142.6 passer rating...For the game, completed 18-of-23 (78.3%) passes for 249 yards, a touchdown and a 126.3 rating, a season high and the third-best of his career. (9/17 at OAK)...Threw his first touchdown as a Jet on a 35-yard strike to WR Jermaine Kearse in the second



CAREER STATISTICS

| | | | | | Passing | | | | | | | | | | Rushing | | | | |
|-------|----------|-------|----|----|---------|-------|--------|--------|-----|----|-----|-----|-----|-------|---------|-------|-------|------|------|
| Year | Team | W/L | GP | GS | Att | Cmp | Pct | Yds | Y/A | TD | Int | Lg | Sk | Rate | Rush | Yds | Avg | Lg | TD |
| 2002 | ARZ | 0-0 | 2 | 0 | 18 | 7 | 38.9 | 66 | 3.7 | 0 | 2 | 26 | 5 | 10.2 | 1 | 20 | 20.0 | 20 | 0 |
| 2003 | ARZ | 1-2 | 10 | 3 | 166 | 95 | 57.2 | 1,018 | 6.1 | 5 | 6 | 37 | 25 | 70.3 | 28 | 158 | 5.6 | 15 | 1 |
| 2004 | ARZ | 6-7 | 14 | 13 | 408 | 233 | 57.1 | 2,511 | 6.2 | 11 | 10 | 48 | 31 | 74.1 | 36 | 112 | 3.1 | 12 | 2 |
| 2005 | ARZ | 3-3 | 9 | 6 | 270 | 163 | 60.4 | 1,836 | 6.8 | 9 | 11 | 49 | 18 | 74.9 | 29 | 139 | 4.8 | 12 | 0 |
| 2006 | DET | 0-0 | 2 | 0 | 0 | 0 | 0.0 | 0 | 0.0 | 0 | 0 | 0 | 0 | 0.0 | 0 | 0 | 0.0 | 0 | 0 |
| 2007 | OAK | 2-7 | 9 | 9 | 190 | 111 | 58.4 | 1,151 | 6.1 | 10 | 11 | 46t | 14 | 69.4 | 29 | 143 | 4.9 | 24 | 0 |
| 2008 | CAR | 0-0 | 2 | 0 | 0 | 0 | 0.0 | 0 | 0.0 | 0 | 0 | 0 | 0 | 0.0 | 4 | -3 | -0.8 | 0 | 0 |
| 2009 | CAR | 0-0 | 1 | 0 | 6 | 1 | 16.7 | 2 | 0.3 | 0 | 0 | 2 | 1 | 39.6 | 0 | 0 | 0.0 | 0 | 0 |
| 2011 | CHI | 1-1 | 3 | 2 | 55 | 35 | 63.6 | 414 | 7.5 | 2 | 4 | 49 | 7 | 68.3 | 12 | 68 | 5.7 | 28 | 0 |
| 2012 | CHI | 0-0 | 0 | 0 | 0 | 0 | 0.0 | 0 | 0.0 | 0 | 0 | 0 | 0 | 0.0 | 0 | 0 | 0.0 | 0 | 0 |
| 2013 | CHI | 3-2 | 8 | 5 | 224 | 149 | 66.5 | 1,829 | 8.2 | 13 | 1 | 80t | 11 | 109.0 | 13 | 69 | 5.3 | 20 | 1 |
| 2014 | ТВ | 1-10 | 11 | 11 | 327 | 184 | 56.3 | 2,206 | 6.7 | 11 | 14 | 56t | 36 | 70.5 | 25 | 127 | 5.1 | 16t | 3 |
| 2015 | CLV | 1-7 | 8 | 8 | 292 | 186 | 63.7 | 2,109 | 7.2 | 12 | 4 | 56 | 23 | 93.3 | 20 | 98 | 4.9 | 13 | 1 |
| 2016 | CLV | 0-3 | 5 | 3 | 165 | 90 | 54.5 | 1,100 | 6.7 | 6 | 6 | 54 | 18 | 72.3 | 7 | 21 | 3.0 | 7 | 0 |
| 2017 | Jets | 5-8 | 13 | 13 | 397 | 267 | 67.3 | 2,926 | 7.4 | 18 | 9 | 69t | 39 | 94.5 | 37 | 124 | 3.4 | 22 | 5 |
| Caree | r Totals | 18-43 | 97 | 73 | 2,518 | 1,521 | 60.4 1 | 17,168 | 6.8 | 97 | 78 | 80t | 228 | 80.8 | 241 | 1,076 | 4.5 | 28 | 13 |
| | | | | | | | | | | | | | | | ADD | ITION | AL ST | ATIS | TICS |

Receiving: 3rec-10yards (Career): 2-15 (2006); 1-(-5) (2004) Two-Point Conversions: 2 (Career): 1 (2011); 1 (2004)

Monday Night Record: 2-1 (Career): 0-1 (2015); 2-0 (2013) Thursday Record: 1-1 (Career): 1-0 (2017), 0-1 (2014)

quarter...Later connected with Kearse for another touchdown in the fourth quarter, finishing with 166 yards, two touchdowns and a passer rating of 113.1. **(9/10 at BUF)**...In Jets debut, completed 26-of-39 pass attempts for 187 yards, while adding a one-yard rushing touchdown.

2016 CLV

(GP|GS|DNP|IA): 5|3|2|9

Saw action in five games (three starts), throwing for 1,100 yards on 90-of-165 passing with six touchdowns and six interceptions. **SEASON HIGHLIGHTS: (11/27 vs. NYG)**...Surpassed 300-yard passing mark for second time on the season, completing 25-of-43 passes for 322 yards and one touchdown. **(10/30 vs. NYJ)**...Returned from injury, throwing for a season-high 341 yards and two touchdowns. **(9/18 vs. BLT)**... Made his first start of season, throwing for 260 yards and two touchdowns.

2015 CLV

(GP|GS|DNP|IA): 8|8|0|3

Started all eight games he played, completing 186-of-292 passes for 2,109 yards with 12 touchdowns and four interceptions for a 93.3 rating...Rushed for 98 yards on 20 carries...Led team in passing yards, as the team passed for 4,156 yards (fourth-most in club history)...His 1,154 passing yards during Weeks Three-Five set a CLV record during a three-game span...Also set a CLV record during overtime victory at BLT (10/11) with 457 passing yards (fourth-most by an NFL quarterback in 2015) and became only CLV quarterback with three consecutive 300-yard games (Weeks Three-Five). **SEASON HIGHLIGHTS: (11/1 vs. ARZ)**...Threw for 211 yards and a season-high three touchdowns. (10/11 at BLT)...In overtime win, became only quarterback in CLV history with three consecutive 300-yard games, completing 36-of-51 attempts (tying career-best) for career-high and team single-game record 457 yards with two touchdowns, zero interceptions and a 111.3 rating, earning AFC Offensive Player of the Week accolades.

MISCELLANEOUS RECORDS

2014 TB

(GP|GS|DNP|IA): 11|11|2|3

Started all 11 games he played in, completing 184-of-327 attempts for 2,206 yards (second-highest single-season total in career), 11 touchdowns and 14 interceptions...Added career-high three rushing touchdowns. **SEASON HIGHLIGHTS: (11/23 at CHI)**...Amassed a season-high 341 passing yards and one touchdown. **(11/9 vs. ATL)**...Completed 27-of-43 passes for 301 yards and two touchdowns.

2013 CHI

(GP|GS|DNP|IA): 8|5|8|0

Registered a career-best 109.0 rating (third-best in NFL) in eight games played (five starts), throwing for 1,829 yards and 13 touchdowns (including a career-long 80-yard touchdown pass to WR Alshon Jeffery)...Also led the NFL in interception percentage (0.4) and finished second in touchdown/interception ratio (13.0). SEASON HIGHLIGHTS: (12/9 vs. DAL)...In his final start of the season, established his career single-game highs with four touchdown passes and a 141.9 passer rating as he completed 75% of his passes for 348 yards, his third consecutive game with a 100+ rating and over 300 yards passing. [12/1 at MIN)...Threw for a season-high 355 yards and two touchdowns, including an 80-yard touchdown pass to Jeffrey, the longest passing play of his career. (11/24 at SL)...Completed a season high 76.6% of his passes for 352 yards and two touchdowns...Recorded his lone interception on the season when he was picked off by S Rodney McLeod. (11/4 at GB)...Made his first start since the end of the of the 2011 season, throwing for 272 yards and two touchdowns.

2012 CHI

(GP|GS|DNP|IA): 0|0|1|6

Spent training camp with CHI before being released...Re-signed during Week 11 but did not appear in a game.

139



(GP|GS|DNP|IA): 3|2|1|2

Appeared in three games, starting the final two games of the regular season...Completed 35-of-55 passes attempted for 414 yards and two touchdowns. **SEASON HIGHLIGHTS: (12/25 at GB)**...Started his first game of the year and threw for 242 yards and one touchdown.

2009 CAR

(GP|GS|DNP|IA): 1|0|0|0

Appeared in one game as a reserve before an injury landed him on injured reserve.

2008 CAR

(GP|GS|DNP|IA): 2|0|14|0

Originally signed by MIA in the offseason before being traded to CAR at the end of training camp...Appeared in two games in a reserve role.

2007 OAK

(GP|GS|DNP|IA): 9|9|2|5

Started all nine games he played in, completing 111-of-190 attempts for 1,151 yards and 10 touchdowns. **SEASON HIGHLIGHTS: (12/2 vs. DEN)**...Completed 14-of-21 passes for 141 yards and a season-best three touchdowns. **(9/9 vs. DET)**...In season-opener, threw for a season-high 313 yards and two touchdowns on 30-of-40 passing.

2006 DET

(GP|GS|DNP|IA): 2|0|14|0

Appeared in two games as a reserve.

2005 ARZ

(GP|GS|DNP|IA): 9|6|7|0

Played in nine games, starting six...Threw for 1,836 yards and nine touchdowns on the season, completing 163-of-270 attempts. **SEASON HIGHLIGHTS: (10/9 vs. CAR)**...Surpassed 300-yards passing for the second consecutive week...Completed 29-of-46 passes for a then career-high 398 yards and two touchdowns. **(10/2 vs. SF)**...Threw for 385 yards and two touchdowns.

2004 ARZ

(GP|GS|DNP|IA): 14|13|2|0

Started in 13-of-14 games played...Tallied career-high 2,511 passing yards and nine touchdowns. **SEASON HIGHLIGHTS: (12/26 at SEA)**... Matched season-high throwing for three touchdowns. **(12/12 vs. SF)**... Surpassed 300-yards passing for the first time in his career, totaling 307 yards. **(10/10 at SF)**...Posted 231 yards passing and matched season-high with three touchdowns.

2003 ARZ

(GP|GS|DNP|IA): 10|3|6|0

Appeared in eight games, starting three...Totaled 1,018 yards passing and five touchdowns. **SEASON HIGHLIGHTS: (12/14 vs. CAR)**...Made his first career NFL start and completed 14-of-25 passes for 172 yards. **(12/7 at SF)**...Threw his first career NFL touchdown when he connected with FB James Hodgins for a three-yard score...Also found WR Anguan Boldin for a 16-yard touchdown in the fourth guarter.

2002 ARZ

(GP|GS|DNP|IA): 2|0|14|0

Saw action in two games as a rookie. **SEASON HIGHLIGHTS: (12/1 at KC)**...Made NFL debut, completing 4-of-12 passes for 45 yards.

BEFORE THE NFL

• Appeared in 30 games over his first three seasons at Southern Methodist before playing his senior year at Sam Houston State, where he played in 11 games and earned third-team FCS All-American, first-team All-Southland Conference and was named Southland Football League Player of the Year...Combined to total 7,503 passing yards and 59 touchdowns...Passed for 3,481 yards and 32 touchdowns in lone season at Sam Houston...As a sophomore at SMU, set school record with 19 consecutive completions against Tulsa.

CAREER TRANSACTIONS

- 03/14/18, NYJ, Re-Signed, UFA
- 12/12/17, NYJ, IR
- 03/22/17, NYJ, Signed, FA
- 02/08/17, CLV, Released
- 02/27/15, CLV, Signed
- 02/11/15, TB, Released
- 03/12/14, TB, Signed, UFA
- 03/29/13, CHI, Re-Signed, UFA
- 11/13/12, CHI, Signed, FA
- 08/31/12, CHI, Released
- 03/14/12, CHI, Re-Signed, UFA
- 11/23/11, CHI, Signed, FA
- 09/03/11, SF, Released
- 08/18/11, SF, Signed, UFA
- 08/29/08, MIA, Trade, CAR, Compensation: 2009 D7
- 02/29/08, MIA, Signed, UFA
- 04/28/07, OAK, Trade, DET, Compensation: 2007 D4
- 03/20/06, DET, Signed, FA
- 03/30/05, ARZ, Re-Signed, RFA
- 04/20/02, ARZ, D3 (81)

CAREER BESTS

| Category | No. | Орр | Date |
|--|-----------------------|---|--|
| Attempts | 51 | at BLT | 10/11/15 |
| Completions | 36 | twice, last at BLT | 10/11/15 |
| Comp. Pct. (Min 20 Att.) | 81.3 | at SL | 10/25/15 |
| Passing Yards | 457 | at BLT | 10/11/15 |
| Yards per Att. (Min 20 Att.) | 12.5 | at WAS | 11/16/14 |
| Passing TDs | 4 | vs. DAL | 12/09/13 |
| Interceptions | 3 | 3X, last vs. HST | 11/04/07 |
| Sacks Taken | 8 | twice, last vs. MIN | 12/28/03 |
| QB Rating (Min 20 Att.) | 141.9 | vs. DAL | 12/09/13 |
| | | | |
| Carries | 9 | vs. SL | 12/19/04 |
| Rush Yards | 48 | vs. CAR | 12/14/03 |
| Rush TDs | 2 | 3x, last vs. KC | 12/03/17 |
| | | | |
| Longest Pass | 80t | at MIN | 12/01/13 |
| Longest TD Pass | 80t | at MIN | 12/01/13 |
| Longest Run | 28 | at MIN | 01/01/12 |
| Longest TD Run | 16t | twice, last at CAR | 12/14/14 |
| Rush TDs Longest Pass Longest TD Pass Longest Run | 2 80t 80t 28 | 3x, last vs. KC at MIN at MIN at MIN | 12/03/17 12/01/13 12/01/13 01/01/12 |



2017 NEW YORK JETS

| | | | | P | assing | | | | | | | | | | Rushing | | | | |
|--------|--------|-------|---------|-------|--------|---------|------|-------|------|----|-----|-----|----|-------|---------|-----|------|-----|----|
| Game | Орр | W/L | GP | GS | | Cmp | Pct | Yds | Y/A | TD | Int | Lg | Sk | Rate | Rush | Yds | Avg | Lg | TD |
| 9/10 | at BUF | L | 1 | 1 | 39 | 26 | 66.7 | 187 | 4.8 | 0 | 2 | 25 | 1 | 56.3 | 2 | 0 | 0.0 | 1t | 1 |
| 9/17 | at OAK | L | 1 | 1 | 24 | 16 | 66.7 | 166 | 6.9 | 2 | 0 | 34t | 4 | 114.2 | 4 | 31 | 7.8 | 22 | 0 |
| 9/24 | MIA | W | 1 | 1 | 23 | 18 | 78.3 | 249 | 10.8 | 1 | 0 | 69t | 2 | 126.3 | 4 | 7 | 1.8 | 7 | 0 |
| 10/1 | JAX | W | 1 | 1 | 31 | 22 | 71.0 | 224 | 7.2 | 0 | 1 | 41 | 5 | 77.9 | 1 | 0 | 0.0 | 0 | 0 |
| 10/8 | at CLV | W | 1 | 1 | 30 | 23 | 76.7 | 194 | 6.5 | 2 | 1 | 34 | 3 | 101.3 | 3 | -3 | -1.0 | -1 | 0 |
| 10/15 | NE | L | 1 | 1 | 47 | 31 | 66.0 | 354 | 7.5 | 2 | 2 | 44 | 4 | 84.9 | 3 | 21 | 7.0 | 16 | 0 |
| 10/22 | at MIA | L | 1 | 1 | 27 | 17 | 63.0 | 209 | 7.7 | 3 | 1 | 31 | 3 | 108.4 | 3 | 1 | 0.3 | 1 | 1 |
| 10/29 | ATL | L | 1 | 1 | 33 | 26 | 78.8 | 257 | 7.8 | 2 | 0 | 32 | 3 | 119.3 | 1 | 0 | 0.0 | 0 | 0 |
| 11/2 | BUF | W | 1 | 1 | 20 | 14 | 70.0 | 140 | 7.0 | 1 | 0 | 25t | 1 | 106.2 | 5 | 13 | 2.6 | 10t | 1 |
| 11/12 | at TB | L | 1 | 1 | 39 | 23 | 59.0 | 262 | 6.7 | 1 | 1 | 38t | 6 | 77.1 | - | - | - | - | - |
| 11/26 | CAR | L | 1 | 1 | 36 | 19 | 52.8 | 307 | 8.5 | 3 | 0 | 54t | 3 | 109.4 | 2 | 28 | 14.0 | 22 | 0 |
| 12/3 | KC | W | 1 | 1 | 36 | 26 | 72.2 | 331 | 9.2 | 1 | 0 | 51 | 0 | 109.8 | 7 | 19 | 2.7 | 12 | 2 |
| 12/10 | at DEN | L | 1 | 1 | 12 | 6 | 50.0 | 46 | 3.8 | 0 | 1 | 14 | 4 | 25.0 | 2 | 7 | 3.5 | 8 | 0 |
| 12/17 | at NO | PLACE | ED ON I | NJURE | D RESE | RVE (12 | /12] | | | | | | | | | | | | |
| 2017 T | otals | 5-8 | 13 | 13 | 397 | 267 | 67.3 | 2,926 | 7.4 | 18 | 9 | 69t | 39 | 94.5 | 37 | 124 | 3.4 | 22 | 5 |

2016 CLEVELAND BROWNS

| | | | | P | assing | | | | | | | | | | Rushing | | | | |
|--------|--------|--------|--------|----|--------|-----|------|-------|-----|----|-----|----|----|------|---------|-----|-----|----|----|
| Game | Орр | W/L | GP | GS | Att | Cmp | Pct | Yds | Y/A | TD | Int | Lg | Sk | Rate | Rush | Yds | Avg | Lg | TD |
| 9/11 | at PHI | DID NO | OT PLA | Y | | | | | | | | | | | | | | | |
| 9/18 | BLT | L | 1 | 1 | 33 | 20 | 60.6 | 260 | 7.9 | 2 | 2 | 47 | 3 | 80.4 | 2 | 0 | 0.0 | 0 | 0 |
| 9/25 | at MIA | INACT | IVE | | | | | | | | | | | | | | | | |
| 10/2 | at WAS | INACT | IVE | | | | | | | | | | | | | | | | |
| 10/9 | NE | INACT | IVE | | | | | | | | | | | | | | | | |
| 10/16 | at TEN | INACT | IVE | | | | | | | | | | | | | | | | |
| 10/23 | at CIN | INACT | IVE | | | | | | | | | | | | | | | | |
| 10/30 | NYJ | L | 1 | 1 | 49 | 25 | 51.0 | 341 | 7.0 | 2 | 2 | 35 | 1 | 70.2 | 3 | 10 | 3.3 | 7 | 0 |
| 11/6 | DAL | DID NO | OT PLA | Y | | | | | | | | | | | | | | | |
| 11/10 | at BLT | - | 1 | 0 | 13 | 6 | 46.2 | 59 | 4.5 | 0 | 2 | 18 | 3 | 19.9 | - | - | - | - | - |
| 11/20 | PIT | - | 1 | 0 | 27 | 14 | 51.9 | 118 | 4.4 | 1 | 0 | 20 | 4 | 75.8 | 2 | 11 | 5.5 | 6 | 0 |
| 11/27 | NYG | L | 1 | 1 | 43 | 25 | 58.1 | 322 | 7.5 | 1 | 0 | 54 | 7 | 89.5 | - | - | - | - | - |
| 12/11 | CIN | INACT | IVE | | | | | | | | | | | | | | | | |
| 12/18 | at BUF | INACT | IVE | | | | | | | | | | | | | | | | |
| 12/24 | SD | INACT | IVE | | | | | | | | | | | | | | | | |
| 1/1 | at PIT | INACT | IVE | | | | | | | | | | | | | | | | |
| 2016 T | otals | 0-3 | 5 | 3 | 165 | 90 | 54.5 | 1,100 | 6.7 | 6 | 6 | 54 | 18 | 72.3 | 7 | 21 | 3.0 | 7 | 0 |

2015 CLEVELAND BROWNS

| | | | | P | assing | | | | | | | | | | Rushing | | | | |
|--------|--------|-------|------|--------|--------|---------|------|-------|-----|----|-----|----|----|-------|---------|-----|-----|----|----|
| Game | Орр | W/L | GP | GS | Att | Cmp | Pct | Yds | Y/A | TD | Int | Lg | Sk | Rate | Rush | Yds | Avg | Lg | TD |
| 9/13 | at NYJ | L | 1 | 1 | 8 | 5 | 62.5 | 49 | 6.1 | 0 | 0 | 22 | 0 | 79.7 | 3 | 23 | 7.7 | 13 | 0 |
| 9/20 | TEN | INACT | IVE | | | | | | | | | | | | | | | | |
| 9/27 | OAK | L | 1 | 1 | 49 | 28 | 57.1 | 341 | 7.0 | 2 | 1 | 41 | 5 | 83.8 | - | - | - | - | - |
| 10/4 | at SD | L | 1 | 1 | 41 | 32 | 78.0 | 356 | 8.7 | 2 | 0 | 53 | 4 | 119.1 | - | - | - | - | - |
| 10/11 | at BLT | W | 1 | 1 | 51 | 36 | 70.6 | 457 | 9.0 | 2 | 0 | 56 | 4 | 35.00 | 3 | 12 | 4.0 | 10 | 1 |
| 10/18 | DEN | L | 1 | 1 | 39 | 20 | 51.3 | 213 | 5.5 | 2 | 2 | 47 | 4 | 24.00 | 3 | 12 | 4.0 | 11 | 0 |
| 10/25 | at SL | L | 1 | 1 | 32 | 26 | 81.3 | 270 | 8.4 | 0 | 0 | 28 | 4 | 101.8 | 4 | 21 | 5.3 | 9 | 0 |
| 11/1 | ARZ | L | 1 | 1 | 34 | 18 | 52.9 | 211 | 6.2 | 3 | 1 | 52 | 1 | 89.2 | 5 | 18 | 3.6 | 10 | 0 |
| 11/5 | at CIN | INACT | IVE | | | | | | | | | | | | | | | | |
| 11/15 | at PIT | INACT | IVE | | | | | | | | | | | | | | | | |
| 11/30 | BLT | L | 1 | 1 | 38 | 21 | 55.3 | 212 | 5.6 | 1 | 0 | 30 | 1 | 80.2 | 2 | 12 | 6.0 | 8 | 0 |
| 12/6 | CIN | PLACE | EDON | INJURE | D RESE | RVE (12 | /2] | | | | | | | | | | | | |
| 2015 T | otals | 1-7 | 8 | 8 | 292 | 186 | 63.7 | 2,109 | 7.2 | 12 | 4 | 56 | 23 | 93.3 | 20 | 98 | 4.9 | 13 | 1 |



2014 TAMPA BAY BUCCANEERS

| | | | | P | assing | | | | | | | | | | Rushing | | | | |
|--------|--------|--------|--------|----|--------|-----|------|-------|------|----|-----|-----|----|-------|---------|-----|------|-----|----|
| Game | Орр | W/L | GP | GS | - | Cmp | Pct | Yds | Y/A | TD | Int | Lg | Sk | Rate | Rush | Yds | Avg | Lg | TD |
| 9/7 | CAR | L | 1 | 1 | 35 | 22 | 62.9 | 183 | 5.2 | 2 | 2 | 26 | 3 | 71.5 | 3 | 27 | 9.0 | 13 | 0 |
| 9/14 | SL | L | 1 | 1 | 21 | 16 | 76.2 | 179 | 8.5 | 0 | 1 | 29 | 1 | 81.3 | 2 | 6 | 3.0 | 5t | 2 |
| 9/18 | at ATL | L | 1 | 1 | 12 | 5 | 41.7 | 58 | 4.8 | 0 | 1 | 36 | 1 | 22.2 | - | - | - | - | - |
| 9/28 | at PIT | INACT | IVE | | | | | | | | | | | | | | | | |
| 10/5 | at NO | INACT | IVE | | | | | | | | | | | | | | | | |
| 10/12 | BLT | INACT | IVE | | | | | | | | | | | | | | | | |
| 10/26 | MIN | DID NO | OT PLA | Y | | | | | | | | | | | | | | | |
| 11/2 | at CLV | DID NO | OT PLA | Y | | | | | | | | | | | | | | | |
| 11/9 | ATL | L | 1 | 1 | 43 | 27 | 62.8 | 301 | 7.0 | 2 | 2 | 34 | 4 | 79.7 | 5 | 39 | 7.8 | 15 | 0 |
| 11/16 | at WAS | W | 1 | 1 | 23 | 15 | 65.2 | 288 | 12.5 | 2 | 0 | 56t | 2 | 137.5 | 3 | 8 | 2.7 | 5 | 0 |
| 11/23 | at CHI | L | 1 | 1 | 48 | 25 | 52.1 | 341 | 7.1 | 1 | 2 | 54 | 5 | 64.7 | 3 | 12 | 4.0 | 10 | 0 |
| 11/30 | CIN | L | 1 | 1 | 29 | 15 | 51.7 | 190 | 6.6 | 0 | 1 | 29 | 1 | 58.1 | 1 | 0 | 0.0 | 0 | 0 |
| 12/7 | at DET | L | 1 | 1 | 39 | 20 | 51.3 | 250 | 6.4 | 2 | 2 | 50 | 6 | 67.3 | 4 | 8 | 2.0 | 3 | 0 |
| 12/14 | at CAR | L | 1 | 1 | 28 | 13 | 46.4 | 154 | 5.5 | 1 | 1 | 23 | 3 | 60.7 | 2 | 21 | 10.5 | 16t | 1 |
| 12/21 | GB | L | 1 | 1 | 26 | 12 | 46.2 | 147 | 5.7 | 0 | 1 | 40 | 7 | 48.1 | - | - | - | - | - |
| 12/28 | NO | L | 1 | 1 | 23 | 14 | 60.9 | 115 | 5.0 | 1 | 1 | 18 | 3 | 70.0 | 2 | 6 | 3.0 | 4 | 0 |
| 2014 T | otals | 1-10 | 11 | 11 | 327 | 184 | 56.3 | 2,206 | 6.7 | 11 | 14 | 56t | 36 | 70.5 | 25 | 127 | 5.1 | 16t | 3 |

2013 CHICAGO BEARS

| | | | | P | assing | | | | | | | | | | Rushing | | | | |
|--------|--------|-------|--------|----|--------|-----|------|-------|------|----|-----|-----|----|-------|---------|-----|------|----|----|
| Game | Opp | W/L | GP | GS | Att | Cmp | Pct | Yds | Y/A | TD | Int | Lg | Sk | Rate | Rush | Yds | Avg | Lg | TD |
| 9/8 | CIN | DID N | OT PLA | Y | | | | | | | | | | | | | | | |
| 9/15 | MIN | DID N | OT PLA | Y | | | | | | | | | | | | | | | |
| 9/22 | at PIT | DID N | OT PLA | Y | | | | | | | | | | | | | | | |
| 9/29 | at DET | DID N | OT PLA | Y | | | | | | | | | | | | | | | |
| 10/6 | NO | DID N | OT PLA | Y | | | | | | | | | | | | | | | |
| 10/10 | NYG | DID N | OT PLA | Y | | | | | | | | | | | | | | | |
| 10/20 | at WAS | - | 1 | 0 | 20 | 14 | 70.0 | 204 | 10.2 | 1 | 0 | 35 | 1 | 119.6 | 4 | 33 | 8.3 | 13 | 0 |
| 11/4 | at GB | W | 1 | 1 | 41 | 22 | 53.7 | 272 | 6.6 | 2 | 0 | 33 | 1 | 90.7 | 1 | 20 | 20.0 | 20 | 0 |
| 11/10 | DET | - | 1 | 0 | 9 | 6 | 66.7 | 62 | 6.9 | 1 | 0 | 14 | 1 | 123.4 | - | - | - | - | - |
| 11/17 | BLT | W | 1 | 1 | 31 | 19 | 61.3 | 216 | 7.0 | 1 | 0 | 43 | 2 | 92.9 | 2 | -1 | -0.5 | 0 | 0 |
| 11/24 | at SL | L | 1 | 1 | 47 | 36 | 76.6 | 352 | 7.5 | 2 | 1 | 37 | 1 | 102.4 | 2 | 4 | 2.0 | 3 | 0 |
| 12/1 | at MIN | L | 1 | 1 | 36 | 23 | 63.9 | 355 | 9.9 | 2 | 0 | 80t | 4 | 114.9 | | | | | |
| 12/9 | DAL | W | 1 | 1 | 36 | 27 | 75.0 | 348 | 9.7 | 4 | 0 | 34 | 1 | 141.9 | 3 | 16 | 5.3 | 10 | 1 |
| 12/15 | at CLV | DID N | OT PLA | Y | | | | | | | | | | | | | | | |
| 12/22 | at PHI | - | 1 | 0 | 4 | 2 | 50.0 | 20 | 5.0 | 0 | 0 | 12 | 0 | 64.6 | 1 | -3 | -3.0 | -3 | 0 |
| 12/29 | GB | DID N | OT PLA | Y | | | | | | | | | | | | | | | |
| 2013 T | otals | 3-2 | 8 | 5 | 224 | 149 | 66.5 | 1,829 | 8.2 | 13 | 1 | 80t | 11 | 109.0 | 13 | 69 | 5.3 | 20 | 1 |



NEWYORKJETS.com · @NYJETS · @NYJETSPR >>>> 2018 NEW YORK JETS MEDIA GUIDE



2011 CHICAGO BEARS

| _ | | _ | _ | _ | _ | _ | _ | _ | _ | _ | _ | _ | _ | _ | _ | _ | _ | _ | |
|--------|--------|--------|---------|----|--------|--------|------|-----|-----|----|-----|-----|----|------|---------|-----|-----|----|----|
| | | | | Р | assing | assing | | | | | | | | | Rushing | | | | |
| Game | Орр | W/L | GP | GS | Att (| Cmp | Pct | Yds | Y/A | TD | Int | Lg | Sk | Rate | Rush | Yds | Avg | Lg | TD |
| 9/11 | ATL | NOT W | /ITH TE | AM | | | | | | | | | | | | | | | |
| 9/18 | at NO | NOT W | /ITH TE | AM | | | | | | | | | | | | | | | |
| 9/25 | GB | NOT W | /ITH TE | AM | | | | | | | | | | | | | | | |
| 10/2 | CAR | NOT W | /ITH TE | AM | | | | | | | | | | | | | | | |
| 10/10 | at DET | NOT W | /ITH TE | AM | | | | | | | | | | | | | | | |
| 10/16 | MIN | NOT W | /ITH TE | AM | | | | | | | | | | | | | | | |
| 10/23 | at TB | NOT W | /ITH TE | AM | | | | | | | | | | | | | | | |
| 11/7 | at PHI | NOT W | /ITH TE | AM | | | | | | | | | | | | | | | |
| 11/13 | DET | | /ITH TE | | | | | | | | | | | | | | | | |
| 11/20 | SD | NOT W | /ITH TE | AM | | | | | | | | | | | | | | | |
| 11/27 | at OAK | INACT | IVE | | | | | | | | | | | | | | | | |
| 12/4 | KC | INACT | IVE | | | | | | | | | | | | | | | | |
| 12/11 | at DEN | DID NO | OT PLA | Y | | | | | | | | | | | | | | | |
| 12/18 | SEA | - | 1 | 0 | 2 | 1 | 50.0 | 12 | 6.0 | 0 | 1 | 12 | 0 | 29.2 | - | - | - | - | - |
| 12/25 | at GB | L | 1 | 1 | 28 | 19 | 67.9 | 242 | 8.6 | 1 | 2 | 49 | 0 | 76.8 | 8 | 38 | 4.8 | 9 | 0 |
| 1/1 | at MIN | W | 1 | 1 | 25 | 15 | 60.0 | 160 | 6.4 | 1 | 1 | 22t | 7 | 75.4 | 4 | 30 | 7.5 | 28 | 0 |
| 2011 T | otals | 1-1 | 3 | 2 | 55 | 35 | 63.6 | 414 | 7.5 | 2 | 4 | 49 | 7 | 68.3 | 12 | 68 | 5.7 | 28 | 0 |
| | | | | | | | | | | | | | | | | | | | |

2007 OAKLAND RAIDERS

| | | | | Р | assing | | | Rushing | | | | | | | | | | | |
|--------|--------|--------|--------------|----|--------|-----|------|---------|-----|----|-----|-----|----|-------|------|-----|------|----|----|
| Game | Орр | W/L | GP | GS | Att | Cmp | Pct | Yds | Y/A | TD | Int | Lg | Sk | Rate | Rush | Yds | Avg | Lg | TD |
| 9/9 | DET | L | 1 | 1 | 40 | 30 | 75.0 | 313 | 7.8 | 2 | 2 | 42 | 3 | 93.0 | 3 | 3 | 1.0 | 2 | 0 |
| 9/16 | at DEN | L | 1 | 1 | 16 | 8 | 50.0 | 73 | 4.6 | 1 | 3 | 46t | 4 | 44.0 | 2 | 28 | 14.0 | 21 | 0 |
| 9/23 | CLV | W | 1 | 1 | 12 | 6 | 50.0 | 108 | 9.0 | 1 | 0 | 41t | 1 | 109.0 | 4 | 15 | 3.8 | 7 | 0 |
| 9/30 | at MIA | INACT | INACTIVE | | | | | | | | | | | | | | | | |
| 10/14 | at SD | INACT | INACTIVE | | | | | | | | | | | | | | | | |
| 10/21 | KC | INACT | INACTIVE | | | | | | | | | | | | | | | | |
| 10/28 | at TEN | INACT | INACTIVE | | | | | | | | | | | | | | | | |
| 11/4 | HST | L | 1 | 1 | 27 | 13 | 48.1 | 158 | 5.9 | 1 | 3 | 32 | 1 | 39.4 | 5 | 31 | 6.2 | 10 | 0 |
| 11/11 | CHI | L | 1 | 1 | 27 | 14 | 51.9 | 108 | 4.0 | 0 | 1 | 14 | 3 | 46.5 | 5 | 22 | 4.4 | 24 | 0 |
| 11/18 | at MIN | INACT | IVE | | | | | | | | | | | | | | | | |
| 11/25 | at KC | DID NO | DID NOT PLAY | | | | | | | | | | | | | | | | |
| 12/2 | DEN | W | 1 | 1 | 21 | 14 | 66.7 | 141 | 6.7 | 3 | 0 | 26 | 0 | 125.2 | 4 | 22 | 5.5 | 11 | 0 |
| 12/9 | at GB | L | 1 | 1 | 15 | 7 | 46.7 | 110 | 7.3 | 1 | 2 | 29 | 0 | 54.2 | 1 | 6 | 6.0 | 6 | 0 |
| 12/16 | IND | L | 1 | 1 | 24 | 13 | 54.2 | 94 | 3.9 | 1 | 0 | 12 | 0 | 77.4 | 5 | 16 | 3.2 | 10 | 0 |
| 12/23 | at JAX | L | 1 | 1 | 8 | 6 | 75.0 | 46 | 5.8 | 0 | 0 | 11 | 2 | 88.5 | - | - | - | - | - |
| 12/30 | SD | DID NO | DID NOT PLAY | | | | | | | | | | | | | | | | |
| 2007 T | otals | 2-7 | 9 | 9 | 190 | 111 | 58.4 | 1,151 | 6.1 | 10 | 11 | 46t | 14 | 69.4 | 29 | 143 | 4.9 | 24 | 0 |



JOSH McCOWN



2005 ARIZONA CARDINALS

| | | | | Р | assing | | | | | | | | | | Rushing | | | | |
|--------|--------|-------|--------|----|--------|-----|------|-------|-----|----|-----|-----|----|-------|---------|-----|------|----|----|
| Game | Opp | W/L | GP | GS | Att | Cmp | Pct | Yds | Y/A | TD | Int | Lg | Sk | Rate | Rush | Yds | Avg | Lg | TD |
| 9/11 | at NYG | - | 1 | 0 | 10 | 5 | 50.0 | 52 | 5.2 | 0 | 1 | 19 | 0 | 25.8 | - | - | - | - | - |
| 9/18 | SL | DID N | OT PLA | Y | | | | | | | | | | | | | | | |
| 9/25 | at SEA | - | 1 | 0 | 23 | 10 | 43.5 | 97 | 4.2 | 0 | 1 | 24 | 2 | 37.8 | 1 | 10 | 10.0 | 10 | 0 |
| 10/2 | SF | W | 1 | 1 | 46 | 32 | 69.6 | 385 | 8.4 | 2 | 0 | 41 | 3 | 109.4 | 6 | 32 | 5.3 | 12 | 0 |
| 10/9 | CAR | L | 1 | 1 | 46 | 29 | 63.0 | 398 | 8.7 | 2 | 3 | 49 | 1 | 78.0 | 5 | 29 | 5.8 | 9 | 0 |
| 10/23 | TEN | W | 1 | 1 | 28 | 12 | 42.9 | 140 | 5.0 | 1 | 1 | 34t | 4 | 55.7 | 1 | 2 | 2.0 | 2 | 0 |
| 10/30 | at DAL | L | 1 | 1 | 33 | 16 | 48.5 | 161 | 4.9 | 1 | 2 | 44t | 3 | 47.7 | 4 | 16 | 4.0 | 9 | 0 |
| 11/6 | SEA | DID N | OT PLA | Y | | | | | | | | | | | | | | | |
| 11/13 | at DET | DID N | OT PLA | Y | | | | | | | | | | | | | | | |
| 11/20 | at SL | DID N | OT PLA | Y | | | | | | | | | | | | | | | |
| 11/27 | JAX | DID N | OT PLA | Y | | | | | | | | | | | | | | | |
| 12/4 | at SF | DID N | OT PLA | Y | | | | | | | | | | | | | | | |
| 12/11 | WAS | DID N | OT PLA | Y | | | | | | | | | | | | | | | |
| 12/18 | at HST | - | 1 | 0 | 4 | 1 | 25.0 | 12 | 3.0 | 0 | 1 | 12 | 0 | 0.0 | - | - | - | - | - |
| 12/24 | PHI | W | 1 | 1 | 38 | 27 | 71.1 | 294 | 7.7 | 2 | 1 | 45 | 2 | 100.1 | 4 | 8 | 2.0 | 8 | 0 |
| 1/1 | at IND | L | 1 | 1 | 42 | 31 | 73.8 | 297 | 7.1 | 1 | 1 | 25t | 3 | 91.1 | 8 | 42 | 5.3 | 9 | 0 |
| 2005 T | otals | 3-3 | 9 | 6 | 270 | 163 | 60.4 | 1,836 | 6.8 | 9 | 11 | 49 | 18 | 74.9 | 29 | 139 | 4.8 | 12 | 0 |

2004 ARIZONA CARDINALS

| | | | | P | assing | | | | | | | | | | Rushing | | | | |
|--------|--------|-------|--------|----|--------|-----|------|-------|-----|----|-----|-----|----|-------|---------|-----|------|----|----|
| Game | Орр | W/L | GP | GS | Att | Cmp | Pct | Yds | Y/A | TD | Int | Lg | Sk | Rate | Rush | Yds | Avg | Lg | TD |
| 9/12 | at SL | L | 1 | 1 | 29 | 18 | 62.1 | 181 | 6.2 | 0 | 0 | 37 | 2 | 79.8 | 1 | 5 | 5.0 | 5 | 0 |
| 9/19 | NE | L | 1 | 1 | 29 | 13 | 44.8 | 160 | 5.5 | 0 | 2 | 42 | 5 | 33.7 | 3 | 19 | 6.3 | 12 | 0 |
| 9/26 | at ATL | L | 1 | 1 | 26 | 20 | 76.9 | 198 | 7.6 | 0 | 0 | 33 | 5 | 97.9 | 6 | 10 | 1.7 | 12 | 0 |
| 10/3 | NO | W | 1 | 1 | 18 | 12 | 66.7 | 157 | 8.7 | 0 | 0 | 29 | 2 | 94 | 1 | 1 | 1.0 | 1 | 0 |
| 10/10 | at SF | L | 1 | 1 | 34 | 19 | 55.9 | 231 | 6.8 | 3 | 1 | 35 | 2 | 94.1 | 3 | 11 | 3.7 | 8 | 0 |
| 10/24 | SEA | W | 1 | 1 | 36 | 22 | 61.1 | 212 | 5.9 | 1 | 1 | 39 | 2 | 75.2 | 3 | 3 | 1.0 | 7 | 0 |
| 10/31 | at BUF | L | 1 | 1 | 24 | 9 | 37.5 | 101 | 4.2 | 1 | 0 | 28T | 3 | 64.8 | 1 | 3 | 3.0 | 3 | 0 |
| 11/7 | at MIA | W | 1 | 1 | 31 | 18 | 58.1 | 162 | 5.2 | 1 | 0 | 48 | 1 | 83 | 1 | 9 | 9.0 | 9 | 0 |
| 11/14 | NYG | W | 1 | 1 | 24 | 12 | 50.0 | 90 | 3.8 | 0 | 0 | 16 | 2 | 59.4 | 3 | 3 | 1.0 | 6 | 0 |
| 11/21 | at CAR | DID N | OT PLA | Y | | | | | | | | | | | | | | | |
| 11/28 | NYJ | - | 1 | 0 | 10 | 5 | 50.0 | 62 | 6.2 | 0 | 2 | 18 | 0 | 30 | - | - | - | - | - |
| 12/5 | at DET | DID N | OT PLA | Y | | | | | | | | | | | | | | | |
| 12/12 | SF | L | 1 | 1 | 44 | 26 | 59.1 | 307 | 7.0 | 0 | 1 | 40 | 1 | 70.9 | 1 | 7 | 7.0 | 7 | 0 |
| 12/19 | SL | W | 1 | 1 | 34 | 22 | 64.7 | 287 | 8.4 | 2 | 0 | 36 | 2 | 110.8 | 9 | 33 | 3.7 | 9t | 2 |
| 12/26 | at SEA | L | 1 | 1 | 33 | 21 | 63.6 | 248 | 7.5 | 3 | 2 | 31T | 4 | 91.5 | 2 | 10 | 5.0 | 6 | 0 |
| 1/2 | ТВ | W | 1 | 1 | 36 | 16 | 44.4 | 115 | 3.2 | 0 | 1 | 16 | 0 | 40.9 | 2 | -2 | -1.0 | -1 | 0 |
| 2004 T | otals | 6-7 | 14 | 13 | 408 | 233 | 57.1 | 2,511 | 6.2 | 11 | 10 | 48 | 31 | 74.1 | 36 | 112 | 3.1 | 12 | 2 |



JOSH McCOWN



2003 ARIZONA CARDINALS

81.3

76.7

71.1

270

194

294

L

W

W

0

2

2

0 101.8

1 101.3

1 100.1

| | | | | I | Passing | | | | | | | | | | Rushing | | | | |
|---------|--------|--------|---------|----|---------|-----|------|-------|------|----|-----|-----|----|-------|---------|-----|------|-----|----|
| Game | Орр | W/L | GP | GS | Att | Cmp | Pct | Yds | Y/A | TD | Int | Lg | Sk | Rate | Rush | Yds | Avg | Lg | TD |
| 9/7 | at DET | DID NO | OT PLAY | (| | | | | | | | | | | | | | | |
| 9/14 | SEA | - | 1 | 0 | 32 | 18 | 56.3 | 150 | 4.7 | 0 | 2 | 14 | 2 | 42.4 | 6 | 33 | 5.5 | 9 | 0 |
| 9/21 | GB | - | 1 | 0 | - | - | - | - | - | - | - | - | - | - | - | - | - | - | - |
| 9/28 | at SL | - | 1 | 0 | 4 | 3 | 75.0 | 47 | 11.8 | 0 | 0 | 31 | 0 | 113.5 | 1 | 8 | 8.0 | 8 | 0 |
| 10/5 | at DAL | DID NO | OT PLAY | (| | | | | | | | | | | | | | | |
| 10/12 | BLT | DID NO | OT PLAY | (| | | | | | | | | | | | | | | |
| 10/26 | SF | DID NO | OT PLAY | (| | | | | | | | | | | | | | | |
| 11/2 | CIN | - | 1 | 0 | - | - | - | - | - | - | - | - | - | - | - | - | - | - | - |
| 11/9 | at PIT | DID NO | OT PLAY | (| | | | | | | | | | | | | | | |
| 11/16 | at CLV | - | 1 | 0 | 11 | 4 | 36.4 | 31 | 2.8 | 0 | 2 | 12 | 0 | 5.3 | 2 | 9 | 4.5 | 5 | 0 |
| 11/23 | SL | - | 1 | 0 | 1 | 0 | 0.0 | 0 | 0.0 | 0 | 0 | 0 | 0 | 39.6 | - | - | - | - | - |
| 11/30 | at CHI | DID NO | OT PLAY | (| | | | | | | | | | | | | | | |
| 12/7 | at SF | - | 1 | 0 | 20 | 11 | 55.0 | 120 | 6.0 | 2 | 0 | 35 | 2 | 106.3 | 2 | -5 | -2.5 | 2 | 0 |
| 12/14 | CAR | L | 1 | 1 | 25 | 14 | 56.0 | 172 | 6.9 | 0 | 1 | 24 | 5 | 60.8 | 6 | 48 | 8.0 | 16t | 1 |
| 12/21 | at SEA | L | 1 | 1 | 40 | 25 | 62.5 | 274 | 6.9 | 1 | 0 | 60T | 8 | 91.0 | 8 | 38 | 4.8 | 13 | 0 |
| 12/28 | MIN | W | 1 | 1 | 33 | 20 | 60.6 | 224 | 6.8 | 2 | 1 | 37 | 8 | 88.4 | 3 | 27 | 9.0 | 15 | 0 |
| 2003 To | otals | 1-2 | 10 | 3 | 166 | 95 | 57.2 | 1,018 | 6.1 | 5 | 6 | 37 | 25 | 70.3 | 28 | 158 | 5.6 | 15 | 1 |

| 3 | 00-Y | ARD | PAS | 5IN(| g ga | MES | | | 100 | + PA | SSEI | R RA | ΓΙΝ | g ga | MES |
|-------------|--|--|---|---|---|--|---|--|--|--|---|--|--|--|---|
| Орр | W/L | Yds | Pct | TD | INT | Rate | | Date | Орр | W/L | Yds | Pct | TD | INT | Rate |
| CLV at BLT | W | 457 | 70.6 | 2 | 0 | 111.3 | | 12/09/13 | CHI vs. DAL | W | 348 | 75.0 | 4 | 0 | 141.9 |
| ARZ vs. CAR | L | 398 | 63.0 | 2 | 3 | 78.0 | | 11/16/14 | TB at WAS | W | 288 | 65.2 | 2 | 0 | 137.5 |
| ARZ vs. SF | W | 385 | 69.6 | 2 | 0 | 109.4 | | 09/24/17 | NYJ vs. MIA | W | 249 | 78.3 | 1 | 0 | 126.3 |
| CLV at SD | L | 356 | 78.0 | 2 | 0 | 119.1 | | 12/02/07 | OAK vs. DEN | W | 141 | 66.7 | 3 | 0 | 125.2 |
| CHI at MIN | L | 355 | 63.9 | 2 | 0 | 114.9 | | 10/20/13 | CHI at WAS | L | 204 | 70.0 | 1 | 0 | 119.6 |
| NYJ vs. NE | L | 354 | 66.0 | 2 | 2 | 84.9 | | 10/29/17 | NYJ vs. ATL | L | 257 | 78.8 | 2 | 0 | 119.3 |
| CHI at SL | L | 352 | 76.6 | 2 | 1 | 102.4 | | 10/04/15 | CLV at SD | L | 356 | 78.0 | 2 | 0 | 119.1 |
| CHI vs. DAL | W | 348 | 75.0 | 4 | 0 | 141.9 | | 12/01/13 | CHI at MIN | L | 355 | 63.9 | 2 | 0 | 114.9 |
| TB at CHI | L | 341 | 52.1 | 1 | 2 | 64.7 | | 09/17/17 | NYJ at OAK | L | 166 | 68.0 | 2 | 0 | 113.1 |
| CLV vs. OAK | L | 341 | 57.1 | 2 | 1 | 83.8 | | 10/11/15 | CLV at BLT | W | 457 | 70.6 | 2 | 0 | 111.3 |
| CLV vs. NYJ | L | 341 | 51.0 | 2 | 2 | 70.2 | | 12/19/04 | ARZ vs. SL | W | 287 | 64.7 | 2 | 0 | 110.8 |
| NYJ vs. KC | W | 331 | 72.2 | 1 | 0 | 109.8 | | 12/03/17 | NYJ vs. KC | W | 331 | 72.2 | 1 | 0 | 109.8 |
| CLV vs. NYG | L | 322 | 58.1 | 1 | 0 | 89.5 | | 10/02/05 | ARZ vs. SF | W | 385 | 69.6 | 2 | 0 | 109.4 |
| OAK vs. DET | L | 313 | 75.0 | 2 | 2 | 93.0 | | 11/26/17 | NYJ vs. CAR | L | 307 | 52.7 | 3 | 0 | 109.4 |
| ARZ vs. SF | L | 307 | 59.1 | 0 | 1 | 70.9 | | 10/22/17 | NYJ at MIA | L | 209 | 63.0 | 3 | 1 | 108.4 |
| NYJ vs. CAR | L | 307 | 52.7 | 3 | 0 | 109.4 | | 12/07/03 | ARZ at SF | L | 120 | 55.0 | 2 | 0 | 106.3 |
| TB vs. ATL | L | 301 | 62.8 | 2 | 2 | 79.7 | | 11/02/17 | NYJ vs. BUF | W | 140 | 70.0 | 1 | 0 | 106.2 |
| | | | | | | | 1 | 11/24/13 | CHI at SL | L | 352 | 76.6 | 2 | 1 | 102.4 |
| | CLV at BLT ARZ vs. CAR ARZ vs. CAR ARZ vs. SF CLV at SD CHI at MIN NYJ vs. NE CHI at SL CHI vs. DAL TB at CHI CLV vs. OAK CLV vs. NYJ NYJ vs. KC CLV vs. NYG OAK vs. DET ARZ vs. SF | Opp W/L CLV at BLT W ARZ vs. CAR L ARZ vs. SF W CLV at SD L CLV at SD L CHI at MIN L NYJ vs. NE L CHI at SL L CHI at SL L CHI vs. DAL W CLV vs. NYJ L CLV vs. OAK L CLV vs. NYJ L NYJ vs. KC W CLV vs. NYG L NYJ vs. KC L OAK vs. DET L ARZ vs. SF L NYJ vs. CAR L | Opp W/L Yds CLV at BLT W 457 ARZ vs. CAR L 398 ARZ vs. CAR L 378 ARZ vs. SF W 385 CLV at SD L 356 CHI at MIN L 355 NYJ vs. NE L 354 CHI at SL L 354 CHI vs. DAL W 348 TB at CHI L 341 CLV vs. OAK L 341 NYJ vs. KC W 331 CLV vs. NYJ L 322 OAK vs. DET L 313 ARZ vs. SF L 307 MYJ vs. CAR L 307 | OppW/LYdsPctCLV at BLTW45770.6ARZ vs. CARL39863.0ARZ vs. SFW38569.6CLV at SDL35678.0CHI at MINL35563.9NYJ vs. NEL35466.0CHI at SLL35276.6CHI vs. DALW34875.0CLV vs. OAKL34152.1CLV vs. NYJL34151.0NYJ vs. KCW33172.2CLV vs. NYGL31258.1OAK vs. DETL30759.1NYJ vs. CARL30752.7 | OppW/LYdsPctTDCLV at BLTW45770.62ARZ vs. CARL39863.02ARZ vs. SFW38569.62CLV at SDL35678.02CH1 at MINL35563.92CH1 at SLL35466.02CHI vs. DALL35276.62CHI vs. DALW34875.04TB at CHIL34157.12CLV vs. NYJL34151.02NYJ vs. KCW33172.21CLV vs. NYGL31375.02ARZ vs. SFL30759.10NYJ vs. CARL30752.73 | OppW/LYdsPctTDINTCLV at BLTW45770.620ARZ vs. CARL39863.023ARZ vs. SFW38569.620CLV at SDL35678.020CLV at SDL35563.920CHI at MINL35563.920NYJ vs. NEL35466.021CHI at SLL35276.621CHI vs. DALW34875.040TB at CHIL34151.022CLV vs. NYJL34151.022NYJ vs. KCW33172.210OAK vs. DETL30759.101NYJ vs. CARL30759.103 | OppW/LYdsPctTDINTRateCLV at BLTW45770.620111.3ARZ vs. CARL39863.02378.0ARZ vs. SFW38569.620109.4CLV at SDL35678.020119.1CHI at MINL35563.920114.9NYJ vs. NEL35466.02284.9CHI at SLL35276.621102.4CHI vs. DALW34875.040141.9TB at CHIL34152.11264.7CLV vs. OAKL34151.02270.2NYJ vs. KCW33172.210109.8CLV vs. NYGL31375.02293.0ARZ vs. SFL30759.10170.9NYJ vs. CARL30752.730109.4 | CLV at BLTW45770.620111.3ARZ vs. CARL39863.02378.0ARZ vs. SFW38569.620109.4CLV at SDL35678.020119.1CHI at MINL35563.920114.9NYJ vs. NEL35466.02284.9CHI at SLL35276.621102.4CHI vs. DALW34875.040141.9TB at CHIL34152.11264.7CLV vs. OAKL34151.02270.2NYJ vs. KCW33172.210109.8CLV vs. NYJL31375.02293.0ARZ vs. SFL30759.10170.9NYJ vs. CARL30752.730109.4 | OppW/LYdsPctTDINTRateCLV at BLTW45770.620111.312/09/13ARZ vs. CARL39863.02378.011/16/14ARZ vs. SFW38569.620109.409/24/17CLV at SDL35678.020119.112/02/07CHI at MINL35563.920114.910/20/13NYJ vs. NEL35466.02284.910/29/17CHI at SLL35276.621102.410/04/15CHI vs. DALW34875.040141.912/01/13TB at CHIL34152.11264.709/17/17CLV vs. OAKL34151.02270.212/19/04NYJ vs. KCW33172.210109.812/03/17CLV vs. NYGL31375.02293.011/26/17ARZ vs. SFL30759.10170.910/22/17NYJ vs. CARL30162.82279.711/02/17 | OppW/LYdsPctTDINTRateCLV at BLTW45770.620111.3ARZ vs. CARL39863.02378.0ARZ vs. SFW38569.620109.409/24/17NYJ vs. MIACLV at SDL35678.020119.112/02/070AK vs. DENCHI at MINL35563.920114.910/20/13CHI at WASNYJ vs. NEL35466.02284.910/29/17NYJ vs. ATLCHI at SLL35276.621102.410/04/15CLV at SDCHI vs. DALW34875.040141.912/01/13CHI at MINTB at CHIL34152.11264.709/17/17NYJ at OAKCLV vs. OAKL34151.02270.212/19/04ARZ vs. SLNYJ vs. KCW33172.210109.812/03/17NYJ vs. KCCLV vs. NYGL31375.02293.011/26/17NYJ vs. CARARZ vs. SFL30759.10170.910/22/17NYJ vs. CARARZ vs. SFL30759.10170.910/22/17NYJ vs. CARNYJ vs. CARL30162.82279.711/02/17NYJ vs. BUF | OppW/LYdsPctTDINTRateDateOppW/LCLV at BLTW45770.620111.312/09/13CHI vs. DALWARZ vs. CARL39863.02378.011/16/14TB at WASWARZ vs. SFW38569.620109.409/24/17NYJ vs. MIAWCLV at SDL35678.020114.912/02/07OAK vs. DENWCHI at MINL35563.920114.910/20/13CHI at WASLNYJ vs. NEL35466.02284.910/29/17NYJ vs. ATLLCHI at SLL35276.621102.410/04/15CLV at SDLCHI vs. DALW34875.040141.912/01/13CHI at MINLTB at CHIL34157.12183.810/11/15CLV at BLTWCLV vs. OAKL34157.12270.212/19/04ARZ vs. SLWNYJ vs. KCW33172.210109.812/03/17NYJ vs. KCWOAK vs. DETL31375.02270.212/19/04ARZ vs. SFWOAK vs. SFL30759.10170.910/22/17NYJ vs. CARLNYJ vs. CARL3075 | OppW/LYdsPctTDINTRateCLV at BLTW45770.620111.3ARZ vs. CARL39863.02378.0ARZ vs. SFW38569.620109.4CLV at SDL35678.020119.1CLV at SDL35678.020119.1CLV at SDL35563.920119.1CHI at MINL35563.920114.9NYJ vs. NEL35466.02284.9CHI at SLL35276.621102.4CHI vs. DALW34875.040141.9TB at CHIL34157.12112.0CLV vs. OAKL34157.12183.8CLV vs. NYJL34151.02270.2NYJ vs. KCW33172.210109.8CLV vs. NYGL31375.02273.0NYJ vs. CARL30759.10170.9NYJ vs. CARL30759.10170.9NYJ vs. CARL30752.730109.4TB at CHIL30162.82270.2NYJ vs. KCW33175.02270.2NYJ v | OppW/LYdsPctTDINTRateCLV at BLTW45770.620111.3ARZ vs. CARL39863.02378.0ARZ vs. SFW38569.620109.4CLV at SDL35678.020119.1CLV at SDL35563.920119.1CLV at SDL35563.920114.9NYJ vs. NEL35466.02284.9CHI at SLL35276.621102.4CHI vs. DALW34875.040141.9CHI vs. DALW34875.040141.9CHI vs. DALW34875.040141.9CHI vs. DALW34875.040141.9CLV vs. OAKL34157.121102.4CLV vs. NYJL34157.12183.8CLV vs. NYJL34157.02270.2NYJ vs. KCW33172.210109.8CLV vs. NYGL31375.02270.0NYJ vs. SFL30759.10170.9NYJ vs. CARL30752.730109.4CLV vs. NYGL30752.730107.9 | OppW/LYdsPctTDINTRateCLV at BLTW45770.620111.3ARZ vs. CARL39863.02378.0ARZ vs. SFW38569.620109.4CLV at SDL35678.020119.1CLV at SDL35678.020119.1CLV at SDL35563.920114.9NYJ vs. NEL35466.02284.9CHI at SLL35276.621102.4CHI vs. DALW34875.040141.9NYJ vs. NEL34157.121102.4CLV vs. OAKL34157.12183.8CLV vs. NYJL34157.12183.8CLV vs. NYJL31372.210109.8CLV vs. NYGL31372.210109.8CLV vs. NYGL31375.02270.2NYJ vs. CARL30752.730109.4CLV vs. SFL30752.730109.4CLV vs. SFL30752.730109.4CLV vs. NYGL30752.730109.4CLV vs. SFL30752.730109.4< | OppW/LYdsPctTDINTRateCLV at BLTW45770.620111.3ARZ vs. CARL39863.02378.0ARZ vs. SFW38569.620109.4CLV at SDL35678.020119.1CLV at SDL35678.020119.1CLV at SDL35663.920114.9CHI at MINL35563.920114.9NY Jvs. NEL35466.02284.9CHI at SLL35276.621102.4CHI at SLL35276.621102.4CH vs. DALW34875.040CHI vs. DALW34875.020CHI at SLL35276.621102.4CH vs. DALW34875.040CHI vs. DALW34875.020CHI vs. DALW34875.040NY vs. NEL35663.920CH vs. DALW34875.040NY vs. NEL34157.121D0/2/17NYJ at AL16668.02CLV vs. NYJL34151.02270.2CLV vs. NYGL <t< td=""></t<> |

10/25/15 CLV at SL

10/08/17 NYJ at CLV

12/24/05 ARZ vs. PHI



PRO CAREER

• Second-year running back who joined the Jets as a sixth-round selection in the 2016 Draft...Among Jets rookie running backs, his 492 yards from scrimmage ranks as the 10th most in franchise history and the third most since 2000 trailing only Leon Washington (920 in 2006) and Shonn Greene (540 in 2009).

• Last season (2017), appeared in all 16 games (two starts) as a rookie, rushing for 315 yards and a touchdown on 88 carries, adding 177 yards and a touchdown on 17 receptions...Recorded the longest run by a Jets rookie with his 69-yard touchdown carry vs. JAX (10/1)... Gained 83 yards on four kickoff returns and returned one punt for 10 yards.

• Became just the fifth rookie, and only rookie running back, in franchise history to register a two-point conversation, joining Thurlow Cooper (1960), Keyshawn Johnson (1996), Laveranues Coles (2000) and Bryce Petty (2016), after scoring on a run vs. KC (12/03/17).

| | | | | REE | R TO | UCHDOWNS |
|----------|-------------|------|-----|-----|------|----------------|
| Date | Game | Туре | Qtr | Dwn | Yds | Note |
| 10/01/17 | NYJ vs. JAX | Rush | 3 | 1 | 69 | - |
| 12/17/17 | NYJ at NO | Rec | 4 | 1 | 2 | QB Bryce Petty |

OFF THE FIELD

• Earned degree in general studies in December of 2016.

• Participated in the Jets PLAY 60 Character Camp, where Jets rookies taught young fans the value of good character.

CAREER TRANSACTIONS

- 09/03/18, NYJ, IR
- 04/29/17, NYJ, D6a (188)

FOLLOW ELIJAH

@Mr_Adversityy

(O) @thereal_elimcguire

SEASON-BY-SEASON REVIEW

2017 NEW YORK JETS

(GP|GS|DNP|IA): 16|2|0|0

Appeared in every game as a rookie making two starts...Gained 492 yards from scrimmage, the 10th most in franchise history for a rookie running back after producing 315 yards and a touchdown on 88 carries and 177 yards and a touchdown on 17 receptions...His 69yard touchdown carry vs. JAX (10/1) was the longest by a rookie runner in franchise history...Became just the fifth rookie and only rookie running back in franchise history to register a two-point conversion... Contributed on special teams, returning four kickoffs for 83 yards and one punt for 10 yards. SEASON HIGHLIGHTS: (12/17 at NO)... Capped off a 70-yard touchdown drive with his first career touchdown reception on a two yard pass from Bryce Petty, while also hauling in a 38-yard pass earlier in the game, the longest by a Jets running back this season. (11/2 vs. BUF)...Contributed to a rushing attack that registered 194 yards on the ground...Rushed for 10 yards on third-andnine with 2:19 remaining, allowing to kneel out the clock in the victory. (10/15 vs. NE)...Made his first career start, rushing 10 times for 22 yards. (10/1 vs. JAX)...In the overtime victory, established careerbests, rushing 10 times for 93 yards with a 69-yard touchdown while logging two receptions for 38 yards...Contributed to a Jets rushing offense that compiled 256 yards on 32 rushing attempts (8.0 avg.), marking the most rushing yards by the Jets since 12/01/14 vs. MIA. (9/17 at OAK)...Contributed on offense, rushing six times for 29 yards with a long of 11 yards and hauled in one reception for seven yards. (9/10 at BUF)...Made NFL debut, seeing time on special teams.

| | | | | | | | | | CAR | EER S | TATIS | TICS |
|----------------------|----|----|------|-----|-----|-----|----|-----|-----|---------|-------|--------|
| Year Team | GP | GS | Rush | Yds | Avg | Lg | TD | Rec | Yds | Avg | Lg | TD |
| 2017 Jets | 16 | 2 | 88 | 315 | 3.6 | 69t | 1 | 17 | 177 | 10.4 | 38 | 1 |
| Career Totals | 16 | 2 | 88 | 315 | 3.6 | 69t | 1 | 17 | 177 | 10.4 | 38 | 1 |
| | | | | | | | | | ADD | ITIONAL | STATI | ISTICS |

Two-Point Conversions: 1 (Career): 1 (2017)



CAREER REST

25

BEFORE THE NFL

• Appeared in 51 games (33 starts) over four years at Louisiana-Lafayette...Finished his career as the Ragin' Cajuns all-time leader in all-purpose yards (5,968), total points scored (318) and total touchdowns (52)...Also totaled 4,312 rushing yards on 711 attempts with 42 rushing touchdowns, 129 receptions for 1,383 yards and 10 receiving touchdowns, 28 punt returns for 227 yards and three kickoff returns for 46 yards...As a senior, started all 13 games and earned second-team All-Sun Belt honors...Posted his third consecutive 1,000-yard rushing season with 1,127 yards and seven touchdowns on 232 rushing attempts...Added 29 receptions for 238 yards on the season with a pair of touchdowns...Recorded five 100-yard rushing games on the season, increasing his career total to 17...Participated in the East-West Shrine Game, scoring the game's only touchdown on an 18-yard fourth-quarter score to earn Offensive MVP honors.

• First-team all-state choice as an athlete by the Louisiana Sports Writers Association as a senior at Vandebilt Catholic (LA) HS...Led the state in rushing, carrying 223 times for 2,603 yards (an 11.8 average) and 31 touchdowns...Also passed for 497 yards and five touchdowns in helping team win first district title since 2002...Three-star ranking by Rivals.com and was ranked No. 33 in Louisiana during the preseason and No. 17 in the Louisiana Post-Season Top 40 by Rivals.

| | | UAREE | K DESIS |
|----------------------|-----|---------|----------|
| Category | No. | Орр | Date |
| Carries | 11 | at CLV | 10/09/17 |
| Rush Yards | 93 | vs. JAX | 10/01/17 |
| Rush TDs | 1 | vs. JAX | 10/01/17 |
| | | | |
| Receptions | 3 | at NO | 12/17/17 |
| Receiving Yards | 48 | at NO | 12/17/17 |
| Receiving TDs | 1 | at NO | 12/17/17 |
| | | | |
| Touches | 13 | at CLV | 10/09/17 |
| Scrimmage Yards | 131 | vs. JAX | 10/01/17 |
| Scrimmage TDs | 1 | vs. JAX | 10/01/17 |
| | | | |
| Longest Run | 69t | vs. JAX | 10/01/17 |
| Longest TD Run | 69t | vs. JAX | 10/01/17 |
| Longest Reception | 38 | at NO | 12/17/17 |
| Longest TD Reception | 2t | at NO | 12/17/17 |
| | | | |

| | | | | | | | | | | 20171 | | | |
|-------|--------|----|----|--------|-----|------|-----|----|--------|-------|------|----|----|
| | | | | Rushin | g | | | | Receiv | ing | | | |
| Date | Орр | GP | GS | Rush | Yds | Avg | Lg | TD | Rec. | Yds | Avg | Lg | TD |
| 9/10 | at BUF | 1 | 0 | - | - | - | - | - | - | - | - | - | - |
| 9/17 | at OAK | 1 | 0 | 6 | 29 | 4.8 | 11 | 0 | 1 | 7 | 7.0 | 7 | 0 |
| 9/24 | MIA | 1 | 0 | 7 | 34 | 4.9 | 10 | 0 | - | - | - | - | - |
| 10/1 | JAX | 1 | 0 | 10 | 93 | 9.3 | 69t | 1 | 2 | 38 | 19.0 | 22 | 0 |
| 10/8 | at CLV | 1 | 0 | 11 | 20 | 1.8 | 7 | 0 | 2 | 10 | 5.0 | 11 | 0 |
| 10/15 | NE | 1 | 1 | 10 | 22 | 2.2 | 12 | 0 | - | - | - | - | - |
| 10/22 | at MIA | 1 | 0 | 3 | 7 | 2.3 | 4 | 0 | - | - | - | - | - |
| 10/29 | ATL | 1 | 0 | 1 | 2 | 2.0 | 2 | 0 | - | - | - | - | - |
| 11/2 | BUF | 1 | 0 | 13 | 30 | 2.3 | 15 | 0 | 1 | 9 | 9.0 | 9 | 0 |
| 11/12 | at TB | 1 | 0 | 8 | 22 | 2.8 | 6 | 0 | 4 | 36 | 9.0 | 13 | 0 |
| 11/26 | CAR | 1 | 0 | 5 | 21 | 4.2 | 9 | 0 | 1 | 13 | 13.0 | 13 | 0 |
| 12/3 | KC | 1 | 0 | 5 | 20 | 4.0 | 19 | 0 | - | - | - | - | - |
| 12/10 | at DEN | 1 | 1 | 1 | -3 | -3.0 | -3 | 0 | - | - | - | - | - |
| 12/17 | at NO | 1 | 0 | 4 | 24 | 6.0 | 10 | 0 | 3 | 48 | 16.0 | 38 | 1 |
| 12/24 | LAC | 1 | 0 | - | - | - | - | - | - | - | - | - | - |
| 12/31 | at NE | 1 | 0 | 4 | -6 | -1.5 | 3 | 0 | 3 | 16 | 5.3 | 11 | 0 |
| 2017 | Totals | 16 | 2 | 88 | 315 | 3.6 | 69t | 1 | 17 | 177 | 10.4 | 38 | 1 |



HEIGHT: 6-3 » WEIGHT: 310 » AGE: 32 (as of opening weekend) » HOW ACQUIRED: Unrestricted FA (PIT), 2016 » NFL EXP: 9th • JETS: 3rd HOMETOWN: Ozark, AL » HIGH SCHOOL: Ozark Carroll (AL) » COLLEGE: Troy

PRO CAREER

• Ninth-year defensive lineman who joined the Jets as an unrestricted free agent (2016) after entering the NFL as an undrafted free agent with PIT (2009)...Has appeared in 106 games (55 starts), registering 180 tackles, 10.0 sacks and three forced fumbles in his career.

• Since joining the Jets in 2016, has registered single-season career highs in tackles each season, while his 14 tackles for loss in that span are tied for the team lead (stats according to Radar360).

• Last season (2017), appeared in all 16 contests (14 starts), recording a career-high 55 tackles, while also logging 1.5 sacks, six tackles for loss and four quarterback hits.

• Recognized as the Dennis Byrd Most Inspirational Player by his teammates in 2017, sharing the award with LB Demario Davis.

SEASON-BY-SEASON REVIEW

2017 NEW YORK JETS

(GP|GS|DNP|IA): 16|14|0|0

Appeared in all 16 contests (14 starts), recording a career-high 55 tackles, while also logging 1.5 sacks, six tackles for loss and four quarterback hits. **SEASON HIGHLIGHTS:** (12/24 vs. LAC)...Part of a defense that allowed just 89 rushing yards on 30 carries. (12/10 at DEN)...Matched his career-high with seven tackles. (11/26 vs. CAR).... Recorded his first full sack of the season when he took down Cam Newton and help set up a three-and-out late in the first quarter. (11/2 vs. BUF)...Recorded a half sack, bringing down Tyrod Taylor with DL Leonard Williams...Part of a defense that surrendered only 63 yards rushing. (10/22 at MIA)...Registered two tackles for loss while contributing to a defense that allowed just 53 rushing yards. (9/24 vs. MIA)...Tallied a tackle for loss while contributing to a defense that limited RB Jay Ajayi to 16 yards on 11 carries and MIA to just 30 rushing yards, the lowest mark since 10/23/16 when the Jets limited BLT to just 11 rushing yards.

2016 NEW YORK JETS

(GP|GS|DNP|IA): 11|10|0|5

In his first season with the Jets, started 10-of-11 games in which played, missing the final five games with an injury...Established career marks in tackles (35) and sacks (3.5) as part of a defense that allowed just 3.69 yards per carry, holding nine different opposing lead ball carriers to under 3.5 yards per run. **SEASON HIGHLIGHTS: (11/13 vs. LA)**...Recorded 1.5 sacks and a career-best seven tackles. **(10/23 vs. BLT)**...Part of a defense that limited BLT to a franchise-low 11 rushing yards. **(9/11 vs. CIN)**...Recorded the first multi-sack game of his career, bringing down Andy Dalton twice (of his 7.0 career sacks, 3.0 have come against Dalton)...Contributed to a Jets defense that recorded 7.0 sacks for only the 10th time in franchise history since 1982.

2015 PIT

(GP|GS|DNP|IA): 16|9|0|0

Appeared in 16 games (nine starts), compiling 14 tackles and a sack for a PIT defense that finished in the top five against the run...Also appeared in two postseason contests, including a start in the AFC Wild Card victory at CIN (1/9). **SEASON HIGHLIGHTS: (11/1 vs. CIN)**... Recorded his only sack of the season against Andy Dalton.

2014 PIT

(GP|GS|DNP|IA): 12|11|0|4

Saw action in 12 games (11 starts) during the regular season...Started his first career postseason contest in the AFC Wild Card Game...Inactive Weeks 7-8 and 11-12 due to a shoulder injury. **SEASON HIGHLIGHTS:**

(9/21 at CAR)...Recorded his first sack of the season on Cam Newton, logging his first sack since the 2012 season finale. **(9/11 vs. BLT)**... Posted a season-high six tackles but left the game in the third quarter with a right shoulder injury and did not return.

2013 PIT

(GPIGSIDNPIIA): 141101012

Played in 14 games and made 10 starts...Registered a then careerhigh 33 tackles. **SEASON HIGHLIGHTS: (11/17 vs. DET)**...Forced his second career fumble on Detroit's fake field goal attempt in the fourth quarter. **(10/27 at OAK)**...Posted a season-high five tackles. **(10/20 vs. BLT)**...Tied for the most tackles (three) among defensive linemen. **(9/8 vs. TEN)**...Tied his previous career-high with five tackles.

| | | | | | | | | | | | | | C | AREE | R ST | ATIS | FICS |
|-------|-----------|-----|----|-----|-----|-----------|------|------|-----|-----|----|----|----|------|------|------|-------------|
| Year | Team | GP | GS | TT | S | Α | Sk | Yds | Int | Yds | Lg | TD | PD | FF | FR | Yds | TD |
| 2010 | PIT | 7 | 0 | 2 | 2 | 0 | 0.0 | 0.0 | 0 | 0 | 0 | 0 | 0 | 0 | 1 | 0 | 0 |
| 2011 | PIT | 14 | 1 | 13 | 9 | 4 | 1.0 | 5.5 | 0 | 0 | 0 | 0 | 0 | 0 | 0 | 0 | 0 |
| 2012 | PIT | 16 | 0 | 7 | 4 | 3 | 2.0 | 7.5 | 0 | 0 | 0 | 0 | 0 | 1 | 0 | 0 | 0 |
| 2013 | PIT | 14 | 10 | 33 | 20 | 13 | 0.0 | 0.0 | 0 | 0 | 0 | 0 | 1 | 1 | 0 | 0 | 0 |
| 2014 | PIT | 12 | 11 | 21 | 12 | 9 | 1.0 | 7.0 | 0 | 0 | 0 | 0 | 0 | 0 | 0 | 0 | 0 |
| 2015 | PIT | 16 | 9 | 14 | 11 | 3 | 1.0 | 9.0 | 0 | 0 | 0 | 0 | 1 | 0 | 0 | 0 | 0 |
| 2016 | Jets | 11 | 10 | 35 | 25 | 10 | 3.5 | 16.5 | 0 | 0 | 0 | 0 | 0 | 1 | 0 | 0 | 0 |
| 2017 | Jets | 16 | 14 | 55 | 39 | 16 | 1.5 | 7.5 | 0 | 0 | 0 | 0 | 0 | 0 | 0 | 0 | 0 |
| Caree | er Totals | 106 | 55 | 180 | 122 | 58 | 10.0 | 53.0 | 0 | 0 | 0 | 0 | 2 | 3 | 1 | 0 | 0 |

NEWYORKJETS.com • @NYJETS • @NYJETSPR >>>> 2018 NEW YORK JETS MEDIA GUIDE



2012 PIT

(GPIGSIDNPIIA): 16101010

Saw action on the defensive line in all 16 games...Set a then careerhigh with 2.0 sacks and was part of a defense that finished second in the NFL in fewest rushing yards allowed per game (90.6). **SEASON HIGHLIGHTS: (12/30 vs. CLV)**...Registered a half-sack on Thad Lewis, giving him a previous career-high of 2.0 sacks on the season. (10/7 vs. **PHI)**...Registered a strip-sack of Michael Vick, the first forced fumble of his career and his first sack of the season.

2011 PIT

(GP|GS|DNP|IA): 14|1|2|0

Appeared in 14 games (one start)...Saw increased action on the defensive line in place of injured DL Casey Hampton during the postseason...Notched 11 tackles and a sack during the regular season and recorded four tackles in the playoffs. **POSTSEASON HIGHLIGHTS: (WILD CARD: 1/8 at DEN)**...Made his postseason debut after being inactive for all three playoff games in 2010...Registered four tackles and a quarterback pressure. **SEASON HIGHLIGHTS: (10/23 at ARZ)**... Started his first career game and posted a season-high five tackles... Was part of a defense that held ARZ to 73 yards rushing. **(9/18 vs. SEA)**...Recorded his first career half-sack with LB LaMarr Woodley... Added one quarterback pressure and was part of a defense that held SEA to 164 total yards.

2010 PIT

(GP|GS|DNP|IA): 7|0|0|5

Appeared in seven regular season contests...Finished his rookie campaign with two tackles and one fumble recovery...Missed three games due to a neck injury and was inactive for the final two regular season games and all three postseason contests. **SEASON HIGHLIGHTS: (9/19 at TEN)**...Made his NFL debut along the defensive line and recorded his first career tackle and first fumble recovery... Was part of a defense that forced six turnovers and limited TEN to only 46 rushing yards.

2009 PIT

(GP|GS|DNP|IA): 0|0|0|0

Spent time on the PIT practice squad.

CAREER TRANSACTIONS

- 03/21/16, NYJ, Signed, UFA (PIT)
- 04/18/13, PIT, Re-Signed, RFA
- 10/30/10, PIT, Signed from Practice Squad
- 10/11/10, PIT, Signed, Practice Squad
- 10/07/10, PIT, Waived
- 10/02/10, PIT, Signed from Practice Squad
- 09/22/10, PIT, Signed, Practice Squad
- 09/20/10, PIT, Waived
- 09/18/10, PIT, Signed from Practice Squad
- 09/06/10, PIT, Signed, Practice Squad
- 09/04/10, PIT, Waived
- 01/05/10, PIT, Reserve/Future
- 12/02/09, PIT, Signed, Practice Squad
- 11/27/09, PIT, Terminated from Practice Squad
- 09/07/09, PIT, Signed, Practice Squad
- 09/05/09, PIT, Waived
- 05/01/09, PIT, Signed, Undrafted FA

OFF THE FIELD

• Signed up for a ballet class during his second semester of his junior year at Troy.

FOLLOW **STEVE**

O @bigblackmclendon

BEFORE THE NFL

• Lettered in all four years along the defensive line at Troy...Recorded 91 career tackles (including 10.0 for loss) and 3.0 sacks...As a senior, played in all 13 games and posted 40 tackles (including 7.0 for loss), 3.0 sacks and eight quarterback hurries.

• First-team all-region as a junior and senior at Ozark Carroll (AL) HS...Recorded 324 career tackles (including 64.0 for loss) and 12.0 sacks...Named MVP in three sports – football, basketball and track.

| | | CARE | ER BESTS |
|-----------------------|-----|--------------------|----------|
| Category | No. | Орр | Date |
| Tackles | 7 | 2x, last at DEN | 12/10/17 |
| Sacks | 2.0 | vs. CIN | 09/11/16 |
| Passes Defensed | 1 | Twice, last at SEA | 11/29/15 |
| Forced Fumbles | 1 | 3X, last at MIA | 11/06/16 |
| Fumble Recoveries | 1 | at TEN | 09/19/10 |
| Longest Fumble Return | 7 | at TEN | 09/19/10 |



CAREER SACKS

99

| Date | Орр | Qtr | Dwn | Last LOS | Quarterback | Shared | Yds |
|-------------|-------------|-----|-----|----------|-----------------|---------------------|-----|
| 09/18/11 | PIT vs SEA | 4 | 1 | PIT 33 | Tavaris Jackson | LB LaMarr Woodley | 3 |
| 12/08/11 | PIT vs. CLV | 2 | 3 | PIT 49 | Colt McCoy | LB Larry Foote | 5 |
| 10/07/12 | PIT vs PHI | 3 | 1 | PIT 49 | Michael Vick** | - | 2 |
| 12/23/12 | PIT vs CIN | 4 | 2 | PIT 46 | Andy Dalton | DL Brett Keisel | 7 |
| 12/30/12 | PIT vs CLV | 3 | 1 | PIT 38 | Thad Lewis | DL Cameron Heyward | 2 |
| 09/21/14 | PIT at CAR | 2 | 1 | CAR 23 | Cam Newton | - | 7 |
| 11/01/15 | PIT vs CIN | 3 | 1 | PIT 33 | Andy Dalton | - | 9 |
| 09/11/16 | NYJ vs CIN | 1 | 1 | CIN 36 | Andy Dalton | - | 5 |
| 09/11/16 | NYJ vs CIN | 2 | 1 | CIN 25 | Andy Dalton | - | 9 |
| 11/13/16 | NYJ vs LA | 2 | 3 | LA 20 | Case Keenum | LB Lorenzo Mauldin | 3 |
| 11/13/16 | NYJ vs LA | 3 | 2 | NYJ 19 | Case Keenum | - | 1 |
| 11/02/17 | NYJ vs BUF | 2 | 1 | BUF 46 | Tyrod Taylor | DL Leonard Williams | 9 |
| 11/26/17 | NYJ vs CAR | 1 | 1 | CAR 34 | Cam Newton | | 3 |
| **Forced Fu | ımble | | | | | | |

| | | | | | | | | | | | | P | OSTS | EASO | N ST | ATIS | ΓΙCS |
|-------|------|----|----|----|---|---|-----|-----|-----|-----|----|----|------|------|------|------|------|
| Year | Team | GP | GS | TT | S | Α | Sk | Yds | Int | Yds | Lg | TD | PD | FF | FR | Yds | TD |
| 2010 | PIT | 0 | 0 | 0 | 0 | 0 | 0.0 | 0.0 | 0 | 0 | 0 | 0 | 0 | 0 | 0 | 0 | 0 |
| 2011 | PIT | 1 | 0 | 4 | 4 | 0 | 0.0 | 0.0 | 0 | 0 | 0 | 0 | 0 | 0 | 0 | 0 | 0 |
| 2014 | PIT | 1 | 0 | 1 | 0 | 1 | 0.0 | 0.0 | 0 | 0 | 0 | 0 | 0 | 0 | 0 | 0 | 0 |
| 2015 | PIT | 2 | 1 | 4 | 4 | 0 | 0.0 | 0.0 | 0 | 0 | 0 | 0 | 0 | 0 | 0 | 0 | 0 |
| Total | 5 | 4 | 1 | 9 | 8 | 1 | 0.0 | 0.0 | 0 | 0 | 0 | 0 | 0 | 0 | 0 | 0 | 0 |

| | | | | | | | CAREER FUR | IBLES |
|----------|------------|-----|-----|----------|-------------------|-------------------|-----------------|--------------|
| Date | Орр | Qtr | Dwn | Last LOS | Fumbled | Forced | Recovered | Yds |
| 09/19/10 | PIT at TEN | 3 | 2 | TEN 42 | QB Vince Young** | LB James Harrison | McLendon | 7 |
| 10/07/12 | PIT vs PHI | 3 | 1 | PIT 49 | QB Michael Vick** | McLendon | G Danny Watkins | - |
| 11/17/13 | PIT vs DET | 4 | 4 | PIT 10 | P Sam Martin | McLendon | S Ryan Clark | 0 |
| 11/06/16 | NYJ at MIA | 1 | 1 | MIA 25 | RB Jay Ayaji | McLendon | RB Jay Ayaji | - |
| **Caused | on a sack | | | | | | | |



NEWYORKJETS.com · @NYJETS · @NYJETSPR >>>> 2018 NEW YORK JETS MEDIA GUIDE



| | GP | GS | | - | | | | | | | | | | | | |
|--------|--|--|--|---|--|---|---|---|--|---|---|---|---|---|---|--|
| | | 65 | TT | S | Α | Sk | Yds | Int | Yds | Lg | TD | PD | FF | FR | Yds | TD |
| at BUF | 1 | 1 | 4 | 2 | 2 | - | - | - | - | - | - | - | - | - | - | - |
| at OAK | 1 | 1 | 1 | 1 | 0 | - | - | - | - | - | - | - | - | - | - | - |
| MIA | 1 | 0 | 1 | 1 | 0 | - | - | - | - | - | - | - | - | - | - | - |
| JAX | 1 | 1 | 3 | 3 | 0 | - | - | - | - | - | - | - | - | - | - | - |
| at CLV | 1 | 1 | 4 | 3 | 1 | - | - | - | - | - | - | - | - | - | - | - |
| NE | 1 | 0 | 3 | 1 | 2 | - | - | - | - | - | - | - | - | - | - | - |
| at MIA | 1 | 1 | 2 | 2 | 0 | - | - | - | - | - | - | - | - | - | - | - |
| ATL | 1 | 1 | 5 | 4 | 1 | - | - | - | - | - | - | - | - | - | - | - |
| BUF | 1 | 1 | 4 | 2 | 2 | 0.5 | 4.5 | - | - | - | - | - | - | - | - | - |
| at TB | 1 | 1 | 6 | 5 | 1 | - | - | - | - | - | - | - | - | - | - | - |
| CAR | 1 | 1 | 2 | 1 | 1 | 1.0 | 3.0 | - | - | - | - | - | - | - | - | - |
| KC | 1 | 1 | 1 | 1 | 0 | - | - | - | - | - | - | - | - | - | - | - |
| at DEN | 1 | 1 | 7 | 5 | 2 | - | - | - | - | - | - | - | - | - | - | - |
| at NO | 1 | 1 | 3 | 3 | 0 | - | - | - | - | - | - | - | - | - | - | - |
| LAC | 1 | 1 | 6 | 3 | 3 | - | - | - | - | - | - | - | - | - | - | - |
| at NE | 1 | 1 | 3 | 2 | 1 | - | - | - | - | - | - | - | - | - | - | - |
| otals | 16 | 14 | 55 | 39 | 16 | 1.5 | 7.5 | 0 | 0 | 0 | 0 | 0 | 0 | 0 | 0 | 0 |
| | AIA AX AX AT CLV AT AT AT AT AT AT AT AT AT AT AT AT AT | 4IA 1 IAX 1 IAX 1 IAX 1 NE 1 IAX 1 | AIA 1 0 IAX 1 1 IAX 1 1 It CLV 1 1 NE 1 0 It MIA 1 1 ATL 1 1 | AIA 1 0 1 IAX 1 1 3 It CLV 1 1 4 NE 1 0 3 It MIA 1 1 2 ATL 1 1 5 BUF 1 1 4 It TB 1 1 6 CAR 1 1 2 KC 1 1 7 It DEN 1 1 7 It NO 1 1 3 AC 1 1 3 | AIA 1 0 1 1 AX 1 1 3 3 AX 1 1 3 3 At CLV 1 1 4 3 NE 1 0 3 1 At MIA 1 1 2 2 ATL 1 1 5 4 BUF 1 1 4 2 AT TB 1 1 6 5 CAR 1 1 2 1 AC 1 1 7 5 At DEN 1 1 3 3 AC 1 1 6 3 AC 1 1 3 2 | AIA 1 0 1 1 0 AX 1 1 3 3 0 AX 1 1 3 3 0 AX 1 1 3 3 0 AX 1 1 4 3 1 NE 1 0 3 1 2 ATL 1 1 2 2 0 ATL 1 1 5 4 1 BUF 1 1 4 2 2 AT TB 1 1 6 5 1 CAR 1 1 2 1 1 CAR 1 1 7 5 2 At DEN 1 1 3 3 0 AC 1 1 6 3 3 AC 1 1 3 2 1 | AIA 1 0 1 1 0 - AX 1 1 3 3 0 - AX 1 1 3 3 0 - AX 1 1 3 3 0 - AX 1 1 4 3 1 - NE 1 0 3 1 2 - ATL 1 1 2 2 0 - ATL 1 1 5 4 1 - SUF 1 1 4 2 2 0.5 AT TB 1 1 6 5 1 - CAR 1 1 2 1 1 1.0 CC 1 1 1 1 0 - AC 1 1 3 3 0 - AC 1 1 6 3 3 - AC 1 1 3 <td>AIA 1 0 1 1 0 - - AX 1 1 3 3 0 - - AX 1 1 3 3 0 - - AX 1 1 1 3 3 0 - - AX 1 1 1 4 3 1 - - NE 1 0 3 1 2 - - - ATL 1 1 2 2 0 - - - ATL 1 1 5 4 1 - - - ATL 1 1 6 5 1 - - - ATTB 1 1 2 1 1 1.0 3.0 - CC 1 1 1 1 0 - - - AC 1 1 3 3 0 - - <</td> <td>AIA 1 0 1 1 0 - - - AX 1 1 3 3 0 - - - AX 1 1 1 3 3 0 - - - AX 1 1 1 4 3 1 - - - At CLV 1 1 0 3 1 2 - - - NE 1 0 3 1 2 - - - - At MIA 1 1 2 2 0 - - - At MIA 1 1 2 2 0.5 4.5 - - ATL 1 1 4 2 2 0.5 4.5 - - ATL 1 1 4 2 2 0.5 4.5 - - CAR 1 1 2 1 1 1.0 3.0 - <</td> <td>AIA 1 0 1 1 0 -</td> <td>AIA 1 0 1 1 0 -</td> <td>AIA 1 0 1 1 0 -</td> <td>AIA 1 0 1 1 0 -</td> <td>AIA 1 0 1 1 0 -</td> <td>AlA 1 0 1 1 0 -</td> <td>AliA 1 0 1 1 0 -</td> | AIA 1 0 1 1 0 - - AX 1 1 3 3 0 - - AX 1 1 3 3 0 - - AX 1 1 1 3 3 0 - - AX 1 1 1 4 3 1 - - NE 1 0 3 1 2 - - - ATL 1 1 2 2 0 - - - ATL 1 1 5 4 1 - - - ATL 1 1 6 5 1 - - - ATTB 1 1 2 1 1 1.0 3.0 - CC 1 1 1 1 0 - - - AC 1 1 3 3 0 - - < | AIA 1 0 1 1 0 - - - AX 1 1 3 3 0 - - - AX 1 1 1 3 3 0 - - - AX 1 1 1 4 3 1 - - - At CLV 1 1 0 3 1 2 - - - NE 1 0 3 1 2 - - - - At MIA 1 1 2 2 0 - - - At MIA 1 1 2 2 0.5 4.5 - - ATL 1 1 4 2 2 0.5 4.5 - - ATL 1 1 4 2 2 0.5 4.5 - - CAR 1 1 2 1 1 1.0 3.0 - < | AIA 1 0 1 1 0 - | AIA 1 0 1 1 0 - | AIA 1 0 1 1 0 - | AIA 1 0 1 1 0 - | AIA 1 0 1 1 0 - | AlA 1 0 1 1 0 - | AliA 1 0 1 1 0 - |

| | | | | | | | | | | | | | 201 | 16 NE | WYC | DRK J | ETS |
|-------|--------|-----|-------|----|----|----|-----|------|-----|-----|----|----|-----|-------|-----|-------|-----|
| Date | Орр | GP | GS | TT | S | A | Sk | Yds | Int | Yds | Lg | TD | PD | FF | FR | Yds | TD |
| 9/11 | CIN | 1 | 1 | 5 | 5 | - | 2.0 | 14.0 | - | - | - | - | - | - | - | - | - |
| 9/15 | at BUF | 1 | 1 | - | - | - | - | - | - | - | - | - | - | - | - | - | - |
| 9/25 | at KC | 1 | 1 | 3 | 3 | - | - | - | - | - | - | - | - | - | - | - | - |
| 10/2 | SEA | 1 | 1 | 4 | 1 | 3 | - | - | - | - | - | - | - | - | - | - | - |
| 10/9 | at PIT | 1 | 1 | 3 | 2 | 1 | - | - | - | - | - | - | - | - | - | - | - |
| 10/17 | at ARZ | 1 | 1 | 5 | 5 | - | - | - | - | - | - | - | - | - | - | - | - |
| 10/23 | BLT | 1 | 1 | 2 | 2 | - | - | - | - | - | - | - | - | - | - | - | - |
| 10/30 | at CLV | 1 | 1 | - | - | - | - | - | - | - | - | - | - | - | - | - | - |
| 11/6 | at MIA | 1 | 1 | 5 | 2 | 3 | - | - | - | - | - | - | - | 1 | - | - | - |
| 11/13 | LA | 1 | 1 | 7 | 5 | 2 | 1.5 | 2.5 | - | - | - | - | - | - | - | - | - |
| 11/27 | NE | 1 | 0 | 1 | - | 1 | - | - | - | - | - | - | - | - | - | - | - |
| 12/5 | IND | INA | CTIVE | | | | | | | | | | | | | | |
| 12/11 | at SF | INA | CTIVE | | | | | | | | | | | | | | |
| 12/17 | MIA | INA | CTIVE | | | | | | | | | | | | | | |
| 12/24 | at NE | INA | CTIVE | | | | | | | | | | | | | | |
| 1/1 | BUF | INA | CTIVE | | | | | | | | | | | | | | |
| 2016 | Totals | 11 | 10 | 35 | 25 | 10 | 3.5 | 16.5 | 0 | 0 | 0 | 0 | 0 | 1 | 0 | 0 | 0 |



2015 PITTSBURGH STEELERS

| Date | Орр | GP | GS | TT | S | Α | Sk | Yds | Int | Yds | Lg | TD | PD | FF | FR | Yds | TD |
|-------|--------|----|----|----|----|---|-----|-----|-----|-----|-----|----|----|----|----|-----|----|
| 9/10 | at NE | 1 | 1 | 2 | 1 | 1 | - | - | - | - | - | - | - | - | - | - | - |
| 9/20 | SF | 1 | 1 | 1 | 1 | 0 | - | - | - | - | - | - | - | - | - | - | - |
| 9/27 | at SL | 1 | 1 | 2 | 2 | 0 | - | - | - | - | - | - | - | - | - | - | - |
| 10/1 | BLT | 1 | 1 | - | - | - | - | - | - | - | - | - | - | - | - | - | - |
| 10/12 | at SD | 1 | 0 | - | - | - | - | - | - | - | - | - | - | - | - | - | - |
| 10/18 | ARZ | 1 | 0 | - | - | - | - | - | - | - | - | - | - | - | - | - | - |
| 10/25 | at KC | 1 | 1 | 1 | 1 | 0 | - | - | - | - | - | - | - | - | - | - | - |
| 11/1 | CIN | 1 | 1 | 2 | 2 | 0 | 1.0 | 9.0 | - | - | - | - | - | - | - | - | - |
| 11/8 | OAK | 1 | 0 | - | - | - | - | - | - | - | - | - | - | - | - | - | - |
| 11/15 | CLV | 1 | 1 | 1 | 1 | 0 | - | - | - | - | - | - | - | - | - | - | - |
| 11/29 | at SEA | 1 | 0 | 2 | 1 | 1 | - | - | - | - | - | - | 1 | - | - | - | - |
| 12/6 | IND | 1 | 0 | - | - | - | - | - | - | - | - | - | - | - | - | - | - |
| 12/13 | at CIN | 1 | 1 | - | - | - | - | - | - | - | - | - | - | - | - | - | - |
| 12/20 | DEN | 1 | 0 | 1 | 1 | 0 | - | - | - | - | - | - | - | - | - | - | - |
| 12/27 | at BLT | 1 | 1 | 1 | 0 | 1 | - | - | - | - | - | - | - | - | - | - | - |
| 1/3 | at CLV | 1 | 0 | 1 | 1 | 0 | - | - | - | - | - | - | - | - | - | - | - |
| 2015 | Totals | 16 | 9 | 14 | 11 | 3 | 1.0 | 9.0 | 0 | 0 | 0 | 0 | 1 | 0 | 0 | 0 | 0 |
| Post | season | | | | | | | | | | | | | | | | |
| Date | Орр | GP | GS | TT | S | Α | Sk | Yds | Int | Yds | Lg | TD | PD | FF | FR | Yds | TD |
| 1/9 | at CIN | 1 | 1 | 1 | 1 | 0 | - | - | - | - | - | - | - | - | - | - | - |
| 1/17 | at DEN | 1 | 0 | 3 | 3 | 0 | - | - | - | - | - | - | - | - | - | - | - |
| Total | 5 | 2 | 1 | 4 | 4 | 0 | 0.0 | 0.0 | 0 | 0 | 0.0 | 0 | 0 | 0 | 0 | 0 | 0 |

2014 PITTSBURGH STEELERS

| Date | Орр | GP | GS | TT | S | Α | Sk | Yds | Int | Yds | Lg | TD | PD | FF | FR | Yds | TD |
|-------|--------|------|-------|----|----|---|-----|-----|-----|-----|-----|----|----|----|----|-----|----|
| 9/7 | CLV | 1 | 1 | 3 | 3 | 0 | - | - | - | - | -9 | - | - | - | - | - | - |
| 9/11 | at BLT | 1 | 1 | 6 | 2 | 4 | - | - | - | _ | _ | - | - | - | - | - | _ |
| 9/21 | at CAR | 1 | 1 | 2 | 2 | 0 | 1.0 | 7.0 | _ | - | _ | - | - | - | - | _ | _ |
| 9/28 | ТВ | 1 | 1 | 3 | 2 | 1 | - | - | - | - | - | - | - | - | - | - | - |
| 10/5 | at JAX | 1 | 1 | - | - | - | - | - | - | - | - | - | - | - | - | - | - |
| 10/12 | at CLV | 1 | 1 | - | - | - | - | - | - | - | - | - | - | - | - | - | - |
| 10/20 | HST | INAC | CTIVE | | | | | | | | | | | | | | |
| 10/26 | IND | INAC | CTIVE | | | | | | | | | | | | | | |
| 11/2 | BLT | 1 | 1 | 2 | 1 | 1 | - | - | - | - | - | - | - | - | - | - | - |
| 11/9 | at NYJ | 1 | 0 | 1 | 1 | 0 | - | - | - | - | - | - | - | - | - | - | - |
| 11/17 | at TEN | INAC | CTIVE | | | | | | | | | | | | | | |
| 11/30 | NO | INAC | CTIVE | | | | | | | | | | | | | | |
| 12/7 | at CIN | 1 | 1 | 1 | 1 | 0 | - | - | - | - | - | - | - | - | - | - | - |
| 12/14 | at ATL | 1 | 1 | - | - | - | - | - | - | - | - | - | - | - | - | - | - |
| 12/21 | KC | 1 | 1 | - | - | - | - | - | - | - | - | - | - | - | - | - | - |
| 12/28 | CIN | 1 | 1 | 3 | 0 | 3 | - | - | - | - | - | - | - | - | - | - | - |
| 2014 | Totals | 12 | 11 | 21 | 12 | 9 | 1.0 | 7.0 | 0 | 0 | 0 | 0 | 0 | 0 | 0 | 0 | 0 |
| Post | season | | | | | | | | | | | | | | | | |
| Date | Орр | GP | GS | TT | S | A | Sk | Yds | Int | Yds | Lg | TD | PD | FF | FR | Yds | TD |
| 1/3 | BLT | 1 | 0 | 1 | 0 | 1 | - | - | - | - | - | - | - | - | - | - | - |
| Total | 5 | 1 | 0 | 1 | 0 | 1 | 0 | 0 | 0 | 0 | 0.0 | 0 | 0 | 0 | 0 | 0 | 0 |



2013 PITTSBURGH STEELERS

| Орр | GP | GS | TT | S | Α | Sk | Yds | Int | Yds | Lg | TD | PD | FF | FR | Yds | TD |
|--------|--|---|--|---|--|--|--|---|--|---|---|---|---|---|---|---|
| TEN | 1 | 1 | 6 | 2 | 4 | - | - | - | - | - | - | - | - | - | - | - |
| at CIN | 1 | 1 | 2 | 0 | 2 | - | - | - | - | - | - | - | - | - | - | - |
| CHI | 1 | 0 | 5 | 3 | 2 | - | - | - | - | - | - | - | - | - | - | - |
| at MIN | 1 | 1 | 4 | 4 | 0 | - | - | - | - | - | - | 1 | - | - | - | - |
| at NYJ | 1 | 0 | - | - | - | - | - | - | - | - | - | - | - | - | - | - |
| BLT | 1 | 1 | 3 | 3 | 0 | - | - | - | - | - | - | - | - | - | - | - |
| at OAK | 1 | 1 | 4 | 4 | 0 | - | - | - | - | - | - | - | - | - | - | - |
| at NE | 1 | 1 | 1 | 0 | 1 | - | - | - | - | - | - | - | - | - | - | - |
| BUF | 1 | 1 | 1 | 1 | 0 | - | - | - | - | - | - | - | - | - | - | - |
| DET | 1 | 0 | 2 | 2 | 0 | - | - | - | - | - | - | - | 1 | - | - | - |
| at CLV | 1 | 1 | - | - | - | - | - | - | - | - | - | - | - | - | - | - |
| at BLT | INAC | CTIVE | | | | | | | | | | | | | | |
| MIA | 1 | 1 | 1 | 0 | 1 | - | - | - | - | - | - | - | - | - | - | - |
| CIN | INAC | CTIVE | | | | | | | | | | | | | | |
| at GB | 1 | 0 | 1 | 0 | 1 | - | - | - | - | - | - | - | - | - | - | - |
| CLV | 1 | 1 | 3 | 1 | 2 | - | - | - | - | - | - | - | - | - | - | - |
| Totals | 14 | 10 | 33 | 20 | 13 | 0.0 | 0.0 | 0 | 0 | 0 | 0 | 1 | 1 | 0 | 0 | 0 |
| | TEN at CIN CHI at MIN at NYJ BLT at OAK at NE BUF DET at CLV at BLT MIA CIN at GB CLV | TEN1at CIN1CHI1at MIN1at NYJ1BLT1at OAK1at NE1BUF1DET1at CLV1at GB1CLV1 | TEN11at CIN11CHI10at MIN11at NYJ10BLT11at OAK11at NE11BUF11DET10at CLV11at BLTINACTIVEMIA11CININACTIVEat GB10CLV11 | TEN 1 1 6 at CIN 1 1 2 CHI 1 0 5 at MIN 1 1 4 at NYJ 1 0 - BLT 1 1 3 at OAK 1 1 4 at NE 1 1 1 BUF 1 1 1 DET 1 0 2 at CLV 1 1 - at BLT INACTIVE - - MIA 1 1 1 1 CIN INACTIVE - - at GB 1 0 1 1 CLV 1 1 3 - | $\begin{array}{cccccccccccccccccccccccccccccccccccc$ | TEN 1 1 6 2 4 at CIN 1 1 2 0 2 CHI 1 0 5 3 2 at MIN 1 1 4 4 0 at NYJ 1 0 - - - BLT 1 1 3 3 0 at OAK 1 1 4 4 0 at NE 1 1 1 0 1 BUF 1 1 1 0 1 BUF 1 1 - - - at CLV 1 1 - - - at BLT INACTIVE - - - - at GB 1 0 1 0 1 1 CLV 1 1 3 1 2 2 | TEN 1 1 6 2 4 - at CIN 1 1 2 0 2 - CHI 1 0 5 3 2 - at MIN 1 1 4 4 0 - at MIN 1 1 4 4 0 - at NYJ 1 0 - - - - BLT 1 1 3 3 0 - at OAK 1 1 4 4 0 - at NE 1 1 1 0 1 - BUF 1 1 1 0 1 - DET 1 0 2 2 0 - at CLV 1 1 - - - - at BLT INACTIVE - - - - - MIA 1 1 0 1 - - at GB 1 <td>TEN 1 1 6 2 4 - - at CIN 1 1 2 0 2 - - CHI 1 0 5 3 2 - - at MIN 1 1 4 4 0 - - at MIN 1 1 4 4 0 - - at NYJ 1 0 - - - - - BLT 1 1 3 3 0 - - - at OAK 1 1 4 4 0 - - - at NE 1 1 1 0 1 - - - BUF 1 1 1 0 - - - - at CLV 1 1 2 0 - - - - at GB 1 0 1 0 1 - - - CLV<td>TEN 1 1 6 2 4 - - - at CIN 1 1 2 0 2 - - - CHI 1 0 5 3 2 - - - at MIN 1 1 4 4 0 - - - at NYJ 1 0 - - - - - - - at NYJ 1 0 - - - - - - - at NYJ 1 0 - - - - - - - at OAK 1 1 3 3 0 - - - - at NE 1 1 1 0 1 - - - - - - BUF 1 1 1 0 1 - - - - - - - - - - - - -<</td><td>TEN 1 1 6 2 4 - - - - - at CIN 1 1 2 0 2 - - - - CHI 1 0 5 3 2 - - - - at MIN 1 1 4 4 0 - - - - at NYJ 1 0 - - - - - - - BLT 1 1 3 3 0 - - - - at OAK 1 1 4 4 0 - - - - at NE 1 1 1 0 1 - <td< td=""><td>TEN 1 1 6 2 4 -</td><td>TEN 1 1 6 2 4 -</td><td>TEN 1 1 6 2 4 - 1</td><td>TEN 1 1 6 2 4 -</td><td>TEN 1 1 6 2 4 -</td><td>TEN 1 1 6 2 4 -</td></td<></td></td> | TEN 1 1 6 2 4 - - at CIN 1 1 2 0 2 - - CHI 1 0 5 3 2 - - at MIN 1 1 4 4 0 - - at MIN 1 1 4 4 0 - - at NYJ 1 0 - - - - - BLT 1 1 3 3 0 - - - at OAK 1 1 4 4 0 - - - at NE 1 1 1 0 1 - - - BUF 1 1 1 0 - - - - at CLV 1 1 2 0 - - - - at GB 1 0 1 0 1 - - - CLV <td>TEN 1 1 6 2 4 - - - at CIN 1 1 2 0 2 - - - CHI 1 0 5 3 2 - - - at MIN 1 1 4 4 0 - - - at NYJ 1 0 - - - - - - - at NYJ 1 0 - - - - - - - at NYJ 1 0 - - - - - - - at OAK 1 1 3 3 0 - - - - at NE 1 1 1 0 1 - - - - - - BUF 1 1 1 0 1 - - - - - - - - - - - - -<</td> <td>TEN 1 1 6 2 4 - - - - - at CIN 1 1 2 0 2 - - - - CHI 1 0 5 3 2 - - - - at MIN 1 1 4 4 0 - - - - at NYJ 1 0 - - - - - - - BLT 1 1 3 3 0 - - - - at OAK 1 1 4 4 0 - - - - at NE 1 1 1 0 1 - <td< td=""><td>TEN 1 1 6 2 4 -</td><td>TEN 1 1 6 2 4 -</td><td>TEN 1 1 6 2 4 - 1</td><td>TEN 1 1 6 2 4 -</td><td>TEN 1 1 6 2 4 -</td><td>TEN 1 1 6 2 4 -</td></td<></td> | TEN 1 1 6 2 4 - - - at CIN 1 1 2 0 2 - - - CHI 1 0 5 3 2 - - - at MIN 1 1 4 4 0 - - - at NYJ 1 0 - - - - - - - at NYJ 1 0 - - - - - - - at NYJ 1 0 - - - - - - - at OAK 1 1 3 3 0 - - - - at NE 1 1 1 0 1 - - - - - - BUF 1 1 1 0 1 - - - - - - - - - - - - -< | TEN 1 1 6 2 4 - - - - - at CIN 1 1 2 0 2 - - - - CHI 1 0 5 3 2 - - - - at MIN 1 1 4 4 0 - - - - at NYJ 1 0 - - - - - - - BLT 1 1 3 3 0 - - - - at OAK 1 1 4 4 0 - - - - at NE 1 1 1 0 1 - <td< td=""><td>TEN 1 1 6 2 4 -</td><td>TEN 1 1 6 2 4 -</td><td>TEN 1 1 6 2 4 - 1</td><td>TEN 1 1 6 2 4 -</td><td>TEN 1 1 6 2 4 -</td><td>TEN 1 1 6 2 4 -</td></td<> | TEN 1 1 6 2 4 - | TEN 1 1 6 2 4 - | TEN 1 1 6 2 4 - 1 | TEN 1 1 6 2 4 - | TEN 1 1 6 2 4 - | TEN 1 1 6 2 4 - |

2012 PITTSBURGH STEELERS

| Date | Орр | GP | GS | TT | S | Α | Sk | Yds | Int | Yds | Lg | TD | PD | FF | FR | Yds | TD |
|-------|--------|----|----|----|---|---|-----|-----|------|-----|----|----|----|----|----|-----|----|
| 9/9 | at DEN | 1 | 0 | | | ~ | JR | Tus | IIIX | 145 | -9 | TB | 10 | | | Tus | |
| | | 1 | | - | - | - | - | - | - | - | - | - | - | - | - | - | - |
| 9/16 | VYJ | 1 | 0 | 2 | I | I | - | - | - | - | - | - | - | - | - | - | - |
| 9/23 | at OAK | 1 | 0 | - | - | - | - | - | - | - | - | - | - | - | - | - | - |
| 10/7 | PHI | 1 | 0 | 1 | 1 | 0 | 1.0 | 2.0 | - | - | - | - | - | 1 | - | - | - |
| 10/11 | at TEN | 1 | 0 | - | - | - | - | - | - | - | - | - | - | - | - | - | - |
| 10/21 | at CIN | 1 | 0 | - | - | - | - | - | - | - | - | - | - | - | - | - | - |
| 10/28 | WAS | 1 | 0 | - | - | - | - | - | - | - | - | - | - | - | - | - | - |
| 11/4 | at NYG | 1 | 0 | - | - | - | - | - | - | - | - | - | - | - | - | - | - |
| 11/12 | KC | 1 | 0 | - | - | - | - | - | - | - | - | - | - | - | - | - | - |
| 11/18 | BLT | 1 | 0 | - | - | - | - | - | - | - | - | - | - | - | - | - | - |
| 11/25 | at CLV | 1 | 0 | 1 | 1 | 0 | - | - | - | - | - | - | - | - | - | - | - |
| 12/2 | at BLT | 1 | 0 | 1 | 1 | 0 | - | - | - | - | - | - | - | - | - | - | - |
| 12/9 | SD | 1 | 0 | - | - | - | - | - | - | - | - | - | - | - | - | - | - |
| 12/16 | at DAL | 1 | 0 | - | - | - | - | - | - | - | - | - | - | - | - | - | - |
| 12/23 | CIN | 1 | 0 | 1 | 0 | 1 | 0.5 | 3.5 | - | - | - | - | - | - | - | - | - |
| 12/30 | CLV | 1 | 0 | 1 | 0 | 1 | 0.5 | 2.0 | - | - | - | - | - | - | - | - | - |
| 2012 | Totals | 16 | 0 | 7 | 4 | 3 | 2.0 | 7.5 | 0 | 0 | 0 | 0 | 0 | 1 | 0 | 0 | 0 |



| | | | | | | | | | | | 2 | 011 | PITTS | 5BUR(| GH S' | TEEL | ERS |
|-------|--------|-----|-------|-----|---|---|-----|-----|-----|-----|-----|-----|-------|-------|-------|------|-----|
| Date | Орр | GP | GS | TT | S | Α | Sk | Yds | Int | Yds | Lg | TD | PD | FF | FR | Yds | TD |
| 9/11 | at BLT | DID | NOT P | LAY | | | | | | | | | | | | | |
| 9/18 | SEA | 1 | 0 | 1 | 0 | 1 | 0.5 | 3.0 | - | - | - | - | - | - | - | - | - |
| 9/25 | at IND | DID | NOT P | LAY | | | | | | | | | | | | | |
| 10/2 | at HST | 1 | 0 | - | - | - | - | - | - | - | - | - | - | - | - | - | - |
| 10/9 | TEN | 1 | 0 | - | - | - | - | - | - | - | - | - | - | - | - | - | - |
| 10/16 | JAX | 1 | 0 | 1 | 0 | 1 | - | - | - | - | - | - | - | - | - | - | - |
| 10/23 | at ARZ | 1 | 1 | 5 | 4 | 1 | - | - | - | - | - | - | - | - | - | - | - |
| 10/30 | NE | 1 | 0 | - | - | - | - | - | - | - | - | - | - | - | - | - | - |
| 11/6 | BLT | 1 | 0 | 1 | 1 | 0 | - | - | - | - | - | - | - | - | - | - | - |
| 11/13 | at CIN | 1 | 0 | 1 | 1 | 0 | - | - | - | - | - | - | - | - | - | - | - |
| 11/27 | at KC | 1 | 0 | 2 | 2 | 0 | - | - | - | - | - | - | - | - | - | - | - |
| 12/4 | CIN | 1 | 0 | - | - | - | - | - | - | - | - | - | - | - | - | - | - |
| 12/8 | CLV | 1 | 0 | 2 | 1 | 1 | 0.5 | 2.5 | - | - | - | - | - | - | - | - | - |
| 12/19 | at SF | 1 | 0 | - | - | - | - | - | - | - | - | - | - | - | - | - | - |
| 12/24 | SL | 1 | 0 | - | - | - | - | - | - | - | - | - | - | - | - | - | - |
| 1/1 | at CLV | 1 | 0 | - | - | - | - | - | - | - | - | - | - | - | - | - | - |
| 2011 | Totals | 14 | 1 | 13 | 9 | 4 | 1.0 | 5.5 | 0 | 0 | 0 | 0 | 0 | 0 | 0 | 0 | 0 |
| Post | season | | | | | | | | | | | | | | | | |
| Date | Орр | GP | GS | TT | S | Α | Sk | Yds | Int | Yds | Lg | TD | PD | FF | FR | Yds | TD |
| 1/8 | at DEN | 1 | 0 | 4 | 4 | 0 | - | - | - | - | - | - | - | - | - | - | - |
| Total | 5 | 1 | 0 | 4 | 4 | 0 | 0 | 0 | 0 | 0 | 0.0 | 0 | 0 | 0 | 0 | 0 | 0 |

2010 PITTSBURGH STEELERS

| Date | Орр | GP | GS | TT | S | Α | Sk | Yds | Int | Yds | Lg | TD | PD | FF | FR | Yds | TD |
|-------|--------|-----|---------|-------|---|---|-----|-----|-----|-----|-----|----|----|----|----|-----|----|
| 9/12 | ATL | PRA | CTICE | SQUAD | | | | | | | | | | | | | |
| 9/19 | at TEN | 1 | 0 | 1 | 1 | 0 | - | - | - | - | - | - | - | - | 1 | 0 | 0 |
| 9/29 | at TB | PRA | CTICE S | SQUAD | | | | | | | | | | | | | |
| 10/3 | BLT | 1 | 0 | - | - | - | - | - | - | - | - | - | - | - | - | - | - |
| 10/17 | CLV | PRA | CTICE S | SQUAD | | | | | | | | | | | | | |
| 10/24 | at MIA | PRA | CTICE S | SQUAD | | | | | | | | | | | | | |
| 10/31 | at NO | 1 | 0 | - | - | - | - | - | - | - | - | - | - | - | - | - | - |
| 11/8 | at CIN | 1 | 0 | - | - | - | - | - | - | - | - | - | - | - | - | - | - |
| 11/14 | NE | 1 | 0 | - | - | - | - | - | - | - | - | - | - | - | - | - | - |
| 11/21 | OAK | 1 | 0 | 1 | 1 | 0 | - | - | - | - | - | - | - | - | - | - | - |
| 11/28 | at BUF | 1 | 0 | - | - | - | - | - | - | - | - | - | - | - | - | - | - |
| 12/5 | at BLT | INA | CTIVE | | | | | | | | | | | | | | |
| 12/12 | CIN | INA | CTIVE | | | | | | | | | | | | | | |
| 12/19 | NYJ | INA | CTIVE | | | | | | | | | | | | | | |
| 12/23 | CAR | INA | CTIVE | | | | | | | | | | | | | | |
| 1/2 | at CLV | INA | CTIVE | | | | | | | | | | | | | | |
| 2010 | Totals | 7 | 0 | 2 | 2 | 0 | 0.0 | 0.0 | 0 | 0 | 0 | 0 | 0 | 0 | 1 | 0 | 0 |
| Post | season | | | | | | | | | | | | | | | | |
| Date | Орр | GP | GS | TT | S | Α | Sk | Yds | Int | Yds | Lg | TD | PD | FF | FR | Yds | TD |
| 1/15 | BLT | | CTIVE | | - | | | | | | | | | | | | |
| 1/23 | NYJ | | CTIVE | | | | | | | | | | | | | | |
| 2/6 | GB | | CTIVE | | | | | | | | | | | | | | |
| Total | | 0 | 0 | 0 | 0 | 0 | 0 | 0 | 0 | 0 | 0.0 | 0 | 0 | 0 | 0 | 0 | 0 |
| Totat | 3 | | • | 5 | 5 | 5 | 0 | 5 | U | 5 | 0.0 | 0 | 5 | 0 | 9 | 3 | 3 |



PRO CAREER

• Second-year safety who entered the league as an undrafted free agent with the Jets...Has appeared in four games, all as a rookie, posting five tackles and one pass defensed while scoring a touchdown after recovering a kickoff in the endzone...Missed his second season after being placed on injured reserve (08/16/17) with an injury suffered in training camp.

SEASON-BY-SEASON REVIEW

2017 NEW YORK JETS

Missed the entire season after being placed on injured reserve (8/16) with an injury suffered during training camp.

2016 NEW YORK JETS

(GP|GS|DNP|IA): 4|0|0|0

Spent the final four weeks of the season on the active roster after signing to the Jets practice squad as an undrafted free agent following training camp...Registered five tackles on defense, one pass defensed and one touchdown on a recovered kickoff in the season finale. **SEASON HIGHLIGHTS: (1/1 vs. BUF)**...Scored his first career touchdown when he recovered a kickoff in the endzone after BUF failed to take possession. **(12/24 at NE)**...Notched a career-high four tackles on defense. **(12/11 at SF)**...Made his NFL debut after being promoted from the Jets practice squad prior to the Week 14 game...Saw time on both defense and special teams, recording one tackle on defense.

BEFORE THE NFL

• Started 32-of-60 games for Appalachian State...Recorded 201 total tackles [83 solo], 6.0 tackles for loss and a sack, along with six interceptions for 149 yards...Named first-team All-Sun Belt Conference and honorable-mention All-Sun Belt Conference... Started all 12 games as a senior when he was moved to strong safety...Recorded 53 total tackles (30 solo), one tackle for loss, a half sack and three passes defensed...Named honorable-mention All-Sun Belt Conference.

• At Parkland HS (NC), finished with 13 interceptions, over 200 tackles and over 12 passes defensed.

FOLLOW DOUG

@21DM_ERA

(O) @36DM_ERA

OFF THE FIELD

- Graduated in May of 2018 from Appalachian State from their Masters of Public Administration Program.
- Founder of nonprofit Dream the Impossible focused on brining awareness to mental health.
- NFLPA week 15 community MVP.
- Majored in political science.
- All-conference performer in track during high school.
- Participated in the NFL's 18th annual Hometown Huddle, where New York Jets players unveiled an outdoor PLAY 60 multi-purpose game court for 30 children.

• Involved in the Jets PLAY 60 Wrap Up event within local middle schools, which benefited the American Heart Association.

CAREER TRANSACTIONS

- 08/16/17, NYJ, IR
- 12/08/16, NYJ, Signed from Practice Squad
- 09/04/16, NYJ, Signed, Practice Squad
- 09/03/16, NYJ, Waived
- 05/06/16, NYJ, Signed, Undrafted FA

| | | | CAI | REE | R TO | UCHDOWNS |
|----------|-------------|------|-----|-----|------|--------------|
| Date | Game | Туре | Qtr | Dwn | Yds | Note |
| 01/01/17 | NYJ vs. BUF | Ret | 4 | KO | 0 | Recovered KO |

| | | | | | | | | | | | | | C | AREE | R ST | ATIS | TICS |
|-------|-----------|----|----|----|---|---|-----|-----|-----|-----|----|----|----|------|------|--------|-------|
| Year | Team | GP | GS | TT | S | Α | Sk | Yds | Int | Yds | Lg | TD | PD | FF | FR | Yds | TD |
| 2016 | Jets | 4 | 0 | 5 | 5 | 0 | 0.0 | 0.0 | 0 | 0 | 0 | 0 | 1 | 0 | 0 | 0 | 0 |
| Caree | er Totals | 4 | 0 | 5 | 5 | 0 | 0.0 | 0.0 | 0 | 0 | 0 | 0 | 1 | 0 | 0 | 0 | 0 |
| | | | | | | | | | | | | | ļ | | ONAL | STATIS | STICS |

Special Teams Tackles: 1(career): 1 (2016)

DOUG MIDDLETON



| | | | | | | | | | | | | | 201 | 6 NE | W YC | JRK J | ETS |
|-------|--------|-----|---------|-------|---|---|-----|-----|-----|-----|----|----|-----|------|------|-------|-----|
| Date | Орр | GP | GS | TT | S | Α | Sk | Yds | Int | Yds | Lg | TD | PD | FF | FR | Yds | TD |
| 9/11 | CIN | PRA | CTICE S | QUAD | | | | | | | | | | | | | |
| 9/15 | at BUF | PRA | CTICE S | SQUAD | | | | | | | | | | | | | |
| 9/25 | at KC | PRA | CTICE S | SQUAD | | | | | | | | | | | | | |
| 10/2 | SEA | PRA | CTICE S | QUAD | | | | | | | | | | | | | |
| 10/9 | at PIT | PRA | CTICE S | QUAD | | | | | | | | | | | | | |
| 10/17 | at ARZ | PRA | CTICE S | QUAD | | | | | | | | | | | | | |
| 10/23 | BLT | PRA | CTICE S | SQUAD | | | | | | | | | | | | | |
| 10/30 | at CLV | PRA | CTICE S | QUAD | | | | | | | | | | | | | |
| 11/6 | at MIA | PRA | CTICE S | QUAD | | | | | | | | | | | | | |
| 11/13 | LA | PRA | CTICE S | QUAD | | | | | | | | | | | | | |
| 11/27 | NE | PRA | CTICE S | QUAD | | | | | | | | | | | | | |
| 12/5 | IND | PRA | CTICE S | QUAD | | | | | | | | | | | | | |
| 12/11 | at SF | 1 | 0 | 1 | 1 | 0 | - | - | - | - | - | - | - | - | - | - | - |
| 12/17 | MIA | 1 | 0 | - | - | - | - | - | - | - | - | - | 1 | - | - | - | - |
| 12/24 | at NE | 1 | 0 | 4 | 4 | 0 | - | - | - | - | - | - | - | - | - | - | - |
| 1/1 | BUF | 1 | 0 | - | - | - | - | - | - | - | - | - | - | - | - | - | - |
| 2016 | Totals | 4 | 0 | 5 | 5 | 0 | 0.0 | 0.0 | 0 | 0 | 0 | 0 | 1 | 0 | 0 | 0 | 0 |



NEWYORKJETS.com · @NYJETS · @NYJETSPR >>>> 2018 NEW YORK JETS MEDIA GUIDE



PRO CAREER

Fourth-year defensive back who originally entered the NFL as an

undrafted free agent (2013) with the Jets...After spending the majority

of his first two seasons as a member of the team's practice squad,

has appeared in 26 career games (five starts), logging 74 tackles, one

interception, one pass defensed and two forced fumbles on defense,

• Leads team in special teams tackles (45) over the last three

seasons (2015-17), including a team-high 26 in 2017...According to

Radar 360, his 15 special teams solo tackles last season were the

most in the league, while he is tied for the eighth most special teams

• Last season (2017), led the NFL in solo special teams tackles

(15) according Radar360...Led the team after being credited with

26 special teams tackles by coaching stats...Added six tackles on

• Recognized by his teammates as the recipient of the Ed Block

Missed the first three weeks with an injury but appeared in the final

13 games...Led the NFL in solo special teams tackles (15) according

Radar360, while also leading the team after being credited with 26

special teams tackles by coaching stats...Added six tackles on defense.

SEASON HIGHLIGHTS: (12/31 at NE)...Registered five special teams

tackles, the most by a Jet in a game this season. (12/10 at DEN) ...

Registered three special teams tackles. (10/8 at CLV)...Recorded a

SEASON-BY-SEASON REVIEW

(GP|GS|DNP|IA): 13|0|0|3

defense, appearing in the final 13 games of the season.

adding 46 tackles on special teams.

tackles since 2015.

Courage Award (2014) winner.

2017 NEW YORK JETS

2016 NEW YORK JETS

(GP|GS|DNP|IA): 16|4|0|0

Played in all 16 games for the first time in his career and made a career-high four starts...Registered 57 tackles and two forced fumbles (tied team high), both of which were career bests...Second on the team in special teams tackles with eight. SEASON HIGHLIGHTS: (12/24 at NE)...Set a new single-game career-high in tackles with 15 (nine solo), the most tackles in a game for any Jet on the season. (12/17 vs. MIA)...Tied his then single-game career-high with nine tackles. (12/5 vs. IND)...Recorded his first start of the season and registered his second-career forced fumble on the one-yard line, causing the ball to go out of bounds through the endzone resulting in a Jets takeaway... His seven tackles tied what was then a single-game career high. (10/9 at PIT)...Halted a drive late in the second quarter on the Jets 28-yard line, when he brought down P/Holder Jordan Berry during a fake field goal attempt, registering his first forced fumble and causing the ball to go out of bounds, resulting in a turnover on downs...Finished the game with a then season-high seven tackles (six solo).

2015 NEW YORK JETS

(GP|GS|DNP|IA): 9|1|0|0

Saw action in nine games (including his first career start) after his promotion from the practice squad in Week Nine vs. JAX (11/8)... Finished third on the team with 11 special teams tackles and recorded the first defensive statistics of his career, posting 17 tackles, one interception and one pass defensed...Part of a secondary that produced all 18 of the team's interceptions (tripling its 2014 total) and held opposing guarterbacks to just a 57.1% completion percentage. the lowest in the NFL. SEASON HIGHLIGHTS: (12/6 at NYG) ... Notched his first career interception, picking off an Eli Manning pass intended for WR Rueben Randle, and returning it for 11 yards to end a 17-play, 11:20 NYG drive...Finished the game with five tackles (three solo) and one pass defensed. (11/12 vs. BUF) ... Made his first career start at strong safety in place of an injured S Calvin Pryor, and tied for the team lead in tackles with nine (six solo, three for a loss). (11/8 vs. JAX) ...

CAREER STATISTICS GP PD FF GS A Sk Yds Yds TD FR Yds TD Year Team ТΤ S Int Lg 0 0 0 0 2013 0 0 0.0 0.0 0 0 0 0 0 0 Jets 1 0 2014 Jets 0 0 0 0 0 0.0 0.0 0 0 0 0 0 0 0 0 0 2015 9 17 11 0 0 0 0 0 Jets 1 11 6 0.0 0.0 1 11 1 2 2016 Jets 16 4 57 39 18 0.0 0.0 0 0 0 0 0 0 0 0 2017 0 5 0.0 0 0 0 0 0 0 0 Jets 13 6 1 0.0 0 Π 26 5 74 24 1 11 1 2 0 0 0 **Career Totals** 50 0.0 0.0 11 0

ADDITIONAL STATISTICS

Special Teams Tackles: 46 (Career): 26 (2017); 8 (2016); 11 (2015); 1 (2013)

2018 NEW YORK JETS MEDIA GUIDE NEWYORKJETS.com • @NYJETS • @NYJETSPR

RONTEZ MILES

Made his second career NFL appearance and first on defense, posting two tackles at safety while also seeing action on special teams.

2014 NEW YORK JETS

(GPIGSIDNPIIA): 0101110

Spent the first 15 weeks of the season on the practice squad...Was active prior to Week 16, but did not play...Suffered a shin injury in practice prior to the Week 17 game and was placed on injured reserve.

2013 NEW YORK JETS

(GPIGSIDNPIIA): 1101010

Spent the first eight weeks of the season on Jets practice squad before being signed to the active roster, appearing in one game...Re-signed to the practice squad for the final seven games of the season. SEASON HIGHLIGHTS: (11/3 vs. NO)...Made his NFL debut and recorded one special teams tackle.

CAREER TRANSACTIONS

- 09/01/18, NYJ, Reserve/PUP
- 04/16/18, NYJ, Re-Signed, RFA
- 11/07/15, NYJ, Signed from Practice Squad
- 09/08/15, NYJ, Signed to Practice Squad
- 09/06/15, NYJ, Waived
- 12/27/14, NYJ, IR
- 12/16/14, NYJ, Signed from Practice Squad
- 09/01/14, NYJ, Signed, Practice Squad
- 08/30/14, NYJ, Waived
- 12/31/13, NYJ, Signed, Reserve/Future
- 11/13/13, NYJ, Signed, Practice Squad
- 11/11/13, NYJ, Waived
- 11/01/13, NYJ, Signed from Practice Squad
- 09/01/13, NYJ, Signed, Practice Squad
- 08/31/13, NYJ, Waived
- 05/09/13, NYJ, Signed, Undrafted FA

| | | CAREEI | R BESTS |
|--------------------|-----|--------|----------|
| Category | No. | Орр | Date |
| Tackles | 15 | at NE | 12/24/16 |
| Interceptions | 1 | at NYG | 12/06/15 |
| Interception Yards | 11 | at NYG | 12/06/15 |
| Passes Defensed | 1 | at NYG | 12/06/15 |
| Longest INT Return | 11 | at NYG | 12/06/15 |

BEFORE THE NFL

Two-time AFCA Division II Coaches' All-America selection . (2011, 2012)...Played in 50 games in four seasons at California (PA) and amassed 258 tackles (including 23.5 for a loss), 4.0 sacks, 10 interceptions, 19 passes defensed, four forced fumbles and a fumble returned for a touchdown...On special teams, returned a punt for a touchdown and blocked four kicks...As a senior, racked up 75 tackles, 2.0 sacks and four interceptions.

• Named all-conference twice at Woodland Hills (PA) HS.

OFF THE FIELD

• Presented a \$10,000 donation to Deirdre's House, whom the Jets have partnered with since 2008.

• Involved in the NFL PLAY 60 Wrap Up event within Summit and Chatham Middle Schools, which benefited the American Heart Association.

- Writer and songwriter.
- Speaker at multiple youth football camps in the Pittsburgh area.

CAREER INTERCEPTIONS

| Date | | Opp | | | Qtr | Dw | n | Last LOS | Qu | arterb | ack | | Ta | arget | | | | Yds |
|--------|--------|-------|-------|-------|-----|----|---|----------|-----|---------|-----|----|----|----------|-------|------|-------|-----|
| 12/06/ | 15 | NYJ a | t NYG | | 4 | 4 | | NYJ 4 | Eli | Manning | g | | Ru | ueben Ra | andle | | | 11 |
| | | | | | | | | | | | | | | 20′ | 17 NE | W YC |)RK J | ETS |
| Date | Орр | | GP | GS | TT | S | A | Sk | Yds | Int | Yds | Lg | TD | PD | FF | FR | Yds | TD |
| 9/10 | at BUF | : | INA | CTIVE | | | | | | | | | | | | | | |
| 9/17 | at OAK | , | INA | CTIVE | | | | | | | | | | | | | | |
| 9/24 | MIA | | INA | CTIVE | | | | | | | | | | | | | | |
| 10/1 | JAX | | 1 | 0 | - | - | - | - | - | - | - | - | - | - | - | - | - | - |
| 10/8 | at CLV | | 1 | 0 | - | - | - | - | - | - | - | - | - | - | - | - | - | - |
| 10/15 | NE | | 1 | 0 | - | - | - | - | - | - | - | - | - | - | - | - | - | - |
| 10/22 | at MIA | | 1 | 0 | - | - | - | - | - | - | - | - | - | - | - | - | - | - |
| 10/29 | ATL | | 1 | 0 | - | - | - | - | - | - | - | - | - | - | - | - | - | - |
| 11/2 | BUF | | 1 | 0 | - | - | - | - | - | - | - | - | - | - | - | - | - | - |
| 11/12 | at TB | | 1 | 0 | - | - | - | - | - | - | - | - | - | - | - | - | - | - |
| 11/26 | CAR | | 1 | 0 | - | - | - | - | - | - | - | - | - | - | - | - | - | - |
| 12/3 | KC | | 1 | 0 | - | - | - | - | - | - | - | - | - | - | - | - | - | - |
| 12/10 | at DEN | 1 | 1 | 0 | 1 | 1 | 0 | - | - | - | - | - | - | - | - | - | - | - |
| 12/17 | at NO | | 1 | 0 | - | - | - | - | - | - | - | - | - | - | - | - | - | - |
| 12/24 | LAC | | 1 | 0 | - | - | - | - | - | - | - | - | - | - | - | - | - | - |
| 12/31 | at NE | | 1 | 0 | 5 | 4 | 1 | - | - | - | - | - | - | - | - | - | - | - |
| 2017 | Totals | | 13 | 0 | 6 | 5 | 1 | 0.0 | 0.0 | 0 | 0 | 0 | 0 | 0 | 0 | 0 | 0 | 0 |

158

NEWYORKJETS.com • @NYJETS • @NYJETSPR >>>> 2018 NEW YORK JETS MEDIA GUIDE



RONTEZ MILES



2016 NEW YORK JETS

| Date | Орр | GP | GS | TT | S | Α | Sk | Yds | Int | Yds | Lg | TD | PD | FF | FR | Yds | TD |
|-------|--------|----|----|----|----|----|-----|-----|-----|-----|----|----|----|----|----|-----|----|
| 9/11 | CIN | 1 | 0 | - | - | - | - | - | - | - | - | - | - | - | - | - | - |
| 9/15 | at BUF | 1 | 0 | - | - | - | - | - | - | - | - | - | - | - | - | - | - |
| 9/25 | at KC | 1 | 0 | 1 | 1 | 0 | - | - | - | - | - | - | - | - | - | - | - |
| 10/2 | SEA | 1 | 0 | 2 | 2 | 0 | - | - | - | - | - | - | - | - | - | - | - |
| 10/9 | at PIT | 1 | 0 | 7 | 6 | 1 | - | - | - | - | - | - | - | 1 | - | - | - |
| 10/17 | at ARZ | 1 | 0 | 2 | 1 | 1 | - | - | - | - | - | - | - | - | - | - | - |
| 10/23 | BLT | 1 | 0 | - | - | - | - | - | - | - | - | - | - | - | - | - | - |
| 10/30 | at CLV | 1 | 0 | 3 | 0 | 3 | - | - | - | - | - | - | - | - | - | - | - |
| 11/6 | at MIA | 1 | 0 | 2 | 1 | 1 | - | - | - | - | - | - | - | - | - | - | - |
| 11/13 | LA | 1 | 0 | 2 | 1 | 1 | - | - | - | - | - | - | - | - | - | - | - |
| 11/27 | NE | 1 | 0 | 3 | 2 | 1 | - | - | - | - | - | - | - | - | - | - | - |
| 12/5 | IND | 1 | 1 | 7 | 7 | 0 | - | - | - | - | - | - | - | 1 | - | - | - |
| 12/11 | at SF | 1 | 0 | 2 | 2 | 0 | - | - | - | - | - | - | - | - | - | - | - |
| 12/17 | MIA | 1 | 1 | 9 | 5 | 4 | - | - | - | - | - | - | - | - | - | - | - |
| 12/24 | at NE | 1 | 1 | 15 | 9 | 6 | - | - | - | - | - | - | - | - | - | - | - |
| 1/1 | BUF | 1 | 1 | 2 | 2 | 0 | - | - | - | - | - | - | - | - | - | - | - |
| 2016 | Totals | 16 | 4 | 57 | 39 | 18 | 0.0 | 0.0 | 0 | 0 | 0 | 0 | 0 | 2 | 0 | 0 | 0 |

| | | | | | | | | | | | | | 20 | 15 NE | WYU | JKKJ | PEIS |
|-------|--------|-----|-------|-------|----|---|-----|-----|-----|-----|----|----|----|-------|-----|------|------|
| Date | Орр | GP | GS | TT | S | Α | Sk | Yds | Int | Yds | Lg | TD | PD | FF | FR | Yds | TD |
| 9/13 | CLV | PRA | CTICE | SQUAD | | | | | | | | | | | | | |
| 9/21 | at IND | PRA | CTICE | SQUAD | | | | | | | | | | | | | |
| 9/27 | PHI | PRA | CTICE | SQUAD | | | | | | | | | | | | | |
| 10/4 | at MIA | PRA | CTICE | SQUAD | | | | | | | | | | | | | |
| 10/18 | WAS | PRA | CTICE | SQUAD | | | | | | | | | | | | | |
| 10/25 | at NE | PRA | CTICE | SQUAD | | | | | | | | | | | | | |
| 11/1 | at OAK | PRA | CTICE | SQUAD | | | | | | | | | | | | | |
| 11/8 | JAX | 1 | 0 | 2 | 2 | 0 | - | - | - | - | - | - | - | - | - | - | - |
| 11/12 | BUF | 1 | 1 | 9 | 6 | 3 | - | - | - | - | - | - | - | - | - | - | - |
| 11/22 | at HST | 1 | 0 | - | - | - | - | - | - | - | - | - | - | - | - | - | - |
| 11/29 | MIA | 1 | 0 | 1 | 0 | 1 | - | - | - | - | - | - | - | - | - | - | - |
| 12/6 | at NYG | 1 | 0 | 5 | 3 | 2 | - | - | 1 | 11 | 11 | 0 | 1 | - | - | - | - |
| 12/13 | TEN | 1 | 0 | - | - | - | - | - | - | - | - | - | - | - | - | - | - |
| 12/19 | at DAL | 1 | 0 | - | - | - | - | - | - | - | - | - | - | - | - | - | - |
| 12/27 | NE | 1 | 0 | - | - | - | - | - | - | - | - | - | - | - | - | - | - |
| 1/3 | at BUF | 1 | 0 | - | - | - | - | - | - | - | - | - | - | - | - | - | - |
| 2015 | Totals | 9 | 1 | 17 | 11 | 6 | 0.0 | 0.0 | 1 | 11 | 11 | 0 | 1 | 0 | 0 | 0 | 0 |





PRO CAREER

• Fourth-year kicker who joined the Jets after being claimed off waivers from SEA this offseason...A former undrafted free agent (2015), after entering with JAX, he appeared in 38 games and connecting on 64-of-79 field goals (81.4%) and 76-of-88 extra points (86.4%) in scoring 268 career points...Registered touchbacks on 141-of-195 kicks (76.2%), the best mark in the NFL among the 34 players with at least 100 kickoffs in the past three seasons.

• Last season (2017), appeared in six games with JAX, connecting on 11-of-15 field goals and 15-of-17 extra points before being waived.

• His 10 field goals of 50+ yards since 2015 are tied for the ninth most in the league...Since 2015, has connected on four field goals in the last two minutes of the fourth quarter in games trailing by three points or less, which is tied for the fourth-most in the league during that span.

| | | | | | CAR | EER | STA | TIST | FICS |
|-------|-----------|----|----|-----|------|-----|-----|------|-------------|
| Year | Team | GP | FG | FGA | Pct | LG | ХР | XPA | Pts |
| 2015 | JAX | 16 | 26 | 30 | 86.7 | 58 | 32 | 39 | 110 |
| 2016 | JAX | 16 | 27 | 34 | 79.4 | 56 | 29 | 32 | 110 |
| 2017 | JAX | 6 | 11 | 15 | 73.3 | 47 | 15 | 17 | 48 |
| Caree | er Totals | 38 | 64 | 79 | 81.0 | 58 | 76 | 88 | 268 |

ADDITIONAL STATISTICS

Special Teams Tackles: 3 (Career): 1 (2016); 2 (2015)

BEFORE THE NFL

• Attended Marist College, where he was the team's primary kicker, converting 24-of-38 field goals over four years...As a senior, also served as the team's primary punter, averaging 39 yards on 56 punts and downing 16 punts inside the 20.

• Was a four-year letterman at Mater Dei Catholic (Calif.) where he also played soccer and baseball...As a senior was named Mesa Kicker of the Year for the football team and also won a state championship in soccer and was named San Diego Division IV CIF Player of the Year.

W @JayMy_31

O @jaymy_31

SEASON-BY-SEASON REVIEW

2017 JAX

Appeared in six games, connecting on 11-of-15 field goals and 15-of-17 extra points before being waived. **SEASON HIGHLIGHTS: (9/24 vs. BLT**)...Scored 14 points in the contest, connecting on all three field goal attempts, while adding five extra points.

JASON MYERS

2016 JAX

(GP|GS|DNP|IA): 16|0|0|0

(GP|GS|DNP|IA): 6|0|0|0

FOLLOW JASON

Appeared in all 16 games, converting on 27-of-34 field goals, the fourth most made field goals in a single season in JAX history...Recorded a league-best 78.9 touchback percentage with 60 touchbacks on 76 kickoffs. **SEASON HIGHLIGHTS: (12/24 vs. TEN)**...Converted on four-of-four field goals from including two from 50+ yards, while adding two extra points. **(10/23 vs. OAK)**...Connected on all three field goal attempts.

2015 JAX

(GP|GS|DNP|IA): 16|0|0|0

Played all 16 games, making 26-of-30 field goal attempts...His 86.7 field goal percentage was the highest mark by any JAX first-year player, while his 110 points scored were second only to PIT K Chris Boswell among rookies. **SEASON HIGHLIGHTS:** (9/20 vs. MIA)... Converted on all three field goal attempts, including one from a careerlong 58 yards...Connected on a 28-yard game-winning field goal with :40 seconds remaining. (11/19 vs. TEN)...Connected on four-of-four field goal. (11/29 vs. SD)...Converted four-of-four field goal attempts, including a 55-yard make.

CAREER TRANSACTIONS

- 08/21/18, NYJ, Claimed off Waivers (SEA)
- 08/20/18, SEA, Waived
- 01/03/18, SEA, Signed, Reserve/Future
- 10/17/17, JAX, Waived
- 03/19/15, JAX, Signed, Undrafted FA

| | | | | | | | | | | | | | | CAR | EER | FROM | DISTA | NCE |
|----|----|-----|----|-------|------|----|-------|------|----|-------|------|----|-----|------|-----|-------|-------|-----|
| 1- | 19 | | | 20-29 |) | | 30-39 |) | | 40-49 | 7 | | 50+ | | | Total | | |
| М | Д | Pct | М | А | Pct | М | А | Pct | М | А | Pct | М | А | Pct | М | А | Pct | |
| 0 | 0 | - | 20 | 21 | 95.2 | 13 | 15 | 86.7 | 21 | 24 | 87.5 | 10 | 19 | 52.6 | 64 | 79 | 81.0 | |



2016 JACKSONVILLE JAGUARS

2

2017 JACKSONVILLE JAGUARS

| | | | _ | | | | | | |
|-------|--------|-----|-------|--------|-------|----|----|-----|-----|
| Date | Орр | GP | FG | FGA | Pct | Lg | ХР | XPA | Pts |
| 9/10 | at HST | 1 | 3 | 4 | 75.0 | 42 | 2 | 3 | 11 |
| 9/17 | TEN | 1 | 1 | 1 | 100.0 | 43 | 1 | 1 | 4 |
| 9/24 | BLT | 1 | 3 | 3 | 100.0 | 45 | 5 | 5 | 14 |
| 10/1 | at NYJ | 1 | 2 | 3 | 66.7 | 30 | 2 | 2 | 8 |
| 10/8 | at PIT | 1 | 1 | 1 | 100.0 | 47 | 3 | 4 | 6 |
| 10/15 | LAR | 1 | 1 | 3 | 33.3 | 41 | 2 | 2 | 5 |
| 10/22 | at IND | Wai | ved (| 10/17) | | | | | |
| 2017 | Totals | 6 | 11 | 15 | 73.3 | 47 | 15 | 17 | 48 |

2015 JACKSONVILLE JAGUARS

| Date | Орр | GP | FG | FGA | Pct | Lg | ХР | XPA | Pts |
|-------|--------|----|----|-----|-------|----|----|-----|-----|
| 9/13 | CAR | 1 | 1 | 2 | 50.0 | 22 | 0 | 1 | 3 |
| 9/20 | MIA | 1 | 3 | 3 | 100.0 | 58 | 2 | 2 | 11 |
| 9/27 | at NE | 1 | 1 | 1 | - | 40 | 2 | 2 | 5 |
| 10/4 | at IND | 1 | 2 | 4 | 50.0 | 32 | 1 | 1 | 7 |
| 10/11 | at TB | 1 | 1 | 1 | 100.0 | 31 | 4 | 4 | 7 |
| 10/18 | HST | 1 | 0 | 0 | - | 0 | 2 | 3 | 2 |
| 10/25 | BUF | 1 | 0 | 0 | - | 0 | 4 | 5 | 4 |
| 11/8 | at NYJ | 1 | 3 | 3 | 100.0 | 45 | 2 | 2 | 11 |
| 11/15 | at BLT | 1 | 3 | 4 | 75.0 | 53 | 1 | 1 | 10 |
| 11/19 | TEN | 1 | 4 | 4 | 100.0 | 36 | 1 | 1 | 13 |
| 11/29 | SD | 1 | 4 | 4 | 100.0 | 51 | 1 | 2 | 13 |
| 12/6 | at TEN | 1 | 0 | 0 | - | 0 | 3 | 5 | 3 |
| 12/13 | IND | 1 | 1 | 1 | 100.0 | 46 | 6 | 7 | 9 |
| 12/20 | ATL | 1 | 1 | 1 | 100.0 | 42 | 2 | 2 | 5 |
| 12/27 | at NO | 1 | 0 | 0 | - | 0 | 1 | 1 | 1 |
| 1/3 | at HST | 1 | 2 | 2 | - | 43 | 0 | 0 | 6 |
| 2015 | Totals | 16 | 26 | 30 | 86.7 | 58 | 32 | 39 | 110 |

| Date | Орр | GP | FG | FGA | Pct | Lg | XP | XPA | Pts |
|-------|--------|----|----|-----|-------|----|----|-----|-----|
| 9/11 | GB | 1 | 3 | 3 | 100.0 | 50 | 2 | 2 | 11 |
| 9/18 | at SD | 1 | 0 | 1 | 0.0 | 0 | 2 | 2 | 2 |
| 9/25 | BLT | 1 | 1 | 2 | 50.0 | 49 | 2 | 2 | 5 |
| 10/2 | IND | 1 | 3 | 3 | 100.0 | 49 | 3 | 3 | 12 |
| 10/16 | at CHI | 1 | 1 | 1 | 100.0 | 30 | 2 | 2 | 5 |
| 10/23 | OAK | 1 | 3 | 3 | 100.0 | 44 | 1 | 1 | 10 |
| 10/27 | at TEN | 1 | 0 | 0 | - | 0 | 2 | 2 | 2 |
| 11/6 | at KC | 1 | 0 | 1 | 0.0 | 0 | 2 | 2 | 2 |
| 11/13 | HST | 1 | 2 | 2 | 100.0 | 54 | 1 | 1 | 7 |
| 11/20 | at DET | 1 | 2 | 2 | 100.0 | 52 | 1 | 2 | 7 |
| 11/27 | at BUF | 1 | 0 | 0 | - | 0 | 3 | 3 | 3 |
| 12/4 | DEN | 1 | 1 | 1 | - | 47 | 1 | 1 | 4 |
| 12/11 | MIN | 1 | 3 | 5 | - | 55 | 1 | 1 | 10 |
| 12/18 | at HST | 1 | 2 | 2 | 100.0 | 50 | 2 | 2 | 8 |
| 12/24 | TEN | 1 | 4 | 4 | 100.0 | 56 | 2 | 4 | 14 |
| 1/1 | at IND | 1 | 2 | 4 | 50.0 | 47 | 2 | 2 | 8 |
| 2016 | Totals | 16 | 27 | 34 | 79.4 | 56 | 29 | 32 | 110 |





 As a true freshman, appeared in one game before suffering a season-ending injury...Posted seven tackles and a forced fumble in the game.

• Three-year letterman at West Jefferson (LA) HS who helped lead team to a combined 20-13 overall record with three trips to the state playoffs and a District 9-5A title as a sophomore and senior...Named first-team all-district in his final two seasons...As a senior, named first-team all-state and all-metro after posting 59 tackles, 16 pass break-ups and five interceptions.

CAREER TRANSACTIONS

• 04/28/18, NYJ, D6a (179)

OFF THE FIELD

• Played basketball and ran track and field in high school

• Majored in public relations.



COLLEGE STATISTICS

| Year | Team | GP | GS | TT | S | Α | Sk | Yds | Int | Yds | Lg | TD | PD | FF | FR | Yds | TD |
|-------|-----------|----|----|-----|-----|----|-----|-----|-----|-----|-----|----|----|----|----|-----|----|
| 2013 | Tulane | 1 | 0 | 7 | 5 | 2 | 0.0 | 0.0 | 0 | 0 | 0 | 0 | 0 | 1 | 0 | 0 | 0 |
| 2014 | Tulane | 12 | 11 | 51 | 40 | 11 | 0.0 | 0.0 | 6 | 24 | 12 | 0 | 12 | 0 | 1 | 0 | 0 |
| 2015 | Tulane | 12 | 12 | 46 | 41 | 5 | 0.0 | 0.0 | 0 | 0 | 0 | 0 | 8 | 1 | 1 | 48 | 1 |
| 2016 | Tulane | 11 | 11 | 29 | 20 | 9 | 0.0 | 0.0 | 4 | 171 | 96t | 1 | 13 | 1 | 2 | 0 | 0 |
| 2017 | Tulane | 12 | 12 | 55 | 46 | 9 | 0.0 | 0.0 | 6 | 8 | 8 | 0 | 14 | 0 | 0 | 0 | 0 |
| Colle | ge Totals | 48 | 46 | 188 | 152 | 36 | 0.0 | 0.0 | 16 | 203 | 96t | 1 | 47 | 3 | 4 | 48 | 1 |

NEWYORKJETS.com • @NYJETS • @NYJETSPR >>>> 2018 NEW YORK JETS MEDIA GUIDE

• Selected by the Jets with their first of three picks (179) in the sixth round of the 2018 NFL Draft.

BEFORE THE NFL

• In his five years at Tulane, appeared in 48 games with 46 starts... Totaled 188 tackles (152 solo, 36 assists) with 8.0 tackles for loss... Forced three fumbles and recovered four...Registered a blocked kick, 16 interceptions, 31 passes defensed and two return touchdowns – one via interception return and the second following a fumble recovery...Finished second all-time at Tulane in interceptions and third in passes defensed.

• In his final season at Tulane, earned second-team All-America honors by Sports Illustrated and was an Honorable Mention All-America by SBNation...Named to the American Athletic Conference First Team...Played in and started all 12 games...Invited to the 2018 NFLPA Collegiate Bowl & the College Gridiron Showcase & Symposium...Semifinalist for the Paycom Jim Thorpe Award and was nominated for the Allstate Good Works Team and Lowe's Senior CLASS Award.

• Second team All-American Athletic Conference, second-team All-Louisiana after tallying 29 total tackles (20 solo) and four interceptionswhich he returned for 171 yards (the fourth-highest total in the FBS during the regular season) including a 96-yard interception return touchdown...Concluded the regular season tied for 26th in the nation and second in his conference in passes defended with 13...Logged two fumble recoveries and one forced fumble.

• As a sophomore, started all 12 games, totaling 46 tackles (41 solo) with 3.5 tackles for loss, one forced fumble, one fumble recovery, one blocked kick and a team-best eight passes defensed.

• Played in all 12 games with 11 starts as a redshirt freshman... Named a first-team Freshman All-American by USA Today and All-



HOMETOWN: Moore, SC » HIGH SCHOOL: Dorman [SC] » COLLEGE: Clemson

PRO CAREER

• Third-year wide receiver who was selected by the Jets in the seventh round of the 2016 NFL Draft...Has totaled 20 receptions for 189 yards in career...Scored one career touchdown on own fumble recovery, returning the ball 42 yards.

• Last season (2017), totaled one reception in three games before being placed on injured reserve (09/27).

| | | | | | REEF | R STA | TIST | TICS |
|-------|-----------|----|----|-----|------|-------|------|-------------|
| Year | Team | GP | GS | Rec | Yds | Avg | Lg | TD |
| 2016 | Jets | 15 | 1 | 19 | 186 | 9.8 | 27 | 0 |
| 2017 | Jets | 3 | 0 | 1 | 3 | 3.0 | 3 | 0 |
| Caree | er Totals | 18 | 1 | 20 | 189 | 9.5 | 27 | 0 |

ADDITIONAL STATISTICS

Miscellaneous Touchdowns: 1 (Career): 1 Own Fum Recovery (2016)

SEASON-BY-SEASON REVIEW

2017 NEW YORK JETS

(GP|GS|DNP|IA): 3|0|0|0

Appeared in three games totaling one reception before being placed on injured reserve with a foot injury (09/27/17).

2016 NEW YORK JETS

(GP|GS|DNP|IA): 15|1|0|1

Appeared in 15 games (one start) on offense and special teams as a seventh-round rookie draft choice...Posted 19 catches for 186 yards on offense and logged four tackles on special teams...Recovered a fumble on offense, returning the ball 42 yards for a score.**SEASON HIGH-LIGHTS:(12/11 vs. SF)**...In the overtime victory, converted a fourth-and-two after pulling in a 10-yard reception in the fourth quarter with the Jets trailing 17-6, continuing a drive that would cut the deficit to 17-14.**(10/17 at ARZ)**...Registered five receptions for 43 yards, both single-game career highs.**(10/2 vs. SEA)**...Hauled in his first NFL reception on a 16-yard pass from Ryan Fitzpatrick...Also recorded his first NFL touchdown as he returned a fumble 42 yards for the score... Finished the game with three receptions for 30 yards.**(9/11 vs. CIN)**... Made his NFL debut on special teams.

| | | CAREEI | R BESTS |
|----------------------|-----|---------|----------|
| Category | No. | Орр | Date |
| Receptions | 5 | at ARZ | 10/17/16 |
| Receiving Yards | 43 | at ARZ | 10/17/16 |
| Longest Reception | 27 | at NE | 12/24/16 |
| Longest Scoring Play | 42t | vs. SEA | 10/02/16 |

FOLLOW CHARONE

O @charonepeake

CAREER TRANSACTIONS

09/27/17, NYJ, IR
04/30/16, NYJ, D7 [241]

BEFORE THE NFL

• Played in 36 games in his career for the Tigers, catching 99 passes for 1,172 yards and 10 touchdowns...As a senior, helped lead Clemson to a berth in National Championship game.

• Started all 14 games in his final season for Clemson (2015)...Had a career-high 50 receptions for 716 yards and five touchdowns...Led his team to a win against Oklahoma in the Capital One Orange Bowl... Co-Captain and one-of-two Strength Dedication Award recipients.

• In his career as a wide receiver at Dorman (SC) HS, he had 160 catches for 2,764 yards...Recorded 28 receiving touchdowns and eight rushing touchdowns...Led his team to a 41-3 record over his last three years...Rated among the top-100 players in the nation by every service...Played in the U.S. Army All-America game and Shrine Bowl...USA Today second-team All-American.

OFF THE FIELD

• Graduated from Clemson in December of 2014, earning a degree in parks, recreation and tourism management.

• Involved in the United Way Gridiron Gala, which raised nearly \$2 million to benefit the 2.7 million people who struggle to make ends meet.

• Participated in the NFL's 18th annual Hometown Huddle where New York Jets players unveiled an outdoor PLAY 60 multi-purpose game court for 30 children.

| | | | | REE | R TO | UCHDOWNS |
|----------|---------|------|-----|-----|------|---------------|
| Date | Game | Туре | Qtr | Dwn | Yds | Note |
| 10/02/16 | vs. SEA | FR | 4 | 1 | 42 | Own Fum. Rec. |

CHARONE PEAKE

| | | | | 2017 | NEV | V YO | RK J | ETS |
|------|--------|-----|-------|---------|--------|-------|--------|-----|
| Date | Орр | GP | GS | Rec | Yds | Avg | Lg | TD |
| 9/10 | at BUF | 1 | 0 | - | - | - | - | - |
| 9/17 | at OAK | 1 | 0 | 1 | 3 | 3.0 | 3 | 0 |
| 9/24 | MIA | 1 | 0 | - | - | - | - | - |
| 10/1 | JAX | PLA | CED 0 | N INJUF | RED RE | SERVE | (9/27) | |
| 2017 | Totals | 3 | 0 | 1 | 3 | 3.0 | 3 | 0 |

2016 NEW YORK JETS

| Date | Орр | G | P G | 5 Rec | Yds | Avg | Lg | TD |
|-------|--------|----|--------|-------|-----|------|----|----|
| 9/11 | CIN | 1 | 0 | - | - | - | - | - |
| 9/15 | at BUF | 1 | 0 | - | - | - | - | - |
| 9/25 | at KC | 1 | 0 | - | - | - | - | - |
| 10/2 | SEA | 1 | 0 | 3 | 30 | 10.0 | 16 | 0 |
| 10/9 | at PIT | 1 | 0 | 1 | 6 | 6.0 | 6 | 0 |
| 10/17 | at ARZ | 1 | 0 | 5 | 43 | 8.6 | 14 | 0 |
| 10/23 | BLT | 1 | 0 | 1 | 8 | 8.0 | 8 | 0 |
| 10/30 | at CLV | 1 | 0 | 1 | 13 | 13.0 | 13 | 0 |
| 11/6 | at MIA | 1 | 1 | - | - | - | - | - |
| 11/13 | LA | 1 | 0 | 2 | 9 | 4.5 | 5 | 0 |
| 11/27 | NE | IN | IACTIV | E | | | | |
| 12/5 | IND | 1 | 0 | - | - | - | - | - |
| 12/11 | at SF | 1 | 0 | 1 | 10 | 10.0 | 10 | 0 |
| 12/17 | MIA | 1 | 0 | 2 | 18 | 9.0 | 10 | 0 |
| 12/24 | at NE | 1 | 0 | 1 | 27 | 27.0 | 27 | 0 |
| 1/1 | BUF | 1 | 0 | 2 | 22 | 11.0 | 16 | 0 |
| 2016 | Totals | 15 | 51 | 19 | 186 | 9.8 | 27 | 0 |



HOMETOWN: Denver, CO » HIGH SCHOOL:Grandview (CO) COLLEGE: Colorado State-Pueblo

PRO CAREER

• Fifth-year defensive lineman who is in his second season with the Jets after spending the his first three years with GB, entering the league as an undrafted rookie...Has appeared in 53 games (eight starts), totaling 101 tackles (six for loss), eight quarterback hurries, one sack and a forced fumble...Also has appeared in four postseason games, logging four tackles.

• Last season (2017), appeared in all 16 contests (three starts), logging a career-high 40 tackles

OFF THE FIELD

- Majored in social communications.
- Survived a bout with childhood cancer when he was just 3 years old.
- Cousin, Javes Lewis, played safety at Oregon and attended training camp with KC in 2011.



FOLLOW MIKE

TheBeastPennel

O @kingpenneljr

CAREER TRANSACTIONS

- 03/18/18, NYJ, Re-Signed, UFA
- 03/22/17, NYJ, Re-Signed, FA
- 02/06/17, NYJ, Claimed off Waivers (GB)
- 01/09/17, GB, Waived
- 12/06/16, GB, Reserve/Suspended
- 09/03/16, GB, Reserve/Suspended
- 05/12/14, GB, Signed, Undrafted FA

SEASON-BY-SEASON REVIEW

2017 NEW YORK JETS

(GP|GS|DNP|IA): 16|3|0|0

In his first season with the Jets, saw action in all 16 games (three starts), registering a single-season career best with 40 tackles. **SEASON HIGHLIGHTS: (12/24 vs. LAC)**...Part of a defensive line that allowed just 89 rushing yards on 30 carries. **(11/26 vs. CAR)**...Recorded a career-high seven tackles. **(11/2 vs. BUF)**...Part of a defensive line that held running backs to 28 yards on 16 carries. **(10/22 at MIA)**... Posted a solo tackle while contributing to a defense that limited MIA to just 53 rushing yards. **(9/24 vs. MIA)**...Part of a defense that limited RB Jay Ajayi to 16 yards on 11 carries and the team to just 30 rushing yards, the lowest mark since 10/23/16 when the Jets limited BLT to just 11 rushing yards. **(9/10 at BUF)**...In his Jets debut, tied his then career high in tackles with five.

| | | | | | | | | | | | | | C | AREE | R ST | ATIS | FICS |
|-------|-----------|----|----|-----|----|----|-----|-----|-----|-----|----|----|----|------|------|------|------|
| Year | Team | GP | GS | TT | S | Α | Sk | Yds | Int | Yds | Lg | TD | PD | FF | FR | Yds | TD |
| 2014 | GB | 13 | 0 | 18 | 7 | 11 | 0.0 | 0.0 | 0 | 0 | 0 | 0 | 0 | 0 | 0 | 0 | 0 |
| 2015 | GB | 16 | 5 | 35 | 22 | 13 | 1.0 | 0.0 | 0 | 0 | 0 | 0 | 0 | 1 | 0 | 0 | 0 |
| 2016 | GB | 8 | 0 | 8 | 2 | 6 | 0.0 | 0.0 | 0 | 0 | 0 | 0 | 1 | 0 | 0 | 0 | 0 |
| 2017 | Jets | 16 | 3 | 40 | 26 | 14 | 0.0 | 0.0 | 0 | 0 | 0 | 0 | 0 | 0 | 0 | 0 | 0 |
| Caree | er Totals | 53 | 8 | 101 | 57 | 44 | 1.0 | 0.0 | 0 | 0 | 0 | 0 | 1 | 1 | 0 | 0 | 0 |

| | | | | | | | | | | C | | ER P | OSTS | EASO | N ST | ATIS | FICS |
|-------|----------|----|----|----|---|---|-----|-----|-----|-----|----|------|------|------|------|------|-------------|
| Year | Team | GP | GS | TT | S | Α | Sk | Yds | Int | Yds | Lg | TD | PD | FF | FR | Yds | TD |
| 2014 | GB | 2 | 0 | 1 | 1 | 0 | 0.0 | 0.0 | 0 | 0 | 0 | 0 | 0 | 0 | 0 | 0 | 0 |
| 2015 | GB | 2 | 0 | 3 | 3 | 0 | 0.0 | 0.0 | 0 | 0 | 0 | 0 | 0 | 0 | 0 | 0 | 0 |
| Caree | r Totals | 4 | 0 | 4 | 4 | 0 | 0.0 | 0.0 | 0 | 0 | 0 | 0 | 0 | 0 | 0 | 0 | 0 |

MIKE PENNEL



2016 GB

(GP|GS|DNP|IA): 8|0|0|0

Appeared in eight games and tallied eight tackles (three for loss) and one quarterback hurry.

2015 GB

(GP|GS|DNP|IA): 16|5|0|0

Played in all 16 games (five starts) and posted 35 tackles (22 solo), a sack, a forced fumble and four quarterback hurries...Also appeared in both postseason contests and recorded three tackles (all solo).

SEASON HIGHLIGHTS:

(12/27 at ARZ)...Logged three tackles (all solo) and tripped up Carson Palmer for a zero-yard sack midway through the first quarter, the first sack of his NFL career...Later added the first forced fumble of his career when he punched the ball out from RB Kerwynn Williams on a fourth-quarter run. **(11/15 vs. DET)**...Helped limit DET to just 45 yards rushing on 26 attempts. **(11/1 at DEN)**...Registered a seasonhigh five tackles (three solo). **(9/20 vs. SEA)**...Registered three tackles (one solo) and a quarterback hurry...Helped limit RB Marshawn Lynch to just 41 rushing yards on 15 attempts and tripped up Lynch for a oneyard loss on a run early in the second quarter. **(9/13 at CHI)**...Made his first NFL start at defensive end and recorded two tackles (one solo).

2014 GB

(GP|GS|DNP|IA): 13|0|1|2

Played in 13 games in rookie season, logging 18 tackles (seven solo) and four quarterback hurries...Appeared in both playoff games and recorded a solo tackle. **SEASON HIGHLIGHTS: (11/9 vs. CHI)**...Posted two assisted tackles and two quarterback hurries...Helped limit CHI

to an average of 2.3 yards per carry as they ran for just 55 yards on 24 attempts. **(10/19 vs. CAR)**...Matched season high with three tackles (all solo) and added a quarterback hurry. **(10/2 vs. MIN)**...Posted a season-best three tackles (two solo). **(9/28 at CHI)**...Made NFL debut, seeing time on 22 defensive plays and recording two tackles (one solo

BEFORE THE NFL

• Finished college career at Colorado State University-Pueblo (2013) after spending a year at Arizona State (2012) and two years at Scottsdale Community College (2010-11)...Compiled 71 tackles (23.0 for loss), 3.0 sacks, three forced fumbles and three fumble recoveries during his two seasons at Scottsdale CC...Earned All-American honors as a sophomore in 2011...Listed by Rivals.com as the No. 6 junior college defensive tackle and the No. 36 overall junior college prospect in 2011...Rated as the No. 61 overall junior college prospect in the country by SuperPrep...Regarded by Scout.com as one of the top 13 junior college defensive tackles in the nation.

• Graduated from Grandview (CO) HS after spending time at Cherokee Trails (CO) HS and J.K. Mullen (CO) HS...Earned one varsity letter as a nose tackle at Grandview.

| | | | | | | | | | | | | | 201 | 17 NE | W YC | ORK J | ETS |
|-------|--------|----|----|----|----|----|-----|-----|-----|-----|----|----|-----|-------|------|-------|-----|
| | Орр | GP | GS | TT | S | A | Sk | Yds | Int | Yds | Lg | TD | PD | FF | FR | Yds | TD |
| 9/10 | at BUF | 1 | 0 | 5 | 4 | 1 | - | - | - | - | - | - | - | - | - | - | - |
| 9/17 | at OAK | 1 | 0 | 3 | 1 | 2 | - | - | - | - | - | - | - | - | - | - | - |
| 9/24 | MIA | 1 | 0 | - | - | - | - | - | - | - | - | - | - | - | - | - | - |
| 10/1 | JAX | 1 | 1 | 3 | 1 | 2 | - | - | - | - | - | - | - | - | - | - | - |
| 10/8 | at CLV | 1 | 0 | 1 | 1 | 0 | - | - | - | - | - | - | - | - | - | - | - |
| 10/15 | NE | 1 | 0 | 1 | 1 | 0 | - | - | - | - | - | - | - | - | - | - | - |
| 10/22 | at MIA | 1 | 0 | 1 | 1 | 0 | - | - | - | - | - | - | - | - | - | - | - |
| 10/29 | ATL | 1 | 0 | - | - | - | - | - | - | - | - | - | - | - | - | - | - |
| 11/2 | BUF | 1 | 0 | 3 | 3 | 0 | - | - | - | - | - | - | - | - | - | - | - |
| 11/12 | at TB | 1 | 0 | 1 | 0 | 1 | - | - | - | - | - | - | - | - | - | - | - |
| 11/26 | CAR | 1 | 0 | 7 | 4 | 3 | - | - | - | - | - | - | - | - | - | - | - |
| 12/3 | KC | 1 | 0 | 1 | 1 | 0 | - | - | - | - | - | - | - | - | - | - | - |
| 12/10 | at DEN | 1 | 0 | 2 | 1 | 1 | - | - | - | - | - | - | - | - | - | - | - |
| 12/17 | at NO | 1 | 0 | 2 | 1 | 1 | - | - | - | - | - | - | - | - | - | - | - |
| 12/24 | LAC | 1 | 1 | 5 | 5 | 0 | - | - | - | - | - | - | - | - | - | - | - |
| 12/31 | at NE | 1 | 1 | 5 | 2 | 3 | - | - | - | - | - | - | - | - | - | - | - |
| 2017 | Totals | 16 | 3 | 40 | 26 | 14 | 0.0 | 0.0 | 0 | 0 | 0 | 0 | 0 | 0 | 0 | 0 | 0 |

CAREER SACKS

| Date | Орр | | Qtr | Dwn | Last LOS Quart | erback | Shared With | Yds |
|----------|-----------|-----|-----|----------|--------------------|-----------|------------------|-------|
| 12/17/15 | GB at ARZ | | 1 | 1 | GB 35 Carsor | n Palmer | - | 0 |
| | | | | | | | CAREER FUI | MBLES |
| Date | Орр | Qtr | Dwn | Last LOS | Fumbled | Forced | Recovered | Yds |
| 12/27/15 | GB at ARZ | 4 | 2 | GB 27 | RB Kerwynn William | ns Pennel | S Morgan Burnett | 21 |





| | | | | | | | | | | | | 201 | 16 GR | EEN I | BAY I | PACK | ERS |
|-------|--------|-----|--------|-------|------|---|-----|-----|-----|-----|----|-----|-------|-------|-------|------|-----|
| Date | Орр | GP | GS | TT | S | A | Sk | Yds | Int | Yds | Lg | TD | PD | FF | FR | Yds | TD |
| 9/11 | at JAX | RES | ERVE/S | USPEN | IDED | | | | | | | | | | | | |
| 9/18 | at MIN | | ERVE/S | | | | | | | | | | | | | | |
| 9/25 | DET | | ERVE/S | | | | | | | | | | | | | | |
| 10/9 | NYG | RES | ERVE/S | USPEN | IDED | | | | | | | | | | | | |
| 10/16 | DAL | 1 | 0 | 2 | 1 | 1 | - | - | - | - | - | - | - | - | - | - | - |
| 10/20 | CHI | 1 | 0 | 2 | 0 | 2 | - | - | - | - | - | - | 1 | - | - | - | - |
| 10/30 | at ATL | 1 | 0 | 1 | 0 | 1 | - | - | - | - | - | - | - | - | - | - | - |
| 11/6 | IND | 1 | 0 | - | - | - | - | - | - | - | - | - | - | - | - | - | - |
| 11/13 | at TEN | 1 | 0 | 1 | 0 | 1 | - | - | - | - | - | - | - | - | - | - | - |
| 11/20 | at WAS | 1 | 0 | - | - | - | - | - | - | - | - | - | - | - | - | - | - |
| 11/28 | at PHI | 1 | 0 | 1 | 0 | 1 | - | - | - | - | - | - | - | - | - | - | - |
| 12/4 | HST | 1 | 0 | 1 | 1 | 0 | - | - | - | - | - | - | - | - | - | - | - |
| 12/11 | SEA | RES | ERVE/S | USPEN | IDED | | | | | | | | | | | | |
| 12/18 | at CHI | RES | ERVE/S | USPEN | IDED | | | | | | | | | | | | |
| 12/24 | MIN | RES | ERVE/S | USPEN | IDED | | | | | | | | | | | | |
| 1/1 | at DET | RES | ERVE/S | USPEN | IDED | | | | | | | | | | | | |
| 2016 | Totals | 8 | 0 | 8 | 2 | 6 | 0.0 | 0.0 | 0 | 0 | 0 | 0 | 1 | 0 | 0 | 0 | 0 |

| | | | | | | | | | | | | 201 | 15 GR | EEN I | BAY I | PACK | ERS |
|-------|--------|----|----|----|----|----|-----|-----|-----|-----|----|-----|-------|-------|-------|------|-----|
| Date | Орр | GP | GS | TT | S | A | Sk | Yds | Int | Yds | Lg | TD | PD | FF | FR | Yds | TD |
| 9/13 | at CHI | 1 | 1 | 2 | 1 | 1 | - | - | - | - | - | - | - | - | - | - | - |
| 9/20 | SEA | 1 | 0 | 3 | 1 | 2 | - | - | - | - | - | - | - | - | - | - | - |
| 9/28 | KC | 1 | 1 | 3 | 3 | 0 | - | - | - | - | - | - | - | - | - | - | - |
| 10/4 | at SF | 1 | 1 | - | - | - | - | - | - | - | - | - | - | - | - | - | - |
| 10/11 | SL | 1 | 0 | 2 | 1 | 1 | - | - | - | - | - | - | - | - | - | - | - |
| 10/18 | SD | 1 | 0 | 3 | 2 | 1 | - | - | - | - | - | - | - | - | - | - | - |
| 11/1 | at DEN | 1 | 0 | 5 | 3 | 2 | - | - | - | - | - | - | - | - | - | - | - |
| 11/8 | at CAR | 1 | 0 | 1 | 1 | 0 | - | - | - | - | - | - | - | - | - | - | - |
| 11/15 | DET | 1 | 0 | 2 | 0 | 2 | - | - | - | - | - | - | - | - | - | - | - |
| 11/22 | at MIN | 1 | 0 | 1 | 0 | 1 | - | - | - | - | - | - | - | - | - | - | - |
| 11/26 | CHI | 1 | 0 | 3 | 1 | 2 | - | - | - | - | - | - | - | - | - | - | - |
| 12/3 | at DET | 1 | 0 | 1 | 1 | 0 | - | - | - | - | - | - | - | - | - | - | - |
| 12/13 | DAL | 1 | 1 | 3 | 3 | 0 | - | - | - | - | - | - | - | - | - | - | - |
| 12/20 | at OAK | 1 | 0 | 1 | 1 | 0 | - | - | - | - | - | - | - | - | - | - | - |
| 12/27 | at ARZ | 1 | 0 | 3 | 3 | 0 | 1.0 | 0.0 | - | - | - | - | - | 1 | - | - | - |
| 1/3 | MIN | 1 | 1 | 2 | 1 | 1 | - | - | - | - | - | - | - | - | - | - | - |
| 2015 | Totals | 16 | 5 | 35 | 22 | 13 | 1.0 | 0.0 | 0 | 0 | 0 | 0 | 0 | 1 | 0 | 0 | 0 |
| Post | season | | | | | | | | | | | | | | | | |
| Date | Орр | GP | GS | TT | 5 | Α | Sk | Yds | Int | Yds | Lg | TD | PD | FF | FR | Yds | TD |
| 1/10 | at WAS | 1 | 0 | 1 | 1 | 0 | - | - | - | - | - | - | - | - | - | - | - |
| 1/16 | at ARZ | 1 | 0 | 2 | 2 | 0 | - | - | - | - | - | - | - | - | - | - | - |
| Total | S | 2 | 0 | 3 | 3 | 0 | 0.0 | 0.0 | 0 | 0 | 0 | 0 | 0 | 0 | 0 | 0 | 0 |

MIKE PENNEL



| | | | | | | | | | | | | 201 | 4 GR | EEN E | BAY I | PACK | ERS |
|---------------------|-------------------------|-----|--------------------------|-----|---|----|-----|-----|-----|-----|----|-----|------|-------|-------|------|-----|
| Date | Орр | GP | GS | TT | S | Α | Sk | Yds | Int | Yds | Lg | TD | PD | FF | FR | Yds | TD |
| 9/4 9/14 9/21 | at SEA NYJ at DET | DID | CTIVE NOT PL CTIVE | _AY | | | | | | | | | | | | | |
| 9/28 | at CHI | 1 | 0 | 2 | 1 | 1 | - | - | - | - | - | - | - | - | - | - | - |
| 10/2 | MIN | 1 | 0 | 3 | 2 | 1 | - | - | - | - | - | - | - | - | - | - | - |
| 10/12 | at MIA | 1 | 0 | 1 | 0 | 1 | - | - | - | - | - | - | - | - | - | - | - |
| 10/19 | CAR | 1 | 0 | 3 | 3 | 0 | - | - | - | - | - | - | - | - | - | - | - |
| 10/26 | at NO | 1 | 0 | 3 | 0 | 3 | - | - | - | - | - | - | - | - | - | - | - |
| 11/9 | СНІ | 1 | 0 | 2 | 0 | 2 | - | - | - | - | - | - | - | - | - | - | - |
| 11/16 | PHI | 1 | 0 | 1 | 0 | 1 | - | - | - | - | - | - | - | - | - | - | - |
| 11/23 | at MIN | 1 | 0 | - | - | - | - | - | - | - | - | - | - | - | - | - | - |
| 11/30 | NE | 1 | 0 | - | - | - | - | - | - | - | - | - | - | - | - | - | - |
| 12/8 | ATL | 1 | 0 | - | - | - | - | - | - | - | - | - | - | - | - | - | - |
| 12/14 | at BUF | 1 | 0 | 2 | 1 | 1 | - | - | - | - | - | - | - | - | - | - | - |
| 12/21 | at TB | 1 | 0 | - | - | - | - | - | - | - | - | - | - | - | - | - | - |
| 12/28 | DET | 1 | 0 | 1 | 0 | 1 | - | - | - | - | - | - | - | - | - | - | - |
| 2014 | Totals | 13 | 0 | 18 | 7 | 11 | 0.0 | 0.0 | 0 | 0 | 0 | 0 | 0 | 0 | 0 | 0 | 0 |
| Post | season | | | | | | | | | | | | | | | | |
| Date | Орр | GP | GS | TT | S | Α | Sk | Yds | Int | Yds | Lg | TD | PD | FF | FR | Yds | TD |
| 1/11 | DAL | 1 | 0 | 1 | 1 | 0 | - | - | - | - | - | - | - | - | - | - | - |
| 1/18 | at SEA | 1 | 0 | - | - | - | - | - | - | - | - | - | - | - | - | - | - |
| Total | 5 | 2 | 0 | 1 | 1 | 0 | 0.0 | 0.0 | 0 | 0 | 0 | 0 | 0 | 0 | 0 | 0 | 0 |





HOMETOWN: Norwalk, CT » HIGH SCHOOL: King Low Heywood Thomas High School (CT) » COLLEGE: Boston College

PRO CAREER

• Fifth-year linebacker who has appeared in 48 games (one start) after entering the NFL as a fourth-round selection by SEA in the 2014 NFL Draft...Played three seasons with SEA and one season with KC posting career marks of 64 total tackles (35 solo), 18 special teams tackles, three pass deflections and one force fumble.

• Last season (2017), played in 14 games establishing a career high in defensive tackles (35) and special teams tackles (6) while adding two pass deflections.

SEASON-BY-SEASON REVIEW

2017 KC

(GP|GS|DNP|IA): 14|0|2|0

Played in 14 games establishing a career high in defensive tackles (35) and special teams tackles (6) and two pass deflections. **POSTSEASON HIGHLIGHTS:** (WILD CARD: 1/6 vs. TEN)...Registered three tackles and forced RB Derrick Henry to fumble the ball, recovered out of bounds. **SEASON HIGHLIGHTS:** (11/30 at NYJ)...Tied his season high with seven tackles (four solo).(11/ 5 at DAL)...Set a season high with seven tackles to lead the team.

2016 SEA

(GP|GS|DNP|IA): 13|0|0|3

Appeared in 13 games collecting seven tackles on defense and four special teams tackles.

2015 SEA

(GP|GS|DNP|IA): 14|1|0|2

Played in 14 games (one start) making 12 tackles, five special teams tackles and one pass deflection. **SEASON HIGHLIGHTS: (10/18 vs. CAR)**...Earned his first career start, producing a single game career high with 11 tackles.

2014 SEA

(GP|GS|DNP|IA): 7|0|0|9

Played in seven games, registering 10 tackles on defense and three

special teams tackles. **SEASON HIGHLIGHTS:** (11/9 vs. NYG)... Accumulated a season high five tackles. (9/21 at DEN)...Made his NFL appearance making one tackle on special teams.

FOLLOW KEVIN

MrHyde_24

(O) @mrhyde_24

BEFORE THE NFL

• Started all 44 games played at Boston College, tied for eighth in school history with 360 tackles ...Had eight sacks, deflected 11 passes and intercepted another, as he recovered two fumbles and forced one.

• Attended King Low Heywood Thomas (CT) HS...The two-time New England Prep School Athletic Conference Class C All-Star lined up at middle linebacker and fullback, and was the 2009-10 Gatorade Connecticut Football Player of the Year...A two-time team captain, he led the Vikings to consecutive Fairchester Athletic Association titles (2008 and 2009) and finished his prep career with 460 tackles and 10.5 sacks.

OFF THE FIELD

- Played basketball and lacrosse in HS.
- Oldest of five children.

CAREER TRANSACTIONS

- 09/01/18, NYJ, Reserve/Suspended
- 03/23/2018, NYJ, Signed, UFA (KC)
- 07/28/2017, SEA, Trade, KC, Compensation: LB D.J. Alexander
- 05/10/2014, SEA, D4 (132)

| | | | | | | | | | | | | | C | AREE | R ST | ATIS | FICS |
|-------|----------|----|----|----|----|----|-----|-----|-----|-----|----|----|----|------|------|-------|-------|
| Year | Team | GP | GS | TT | S | A | Sk | Yds | Int | Yds | Lg | TD | PD | FF | FR | Yds | TD |
| 2014 | SEA | 7 | 0 | 10 | 7 | 3 | 0 | 0 | 0 | 0 | 0 | 0 | 0 | 0 | 1 | 0 | 0 |
| 2015 | SEA | 14 | 1 | 12 | 3 | 9 | 0.0 | 0.0 | 0 | 0 | 0 | 0 | 1 | 0 | 0 | 0 | 0 |
| 2016 | SEA | 13 | 0 | 7 | 3 | 4 | 0.0 | 0.0 | 0 | 0 | 0 | 0 | 0 | 0 | 0 | 0 | 0 |
| 2017 | KC | 14 | 0 | 37 | 25 | 12 | 0.0 | 0.0 | 0 | 0 | 0 | 0 | 2 | 0 | 0 | 0 | 0 |
| Caree | r Totals | 48 | 1 | 66 | 38 | 28 | 0.0 | 0.0 | 0 | 0 | 0 | 0 | 3 | 0 | 1 | 0 | 0 |
| | | | | | | | | | | | | | | | ONAL | STATI | STICS |

Special Teams Tackles: 18 (career): 6 (2017); 4 (2016); 5 (2015); 3 (2014)

KEVIN PIERRE-LOUIS

2017 KANSAS CITY CHIEFS

56

| Date | Орр | GP | GS | TT | S | Α | Sk | Yds | Int | Yds | Lg | TD | PD | FF | FR | Yds | TD |
|--------|--------|-----|--------|-----|----|----|-----|-----|-----|-----|----|----|----|----|----|-----|----|
| 9/7 | at NE | 1 | 0 | - | - | - | - | - | - | - | - | - | - | - | - | - | - |
| 9/17 | PHI | 1 | 0 | - | - | - | - | - | - | - | - | - | - | - | - | - | - |
| 9/24 | at LAC | 1 | 0 | 1 | 1 | 0 | - | - | - | - | - | - | - | - | - | - | - |
| 10/2 | WAS | INA | CTIVE | | | | | | | | | | | | | | |
| 10/8 | at HST | 1 | 0 | 1 | 1 | 0 | - | - | - | - | - | - | - | - | - | - | - |
| 10/15 | PIT | 1 | 0 | 5 | 2 | 3 | - | - | - | - | - | - | - | - | - | - | - |
| 10/19 | at OAK | 1 | 0 | 1 | 0 | 1 | - | - | - | - | - | - | - | - | - | - | - |
| 10/30 | DEN | 1 | 0 | - | - | - | - | - | - | - | - | - | - | - | - | - | - |
| 11/5 | at DAL | 1 | 0 | 7 | 6 | 1 | - | - | - | - | - | - | - | - | - | - | - |
| 11/19 | at NYG | 1 | 0 | 5 | 4 | 1 | - | - | - | - | - | - | - | - | - | - | - |
| 11/26 | BUF | 1 | 0 | 3 | 2 | 1 | - | - | - | - | - | - | - | - | - | - | - |
| 12/3 | at NYJ | 1 | 0 | 7 | 4 | 3 | - | - | - | - | - | - | - | - | - | - | - |
| 12/10 | OAK | 1 | 0 | 4 | 2 | 2 | - | - | - | - | - | - | - | - | - | - | - |
| 12/16 | LAC | 1 | 0 | 3 | 3 | 0 | - | - | - | - | - | - | 1 | - | - | - | - |
| 12/24 | MIA | 1 | 0 | - | - | - | - | - | - | - | - | - | 1 | - | - | - | - |
| 12/31 | at DEN | DID | NOT PL | _AY | | | | | | | | | | | | | |
| 2017 | Totals | 14 | 0 | 37 | 25 | 12 | 0.0 | 0.0 | 0 | 0 | 0 | 0 | 2 | 0 | 0 | 0 | 0 |
| Postse | ason | | | | | | | | | | | | | | | | |
| Date | Орр | GP | GS | TT | 5 | Α | Sk | Yds | Int | Yds | Lg | TD | PD | FF | FR | Yds | TD |
| 1/6 | TEN | 1 | 0 | 5 | 3 | 2 | - | - | - | - | - | - | - | 1 | - | - | - |
| Totals | 5 | 1 | 0 | 5 | 3 | 2 | 0.0 | 0.0 | 0 | 0 | 0 | 0 | 0 | 1 | 0 | 0 | 0 |

2016 SEATTLE SEAHAWKS

| Date | Орр | GP | GS | TT | S | Α | Sk | Yds | Int | Yds | Lg | TD | PD | FF | FR | Yds | TD |
|--------|--------|------|-------|----|---|---|-----|-----|-----|-----|----|----|----|----|----|-----|----|
| 9/11 | MIA | 1 | 0 | - | - | - | - | - | - | - | - | - | - | - | - | - | - |
| 9/18 | at LA | 1 | 0 | - | - | - | - | - | - | - | - | - | - | - | - | - | - |
| 9/25 | SF | 1 | 0 | - | - | - | - | - | - | - | - | - | - | - | - | - | - |
| 10/2 | at NYJ | 1 | 0 | - | - | - | - | - | - | - | - | - | - | - | - | - | - |
| 10/16 | ATL | 1 | 0 | 2 | 0 | 2 | - | - | - | - | - | - | - | - | - | - | - |
| 10/23 | at ARZ | | CTIVE | | | | | | | | | | | | | | |
| 10/30 | at NO | INAC | CTIVE | | | | | | | | | | | | | | |
| 11/7 | BUF | 1 | 0 | - | - | - | - | - | - | - | - | - | - | - | - | - | - |
| 11/13 | at NE | 1 | 0 | - | - | - | - | - | - | - | - | - | - | - | - | - | - |
| 11/20 | PHI | INAC | CTIVE | | | | | | | | | | | | | | |
| 11/27 | at TB | 1 | 0 | 3 | 3 | 0 | - | - | - | - | - | - | - | - | - | - | - |
| 12/4 | CAR | 1 | 0 | 1 | 0 | 1 | - | - | - | - | - | - | - | - | - | - | - |
| 12/11 | at GB | 1 | 0 | - | - | - | - | - | - | - | - | - | - | - | - | - | - |
| 12/15 | LA | 1 | 0 | 1 | 0 | 1 | - | - | - | - | - | - | - | - | - | - | - |
| 12/24 | ARZ | 1 | 0 | - | - | - | - | - | - | - | - | - | - | - | - | - | - |
| 1/1 | at SF | 1 | 0 | - | - | - | - | - | - | - | - | - | - | - | - | - | - |
| | Totals | 13 | 0 | 7 | 3 | 4 | 0.0 | 0.0 | 0 | 0 | 0 | 0 | 0 | 0 | 0 | 0 | 0 |
| Postse | | | | | | | | | | | | | | | | | |
| Date | Орр | GP | GS | TT | S | Α | Sk | Yds | Int | Yds | Lg | TD | PD | FF | FR | Yds | TD |
| 1/7 | DET | 1 | 0 | - | - | - | - | - | - | - | - | - | - | - | - | - | - |
| 1/14 | at ATL | 1 | 0 | - | - | - | - | - | - | - | - | - | - | - | - | - | - |
| Total | 5 | 2 | 0 | 0 | 0 | 0 | 0.0 | 0.0 | 0 | 0 | 0 | 0 | 0 | 0 | 0 | 0 | 0 |

KEVIN PIERRE-LOUIS



2015 SEATTLE SEAHAWKS

| Орр | GP | GS | TT | S | Α | Sk | Yds | Int | Yds | Lg | TD | PD | FF | FR | Yds | TD |
|--------|---|--|---|---|---|---|---|--|---|--|--|---|--|---|--|---|
| at SL | 1 | 0 | - | - | - | - | - | - | - | - | - | - | - | - | - | - |
| at GB | 1 | 0 | 1 | 0 | 1 | - | - | - | - | - | - | - | - | - | - | - |
| CHI | 1 | 0 | - | - | - | - | - | - | - | - | - | - | - | - | - | - |
| DET | INA | CTIVE | | | | | | | | | | | | | | |
| at CIN | INA | CTIVE | | | | | | | | | | | | | | |
| CAR | 1 | 1 | 11 | 3 | 8 | - | - | - | - | - | - | 1 | - | - | - | - |
| at SF | 1 | 0 | - | - | - | - | - | - | - | - | - | - | - | - | - | - |
| at DAL | 1 | 0 | - | - | - | - | - | - | - | - | - | - | - | - | - | - |
| ARZ | 1 | 0 | - | - | - | - | - | - | - | - | - | - | - | - | - | - |
| SF | 1 | 0 | - | - | - | - | - | - | - | - | - | - | - | - | - | - |
| PIT | 1 | 0 | - | - | - | - | - | - | - | - | - | - | - | - | - | - |
| at MIN | 1 | 0 | - | - | - | - | - | - | - | - | - | - | - | - | - | - |
| at BLT | 1 | 0 | - | - | - | - | - | - | - | - | - | - | - | - | - | - |
| CLV | 1 | 0 | - | - | - | - | - | - | - | - | - | - | - | - | - | - |
| SL | 1 | 0 | - | - | - | - | - | - | - | - | - | - | - | - | - | - |
| at ARZ | 1 | 0 | - | - | - | - | - | - | - | - | - | - | - | - | - | - |
| Totals | 14 | 1 | 12 | 3 | 9 | 0 | 0 | 0 | 0 | 0 | 0 | 1 | 0 | 0 | 0 | 0 |
| eason | | | | | | | | | | | | | | | | |
| Орр | GP | GS | TT | S | Α | Sk | Yds | Int | Yds | Lg | TD | PD | FF | FR | Yds | TD |
| at MIN | INA | CTIVE | | | | | | | | | | | | | | |
| at CAR | 1 | 0 | - | - | - | - | - | - | - | - | - | - | - | - | - | - |
| S | 1 | 0 | 0 | 0 | 0 | 0.0 | 0.0 | 0 | 0 | 0 | 0 | 0 | 0 | 0 | 0 | 0 |
| | at SL at GB CHI DET at CIN CAR at SF at DAL ARZ SF PIT at MIN at BLT CLV SL at ARZ Totals eason Opp at MIN at CAR | at SL 1 at GB 1 CHI 1 DET INAG at CIN INAG at CIN INAG at CIN INAG at SF 1 at SF 1 at DAL 1 ARZ 1 SF 1 PIT 1 at MIN 1 at BLT 1 CLV 1 SL 1 at ARZ 1 Totals 14 cason GP at MIN INAG at CAR 1 | at SL 1 0 at GB 1 0 CHI 1 0 DET INACTIVE at CIN 1 at SF 1 0 1 ARZ 1 0 SF 1 0 at MIN 1 0 1 0 1 0 1 0 1 0 1 0 1 0 1 0 1 0 1 0 1 0 1 0 1 0 1 0 1 0 1 0 1 0 1 0 1 0 | at SL 1 0 - at GB 1 0 1 CHI 1 0 - DET INACTIVE - at CIN 1 0 - at DAL 1 0 - ARZ 1 0 - SF 1 0 - PIT 1 0 - at MIN 1 0 - at ARZ 1 0 - SL 1 0 - at ARZ 1 0 - cason GP GS TT at MIN INACTIVE at MIN - at MIN INACTIVE - - at MIN INACTIVE - - | at SL 1 0 - - at GB 1 0 1 0 CHI 1 0 - - DET INACTIVE - - at CIN INACTIVE - - at CIN INACTIVE - - at CIN INACTIVE - - at SF 1 0 - - at DAL 1 0 - - ARZ 1 0 - - SF 1 0 - - at MIN 1 0 - - at BLT 1 0 - - CLV 1 0 - - sL 1 0 - - at ARZ 1 0 - - at ARZ< | at SL 1 0 - - - at GB 1 0 1 0 1 CHI 1 0 - - - DET INACTIVE - - - at CIN INACTIVE - - - at CIN INACTIVE - - - at SF 1 0 - - - at DAL 1 0 - - - ARZ 1 0 - - - SF 1 0 - - - at MIN 1 0 - - - at ARZ 1 0 - - - SL 1 0 - - - at ARZ 1 0 - - - SL 1 0 - - - at ARZ 1 0 - - - at ARZ 1 0 < | at SL 1 0 - - - - at GB 1 0 1 0 1 - CHI 1 0 - - - - DET INACTIVE - - - - at CIN INACTIVE - - - - at SF 1 0 - - - - at SF 1 0 - - - - at DAL 1 0 - - - - ARZ 1 0 - - - - SF 1 0 - - - - at MIN 1 0 - - - - at ARZ 1 0 - - - - sL 1 0 - - - - - at ARZ 1 0 - - - - - - at | at SL 1 0 - - - - - at GB 1 0 1 0 1 - - CHI 1 0 - - - - - DET INACTIVE - - - - - at CIN INACTIVE - - - - - at SF 1 0 - - - - - at DAL 1 0 - - - - - ARZ 1 0 - - - - - SF 1 0 - - - - - PIT 1 0 - - - - - at MIN 1 0 - - - - - st ARZ 1 0 - - - - - - at MIN 1 1 12 3 9 0 | at SL 1 0 - - - - - - at GB 1 0 1 0 1 - - - CHI 1 0 - - - - - - DET INACTIVE INACTIVE - - - - - at SF 1 0 - - - - - - at SF 1 0 - - - - - - at DAL 1 0 - - - - - - ARZ 1 0 - - - - - - SF 1 0 - - - - - - at MIN 1 0 - - - - - - sL 1 0 - - - - - - - at MIN 1 12 3 9 | at SL 1 0 - - - - - - - at GB 1 0 1 0 1 - - - - CHI 1 0 - - - - - - - DET INACTIVE - - - - - - - at CIN INACTIVE - - - - - - - at SF 1 0 - - - - - - - at DAL 1 0 - - - - - - - ARZ 1 0 - <td>at SL 1 0 -<td>Opp GP GS TT S A Sk Yds Int Yds Lg TD at SL 1 0 -</td><td>Opp GP GS TT S A Sk Yds Int Yds Lg TD PD at SL 1 0 -</td><td>Opp GP GS TT S A Sk Yds Int Yds Lg TD PD FF at SL 1 0 -</td><td>Opp GP GS TT S A Sk Yds Int Yds Lg TD PD FF FR at SL 1 0 -</td><td>at SL 1 0 -</td></td> | at SL 1 0 - <td>Opp GP GS TT S A Sk Yds Int Yds Lg TD at SL 1 0 -</td> <td>Opp GP GS TT S A Sk Yds Int Yds Lg TD PD at SL 1 0 -</td> <td>Opp GP GS TT S A Sk Yds Int Yds Lg TD PD FF at SL 1 0 -</td> <td>Opp GP GS TT S A Sk Yds Int Yds Lg TD PD FF FR at SL 1 0 -</td> <td>at SL 1 0 -</td> | Opp GP GS TT S A Sk Yds Int Yds Lg TD at SL 1 0 - | Opp GP GS TT S A Sk Yds Int Yds Lg TD PD at SL 1 0 - | Opp GP GS TT S A Sk Yds Int Yds Lg TD PD FF at SL 1 0 - | Opp GP GS TT S A Sk Yds Int Yds Lg TD PD FF FR at SL 1 0 - | at SL 1 0 - |

2014 SEATTLE SEAHAWKS

| | | _ | | _ | _ | | | | | | | | | | | | |
|-------|--------|-----|--------|--------|-------|--------|-----------|-----|-----|-----|----|----|----|----|----|-----|----|
| Date | Орр | GP | GS | TT | S | Α | Sk | Yds | Int | Yds | Lg | TD | PD | FF | FR | Yds | TD |
| 9/4 | GB | INA | CTIVE | | | | | | | | | | | | | | |
| 9/14 | at SD | INA | CTIVE | | | | | | | | | | | | | | |
| 9/21 | DEN | 1 | 0 | - | - | - | - | - | - | - | - | - | - | - | - | - | - |
| 10/6 | at WAS | INA | CTIVE | | | | | | | | | | | | | | |
| 10/12 | DAL | 1 | 0 | - | - | - | - | - | - | - | - | - | - | - | 1 | 0 | 0 |
| 10/19 | at SL | 1 | 0 | - | - | - | - | - | - | - | - | - | - | - | - | - | - |
| 10/26 | at CAR | 1 | 0 | 3 | 2 | 1 | - | - | - | - | - | - | - | - | - | - | - |
| 11/2 | OAK | 1 | 0 | 1 | 1 | 0 | - | - | - | - | - | - | - | - | - | - | - |
| 11/9 | NYG | 1 | 0 | 5 | 3 | 2 | - | - | - | - | - | - | - | - | - | - | - |
| 11/16 | at KC | 1 | 0 | 1 | 1 | 0 | - | - | - | - | - | - | - | - | - | - | - |
| 11/23 | ARZ | INA | CTIVE | | | | | | | | | | | | | | |
| 11/27 | at SF | INA | CTIVE | | | | | | | | | | | | | | |
| 12/7 | at PHI | PLA | CED ON | IINJUF | RED R | ESERVE | E (11/28) | | | | | | | | | | |
| 2014 | Totals | 7 | 0 | 10 | 7 | 3 | 0.0 | 0.0 | 0 | 0 | 0 | 0 | 0 | 0 | 1 | 0 | 0 |

| | CAREER INTERCEPTI | UNS |
|-----|-------------------|-----|
| ack | Target | Yds |

| Date | Орр | Qtr | Dwn | Last LOS | Quarterback | Target | Yds |
|-------------|----------------------|---------|-----|----------|----------------|------------------|-----|
| 10/21/12 | DAL at CAR | 2 | 2 | DAL 6*** | Cam Newton | WR Louis Murphy | 0 |
| 10/06/13 | DAL vs. DEN | 3 | 1 | DEN 20 | Peyton Manning | WR Eric Decker | 0 |
| 09/21/14 | DAL at SL | 4** | 1 | SL 26 | Austin Davis | WR Brian Quick | -8 |
| 10/02/16 | DAL at SF | 4 | 1 | SF 45 | Blaine Gabbert | WR Torrey Smith | 27 |
| 10/08/17 | NYJ at CLV | 3 | 2 | CLV 21 | Kevin Hogan | WR Ricardo Louis | 28 |
| ***Intercep | tion Occurred in the | Endzone | | | | | |

KEVIN PIERRE-LOUIS

| | | | | | | | | | | C | | ER P | OSTS | EAS0 | N ST | ATIS | TICS |
|-------|-----------|----|----|----|---|---|-----|-----|-----|-----|----|------|------|------|------|------|------|
| Year | Team | GP | GS | TT | S | Α | Sk | Yds | Int | Yds | Lg | TD | PD | FF | FR | Yds | TD |
| 2015 | SEA | 1 | 0 | 0 | 0 | 0 | 0.0 | 0.0 | 0.0 | 0 | 0 | 0 | 0 | 0 | 0 | 0 | 0 |
| 2016 | SEA | 2 | 0 | 0 | 0 | 0 | 0.0 | 0.0 | 0.0 | 0 | 0 | 0 | 0 | 0 | 0 | 0 | 0 |
| 2017 | KC | 1 | 0 | 5 | 3 | 2 | 0.0 | 0.0 | 0.0 | 0 | 0 | 0 | 0 | 1 | 0 | 0 | 0 |
| Caree | er Totals | 1 | 0 | 0 | 0 | 0 | 0.0 | 0.0 | 0.0 | 0 | 0 | 0 | 0 | 0 | 0 | 0 | 0 |

CAREER FUMBLES

56

| Date | Орр | Qtr | Dwn | Last LOS | Fumbled | Forced | Recovered | Yds |
|----------|-------------|-----|-----|----------|------------------|--------------|---------------|-----|
| 10/12/14 | SEA vs. DAL | 3 | - | Punt | WR Dwayne Harris | Muffed | Pierre-Louis | 0 |
| 01/06/18 | KC vs. TEN* | 1 | 1 | TEN 25 | RB Derrick Henry | Pierre-Louis | Out of Bounds | - |

CAREER SACKS

| Date | Орр | Qtr | Dwn | Last LOS | Quarterback | Shared With | Yds |
|----------|-------------|-----|-----|----------|--------------------|---------------|-----|
| 12/03/09 | NYJ at BUF | 2 | 3 | NYJ 46 | Ryan Fitzpatrick** | - | 11 |
| 01/24/10 | NYJ at IND* | 1 | 3 | IND 45 | Peyton Manning | - | 10 |
| 01/24/10 | NYJ at IND* | 1 | 1 | IND 34 | Peyton Manning | - | 7 |
| 11/13/16 | NYJ vs. LA | 3 | 8 | NYJ 47 | Case Keenum | LB Darron Lee | 6 |
| ** | 1.1 | | | | | | |

**Forced Fumble

| | | CAREE | R BESTS |
|-------------------|-----|------------------|----------|
| Category | No. | Орр | Date |
| Tackles | 11 | vs. CAR | 10/18/15 |
| Passes Defensed | 1 | 3X, last vs. MIA | 12/24/17 |
| Forced Fumbles | 1 | vs. TEN* | 10/12/14 |
| Fumble Recoveries | 1 | vs. DAL | 01/06/18 |
| *Postseason | | | |

CAREER TOUCHDOWNS

| Date | Game | Туре | Qtr | Dwn | Yds | Note |
|----------|-------------|------|-----|-----|-----|-------------|
| 12/02/12 | DAL vs. PHI | Ret | 4 | 2 | 50 | Fumble Rec. |





PRO CAREER

• Eighth-year running back is the longest tenured Jet, joining the team following his selection in the fourth round of the 2011 NFL draft...Has appeared in 89 games (30 starts), gaining 3,103 yards on 711 carries (4.4 average) and pulling in 193 catches for 1,457 yards.

• Ranks 11th in franchise history in rushing yards, while his 4.36 yards per carry rank as the sixth-best career average of any back with at least 250 career carries...Tied for fifth in club history among running backs with 193 receptions...Averages 5.0 yards per touch, the seventh-best mark in team history among running backs with at least 250 touches.

• Last season (2017), appeared in 15 contests (10 starts), recording career highs with 772 rushing yards, 178 carries and five rushing touchdowns...Became the first player in Jets history to have four runs of 40 yards or longer in a single season, the most by any back in the league last season...Finished 10th in the league among running backs with 200+ touches averaging 4.7 yards per touch.

• Recorded 722 rushing yards, 58 receptions and matched his single-season best for receiving yards (388) in 2016...Tied for second on the team in receptions and fourth in the league among running backs...Averaged 5.5 yards per carry and 5.7 yards per touch, both the second-best averages among qualifiers this season, while his 5.5 yards per carry is the best average in franchise history.

CAREER TRANSACTIONS

- 03/14/15, NYJ, Re-Signed, UFA
- 04/30/11, NYJ, D4 (126)

🕑 @bilalpowell29

SEASON-BY-SEASON REVIEW

2017 NEW YORK JETS

(GP|GS|DNP|IA): 15|10|0|1

FOLLOW BILAL

For the second straight season, recorded career highs with 772 rushing yards, while also establishing a new single-season high with 178 carries and five rushing touchdowns after appearing in 15 contests (10 starts)...Became the first player in Jets history to have four runs of 40 yards or longer in a single season, the most by any back in the league last season...Finished 10th in the league among running backs with 200+ touches averaging 4.7 yards per touch. SEASON HIGHLIGHTS: (12/24 vs. LAC)...Rushed for 145 yards on 19 carries and a touchdown, setting a new career-high with five on the season...Had two carries of longer than 40 yards (57 and 41) in the same game for the first time of his career and increased his season total to four runs of 40 yards or longer, the most in team history. (12/17 at NO)...Tied a season-best fourth rushing touchdown of the season with a two-yard score in the second quarter. (12/3 vs. KC)...Recorded a touchdown on a one-yard scamper early in the first guarter. (11/2 vs. BUF)...Averaged 8.2 yards per carry on nine carries, including a 51-yard rush, the third-longest run of his career. (10/1 vs. JAX)...In the overtime victory, rushed 21 times for a career-high 163 yards (7.8 avg.), including a career long 75-yard touchdown run, while adding four receptions for 27 yards... Contributed to a Jets rushing offense that compiled 256 yards on 32 rushing attempts (8.0 avg.), marking the most rushing yards by the

CAREER STATISTICS

| | | g | | | | Receiv | ing | | | |
|------|--------------|-------|-----------|---------------|-------------------|----------------------|--------------------------|-----|-------|--|
| Rush | Team GP | Yds | Avg | Lg | TD | Rec | Yds | Avg | Lg | TD |
| 13 | Jets 2 | 21 | 1.6 | 6 | 0 | 1 | 7 | 7.0 | 7 | 0 |
| 110 | Jets 14 | 437 | 4.0 | 19 | 4 | 17 | 140 | 8.2 | 16 | 0 |
| 176 | Jets 16 | 697 | 4.0 | 39 | 1 | 36 | 272 | 7.6 | 36 | 0 |
| 33 | Jets 15 | 141 | 4.3 | 15 | 1 | 11 | 92 | 8.4 | 20 | 0 |
| 70 | Jets 11 | 313 | 4.5 | 24 | 1 | 47 | 388 | 8.3 | 25t | 2 |
| 131 | Jets 16 | 722 | 5.5 | 35t | 3 | 58 | 388 | 6.7 | 22 | 2 |
| 178 | Jets 15 | 772 | 4.3 | 75t | 5 | 23 | 170 | 7.4 | 31 | 0 |
| 711 | er Totals 89 | 3,103 | 4.4 | 75t | 15 | 193 | 1,457 | 7.5 | 36 | 4 |
| | er Totals 89 | 711 | 711 3,103 | 711 3,103 4.4 | 711 3,103 4.4 75t | 711 3,103 4.4 75t 15 | 711 3,103 4.4 75t 15 193 | | , , , | 711 3,103 4.4 75t 15 193 1,457 7.5 36 ADDITIONAL STATIS |

Passing: 1att-1cmp-30yards (Career): 1-1-30 (2013)

BILAL POWELL



Jets since 12/01/14 vs. MIA. (9/24 vs. MIA)...Reached the endzone for the first time in 2017 on a one-yard run.

(GP|GS|DNP|IA): 16|11|0|0

2016 NEW YORK JETS

(GP|GS|DNP|IA): 16|3|0|0

Appeared in all 16 games for the second time in his career, making starts over the final three games of the season...Surpassed 1,000 all-purpose yards for the first time in his career and established then single-season highs in rushing yards (722), receptions (58), scrimmage touchdowns (five) and matched his single-season best for receiving yards (388)...Tied for second on the team in receptions and fourth in the league among running backs...Averaged 5.5 yards per carry and 5.7 yards per touch, both the second-best averages among qualifiers this season, while his 5.5 yards per carry is the best average in franchise history. SEASON HIGHLIGHTS: (1/1 vs. BUF)...Tallied his second 100-yard rushing performance on the season, rushing 22 times for 122 yards...Added three receptions for 15 yards, including a two-yard touchdown grab from Ryan Fitzpatrick.(12/17 vs. MIA)... In his first start of the season, accumulated 162 all-purpose yards, including a career-high 11 receptions for 78 yards...Gained 84 yards on 16 carries. (12/11 at SF)...Established a single-game best with 179 scrimmage yards, posting 145 yards rushing (four shy of his singlegame high) and 34 receiving...Scored twice on the ground, including the game-winning 19-yard touchdown in overtime, the second-longest touchdown run of his career...The two scores on the ground marked the second multi-touchdown performance of his career and the first since 2012. (11/13 vs. LA)...Caught all seven of his targets for 52 yards...Credited with a receiving touchdown after a lateral from WR Brandon Marshall for the first touchdown pass of Bryce Petty's career. (10/30 at CLV)...Opened the Jets scoring with a 35-yard touchdown run, the longest scoring play of his career.

2015 NEW YORK JETS

(GP|GS|DNP|IA): 11|2|0|5

Appeared in 11 games (two starts), missing Weeks 7-10 and 17 with an injury...Carried 70 times for 313 yards and a touchdown...Established then single-season bests in both receptions (47) and receiving yards (388), while pulling in the first two receiving touchdowns of his career...During Weeks 11-16, averaged 49.8 yards per game receiving, the most of any running back in the league, as the Jets posted a 5-1 record.SEASON HIGHLIGHTS: (12/21 at DAL) ... Registered a score in the third-consecutive game when he ran 12 yards for a touchdown, his first rushing touchdown of the season. (12/13 vs. TEN)...On third down, caught a 16-yard touchdown pass from Ryan Fitzpatrick to increase the Jets lead over TEN to 20-0...The touchdown reception was the second receiving touchdown of his career, both coming in consecutive games...Finished with 46 yards on five receptions and added 36 yards rushing on three attempts, including a season-long 24-yard carry in the first quarter. (12/6 at NYG)...Notched the first receiving touchdown of his career on a 25-yard catch and run from Fitzpatrick to cap a nine-play, 79-yard drive...Registered a career best 91 receiving yards on eight catches...Finished the game with 108 total yards, the first 100-yard effort since he also logged 108 at TEN (09/29/13). (11/22 at HST)...Returned to the lineup after missing the previous four games... Caught five passes for 67 yards and added four rushing attempts for 22 yards. (9/13 vs. CLV)...Carried 12 times for 62 yards (5.2 average), including 39 yards in the fourth quarter, and posted two receptions for 16 yards in the win.

2014 NEW YORK JETS

(GP|GS|DNP|IA): 15|1|0|1

Ran for 141 yards on 33 carries (4.3 avg.) and one touchdown on the season...Added 11 catches for 92 yards (8.4 avg.). **SEASON HIGHLIGHTS: (10/26 vs. BUF)**...Scored his first touchdown of the year on a three-yard run...Ran for a season-high 28 yards on four carries (7.0 avg.).

Set career best in rushing attempts (176) for 697 yards...Added 36 receptions for 272 receiving yards and completed first career pass attempt as he played in all 16 games, making 11 starts...Teamed with RB Chris Ivory as the two primary ball carriers for a rushing offense that averaged 134.9 yards per game, the sixth-best total in the league... His 36 receptions ranked second on the team. SEASON HIGHLIGHTS: (12/29 at MIA)...Carried the load with 21 attempts for 76 yards and completed first career pass attempt, a 30-yard completion to TE Jeff Cumberland with 6:37 remaining in the game that set up a K Nick Folk 35-yard field goal to give the Jets a 17-7 lead. (12/22 vs. CLV)...Rushed for 54 yards on seven carries (7.7 avg.), including a career-long rush of 39 yards at the end of the first half that helped set up a Folk 21-yard field goal to tie the game 10-10...Also had four receptions for 26 yards. (9/29 at TEN)...Finished with more than 100 yards of total offense for the second consecutive game...Rushed 14 times for 66 yards and caught three passes for 42 yards. (9/22 vs. BUF) ... In the win, set new career-highs in yards (149) and carries (27)...Added his longest rush of the season (27 yards) on way to the first 100-yard rushing game of his career. (9/12 at NE)...Scored the Jets first rushing touchdown of the season, a three-yard run, and finished the game with 48 rushing yards on 13 carries...Also caught two passes for 22 yards.

2012 NEW YORK JETS

2013 NEW YORK JETS

(GP|GS|DNP|IA): 14|3|0|2

Established then career highs in every offensive category as he appeared in 14 games (three starts). SEASON HIGHLIGHTS: (12/23 vs. SD)...Established then career highs in receptions (four) and receiving yards (37). (12/09 at JAX)...Set then career highs for rushing attempts and yards in a game when he carried the ball 19 times for 78 yards and a touchdown (his fourth rushing touchdown of the season, with all four coming in the last four games). (12/2 vs. ARZ)...Gained 58 yards on 12 carries as part of a rushing attack that accrued 177 yards...Registered his longest run (19 yards) of the season. (11/22 vs. NE)...Established a then career high with 12 carries, finishing the game with 40 yards and one touchdown, his third touchdown in the last two games. (11/18 at SL)...Recorded the first scores of his career when he rushed for two touchdowns in the final guarter of the Jets 27-13 win. (9/23 at MIA)...Ran for 45 yards on 10 carries in addition to two receptions for 24 yards. (9/9 vs BUF)...Had a 16-yard reception, the longest of his career.

2011 NEW YORK JETS

(GP|GS|DNP|IA): 2|0|2|12

Active for four games, seeing action in two during his rookie season. **SEASON HIGHLIGHTS:**

(11/17 at DEN)...Made his NFL debut...Registered 11 yards on seven carries and one reception for seven yards, all season highs.

BEFORE THE NFL

• Appeared in 42 games at Louisville with 15 starts...Logged 2,338 yards with 19 touchdowns on 436 carries...Caught 45 passes for 344 yards and three scores...Had 19 kickoff returns for 422 yards.

• As a senior, earned fourth-team All-America honors by Phil Steele and first-team All-Big East Conference accolades...Ranked second in the conference and 11th in the nation with an average of 117.1 yards per game rushing...His 1,405 yards rushing rank second and his 229 carries rank ninth on the school's single-season record list.

• Two-year starter at Lake Gibson (FL) HS...Earned second-team all-state and all-conference honors after posting 1,960 yards and 26 touchdowns his senior year.





OFF THE FIELD

• Participated in the annual New Jersey Walk With Us to Cure Lupus event this offseason.

• He and his wife, Jessica, have a son, Tavis, and a daughter, Nya.

CAREER TOUCHDOWNS

| Date | Game | Туре | Qtr | Dwn | Yds | Note |
|----------|-------------|------|-----|-----|-----|---------------------|
| 11/18/12 | NYJ at SL | Rush | 4 | 3 | 5 | - |
| 11/18/12 | NYJ at SL | Rush | 4 | 3 | 11 | - |
| 11/22/12 | NYJ vs. NE | Rush | 3 | 1 | 4 | - |
| 12/09/12 | NYJ at JAX | Rush | 4 | 1 | 4 | - |
| 09/12/13 | NYJ at NE | Rush | 3 | 3 | 3 | - |
| 10/26/14 | NYJ vs. BUF | Rush | 5 | 2 | 3 | - |
| 12/06/15 | NYJ at NYG | Rec | 2 | 3 | 25 | QB Ryan Fitzpatrick |
| 12/13/15 | NYJ vs. TEN | Rec | 2 | 3 | 16 | QB Ryan Fitzpatrick |
| 12/19/15 | NYJ at DAL | Rush | 1 | 1 | 12 | - |
| 10/30/16 | NYJ at CLV | Rush | 2 | 3 | 35 | - |
| 11/13/16 | NYJ vs. LA | Rec | 2 | 3 | 10 | QB Bryce Petty |
| 12/11/16 | NYJ at SF | Rush | 4 | 1 | 5 | - |
| 12/12/16 | NYJ at SF | Rush | OT | 3 | 19 | - |
| 01/01/16 | NYJ vs. BUF | Rec | 2 | 2 | 2 | QB Ryan Fitzpatrick |
| 09/24/17 | NYJ vs. MIA | Rush | 3 | 1 | 1 | - |
| 10/01/17 | NYJ vs. JAX | Rush | 1 | 1 | 75 | - |
| 12/03/17 | NYJ vs. KC | Rush | 1 | 3 | 1 | - |
| 12/17/17 | NYJ at NO | Rush | 2 | 3 | 2 | - |

| | | CAREE | R BESTS |
|------------------------|-----|-------------------|----------|
| Category | No. | Орр | Date |
| Carries | 29 | at SF | 12/11/16 |
| Rush Yards | 163 | vs. JAX | 10/01/17 |
| Rush TDs | 2 | twice, last at SF | 12/11/16 |
| Receptions | 11 | vs. MIA | 12/17/16 |
| Receiving Yards | 91 | at NYG | 12/06/15 |
| Receiving TDs | 1 | 4X, last vs. BUF | 01/01/17 |
| Touches | 34 | at SF | 12/11/16 |
| Scrimmage Yards | 179 | at SF | 12/11/16 |
| Scrimmage TDs | 2 | twice, last at SF | 12/11/16 |
| Longest Run | 75t | vs. JAX | 10/01/17 |
| Longest TD Run | 75t | vs. JAX | 10/01/17 |
| Longest Reception | 36 | at TEN | 09/29/13 |
| Longest TD Reception | 25t | at NYG | 12/06/15 |
| Kickoff Returns | 1 | 3X, last at NYG | 12/06/15 |
| Kickoff Return Yards | 25 | vs. CHI | 09/22/14 |
| Longest Kickoff Return | 25 | vs. CHI | 09/22/14 |

| | | | | Rushing | I | | | | Receiv | ing | | | |
|-------|--------|-------|-----|---------|-----|-----|-----|----|--------|-----|------|----|----|
| Date | Орр | GP | GS | Rush | Yds | Avg | Lg | TD | Rec. | Yds | Avg | Lg | TD |
| 9/10 | at BUF | 1 | 0 | 7 | 22 | 3.1 | 11 | 0 | 5 | 17 | 3.4 | 8 | 0 |
| 9/17 | at OAK | 1 | 1 | 6 | 13 | 2.2 | 5 | 0 | - | - | - | - | - |
| 9/24 | MIA | 1 | 0 | 15 | 37 | 2.5 | 9 | 1 | - | - | - | - | - |
| 10/1 | JAX | 1 | 1 | 21 | 163 | 7.8 | 75t | 1 | 4 | 27 | 3.4 | 13 | 0 |
| 10/8 | at CLV | 1 | 1 | 2 | 5 | 2.5 | 5 | 0 | 4 | 28 | 7.0 | 11 | 0 |
| 10/15 | NE | INACT | IVE | | | | | | | | | | |
| 10/22 | at MIA | 1 | 1 | 9 | 43 | 4.8 | 25 | 0 | 2 | 40 | 20.0 | 31 | 0 |
| 10/29 | ATL | 1 | 1 | 14 | 33 | 2.4 | 12 | 0 | 3 | 28 | 9.3 | 14 | 0 |
| 11/2 | BUF | 1 | 0 | 9 | 74 | 8.2 | 51 | 0 | - | - | - | - | - |
| 11/12 | at TB | 1 | 1 | 10 | 30 | 3.0 | 21 | 0 | 1 | 6 | 6.0 | 6 | 0 |
| 11/26 | CAR | 1 | 1 | 9 | 34 | 3.8 | 14 | 0 | 1 | 12 | 12.0 | 12 | 0 |
| 12/3 | KC | 1 | 0 | 18 | 48 | 2.7 | 13 | 1 | 2 | 2 | 1.0 | 4 | 0 |
| 12/10 | at DEN | 1 | 0 | 13 | 35 | 2.7 | 12 | 0 | - | - | - | - | - |
| 12/17 | at NO | 1 | 1 | 13 | 44 | 3.4 | 11 | 1 | - | - | - | - | - |
| 12/24 | LAC | 1 | 1 | 19 | 145 | 7.6 | 57 | 1 | - | - | - | - | - |
| 12/31 | at NE | 1 | 1 | 13 | 46 | 3.5 | 24 | 0 | 1 | 10 | 10.0 | 10 | 0 |
| 2017 | Totals | 15 | 10 | 178 | 772 | 4.3 | 75t | 5 | 23 | 170 | 7.4 | 31 | 0 |

BILAL POWELL



| | 150- | YARD |) SCRI | MMA | GE GA | MES |
|----------|-------------|------|--------|-----|-------|-----|
| Date | Орр | W/L | Rush | Rec | Total | TD |
| 10/01/17 | NYJ vs. JAX | W | 163 | 27 | 190 | 1 |
| 12/11/16 | NYJ at SF | W | 145 | 34 | 179 | 2 |
| 12/17/16 | NYJ vs. MIA | L | 84 | 78 | 162 | 0 |
| 09/22/13 | NYJ vs. BUF | W | 149 | 9 | 158 | 0 |

| 100 |)-YAI | RD R | USH | ING | GAM | IES |
|------------|--|---|---|---|--|---|
| op V | N/L | Att | Yds / | Avg | Lg | TD |
| ′J vs. LAC | L | 19 | 145 | 7.6 | 57 | 1 |
| 'J vs. JAX | W | 21 | 163 | 7.8 | 75t | 1 |
| 'J vs. BUF | W | 27 | 149 | 5.5 | 27 | 0 |
| 'J at SF | W | 29 | 145 | 5.0 | 19t | 2 |
| 'J vs. BUF | W | 22 | 122 | 5.5 | 25 | 1 |
| | yp V YJ vs. LAC YJ vs. JAX YJ vs. BUF YJ at SF | bpW/L'J vs. LACL'J vs. JAXW'J vs. BUFW'J at SFW | W/L Att 'J vs. LAC L 19 'J vs. JAX W 21 'J vs. BUF W 27 'J at SF W 29 | W/L Att Yds 'J vs. LAC L 19 145 'J vs. JAX W 21 163 'J vs. BUF W 27 149 'J at SF W 29 145 | W/LAttYdsAvg'J vs. LACL191457.6'J vs. JAXW211637.8'J vs. BUFW271495.5'J at SFW291455.0 | J vs. LAC L 19 145 7.6 57 J vs. JAX W 21 163 7.8 75t J vs. BUF W 27 149 5.5 27 J at SF W 29 145 5.0 19t |

2016 NEW YORK JETS

| | | | | Rushing | J | | | | Receiv | ing | | | |
|-------|--------|----|----|---------|-----|------|-----|----|--------|-----|-----|----|----|
| Date | Орр | GP | GS | Rush | Yds | Avg | Lg | TD | Rec. | Yds | Avg | Lg | TD |
| 9/11 | CIN | 1 | 0 | 4 | 41 | 10.3 | 14 | 0 | 2 | 7 | 3.5 | 7 | 0 |
| 9/15 | at BUF | 1 | 0 | 1 | 2 | 2.0 | 2 | 0 | 1 | 1 | 1.0 | 1 | 0 |
| 9/25 | at KC | 1 | 0 | 4 | 30 | 7.5 | 13 | 0 | 6 | 41 | 6.8 | 9 | 0 |
| 10/2 | SEA | 1 | 0 | 4 | 26 | 6.5 | 10 | 0 | 6 | 54 | 9.0 | 18 | 0 |
| 10/9 | at PIT | 1 | 0 | 4 | 10 | 2.5 | 7 | 0 | 6 | 41 | 6.8 | 13 | 0 |
| 10/17 | at ARZ | 1 | 0 | 3 | 10 | 3.3 | 5 | 0 | 3 | 12 | 4 | 5 | 0 |
| 10/23 | BLT | 1 | 0 | 4 | 18 | 4.5 | 9 | 0 | - | - | - | - | - |
| 10/30 | at CLV | 1 | 0 | 6 | 76 | 12.7 | 35t | 1 | 1 | 3 | 3 | 3 | 0 |
| 11/6 | at MIA | 1 | 0 | 6 | 22 | 3.7 | 8 | 0 | 4 | 29 | 7.3 | 15 | 0 |
| 11/13 | LA | 1 | 0 | 4 | 37 | 9.3 | 17 | 0 | 7 | 52 | 7.4 | 11 | 1 |
| 11/27 | NE | 1 | 0 | 8 | 36 | 4.5 | 7 | 0 | 1 | 7 | 7.0 | 7 | 0 |
| 12/5 | IND | 1 | 0 | 1 | 3 | 3.0 | 3 | 0 | - | - | - | - | - |
| 12/11 | at SF | 1 | 0 | 29 | 145 | 5.0 | 19t | 2 | 5 | 34 | 6.8 | 10 | 0 |
| 12/17 | MIA | 1 | 1 | 16 | 84 | 5.3 | 13 | 0 | 11 | 78 | 7.1 | 22 | 0 |
| 12/24 | at NE | 1 | 1 | 15 | 60 | 4.0 | 12 | 0 | 2 | 14 | 7.0 | 8 | 0 |
| 1/1 | BUF | 1 | 1 | 22 | 122 | 5.5 | 25 | 0 | 3 | 15 | 5 | 7 | 1 |
| 2016 | Totals | 16 | 3 | 131 | 722 | 5.5 | 35t | 3 | 58 | 388 | 6.7 | 22 | 2 |

| | | | | Rushing | g | | | | Receiv | ing | | | |
|-------|--------|-------|-----|---------|-----|------|----|----|--------|-----|------|-----|----|
| Date | Орр | GP | GS | Rush | Yds | Avg | Lg | TD | Rec. | Yds | Avg | Lg | TD |
| 9/13 | CLV | 1 | 0 | 12 | 62 | 5.2 | 21 | 0 | 2 | 16 | 8.0 | 11 | 0 |
| 9/21 | at IND | 1 | 0 | 12 | 38 | 3.2 | 23 | 0 | 4 | 16 | 4.0 | 9 | 0 |
| 9/27 | PHI | 1 | 1 | 10 | 31 | 3.1 | 10 | 0 | 7 | 44 | 6.3 | 13 | 0 |
| 10/4 | at MIA | 1 | 0 | - | - | - | - | - | 1 | 12 | 12.0 | 12 | 0 |
| 10/18 | WAS | 1 | 0 | 4 | -2 | -0.5 | 2 | 0 | 1 | 1 | 1.0 | 1 | 0 |
| 10/25 | at NE | INACT | IVE | | | | | | | | | | |
| 11/1 | at OAK | INACT | IVE | | | | | | | | | | |
| 11/8 | JAX | INACT | IVE | | | | | | | | | | |
| 11/12 | BUF | INACT | IVE | | | | | | | | | | |
| 11/22 | at HST | 1 | 0 | 4 | 22 | 5.5 | 9 | 0 | 5 | 67 | 13.4 | 25 | 0 |
| 11/29 | MIA | 1 | 0 | 6 | 28 | 4.7 | 17 | 0 | 2 | 7 | 3.5 | 6 | 0 |
| 12/6 | at NYG | 1 | 0 | 6 | 17 | 2.8 | 7 | 0 | 8 | 91 | 11.4 | 25t | 1 |
| 12/13 | TEN | 1 | 0 | 3 | 36 | 12.0 | 24 | 0 | 5 | 46 | 9.2 | 16t | 1 |
| 12/19 | at DAL | 1 | 0 | 6 | 25 | 4.2 | 12 | 1 | 7 | 54 | 7.7 | 19 | 0 |
| 12/27 | NE | 1 | 1 | 7 | 56 | 8.0 | 16 | 0 | 5 | 34 | 6.8 | 15 | 0 |
| 1/3 | at BUF | INACT | IVE | | | | | | | | | | |
| 2015 | Totals | 11 | 2 | 70 | 313 | 4.5 | 24 | 1 | 47 | 388 | 8.3 | 25t | 2 |





2014 NEW YORK JETS

| | | | | Rushing | a | | | | Receiv | ina | | | |
|-------|--------|-------|-----|---------|-----|-----|----|----|--------|-----|------|----|----|
| | - | | | | - | - | - | | | - | - | - | |
| Date | Орр | GP | GS | Rush | Yds | Avg | Lg | TD | Rec | Yds | Avg | Lg | TD |
| 9/7 | OAK | 1 | 0 | 1 | 4 | 4.0 | 4 | 0 | - | - | - | - | - |
| 9/14 | at GB | 1 | 0 | 4 | 16 | 4.0 | 11 | 0 | 2 | 32 | 16.0 | 20 | 0 |
| 9/22 | СНІ | 1 | 0 | 2 | 13 | 6.5 | 7 | 0 | 2 | 6 | 3.0 | 5 | 0 |
| 9/28 | DET | 1 | 0 | - | - | - | - | - | - | - | - | - | - |
| 10/5 | at SD | 1 | 0 | 2 | 6 | 3.0 | 5 | 0 | - | - | - | - | - |
| 10/12 | DEN | 1 | 0 | 2 | 4 | 2.0 | 4 | 0 | - | - | - | - | - |
| 10/16 | at NE | 1 | 0 | 1 | 7 | 7.0 | 7 | 0 | 1 | 12 | 12.0 | 12 | 0 |
| 10/26 | BUF | 1 | 0 | 4 | 28 | 7.0 | 15 | 1 | - | - | - | - | - |
| 11/2 | at KC | 1 | 0 | 5 | 20 | 4.0 | 12 | 0 | - | - | - | - | - |
| 11/9 | PIT | 1 | 0 | 1 | 4 | 4.0 | 4 | 0 | - | - | - | - | - |
| 11/24 | at BUF | INACT | IVE | | | | | | | | | | |
| 12/1 | MIA | 1 | 0 | 2 | 4 | 2.0 | 5 | 0 | 2 | 19 | 9.5 | 10 | 0 |
| 12/7 | at MIN | 1 | 0 | 2 | 6 | 3.0 | 6 | 0 | - | - | - | - | - |
| 12/14 | at TEN | 1 | 0 | 1 | 8 | 8.0 | 8 | 0 | 2 | 10 | 5.0 | 7 | 0 |
| 12/21 | NE | 1 | 0 | 5 | 21 | 4.2 | 14 | 0 | 2 | 13 | 6.5 | 7 | 0 |
| 12/28 | at MIA | 1 | 1 | 1 | 0 | 0.0 | 0 | 0 | - | - | - | - | - |
| 2014 | Totals | 15 | 1 | 33 | 141 | 4.3 | 15 | 1 | 11 | 92 | 8.4 | 20 | 0 |

| | | | | Rushing | 9 | | | | Receiv | ing | | | |
|-------|--------|----|----|---------|-----|-----|----|----|--------|-----|------|----|----|
| Date | Орр | GP | GS | Rush | Yds | Avg | Lg | TD | Rec | Yds | Avg | Lg | TD |
| 9/8 | ТВ | 1 | 1 | 12 | 29 | 2.4 | 4 | 0 | 4 | 35 | 8.8 | 14 | 0 |
| 9/12 | at NE | 1 | 1 | 13 | 48 | 3.7 | 12 | 1 | 2 | 22 | 11.0 | 11 | 0 |
| 9/22 | BUF | 1 | 0 | 27 | 149 | 5.5 | 27 | 0 | 2 | 9 | 4.5 | 7 | 0 |
| 9/29 | at TEN | 1 | 1 | 14 | 66 | 4.7 | 12 | 0 | 3 | 42 | 14.0 | 36 | 0 |
| 10/7 | at ATL | 1 | 1 | 12 | 38 | 3.2 | 6 | 0 | 1 | 9 | 9.0 | 9 | 0 |
| 10/13 | PIT | 1 | 1 | 9 | 30 | 3.3 | 10 | 0 | 3 | 20 | 6.7 | 13 | 0 |
| 10/20 | NE | 1 | 1 | 3 | 6 | 2.0 | 4 | 0 | - | - | - | - | - |
| 10/27 | at CIN | 1 | 1 | 10 | 19 | 1.9 | 7 | 0 | 4 | 20 | 5.0 | 17 | 0 |
| 11/3 | NO | 1 | 0 | 9 | 29 | 3.2 | 9 | 0 | - | - | - | - | - |
| 11/17 | at BUF | 1 | 1 | 5 | 27 | 5.4 | 12 | 0 | 1 | 1 | 1.0 | 1 | 0 |
| 11/24 | at BLT | 1 | 1 | 11 | 41 | 3.7 | 17 | 0 | 3 | 24 | 8.0 | 11 | 0 |
| 12/1 | MIA | 1 | 1 | 7 | 34 | 4.9 | 10 | 0 | 3 | 25 | 8.3 | 20 | 0 |
| 12/8 | OAK | 1 | 0 | 8 | 14 | 1.8 | 11 | 0 | 1 | 24 | 24.0 | 24 | 0 |
| 12/15 | at CAR | 1 | 0 | 8 | 37 | 4.6 | 15 | 0 | 4 | 19 | 4.8 | 13 | 0 |
| 12/22 | CLV | 1 | 1 | 7 | 54 | 7.7 | 39 | 0 | 4 | 26 | 6.5 | 19 | 0 |
| 12/29 | at MIA | 1 | 0 | 21 | 76 | 3.6 | 13 | 0 | 1 | -4 | -4.0 | -4 | 0 |
| 2013 | Totals | 16 | 11 | 176 | 697 | 4.0 | 39 | 1 | 36 | 272 | 7.6 | 36 | 0 |

BILAL POWELL



2012 NEW YORK JETS

| | | | | Rushing | 9 | | | | Receiv | ing | | | |
|-------|--------|-------|-----|---------|-----|------|-----|----|--------|-----|------|----|----|
| Date | Орр | GP | GS | Rush | Yds | Avg | Lg | TD | Rec | Yds | Avg | Lg | TD |
| 9/9 | BUF | 1 | 0 | 3 | 10 | 3.3 | 4 | 0 | 1 | 16 | 16.0 | 16 | 0 |
| 9/16 | at PIT | 1 | 0 | 9 | 33 | 3.7 | 10 | 0 | - | - | - | - | - |
| 9/23 | at MIA | 1 | 1 | 10 | 45 | 4.5 | 9 | 0 | 2 | 24 | 12.0 | 14 | 0 |
| 9/30 | SF | 1 | 1 | 4 | 11 | 2.8 | 3 | 0 | - | - | - | - | - |
| 10/8 | HST | 1 | 0 | 4 | 18 | 4.5 | 8 | 0 | - | - | - | - | - |
| 10/14 | IND | 1 | 0 | 4 | 14 | 3.5 | 8 | 0 | 1 | 1 | 1.0 | 1 | 0 |
| 10/21 | at NE | INACT | IVE | | | | | | | | | | |
| 10/28 | MIA | INACT | IVE | | | | | | | | | | |
| 11/11 | at SEA | 1 | 0 | 1 | 7 | 7.0 | 7 | 0 | 1 | 4 | 4.0 | 4 | 0 |
| 11/18 | at SL | 1 | 0 | 11 | 42 | 3.8 | 11t | 2 | 2 | 18 | 9.0 | 11 | 0 |
| 11/22 | NE | 1 | 0 | 12 | 40 | 3.3 | 14 | 1 | 2 | 13 | 6.5 | 14 | 0 |
| 12/2 | ARZ | 1 | 1 | 12 | 58 | 4.3 | 19 | 0 | - | - | - | - | - |
| 12/9 | at JAX | 1 | 0 | 19 | 78 | 4.1 | 13 | 1 | - | - | - | - | - |
| 12/17 | at TEN | 1 | 0 | 6 | 28 | 4.7 | 15 | 0 | 2 | 15 | 7.5 | 9 | 0 |
| 12/23 | SD | 1 | 0 | 3 | -3 | -1.0 | 2 | 0 | 4 | 37 | 9.3 | 12 | 0 |
| 12/30 | at BUF | 1 | 0 | 12 | 56 | 4.7 | 18 | 0 | 2 | 12 | 6.0 | 8 | 0 |
| 2012 | Totals | 14 | 3 | 110 | 437 | 4.0 | 19 | 4 | 17 | 140 | 8.2 | 16 | 0 |

| | | | | Rushing | | | | | Receivin | g | | | |
|-------|--------|---------|--------|---------|-----|-----|----|----|----------|-----|-----|----|----|
| Date | Орр | GP | GS | Rush | Yds | Avg | Lg | TD | Rec | Yds | Avg | Lg | TD |
| 9/11 | DAL | INACTIV | Έ | | | | | | | | | | |
| 9/18 | JAX | INACTIV | Έ | | | | | | | | | | |
| 9/25 | at OAK | INACTIV | Έ | | | | | | | | | | |
| 10/2 | at BLT | INACTIV | Έ | | | | | | | | | | |
| 10/9 | at NE | INACTIV | Έ | | | | | | | | | | |
| 10/17 | MIA | INACTIV | Έ | | | | | | | | | | |
| 10/23 | SD | INACTIV | Έ | | | | | | | | | | |
| 11/6 | at BUF | INACTIV | Έ | | | | | | | | | | |
| 11/13 | NE | INACTIV | Έ | | | | | | | | | | |
| 11/17 | at DEN | 1 | 0 | 7 | 11 | 1.6 | 6 | 0 | 1 | 7 | 7.0 | 7 | 0 |
| 11/27 | BUF | DID NO | T PLAY | | | | | | | | | | |
| 12/4 | at WAS | INACTIV | Έ | | | | | | | | | | |
| 12/11 | KC | 1 | 0 | 6 | 10 | 1.7 | 4 | 0 | - | - | - | - | - |
| 12/18 | at PHI | INACTIV | Έ | | | | | | | | | | |
| 12/24 | NYG | DID NO | | | | | | | | | | | |
| 1/1 | at MIA | INACTIV | Έ | | | | | | | | | | |
| 2011 | Totals | 2 | 0 | 13 | 21 | 1.6 | 6 | 0 | 1 | 7 | 7.0 | 7 | 0 |



PRO CAREER

• Sixth-year wide receiver who initially entered the league as a quarterback, making the conversion in 2015...Entered the league as a third-round selection in the 2011 supplemental draft...Has appeared in 43 games (29 starts) for OAK, CLV and WAS, making 10 starts at quarterback and 19 at wide receiver.

• Joins Marcus Mariota as the only two players since the merger with a 40+ yard touchdown rushing, receiving and passing and is one of just three active players with multiple 100+ yards games both rushing and receiving...His 93-yard touchdown run is the longest run by a quarterback since the merger.

• Last season (2017), appeared in the first nine games (two starts) before being placed in injured reserve (11/21)...Posted season totals of 20 receptions for 240 yards and a 44-yard touchdown, the longest touchdown reception of his career.

• Registered a 1,000-yard season in his first full year as a wide receiver (2016) when he pulled in 77 passes for 1,007 yards and a career best four touchdowns...Registered three 100-yard receiving games after appearing in all 16 games (15 starts) for the first time in his career.

| | | | | CA | REEF | R ST/ | TIST | ICS |
|-------|-----------|----|----|------|-------|-------|------|------------|
| Year | Team | GP | GS | Rush | Yds | Avg | Lg | TD |
| 2011 | OAK | 1 | 0 | 0 | 0 | 0.0 | 0 | 0 |
| 2012 | OAK | 3 | 1 | 1 | 22 | 22.0 | 22 | 0 |
| 2013 | OAK | 11 | 9 | 0 | 0 | 0.0 | 0 | 0 |
| 2015 | CLV | 3 | 2 | 1 | 42 | 42.0 | 42 | 0 |
| 2016 | CLV | 16 | 15 | 77 | 1,007 | 13.1 | 54 | 4 |
| 2017 | WAS | 9 | 2 | 20 | 240 | 12.0 | 44t | 1 |
| Caree | er Totals | 43 | 29 | 99 | 1,311 | 13.2 | 54 | 5 |

FOLLOW TERRELLE

@TerrellePryor (O

O @terrellepryor

SEASON-BY-SEASON REVIEW

2017 WAS

Appeared in the first nine games (two starts) before being placed in injured reserve (11/21)...Posted season totals of 20 receptions for 240 yards and a 44-yard touchdown, the longest touchdown reception of his career. **SEASON HIGHLIGHTS: (10/2 at KC)**...Averaged 22.3 yards per catch after pulling in three passes for 70 yards including a 44-yard touchdown catch, the longest touchdown reception of his career.

2016 CLV

(GP|GS|DNP|IA): 16|15|0|0

(GP|GS|DNP|IA): 9|2|0|1

In his first full season as a wide receiver, led the team with 77 receptions, 1,007 yards and four touchdowns after appearing in all 16 games (15 starts) for the first time in his career...Registered three 100-yard receiving performances...Added eight carries for 21 yards and a touchdown and completed five-of-nine passes for 41 yards, while also adding the first two-point conversion of his career. SEASON HIGHLIGHTS: (11/27 vs. NYG)...Logged his third 100-yard receiving performance of the season after catching six passes for 139 yards, including a career-best 54-yard reception. (11/6 vs. DAL)...Pulled in five passes for 47 yards, including a 12-yard touchdown. (10/30 vs. NYJ)...Caught six passes for 101 yards, all in the first half, the most first-half receiving yards in his career...Added a two-point conversion score with :15 seconds remaining in the fourth quarter to cut the deficit to three points. (10/16 at TEN)...Established his single-game career best in both receptions and receiving touchdowns when he caught nine passes for 75 yards and a pair of scores. (10/2 at WAS)...Pulled in the first receiving touchdown of his career on a nine-yard pass from Cody Kessler... Finished the game with five receptions for 46 yards. (9/25 at MIA) ...

CAREER STATISTICS

| | | | | Р | assing | | | | | | | | | | Rushing | | | | |
|-------|----------|-----|----|----|--------|-----|------|-------|-----|----|-----|-----|----|------|---------|-----|------|-----|----|
| Year | Team | W/L | GP | GS | Att | Cmp | Pct | Yds | Y/A | TD | Int | Lg | Sk | Rate | Rec | Yds | Avg | Lg | TD |
| 2011 | OAK | - | 1 | 0 | 0 | 0 | 0.0 | 0 | 0.0 | 0 | 0 | 0 | 0 | - | 0 | 0 | 0.0 | 0 | 0 |
| 2012 | OAK | 0-1 | 3 | 1 | 30 | 14 | 46.7 | 155 | 5.2 | 2 | 1 | 38 | 0 | 70.8 | 10 | 51 | 5.1 | 9 | 1 |
| 2013 | OAK | 3-6 | 11 | 9 | 272 | 156 | 57.4 | 1,798 | 6.6 | 7 | 11 | 73t | 31 | 69.1 | 83 | 576 | 6.9 | 93t | 2 |
| 2015 | CLV | - | 3 | 2 | 0 | 0 | 0.0 | 0 | 0.0 | 0 | 0 | 0 | 0 | - | 1 | -1 | -1.0 | -1 | 0 |
| 2016 | CLV | - | 16 | 15 | 9 | 5 | 55.6 | 41 | 4.6 | 0 | 0 | 26 | 1 | 67.4 | 8 | 21 | 2.6 | 15 | 1 |
| 2017 | WAS | - | 9 | 2 | 0 | 0 | 0.0 | 0 | 0.0 | 0 | 0 | 0 | 0 | - | 0 | 0 | 0.0 | 0 | 0 |
| Caree | r Totals | 3-7 | 43 | 29 | 311 | 175 | 56.3 | 1,994 | 6.4 | 9 | 12 | 73t | 32 | 69.3 | 102 | 647 | 6.3 | 93t | 4 |



Posted his first 100-yard game with 144 yards on career-best eight catches while also rushing four times for 21 yards with one touchdown and passing for 35 yards on three-of-five passing...Became first NFL player with at least 120 receiving yards, 30 passing yards and 20 rushing yards in game since Pro Football Hall of Famer Frank Gifford in 1959 and the first NFL player with three receptions, carries and pass attempts since Billy Kilmer in 1964...Played defense on final play of first half.

2015 CLV

(GP|GS|DNP|IA): 3|2|0|2

Spent time with KC, CIN and CLV during the offseason, including all of training camp with CLV as he transitioned from guarterback to wide receiver before being waived prior to the start of the regular season... Rejoined CLV for the final five weeks, appearing in three games (two starts) and recording one reception, a 42-yard catch in the season finale.

2014 SEA

Following an offseason trade, appeared in training camp as a quarterback before being waived prior to the start of the season.

2013 OAK

(GPIGSIDNPIIA): 11191312

Started nine games at guarterback, appearing in 11 total contests... Registered career highs in every passing and rushing category after completed 57.4% of his passes for 1,798 yards and seven touchdowns... Added 576 yards and two touchdowns on 83 carries including a 93yard touchdown run, the longest run by a quarterback since the NFL merger in 1970. SEASON HIGHLIGHTS: (11/3 vs. PHI)...Established his single-game passing high with 288 yards...Added 94 yards on 10 carries. (10/27 vs. PIT)...Set an NFL record with a 93-yard touchdown run on the first play from scrimmage...The run is the longest by a guarterback since the NFL merger. (10/6 vs. SD)...After missing the previous week, registered his second consecutive game with a passer rating of 100+ after establishing a single-game best with a 135.7 rating...Completed 78.3% of his passes (also a single-game high) and threw two touchdown passes without an interception. (9/23 at DEN)...Registered the longest completion of his career when he connected with WR Denarius Moore on a 73-yard touchdown pass in the second quarter... Posted the first 100+ quarterback rating of his career (112.4). (9/15 vs. JAX)...Earned his first win as a starting guarterback after completing 62.5% of his passes without an interception. (9/8 at IND)...Opened the season as the starting guarterback and gained 217 yards on 65.5% passes...Registered the first 100-yard rushing game of his career after gained a single-game best 112 yards on 13 carries.

2012 OAK

(GP|GS|DNP|IA): 3|1|2|11

Inactive for the first 11 weeks of the season before appearing in the final three games...Started at guarterback in the season finale...Finished the season 14-of-30 passing for 155 yards, two touchdowns and an interception for a 70.8 passer rating...Added 51 yards and a touchdown on 10 carries. SEASON HIGHLIGHTS: (12/30 at SD)...Started for the first time in his career, completing 13-of-28 passes for 150 yards, two touchdowns and an interception in posting a 72.0 passer rating... Gained 49 yards on nine carries including a three-yard touchdown run in the fourth quarter. (12/23 at CAR)...Caught the first pass of his career, a 22-yard reception from Carson Palmer...Completed the first pass of his career, a five-yard grab by FB Marcel Reece.

2011 OAK

(GP|GS|DNP|IA): 1|0|5|4

Appeared in one game as a rookie third-round supplemental draft selection but did not record any stats.

BEFORE THE NFL

• Played quarterback collegiately at Ohio State, leading the Buckeyes to a 31-4 record as a starter... Totaled 57 career touchdown passes, tying Bobby Hoying for most all-time at the school... Accounted for 76 career touchdowns (57 passing, 17 rushing, two receiving)...Completed 477 of 783 passes (60.9 percent) for 6,177 yards...Rushed for 2,164 yards on 436 carries (5.0 avg.)...In his final year, completed 65 percent of his passes for 2,772 yards and 27 touchdowns and ranked 10th nationally in pass efficiency (157.9 rating)...Finished as Ohio State's all-time rushing leader among quarterbacks with 2,164 yards...Was an honorable-mention All-Big Ten selection as a sophomore after completing 167-of-295 passes for 2,094 yards and 18 touchdowns... Named Rose Bowl MVP and was a Big Ten all-academic selection.

• Attended Jeannette (PA) HS, leading the team to 16-0 record and the PIAA and WPIAL titles... Named USA Today and Parade Player of Year...Had 4,238 career rushing yards and 4,340 passing yards, the first 4,000-4,000 year ever in Pennsylvania...Posted 1,899 rushing and 1,889 passing yards as a senior, accounting for 58 touchdowns... Earned the MVP award for the U.S. Army All-American Bowl...Won consecutive Pittsburgh Post-Gazette and Pittsburgh Tribune-Review Player of the Year Awards as a junior and senior.

OFF THE FIELD

• Has a son, Terrelle II.

• Cousins with MLB Hall of Famer Ken Griffey Jr. and former NFL guarterback Charlie Batch.

CAREER TRANSACTIONS

- 03/26/18, NYJ, Signed, UFA (WAS)
- 11/21/17, WAS, IR
- 03/11/17, WAS, Signed, UFA (CLV)
- 03/09/16, CLV, Re-Signed, RFA
- 12/02/15, CLV, Signed, FA
- 09/10/15, CLV, Waived
- 06/22/15, CLV, Claimed (CIN)
- 06/19/15, CIN, Waived
- 05/11/15, CIN, Signed, FA
- 05/05/15, KC, Waived
- 01/08/15, KC, Signed, Reserve/Future
- 08/30/14, SEA, Waived
- 04/22/14, SEA, Trade, OAK, Compensation: 2014 D7
- 09/03/11, OAK, Reserve/Suspended
- 08/22/11, OAK, D3 (Supplemental Draft)

2015 CLEVELAND BROWNS

| Date | Орр | GP | GS | Rec | Yds | Avg | Lg | TD |
|-------|--------|-----|-------|------|-----|------|----|----|
| 9/13 | at NYJ | NOT | WITH | TEAM | | | | |
| 9/20 | TEN | NOT | WITH | TEAM | | | | |
| 9/27 | OAK | NOT | WITH | TEAM | | | | |
| 10/4 | at SD | NOT | WITH | TEAM | | | | |
| 10/11 | at BLT | NOT | WITH | TEAM | | | | |
| 10/18 | DEN | NOT | WITH | TEAM | | | | |
| 10/25 | at SL | NOT | WITH | TEAM | | | | |
| 11/1 | ARZ | NOT | WITH | TEAM | | | | |
| 11/5 | at CIN | NOT | WITH | TEAM | | | | |
| 11/15 | at PIT | NOT | WITH | TEAM | | | | |
| 11/30 | BLT | NOT | WITH | TEAM | | | | |
| 12/6 | CIN | INA | CTIVE | | | | | |
| 12/13 | SF | 1 | 0 | - | - | - | - | - |
| 12/20 | at SEA | 1 | 1 | - | - | - | - | - |
| 12/27 | at KC | INA | CTIVE | | | | | |
| 1/3 | PIT | 1 | 1 | 1 | 42 | 42.0 | 42 | 0 |
| 2015 | Totals | 3 | 2 | 1 | 42 | 42.0 | 42 | 0 |

CAREER TOUCHDOWNS

| Date | Game | Туре | Qtr | Dwn | Yds | Note |
|----------|-------------|------|-----|-----|-----|-------------------|
| 12/30/12 | OAK at SD | Pass | 2 | 3 | 9 | WR D. Heyward-Bey |
| 12/30/12 | OAK at SD | Rush | 4 | 1 | 3 | - |
| 12/30/12 | OAK at SD | Pass | 4 | 1 | 5 | WR Denarius Moore |
| 09/08/13 | OAK at IND | Pass | 4 | 3 | 5 | WR Denarius Moore |
| 09/23/13 | OAK at DEN | Pass | 2 | 3 | 73 | WR Denarius Moore |
| 10/06/13 | OAK vs. SD | Pass | 1 | 1 | 44 | WR Rod Streater |
| 10/06/13 | OAK vs. SD | Pass | 1 | 1 | 2 | WR Denarius Moore |
| 10/13/13 | OAK at KC | Pass | 2 | 1 | 39 | WR Denarius Moore |
| 10/27/13 | OAK vs. PIT | Rush | 1 | 1 | 93 | - |
| 11/10/13 | OAK at NYG | Rush | 1 | 2 | 1 | - |
| 12/29/13 | OAK vs. DEN | Pass | 4 | 1 | 14 | WR Rod Streater |
| 12/29/13 | OAK vs. DEN | Pass | 4 | 2 | 9 | TE Nick Kasa |
| 09/25/16 | CLV at MIA | Rush | 4 | 1 | 3 | - |
| 10/16/16 | CLV at TEN | Rec | 2 | 2 | 7 | QB Cody Kessler |
| 10/16/16 | CLV at TEN | Rec | 4 | 2 | 5 | QB Cody Kessler |
| 10/02/16 | CLV at WAS | Rec | 2 | 3 | 9 | QB Cody Kessler |
| 11/06/16 | CLV vs. DAL | Rec | 2 | 2 | 12 | QB Cody Kessler |
| 10/02/17 | WAS at KC | Rec | 1 | 1 | 44 | QB Kirk Cousins |

100-YARD RUSHING GAMES

| Date | Орр | W/L | Att | Yds | Avg | Lg | TD |
|----------|-------------|-----|-----|-----|------|-----|----|
| 09/08/13 | OAK at IND | L | 13 | 112 | 8.6 | 29 | 0 |
| 10/27/13 | 0AK vs. PIT | W | 9 | 106 | 11.8 | 93t | 1 |

| | | 2017 | 'WA | SHIN | IGTO | N RE | DSK | INS |
|-------|--------|------|-------|---------|--------|-------|---------|-----|
| Date | Орр | GP | GS | Rec | Yds | Avg | Lg | TD |
| 9/10 | PHI | 1 | 1 | 6 | 66 | 11.0 | 28 | 0 |
| 9/17 | at LAR | 1 | 0 | 2 | 31 | 15.5 | 23 | 0 |
| 9/24 | OAK | 1 | 0 | 2 | 19 | 9.5 | 12 | 0 |
| 10/2 | at KC | 1 | 0 | 3 | 70 | 23.3 | 44t | 1 |
| 10/15 | SF | 1 | 1 | 3 | 23 | 7.7 | 12 | 0 |
| 10/23 | at PHI | 1 | 0 | 2 | 14 | 7.0 | 9 | 0 |
| 10/29 | DAL | 1 | 0 | - | - | - | - | - |
| 11/5 | at SEA | 1 | 0 | 2 | 17 | 8.5 | 12 | 0 |
| 11/12 | MIN | 1 | 0 | - | - | - | - | - |
| 11/19 | at NO | INA | CTIVE | | | | | |
| 11/23 | NYG | PLA | CFD 0 | N INJUF | RED RE | SERVE | (11/21) | |

20

2017 Totals

9

2

2016 CLEVELAND BROWNS

240 12.0

44t

1

| Date | Орр | GP | GS | Rec | Yds | Avg | Lg | TD |
|-------|--------|----|----|-----|-------|------|----|----|
| 9/11 | at PHI | 1 | 1 | 3 | 68 | 22.7 | 44 | 0 |
| 9/18 | BLT | 1 | 1 | 3 | 32 | 10.7 | 16 | 0 |
| 9/25 | at MIA | 1 | 1 | 8 | 144 | 18.0 | 40 | 0 |
| 10/2 | at WAS | 1 | 1 | 5 | 46 | 9.2 | 13 | 1 |
| 10/9 | NE | 1 | 1 | 5 | 48 | 9.6 | 15 | 0 |
| 10/16 | at TEN | 1 | 1 | 9 | 75 | 8.3 | 16 | 2 |
| 10/23 | at CIN | 1 | 1 | 2 | 18 | 9 | 13 | 0 |
| 10/30 | NYJ | 1 | 1 | 6 | 101 | 16.8 | 35 | 0 |
| 11/6 | DAL | 1 | 1 | 5 | 47 | 9.4 | 16 | 1 |
| 11/10 | at BLT | 1 | 1 | 5 | 48 | 9.6 | 18 | 0 |
| 11/20 | PIT | 1 | 1 | 5 | 97 | 19.4 | 36 | 0 |
| 11/27 | NYG | 1 | 1 | 6 | 131 | 21.8 | 54 | 0 |
| 12/11 | CIN | 1 | 0 | 1 | 3 | 3.0 | 3 | 0 |
| 12/18 | at BUF | 1 | 1 | 4 | 19 | 4.8 | 8 | 0 |
| 12/24 | SD | 1 | 1 | 3 | 36 | 12.0 | 18 | 0 |
| 1/1 | at PIT | 1 | 1 | 7 | 94 | 13.4 | 43 | 0 |
| 2016 | Totals | 16 | 15 | 77 | 1,007 | 13.1 | 54 | 4 |

| | 100 |)-YAR | D RE | ECEI | VIN | G GA | MES |
|----------|-------------|-------|------|------|------|------|-----|
| Date | Game | W/L | Rec | Yds | Avg | Lg | TD |
| 09/25/16 | CLV at MIA | L | 8 | 144 | 18.0 | 40 | 0 |
| 11/27/16 | CLV vs. NYG | L | 6 | 131 | 21.8 | 54 | 0 |
| 10/30/16 | CLV vs. NYJ | L | 6 | 101 | 16.8 | 35 | 0 |

2013 OAKLAND RAIDERS

| | | | | Р | assing | | | | | | | | | | Rushing | | | | |
|-------|---------------|-------|--------|----|--------|-----|------|-------|------|----|-----|-----|----|-------|---------|-----|------|-----|----|
| Date | Орр | W/L | GP | GS | • | Cmp | Pct | Yds | Y/A | TD | Int | Lg | Sk | Rate | Rush | Yds | Avg | Lg | TD |
| 9/8 | at IND | L | 1 | 1 | 29 | 19 | 65.5 | 217 | 7.5 | 1 | 2 | 41 | 1 | 70.6 | 13 | 112 | 8.6 | 29 | 0 |
| 9/15 | JAX | W | 1 | 1 | 24 | 15 | 62.5 | 126 | 5.3 | 0 | 0 | 17 | 3 | 76.0 | 9 | 50 | 5.6 | 27 | 0 |
| 9/23 | at DEN | L | 1 | 1 | 28 | 19 | 67.9 | 281 | 10.0 | 1 | 0 | 73t | 3 | 112.4 | 4 | 36 | 9.0 | 23 | 0 |
| 9/29 | WAS | INACT | IVE | | | | | | | | | | | | | | | | |
| 10/6 | SD | W | 1 | 1 | 23 | 18 | 78.3 | 221 | 9.6 | 2 | 0 | 44t | 4 | 135.7 | 11 | 31 | 2.8 | 11 | 0 |
| 10/13 | at KC | L | 1 | 1 | 34 | 18 | 52.9 | 216 | 6.4 | 1 | 3 | 39t | 9 | 45.7 | 7 | 56 | 8.0 | 27 | 0 |
| 10/27 | PIT | W | 1 | 1 | 19 | 10 | 52.6 | 88 | 4.6 | 0 | 2 | 18 | 2 | 25.7 | 9 | 106 | 11.8 | 93t | 1 |
| 11/3 | PHI | L | 1 | 1 | 41 | 22 | 53.7 | 288 | 7.0 | 0 | 2 | 66 | 3 | 55.7 | 10 | 94 | 9.4 | 35 | 0 |
| 11/10 | at NYG | L | 1 | 1 | 26 | 11 | 42.3 | 122 | 4.7 | 0 | 1 | 23 | 4 | 40.9 | 5 | 19 | 3.8 | 10 | 1 |
| 11/17 | at HST | INACT | IVE | | | | | | | | | | | | | | | | |
| 11/24 | TEN | DID N | OT PLA | Y | | | | | | | | | | | | | | | |
| 11/28 | at DAL | DID N | OT PLA | Y | | | | | | | | | | | | | | | |
| 12/8 | at NYJ | - | 1 | 0 | 5 | 2 | 40.0 | 20 | 4.0 | 0 | 0 | 11 | 0 | 52.1 | 3 | 4 | 1.3 | 8 | 0 |
| 12/15 | KC | - | 1 | 0 | 5 | 1 | 20.0 | 12 | 2.4 | 0 | 1 | 12 | 0 | 0.0 | 3 | 19 | 6.3 | 15 | 0 |
| 12/22 | at SD | DID N | OT PLA | Y | | | | | | | | | | | | | | | |
| 12/29 | DEN | L | 1 | 1 | 38 | 21 | 55.3 | 207 | 5.5 | 2 | 0 | 24 | 2 | 88.4 | 9 | 49 | 5.4 | 11 | 0 |
| 2013 | Fotals | 3-6 | 11 | 9 | 272 | 156 | 57.4 | 1,798 | 6.6 | 7 | 11 | 73t | 31 | 69.1 | 83 | 576 | 6.9 | 93t | 2 |

2012 OAKLAND RAIDERS

| | | | | P | assing | | | | | | | | | | Rushing | | | | |
|-------|---------------|-------|--------|----|--------|-----|-------|-----|-----|----|-----|----|----|------|---------|-----|-----|----|----|
| Date | Орр | W/L | GP | GS | Att | Cmp | Pct | Yds | Y/A | TD | Int | Lg | Sk | Rate | Rush | Yds | Avg | Lg | TD |
| 9/10 | SD | INACT | IVE | | | | | | | | | | | | | | | | |
| 9/16 | at MIA | INACT | IVE | | | | | | | | | | | | | | | | |
| 9/23 | PIT | INACT | IVE | | | | | | | | | | | | | | | | |
| 9/30 | at DEN | INACT | IVE | | | | | | | | | | | | | | | | |
| 10/14 | at ATL | INACT | IVE | | | | | | | | | | | | | | | | |
| 10/21 | JAX | INACT | IVE | | | | | | | | | | | | | | | | |
| 10/28 | at KC | INACT | IVE | | | | | | | | | | | | | | | | |
| 11/4 | ТВ | INACT | IVE | | | | | | | | | | | | | | | | |
| 11/11 | at BLT | INACT | IVE | | | | | | | | | | | | | | | | |
| 11/18 | NO | INACT | IVE | | | | | | | | | | | | | | | | |
| 11/25 | at CIN | INACT | IVE | | | | | | | | | | | | | | | | |
| 12/2 | CLV | DID N | OT PLA | Y | | | | | | | | | | | | | | | |
| 12/6 | DEN | DID N | OT PLA | Y | | | | | | | | | | | | | | | |
| 12/16 | KC | - | 1 | 0 | 1 | 0 | 0.0 | 0 | 0.0 | 0 | 0 | 0 | 0 | 39.6 | - | - | - | - | - |
| 12/23 | at CAR | - | 1 | 0 | 1 | 1 | 100.0 | 5 | 5.0 | 0 | 0 | 5 | 0 | 87.5 | 1 | 2 | 2.0 | 2 | 0 |
| 12/30 | at SD | L | 1 | 1 | 28 | 13 | 46.4 | 150 | 5.4 | 2 | 1 | 38 | 0 | 72.0 | 9 | 49 | 5.4 | 9 | 1 |
| 2012 | Fotals | 0-1 | 3 | 1 | 30 | 14 | 46.7 | 155 | 5.2 | 2 | 1 | 38 | 0 | 70.8 | 10 | 51 | 5.1 | 9 | 1 |

.

.



| | | CAREE | R BESTS |
|--------------------------|----------|------------------|----------|
| Category | No. | Орр | Date |
| Attempts | 41 | vs. PHI | 11/03/13 |
| Completions | 22 | vs. PHI | 11/03/13 |
| Comp. Pct. (Min 20 Att.) | 78.3% | vs. SD | 10/06/13 |
| Passing Yards | 288 | vs. PHI | 11/03/13 |
| Yards per Att. (Min 20 A | tt.)10.0 | at DEN | 09/23/13 |
| Passing TDs | 2 | 3X, last vs. DEN | 12/29/13 |
| Interceptions | 3 | at KC | 10/13/13 |
| Sacks Taken | 9 | at KC | 10/13/13 |
| QB Rating (Min 20 Att.) | 135.7 | vs. SD | 10/06/13 |
| • • | 4.0 | | 00/00/40 |
| Carries | 13 | at IND | 09/08/13 |
| Rush Yards | 112 | at IND | 09/08/13 |
| Rush TDs | 1 | 4X, last at MIA | 09/25/16 |
| Receptions | 9 | at TEN | 10/16/16 |
| Receiving Yards | 144 | at MIA | 09/25/16 |
| Receiving TDs | 2 | at TEN | 10/16/16 |
| Touches | 13 | at IND | 09/08/13 |
| Scrimmage Yards | 165 | at MIA | 09/25/16 |
| Scrimmage TDs | 2 | at TEN | 10/16/16 |
| | 0.01 | DIT | 40/05/40 |
| Longest Run | 93t | vs. PIT | 10/27/13 |
| Longest TD Run | 93t | vs. PIT | 10/27/13 |
| Longest Reception | 54 | vs. NYG | 11/27/16 |
| Longest TD Reception | 44t | at KC | 10/02/17 |
| Longest Pass | 73t | at DEN | 09/23/13 |
| Longest Passing TD | 73t | at DEN | 09/23/13 |



FOLLOW BRENT

@brentqvale

(O) @brentqvale

PRO CAREER

• Fourth-year offensive lineman entering his fifth season with the Jets after joining the club as an undrafted free agent (2014) and spending his first season on the practice squad...Appeared in 44 games (12 starts) over the last three seasons, making starts at right tackle, right guard and as an extra offensive lineman.

• Last season (2017), appeared in all 16 games and logged a careerhigh six starts, four at right tackle and two as tackle eligible...Helped block for a rushing offense that amassed 190+ yards on the ground three times as the Jets became one of only five teams to accomplish this feat in 2017.

| | | | CAR | EER STAT | ISTICS |
|--------|--------|----|-----|----------|--------|
| Year | Team | GP | GS | Off PT | ST PT |
| 2015 | Jets | 16 | 1 | 2.79 | 16.21 |
| 2016 | Jets | 12 | 5 | 33.30 | 16.62 |
| 2017 | Jets | 16 | 6 | 38.06 | 24.25 |
| Career | Totals | 44 | 12 | 24.24 | 19.06 |

CAREER TRANSACTIONS

- 04/06/18, NYJ, Re-Signed, RFA
- 12/29/14, NYJ, Signed, Reserve/Future
- 09/01/14, NYJ, Signed, Practice Squad
- 08/30/14, NYJ, Waived
- 05/15/14, NYJ, Signed, Undrafted FA

OFF THE FIELD

• Earned spots on the Nebraska Scholar-Athlete Honor Roll each of his final five semesters...Majored in nutrition, exercise and health science and received his master's degree in educational psychology.

• Earned first-team all-state honors in basketball his final two years of high school, averaging more than 21 points and 12 rebounds as a senior...Captured the state shot put title his sophomore, junior and senior year of high school.

• Brother, Brian, has played basketball professionally overseas since 2011, spending the 2015 and 2016 seasons in Germany.

SEASON-BY-SEASON REVIEW

2017 NEW YORK JETS

(GP|GS|DNP|IA): 16|6|0|0

Saw action in all 16 games for the second time in his career, making a single-season best six starts, four at right tackle and two as a tackle eligible...Helped block for a rushing offense that amassed 190+ yards on the ground three times as the Jets became one of only five teams to accomplish this feat in 2017. **SEASON HIGHLIGHTS: (12/24 vs. LAC)**... Filled in at right tackle for an injured Brandon Shell, blocking for a rushing offense that totaled 197 yards and a touchdown on 30 carries (6.6 avg). **(11/2 vs. BUF)**...Started on an offensive line that blocked for an offense that ran for 194 yards. **(10/1 vs. JAX)**...Started at right tackle, helping block for an offense that rushed for 256 yards, the most since a 277-yard outburst vs. MIA (12/01/14).

2016 NEW YORK JETS

(GP|GS|DNP|IA): 12|5|1|3

Started in five-of-12 games, rotating with Ben Ijalana at right tackle to start the season while also seeing a start at right guard for an injured Brian Winters. **SEASON HIGHLIGHTS: (1/1 vs. BUF)**...Started as an extra tight end in the season finale, helping pave the way for RB Bilal Powell's 122 yards rushing (5.5 yards per carry) in a 20-point win. **(12/11 vs. SF)**...Started at right tackle for an injured Breno Giacomini in contest which Powell rushed for 145 yards and two touchdowns... Left the game due to a hamstring injury. **(9/15 at BUF)**...Made second career start and first on the offensive line...Rotated with Ijalana as part of an offensive line that assisted RB Matt Forté who rushed for three touchdowns. **(9/11 vs. CIN)**...Rotated with Ijalana at right tackle to block for a rushing offense that produced 152 yards and allowed only one sack to a defense that ranked 10th in sacks in 2015.

2015 NEW YORK JETS

(GP|GS|DNP|IA): 16|1|0|0

Saw his first NFL action, appearing in all 16 games, including the first start of his career as an extra offensive lineman. **SEASON HIGHLIGHTS:** (11/8 vs. JAX)...Made his first career start as an extra offensive lineman, contributing to an offense that produced four touchdowns in the win. (9/13 vs. CLV)...Made his NFL debut after spending the previous season on the Jets practice squad.

2014 NEW YORK JETS

Spent 17 weeks as a member of the practice squad after signing with the team as an undrafted free agent.

BEFORE THE NFL

• Played on the Nebraska offensive line for four seasons, including two at tackle...Played in all 13 games his senior season (including five starts at left tackle), helping RB Ameer Abdullah rush for 1,590 yards, the most for a Cornhusker since 1997...During his final two years in the program, he was one of three tackles in the regular rotation.



HOMETOWN:Columbia, SC » HIGH SCHOOL: Spring Valley (SC) » COLLEGE: The Citadel

PRO CAREER

• Eighth-year wide receiver who has appeared in 119 games (40 starts) after entering the NFL as a third-round selection by ARZ in the 2010 NFL Draft...While playing for ARZ, WAS, DET and ATL, posted career marks of 244 catches for 2,911 yards (11.9 avg) and 14 touchdowns...A valuable special teams returner throughout his career, returning 115 punts for 930 yards and two touchdowns with 124 kickoffs for 2,907 yards and one touchdown while on special teams.

• Over his career, has caught seven passes of 40+ yards, eight kickoffs of 40+ yards and nine punts of 20+ yards....One of three active players to record 2,500+ scrimmage yards and 3,500+ return yards (Ted Ginn, Jr. and Darren Sproles).

• Last season (2017) played in all 16 games, returning 27 punts for 201 yards notching career highs with 38 kicks and 860 yards in one season...Added one catch for 12 yards.

| | | | | CA | REE | R ST/ | ATIS | FICS |
|-------|-----------|-----|----|-----|-------|-------|------|-------------|
| Year | Team | GP | GS | Rec | Yds | Avg | Lg | TD |
| 2010 | ARZ | 15 | 2 | 24 | 307 | 12.8 | 74t | 2 |
| 2011 | ARZ | 16 | 16 | 51 | 586 | 11.5 | 45 | 2 |
| 2012 | ARZ | 15 | 15 | 64 | 759 | 11.9 | 46t | 5 |
| 2013 | ARZ | 16 | 2 | 43 | 471 | 11.0 | 34t | 2 |
| 2014 | WAS | 16 | 4 | 36 | 453 | 12.6 | 61 | 2 |
| 2015 | WAS | 9 | 0 | 11 | 135 | 12.3 | 38 | 0 |
| 2016 | DET | 16 | 1 | 14 | 188 | 13.4 | 44 | 1 |
| 2017 | ATL | 16 | 0 | 1 | 12 | 12.0 | 12 | 0 |
| Caree | er Totals | 119 | 40 | 244 | 2,911 | 11.9 | 74t | 14 |

FOLLOW ANDRE

@AndreRoberts

O @DreRob

CAREER TRANSACTIONS

- 03/23/18, NYJ, Signed, UFA (ATL)
- 03/14/17, ATL, Signed, UFA (DET)
- 06/13/16, DET, Signed, FA
- 05/17/16, WAS, Released
- 12/21/15, WAS, IR
- 03/13/14, WAS, Signed, UFA (ARZ)
- 04/20/10, ARZ, D3 (88)

SEASON-BY-SEASON **REVIEW**

2017 ATL

(GP|GS|DNP|IA): 16|0|0|0

Played in all 16 games, returning 27 punts for 201 yards and posting a career high with 38 kickoff returns and 860 yards...Added one catch for 12 yards. **POSTSEASON HIGHLIGHTS: (WILD CARD: 1/6 at LAR)**... Registered four returns for a total of 36 yards in his second career playoff game. **SEASON HIGHLIGHTS: (11/20 at SEA)**...Logged five kick returns for 107 yards including the opening kickoff for 50 yards. **(10/1 vs. BUF)**...Returned a kickoff for 61 yards in the fourth quarter, his longest return of the season.

2016 DET

(GP|GS|DNP|IA): 16|1|0|0

Played in 16 games (one start) making 14 catches for 188 yards and a touchdown...Also had a total of 53 returns (20 punts & 33 kicks),

CAREER RETURN STATISTICS

| | | | Punt Re | turns | | | Kickoff Returns | | | | | | |
|-------|----------|-----|---------|-------|-----|------|-----------------|----|-----|-------|------|-----|----|
| Year | Team | GP | PR | FC | Yds | Avg | Lg | TD | KR | Yds | Avg | Lg | TD |
| 2010 | ARZ | 15 | 35 | 8 | 263 | 7.5 | 25 | 0 | 14 | 326 | 23.3 | 47 | 0 |
| 2011 | ARZ | 16 | 2 | 0 | -3 | -1.5 | -1 | 0 | 2 | 33 | 16.5 | 21 | 0 |
| 2012 | ARZ | 15 | 3 | 0 | 15 | 5.0 | 10 | 0 | 0 | 0 | 0.0 | 0 | 0 |
| 2013 | ARZ | 16 | 0 | 0 | 0 | 0.0 | 0 | 0 | 0 | 0 | 0.0 | 0 | 0 |
| 2014 | WAS | 16 | 28 | 25 | 208 | 7.4 | 37 | 0 | 30 | 710 | 23.7 | 45 | 0 |
| 2015 | WAS | 9 | 0 | 0 | 0 | 0.0 | 0 | 0 | 7 | 231 | 33.0 | 99t | 1 |
| 2016 | DET | 16 | 20 | 16 | 246 | 12.3 | 85t | 2 | 33 | 747 | 22.6 | 42 | 0 |
| 2017 | ATL | 16 | 27 | 21 | 201 | 7.4 | 27 | 0 | 38 | 860 | 22.6 | 61 | 0 |
| Caree | r Totals | 119 | 115 | 70 | 930 | 8.1 | 37 | 2 | 124 | 2,907 | 23.4 | 61 | 1 |

ANDRE ROBERTS



2010 | ARZ

(GP|GS|DNP|IA): 15|2|0|1

993 yards (246 from punts & 747 from kicks) and career-high two touchdowns on the season. POSTSEASON HIGHLIGHTS: (WILD CARD: 1/10 at SEA)...Made his postseason debut with four returns for a total of 76 yards. SEASON HIGHLIGHTS: (12/4 at NO)...Collected a season-high four catches for 35 yards. (11/20 vs. JAX)...During the second quarter he returned a punt for a 55-yard touchdown, while also catching one ball for 44 yards. (10/30 at HST)...Responsible for five kick returns for a season-high 134 yards (26.8 avg)...His 134 yards rank as the second-highest single-game total of his career. (10/2 at CHI)... Combined for five returns, three kickoff returns for 71 yards and two punt returns for 100 yards, including a career-long 85 yard punt return for a touchdown.

2015 | WAS

(GP|GS|DNP|IA): 9|0|0|0

Played in nine games, catching 11 passes for 135 yards and totaled 231 yards on seven kick returns. **SEASON HIGHLIGHTS: (11/22 at CAR)**...Tallied four kick returns for a career-high 177 yards, including a touchdown on a 99-yard return, the longest of his career.

2014 | WAS

(GP|GS|DNP|IA): 16|4|0|0

Appeared in 16 games (four starts) catching 36 passes for 453 yards with two touchdowns, also added 208 yards on 28 punt returns and 710 yards on 30 kickoff returns. **SEASON HIGHLIGHTS: (12/14 at NYG)**... Caught two passes for a season-high 81 yards, including a 61-yard reception, the second longest of his career.

2013 | ARZ

(GP|GS|DNP|IA): 16|2|0|0

Played in all 16 games (two starts) and finished third on the team with 43 receptions for 471 yards and two touchdowns. **SEASON HIGHLIGHTS: (12/29 vs. SF)**...Produced three catches for 74 yards, including a 34-yard touchdown catch. **(11/10 vs. HST)**...Led the team with five catches for 72 yards and caught a touchdown on a 19-yard catch. **(9/8 at SL)**... Registered a team-high 97 yards on eight receptions.

2012 | ARZ

(GP|GS|DNP|IA): 15|15|0|1

Started 15 games recording a single-season best 64 receptions and 759 receiving yards...Caught a team-leading five touchdown passes... Added 29 yards on four carries and returned three punts for 15 yards.

SEASON HIGHLIGHTS: (11/25 vs SL)...Achieved a career-high nine catches for 92 yards. (10/21 at MIN)...Led the team with seven catches for 103 yards and a touchdown. (9/30 vs. MIA)...Posted a team-leading 118 yards and two touchdowns on six catches. (9/16 at NE)...For the second time in his career scored a touchdown in back-to-back games. (9/9 vs. SEA)...Led the team with five catches for 54 yards and caught the game-winning TD in the fourth quarter.

2011 | ARZ

(GP|GS|DNP|IA): 16|16|0|0

Started all 16 games, posting 51 catches for 586 yards and two touchdowns...Added 27 rushing yards on three carries and 33 yards on two kickoff returns. **SEASON HIGHLIGHTS:** (12/24 at CIN)...Tied for the team lead with six receptions for 75 yards. (12/18 vs. CLV)... Recorded his first back-to-back game with a touchdown, while having six receptions for 60 yards. (12/11 vs. SF)...Had two catches for eight yards, including a three-yard touchdown in the fourth quarter that proved to be the game-winning score. (12/4 vs. DAL)...Accumulated a team high in catches (six) and yards (111). (11/20 at SF)...Had first career rushing attempt for 12 yards...Recorded a team-high 51 yards on three receptions, including a season-long 45-yard catch in the third quarter.

Played in 15 games (two starts) and finished fourth on the team with 24 receptions for 307 yards and two touchdowns. **SEASON HIGHLIGHTS:**

(12/25 vs. DAL)...Totaled 244 all-purpose yards, which included his first career 100-yard game (110) on five receptions. (10/24 at SEA)... Made first career start and recorded 40 yards on two receptions. (10/10 vs. NO)...Registered first two receptions of his career.

BEFORE THE NFL

• Appeared in 45 games (35 starts) while establishing school records for career receptions (285), receiving yards (3,743), receiving touchdowns (37), 100-yard receiving games (17), punt return yards (1,160), punt return average (13.9) and all-purpose yards (5,215)... Holds school single-season records for receptions (95), receiving yards (1,334), touchdown receptions (14),punt return yards (461) and punt return average (19.2).

• Started all 11 games as a senior and was an All-Southern Conference first-team choice as a receiver, adding second-team honors as a return specialist. Served as team captain for the secondstraight year. Led team with 77 receptions for 792 yards (10.3 avg.) and eight touchdowns, rushed 12 times for 77 yards and added 217 yards on 14 punt returns (15.5 avg., led the Southern Conference).

• Attended Spring Valley (SC) H.S. where he earned all-region and all-area honors as a senior and led the Vikings to the regional championship and state semi-finals... Earned MVP honors for his performance in the 2005 North-South All-Star game.

OFF THE FIELD

• Both parents served in the U.S. Army...His father finished as a command sergeant major and his mom was a first sergeant...Roberts didn't enter the military like his parents and instead he went to Citadel College, which is one of only six military colleges in the U.S...Due to his strong military background he was one of the finalist for the NFL Salute to Service Award.

• While running track in high school, he led his team to the state championship in 2003 and a second-place finish as a senior, that season he captured All-State recognition.

| | | | 1 | 00-1 | /ARI |) GA | MES |
|----------|-------------|-----|-----|------|------|------|-----|
| Date | Game | W/L | Rec | Yds | Avg | Lg | TD |
| 09/30/12 | ARZ vs. MIA | W | 6 | 118 | 19.7 | 46t | 2 |
| 12/04/11 | ARZ vs. DAL | W | 6 | 111 | 18.5 | 40 | 0 |
| 12/25/10 | ARZ vs. DAL | W | 5 | 110 | 22.0 | 74t | 1 |
| 10/21/12 | ARZ at MIN | L | 7 | 103 | 14.7 | 21 | 1 |

ANDRE ROBERTS

3

| | | | 20 | 17 AT | | TA F | ALC | ONS |
|--------|--------|----|----|-------|-----|------|-----|-----|
| Date | Орр | GP | GS | Rec | Yds | Avg | Lg | TD |
| 9/10 | at CHI | 1 | 0 | - | - | - | - | - |
| 9/17 | GB | 1 | 0 | - | - | - | - | - |
| 9/24 | at DET | 1 | 0 | 1 | 12 | 12.0 | 12 | 0 |
| 10/1 | BUF | 1 | 0 | - | - | - | - | - |
| 10/15 | MIA | 1 | 0 | - | - | - | - | - |
| 10/22 | at NE | 1 | 0 | - | - | - | - | - |
| 10/29 | at NYJ | 1 | 0 | - | - | - | - | - |
| 11/5 | at CAR | 1 | 0 | - | - | - | - | - |
| 11/12 | DAL | 1 | 0 | - | - | - | - | - |
| 11/20 | at SEA | 1 | 0 | - | - | - | - | - |
| 11/26 | ТВ | 1 | 0 | - | - | - | - | - |
| 12/3 | MIN | 1 | 0 | - | - | - | - | - |
| 12/7 | NO | 1 | 0 | - | - | - | - | - |
| 12/18 | at TB | 1 | 0 | - | - | - | - | - |
| | at NO | 1 | 0 | - | - | - | - | - |
| 12/31 | CAR | 1 | 0 | - | - | - | - | - |
| 2017 | Totals | 16 | 0 | 1 | 12 | 12.0 | 12 | 0 |
| Post | season | | | | | | | |
| Date | Орр | GP | GS | Rec | Yds | Avg | Lg | TD |
| 1/6 | at LAR | 1 | 0 | - | - | - | - | - |
| 1/13 | at PHI | 1 | 0 | - | - | - | - | - |
| Totals | 5 | 2 | 0 | 0 | 0 | 0.0 | 0 | 0 |
| | | | | | | | | |

| | | | | 201 | 6 DE | IRU | | UNS |
|--------|--------|----|----|-----|------|------|----|-----|
| Date | Орр | GP | GS | Rec | Yds | Avg | Lg | TD |
| 9/11 | at IND | 1 | 0 | 1 | 8 | 8.0 | 8 | 0 |
| 9/18 | TEN | 1 | 0 | - | - | - | - | - |
| 9/25 | at GB | 1 | 0 | - | - | - | - | - |
| 10/2 | at CHI | 1 | 0 | 1 | 8 | 8 | 8 | 0 |
| 10/9 | PHI | 1 | 0 | - | - | - | - | - |
| 10/16 | LAR | 1 | 0 | 2 | 13 | 6.5 | 11 | 1 |
| 10/23 | WAS | 1 | 0 | 1 | 20 | 20 | 20 | 0 |
| 10/30 | at HST | 1 | 0 | - | - | - | - | - |
| 11/6 | at MIN | 1 | 0 | 1 | 27 | 27.0 | 27 | 0 |
| 11/20 | JAX | 1 | 0 | 1 | 44 | 44 | 44 | 0 |
| 11/24 | MIN | 1 | 0 | 2 | 19 | 9.5 | 14 | 0 |
| 12/4 | at NO | 1 | 1 | 4 | 35 | 8.8 | 16 | 0 |
| 12/11 | CHI | 1 | 0 | - | - | - | - | - |
| 12/18 | at NYG | 1 | 0 | - | - | - | - | - |
| 12/26 | at DAL | 1 | 0 | 1 | 14 | 14.0 | 14 | 0 |
| 1/1 | GB | 1 | 0 | - | - | - | - | - |
| 2016 | Totals | 16 | 1 | 14 | 188 | 13.4 | 44 | 1 |
| Post | season | | | | | | | |
| Date | Орр | GP | GS | Rec | Yds | Avg | Lg | TD |
| 1/7 | at SEA | 1 | 0 | - | - | - | - | - |
| Totals | 5 | 1 | 0 | 0 | 0 | 0.0 | 0 | 0 |

2014 DETDOIT LIONS

| | | 201 | 5 WA | SHI | NGTO |)N RE | DSK | INS |
|-------|--------|-----|--------|--------|--------|-------|---------|-----|
| Date | Орр | GP | GS | Rec | Yds | Avg | Lg | TD |
| 9/13 | MIA | 1 | 0 | 3 | 36 | 12.0 | 18 | 0 |
| 9/20 | SL | 1 | 0 | 1 | 0 | 0.0 | 0 | 0 |
| 9/24 | at NYG | 1 | 0 | 1 | 18 | 18 | 18 | 0 |
| 10/4 | PHI | INA | ACTIVE | | | | | |
| 10/11 | at ATL | 1 | 0 | - | - | - | - | - |
| 10/18 | at NYJ | 1 | 0 | 1 | 6 | 6.0 | 6 | 0 |
| 10/25 | ТВ | 1 | 0 | 3 | 49 | 16.3 | 38 | 0 |
| 11/8 | at NE | 1 | 0 | 2 | 26 | 13.0 | 18 | 0 |
| 11/15 | NO | INA | ACTIVE | | | | | |
| 11/22 | at CAR | 1 | 0 | - | 0 | - | - | 0 |
| 11/29 | NYG | 1 | 0 | - | 0 | - | - | 0 |
| 12/7 | DAL | INA | ACTIVE | | | | | |
| | at CHI | | ACTIVE | | | | | |
| 12/20 | BUF | | ACTIVE | | | | | |
| 12/26 | at PHI | PL | ACED O | N INJU | RED RE | SERVE | [12/21] | |
| 2015 | Totals | 9 | 0 | 11 | 135 | 12.3 | 38 | 0 |

2014 WASHINGTON REDSKINS

| Date | Орр | GP | GS | Rec | Yds | Avg | Lg | TD |
|-------|--------|----|----|-----|-----|------|-----|----|
| 9/7 | at HST | 1 | 0 | 1 | 22 | 22.0 | 22 | 0 |
| 9/14 | JAX | 1 | 0 | 4 | 57 | 14.3 | 31 | 0 |
| 9/21 | at PHI | 1 | 0 | 4 | 38 | 9.5 | 13 | 0 |
| 9/25 | NYG | 1 | 1 | 1 | 18 | 18.0 | 18t | 1 |
| 10/6 | SEA | 1 | 0 | 5 | 29 | 5.8 | 7 | 1 |
| 10/12 | at ARZ | 1 | 1 | 5 | 55 | 11.0 | 22 | 0 |
| 10/19 | TEN | 1 | 0 | 2 | 18 | 9.0 | 10 | 0 |
| 10/27 | at DAL | 1 | 0 | 1 | 11 | 11.0 | 11 | 0 |
| 11/2 | at MIN | 1 | 0 | 2 | 18 | 9.0 | 9 | 0 |
| 11/16 | ТВ | 1 | 0 | 2 | 21 | 10.5 | 13 | 0 |
| 11/23 | at SF | 1 | 1 | 1 | 7 | 7.0 | 7 | 0 |
| 11/30 | at IND | 1 | 0 | 2 | 46 | 23.0 | 24 | 0 |
| 12/7 | SL | 1 | 1 | 2 | 11 | 5.5 | 6 | 0 |
| 12/14 | at NYG | 1 | 0 | 2 | 81 | 40.5 | 61 | 0 |
| 12/20 | PHI | 1 | 0 | 1 | 14 | 14.0 | 14 | 0 |
| 12/28 | DAL | 1 | 0 | 1 | 7 | 7.0 | 7 | 0 |
| 2014 | Totals | 16 | 4 | 36 | 453 | 12.6 | 61 | 2 |

ANDRE ROBERTS

| | | 2 | 2013 | ARIZ | ZONA | | RDIN | ALS |
|-------|--------|----|------|------|------|------|------|-----|
| Date | Орр | GP | GS | Rec | Yds | Avg | Lg | TD |
| 9/8 | at SL | 1 | 0 | 8 | 97 | 12.1 | 19 | 0 |
| 9/15 | DET | 1 | 0 | 3 | 36 | 12.0 | 19 | 0 |
| 9/22 | at NO | 1 | 0 | 1 | 6 | 6.0 | 6 | 0 |
| 9/29 | at TB | 1 | 1 | 1 | 6 | 6 | 6 | 0 |
| 10/6 | CAR | 1 | 0 | - | - | - | - | - |
| 10/13 | at SF | 1 | 0 | 1 | 5 | 5.0 | 5 | 0 |
| 10/17 | SEA | 1 | 1 | 5 | 33 | 6.6 | 11 | 0 |
| 10/27 | ATL | 1 | 0 | 1 | 8 | 8 | 8 | 0 |
| 11/10 | HST | 1 | 0 | 5 | 72 | 14.4 | 19t | 1 |
| 11/17 | at JAX | 1 | 0 | 3 | 14 | 4.7 | 8 | 0 |
| 11/24 | IND | 1 | 0 | 3 | 43 | 14.3 | 32 | 0 |
| 12/1 | at PHI | 1 | 0 | 4 | 29 | 7.3 | 17 | 0 |
| 12/8 | SL | 1 | 0 | 1 | 8 | 8 | 8 | 0 |
| 12/15 | at TEN | 1 | 0 | 2 | 15 | 7.5 | 12 | 0 |
| 12/22 | at SEA | 1 | 0 | 2 | 25 | 12.5 | 17 | 0 |
| 12/29 | SF | 1 | 0 | 3 | 74 | 24.7 | 34t | 1 |
| 2013 | Totals | 16 | 2 | 43 | 471 | 11.0 | 34t | 2 |

2012 ARIZONA CARDINALS

| Date | Орр | G | P GS | Rec | Yds | Avg | Lg | TD |
|-------|--------|----|--------|-----|-----|------|-------------|----|
| 9/9 | SEA | 1 | 1 | 5 | 54 | 10.8 | 19 | 1 |
| 9/16 | at NE | 1 | 1 | 1 | 2 | 2.0 | 2t | 1 |
| 9/23 | PHI | 1 | 1 | 3 | 55 | 18.3 | 29 | 0 |
| 9/30 | MIA | 1 | 1 | 6 | 118 | 19.7 | 46t | 2 |
| 10/4 | at SL | 1 | 1 | 5 | 39 | 7.8 | 11 | 0 |
| 10/14 | BUF | 1 | 1 | 2 | 18 | 9.0 | 16 | 0 |
| 10/21 | at MIN | 1 | 1 | 7 | 103 | 14.7 | 21 | 1 |
| 10/29 | SF | 1 | 1 | 7 | 65 | 9.3 | 20 | 0 |
| 11/4 | at GB | 1 | 1 | 4 | 86 | 21.5 | 40 | 0 |
| 11/18 | at ATL | 1 | 1 | 1 | 7 | 7.0 | 7 | 0 |
| 11/25 | SL | 1 | 1 | 9 | 92 | 10.2 | 21 | 0 |
| 12/2 | at NYJ | IN | ACTIVE | Ξ | | | | |
| 12/9 | at SEA | 1 | 1 | 3 | 36 | 12 | 24 | 0 |
| 12/16 | DET | 1 | 1 | 3 | 22 | 7.3 | 14 | 0 |
| 12/23 | CHI | 1 | 1 | 5 | 44 | 8.8 | 15 | 0 |
| 12/30 | at SF | 1 | 1 | 3 | 18 | 6.0 | 12 | 0 |
| 2012 | Totals | 15 | 5 15 | 64 | 759 | 11.9 | 46 t | 5 |

2011 ARIZONA CARDINALS

| Date | Орр | GP | GS | Rec | Yds | Avg | Lg | TD |
|-------|--------|----|----|-----|-----|------|----|----|
| 9/11 | CAR | 1 | 1 | 2 | 21 | 10.5 | 17 | 0 |
| 9/18 | at WAS | 1 | 1 | 3 | 30 | 10.0 | 16 | 0 |
| 9/25 | at SEA | 1 | 1 | 4 | 38 | 9.5 | 16 | 0 |
| 10/2 | NYG | 1 | 1 | - | - | - | - | - |
| 10/9 | at MIN | 1 | 1 | 3 | 36 | 12 | 13 | 0 |
| 10/23 | PIT | 1 | 1 | 1 | 8 | 8.0 | 8 | 0 |
| 10/30 | at BLT | 1 | 1 | - | - | - | - | - |
| 11/6 | SL | 1 | 1 | 5 | 55 | 11 | 20 | 0 |
| 11/13 | at PHI | 1 | 1 | 4 | 55 | 13.8 | 20 | 0 |
| 11/20 | at SF | 1 | 1 | 3 | 51 | 17 | 45 | 0 |
| 11/27 | at SL | 1 | 1 | 2 | 14 | 7.0 | 9 | 0 |
| 12/4 | DAL | 1 | 1 | 6 | 111 | 18.5 | 40 | 0 |
| 12/11 | SF | 1 | 1 | 2 | 8 | 4 | 5 | 1 |
| 12/18 | CLV | 1 | 1 | 6 | 60 | 10.0 | 21 | 1 |
| 12/24 | at CIN | 1 | 1 | 6 | 75 | 12.5 | 22 | 0 |
| 1/1 | SEA | 1 | 1 | 4 | 24 | 6.0 | 8 | 0 |
| 2011 | Totals | 16 | 16 | 51 | 586 | 11.5 | 45 | 2 |

2010 ARIZONA CARDINALS

| Date | Орр | GP | GS | Rec | Yds | Avg | Lg | TD |
|-------|--------|-----|-------|-----|-----|------|-----|----|
| 9/12 | at SL | INA | CTIVE | | | | | |
| 9/19 | at ATL | 1 | 0 | - | - | - | - | - |
| 9/26 | OAK | 1 | 0 | - | - | - | - | - |
| 10/3 | at SD | 1 | 0 | - | - | - | - | - |
| 10/10 | NO | 1 | 0 | 2 | 27 | 13.5 | 14 | 0 |
| 10/24 | at SEA | 1 | 1 | 2 | 40 | 20.0 | 25 | 0 |
| 10/31 | ТВ | 1 | 0 | - | - | - | - | - |
| 11/7 | at MIN | 1 | 0 | 2 | 29 | 14.5 | 30t | 1 |
| 11/14 | SEA | 1 | 0 | - | - | - | - | - |
| 11/21 | at KC | 1 | 0 | 6 | 52 | 8.7 | 13 | 0 |
| 11/29 | SF | 1 | 0 | 2 | 21 | 10.5 | 12 | 0 |
| 12/5 | SL | 1 | 0 | - | - | - | - | - |
| 12/12 | DEN | 1 | 0 | 1 | 5 | 5 | 5 | 0 |
| 12/19 | at CAR | 1 | 0 | - | - | - | - | - |
| 12/25 | DAL | 1 | 0 | 5 | 110 | 22 | 74t | 1 |
| 1/2 | at SF | 1 | 1 | 4 | 23 | 5.8 | 8 | 0 |
| 2010 | Totals | 15 | 2 | 24 | 307 | 12.8 | 74t | 2 |



NEWYORKJETS.com • @NYJETS • @NYJETSPR >>>> 2018 NEW YORK JETS MEDIA GUIDE



CADEED DECT

3

CAREER TOUCHDOWNS

| Date | Game | Туре | Qtr | Dwn | Yds | Note |
|----------|-------------|------|-----|-----|-----|------------------|
| 10/02/16 | DET at CHI | Ret | 4 | 4 | 85 | Punt Return |
| 11/20/16 | DET vs. JAX | Ret | 2 | 4 | 55 | Punt Return |
| 11/22/15 | WAS at CAR | Ret | 1 | - | 99 | Kickoff Return |
| 09/30/12 | ARZ vs. MIA | Rec | 4 | 1 | 46 | Kevin Kolb |
| 09/30/12 | ARZ vs. MIA | Rec | 4 | 4 | 15 | Kevin Kolb |
| 11/07/10 | ARZ at MIN | Rec | 2 | 1 | 30 | Derek Anderson |
| 12/25/10 | ARZ vs. DAL | Rec | 2 | 2 | 74 | John Skelton |
| 12/11/11 | ARZ vs. SF | Rec | 4 | 1 | 3 | John Skelton |
| 12/18/11 | ARZ vs. CLV | Rec | 2 | 2 | 9 | John Skelton |
| 09/09/12 | ARZ vs. SEA | Rec | 4 | 2 | 6 | Kevin Kolb |
| 09/16/12 | ARZ at NE | Rec | 3 | 3 | 2 | Kevin Kolb |
| 10/21/12 | ARZ at MIN | Rec | 4 | 1 | 6 | John Skelton |
| 11/10/13 | ARZ vs. HST | Rec | 4 | 2 | 19 | Carson Palmer |
| 12/29/13 | ARZ vs. SF | Rec | 4 | 3 | 34 | Carson Palmer |
| 09/25/14 | WAS vs. NYG | Rec | 2 | 1 | 18 | Kirk Cousins |
| 10/06/14 | WAS vs. SEA | Rec | 4 | 2 | 6 | Kirk Cousins |
| 10/16/16 | DET vs. LAR | Rec | 2 | 4 | 2 | Matthew Stafford |

| | | CAREE | K BESIS |
|------------------------|------|------------------|----------|
| Category | No. | Орр | Date |
| Receptions | 9 | vs. SL | 11/25/12 |
| Receiving Yards | 118 | vs. MIA | 09/30/12 |
| Receiving TDs | 2 | vs. MIA | 09/30/12 |
| Carries | 1 | 9X, last vs. NYG | 09/25/14 |
| Rush Yards | 19 | vs. JAX | 09/14/14 |
| | - () | | |
| Longest Reception | 74t | vs. DAL | 12/25/10 |
| Longest TD Reception | 74t | vs. DAL | 12/25/10 |
| Longest Run | 19 | vs. JAX | 09/14/14 |
| Kickoff Returns | 5 | 7X, last vs. TB | 11/26/17 |
| Kickoff Return Yards | 177 | at CAR | 11/22/15 |
| Longest Kickoff Return | 99t | at CAR | 11/22/15 |
| 5 | | | |
| Punt Returns | 7 | vs. JAX | 09/14/14 |
| Punt Return Yards | 100 | at CHI | 10/02/16 |
| Longest Punt Return | 85t | at CHI | 10/02/16 |





HOMETOWN: Lakeland, FL >>> HIGH SCHOOL: Lakeland (FL) >>> COLLEGE: Marshall

PRO CAREER

• Fourth-year cornerback who has spent two seasons with the Jets after being claimed off waivers from NE (2016)...Has appeared in 27 contests over two seasons (six starts), totaling 56 tackles, one interception and 17 passes defensed, the second-most on the team over that span.

• This season (2017), appeared in 15 contests, starting four, and posted 36 tackles and his first career interception...Tied for third on the team with nine passes defensed.

SEASON-BY-SEASON REVIEW

2017 NEW YORK JETS

(GP|GS|DNP|IA): 15|4|0|1

Appeared in 15 contests, starting four, and posted 36 tackles and his first career interception...Tied for third on the team with nine passes defensed. **SEASON HIGHLIGHTS: (11/12 at TB)**...Recorded two passes defensed, one interception and led the team with a career-high eight tackles. **(10/1 vs. JAX)**...Contributed to a Jets secondary that held JAX receivers to seven receptions for 70 yards on the day. **(9/24 vs. MIA)**... Started in the victory, tallying a then career-best seven tackles and a pass defensed while contributing to a secondary that, prior to MIA's final drive, limited the wide receivers to just 13 catches on 25 targets and held QB Jay Cutler to a 46.8 passer rating with one interception.

2016 NEW YORK JETS

(GP|GS|DNP|IA): 12|2|0|4

Made his NFL debut in Week Five and played in 12 games (two starts)... Registered 20 tackles and co-led the team in passes defensed (eight). **SEASON HIGHLIGHTS: (1/1 vs. BUF)**...Posted two tackles and matched season-high with two passes defensed in 20-point victory. **(11/27 vs. NE)**...Made his second start, recording a career-high five tackles and added one pass defensed. **(10/30 at CLV)**...Matched season-high two passes defensed in 31-28 victory. **(10/9 at PIT)**...Started in his NFL debut, registering two tackles and two passes defensed.

2015 NE

Spent his rookie season on injured reserve after suffering a wrist injury in the preseason opener.

@Swaggtasstic27

| | | CAREE | R BESTS |
|-----------------|-----|----------------|----------|
| Category | No. | Орр | Date |
| Tackles | 7 | vs. MIA | 09/24/17 |
| Interceptions | 1 | at TB | 11/12/17 |
| Passes Defensed | 2 | 5X, last at TB | 11/12/17 |

BEFORE THE NFL

FOLLOW DARRYL

• Appeared in 49 games and made 42 starts in his career (second among cornerbacks in Marshall history), totaling 186 tackles (10.5 for loss), a sack, 38 passes defensed, five interceptions, one forced fumble and two blocked kicks.

• Voted team captain as a senior and was named an All-Conference USA first-team selection by the league and coaches in addition to winning the team's annual Tom Stark Award, presented to the player who gives his all on and off the field his senior year.

OFF THE FIELD

• Received his undergraduate degree in sports management.

CAREER TRANSACTIONS

- 009/04/16, NYJ, Claimed off Waivers (NE)
- 09/03/16, NE, Waived
- 09/01/15, NE, IR
- 05/02/15, NE, D7 (247)

| | | | | | | | | | | | | | C | AREE | R ST | ATIS | TICS |
|-------|----------|----|----|----|----|---|-----|-----|-----|-----|----|----|----|------|------|--------|-------|
| Year | Team | GP | GS | TT | S | Α | Sk | Yds | Int | Yds | Lg | TD | PD | FF | FR | Yds | TD |
| 2016 | Jets | 12 | 2 | 20 | 16 | 4 | 0.0 | 0.0 | 0 | 0 | 0 | 0 | 8 | 0 | 0 | 0 | 0 |
| 2017 | Jets | 15 | 4 | 36 | 35 | 1 | 0.0 | 0.0 | 1 | 0 | 0 | 0 | 9 | 0 | 0 | 0 | 0 |
| Caree | r Totals | 27 | 6 | 56 | 51 | 5 | 0.0 | 0.0 | 1 | 0 | 0 | 0 | 17 | 0 | 0 | 0 | 0 |
| | | | | | | | | | | | | | ļ | | ONAL | STATIS | STICS |

Special Teams Tackles: 2 (Career): 2 (2017)

DARRYL ROBERTS



2017 NEW YORK JETS

| Date | Орр | GP | GS | TT | S | Α | Sk | Yds | Int | Yds | Lg | TD | PD | FF | FR | Yds | TD |
|-------|--------|------|-------|----|----|---|-----|-----|-----|-----|----|----|----|----|----|-----|----|
| 9/10 | at BUF | 1 | 0 | - | - | - | - | - | - | - | - | - | - | - | - | - | - |
| 9/17 | at OAK | 1 | 0 | 1 | 1 | 0 | - | - | - | - | - | - | - | - | - | - | - |
| 9/24 | MIA | 1 | 1 | 7 | 7 | 0 | - | - | - | - | - | - | 1 | - | - | - | - |
| 10/1 | JAX | 1 | 0 | 1 | 1 | 0 | - | - | - | - | - | - | 1 | - | - | - | - |
| 10/8 | at CLV | INAC | CTIVE | | | | | | | | | | | | | | |
| 10/15 | NE | 1 | 1 | 2 | 2 | 0 | - | - | - | - | - | - | 1 | - | - | - | - |
| 10/22 | at MIA | 1 | 0 | 4 | 3 | 1 | - | - | - | - | - | - | - | - | - | - | - |
| 10/29 | ATL | 1 | 1 | 3 | 3 | 0 | - | - | - | - | - | - | - | - | - | - | - |
| 11/2 | BUF | 1 | 1 | 6 | 6 | 0 | - | - | - | - | - | - | 2 | - | - | - | - |
| 11/12 | at TB | 1 | 0 | 8 | 8 | 0 | - | - | 1 | 0 | 0 | 0 | 2 | | | | |
| 11/26 | CAR | 1 | 0 | 2 | 2 | 0 | - | - | - | - | - | - | 1 | - | - | - | - |
| 12/3 | KC | 1 | 0 | 2 | 2 | 0 | - | - | - | - | - | - | - | - | - | - | - |
| 12/10 | at DEN | 1 | 0 | - | - | - | - | - | - | - | - | - | 1 | - | - | - | - |
| 12/17 | at NO | 1 | 0 | - | - | - | - | - | - | - | - | - | - | - | - | - | - |
| 12/24 | LAC | 1 | 0 | - | - | - | - | - | - | - | - | - | - | - | - | - | - |
| 12/31 | at NE | 1 | 0 | - | - | - | - | - | - | - | - | - | - | - | - | - | - |
| 2017 | Totals | 15 | 4 | 36 | 35 | 1 | 0.0 | 0.0 | 1 | 0 | 0 | 0 | 9 | 0 | 0 | 0 | 0 |

| | | | | | | | | | | | | | 201 | 16 NE | W YC |)RK J | ETS |
|-------|--------|-----|-------|----|----|---|-----|-----|-----|-----|----|----|-----|-------|------|-------|-----|
| Date | Орр | GP | GS | TT | S | A | Sk | Yds | Int | Yds | Lg | TD | PD | FF | FR | Yds | TD |
| 9/11 | CIN | INA | CTIVE | | | | | | | | | | | | | | |
| 9/15 | at BUF | INA | CTIVE | | | | | | | | | | | | | | |
| 9/25 | at KC | INA | CTIVE | | | | | | | | | | | | | | |
| 10/2 | SEA | INA | CTIVE | | | | | | | | | | | | | | |
| 10/9 | at PIT | 1 | 1 | 2 | 2 | 0 | - | - | - | - | - | - | 2 | - | - | - | - |
| 10/17 | at ARZ | 1 | 0 | 1 | 1 | 0 | - | - | - | - | - | - | - | - | - | - | - |
| 10/23 | BLT | 1 | 0 | - | - | - | - | - | - | - | - | - | - | - | - | - | - |
| 10/30 | at CLV | 1 | 0 | 3 | 2 | 1 | - | - | - | - | - | - | 2 | - | - | - | - |
| 11/6 | at MIA | 1 | 0 | 4 | 4 | 0 | - | - | - | - | - | - | - | - | - | - | - |
| 11/13 | LA | 1 | 0 | 2 | 1 | 1 | - | - | - | - | - | - | 1 | - | - | - | - |
| 11/27 | NE | 1 | 1 | 5 | 3 | 2 | - | - | - | - | - | - | 1 | - | - | - | - |
| 12/5 | IND | 1 | 0 | 1 | 1 | 0 | - | - | - | - | - | - | - | - | - | - | - |
| 12/11 | at SF | 1 | 0 | - | - | - | - | - | - | - | - | - | - | - | - | - | - |
| 12/17 | MIA | 1 | 0 | - | - | - | - | - | - | - | - | - | - | - | - | - | - |
| 12/24 | at NE | 1 | 0 | - | - | - | - | - | - | - | - | - | - | - | - | - | - |
| 1/1 | BUF | 1 | 0 | 2 | 2 | 0 | - | - | - | - | - | - | 2 | - | - | - | - |
| 2016 | Totals | 12 | 2 | 20 | 16 | 4 | 0.0 | 0.0 | 0 | 0 | 0 | 0 | 8 | 0 | 0 | 0 | 0 |
| | | | | | | | | | | | | | | | | | |

| | | | | | | | EPTIONS |
|----------|-----------|-----|-----|----------|------------------|-----------------|---------|
| Date | Орр | Qtr | Dwn | Last LOS | Quarterback | Target | Yds |
| 11/12/17 | NYJ at TB | 2 | 1 | NYJ 32 | Ryan Fitzpatrick | WR Chris Godwin | 0 |



• Third-year cornerback who originally entered the NFL as a fourthround selection (2016) with SF before joining the Jets via a tradedeadline deal (2017)...Has appeared in 28 regular season games (14 starts), logging 61 tackles, two interceptions, 15 passes defensed, one forced fumble and one fumble recovery.

• Last season (2017), appeared in 14 games (eight starts) with SF and the Jets (six games), posting 27 tackles, one interception, seven passes defensed, and a forced fumble and fumble recovery.

| | | CAREEI | R BESTS |
|-----------------------|-----|-----------------|----------|
| Category | No. | Орр | Date |
| Tackles | 6 | 2x, last at ARZ | 10/01/17 |
| Interceptions | 1 | 2x, last at WAS | 10/15/17 |
| Interception Yards | 0 | 2x, last at WAS | 10/15/17 |
| Passes Defensed | 4 | at ARZ | 10/01/17 |
| Forced Fumbles | 1 | vs. CAR | 10/10/17 |
| Fumble Recoveries | 1 | vs. CAR | 10/10/17 |
| Longest Fumble Return | 2 | vs. CAR | 10/10/17 |

CAREER TRANSACTIONS

- 09/01/18, NYJ, Reserve/Suspended
- 10/31/17, NYJ, Trade, SF, 2018 D5
- 05/06/16, SF, D4 (113)

OFF THE FIELD

• Partnered with the non-profit organization in his hometown, Social Engineers 4 Change (SE4C) in December 2015 to host the second annual 'Ballin 4 A Cure' Tournament.

FOLLOW RASHARD

(GP|GS|DNP|IA): 14|8|0|2

@SHAD_JUSTDOIT2

O @mantis.954

SEASON-BY-SEASON REVIEW

2017 SF NEW YORK JETS

Recorded 27 tackles, one interception, seven passes defensed, one forced fumble and one fumble recovery on the season...Traded from SF to the Jets at the trade deadline, appearing in six of the final games for the team. **SEASON HIGHLIGHTS: (12/3 Jets vs. KC)**...Earned his first start with the Jets. **(11/2 Jets vs. BUF)**...Made his Jets debut, appearing on special teams. **(10/15 SF at WAS)**...Registered his first interception of the season when he picked off QB Kirk Cousins. **(10/1 SF at ARZ)**...Tallied career-highs in tackles (six) and passes defensed (four). **(9/10 SF vs. CAR)**...Registered the first forced fumble and fumble recovery of his career after jarring the ball loose from RB Christian McCaffrey.

2016 SF

(GP|GS|DNP|IA): 14|6|0|2

Saw action in 14 games (six starts), missing Weeks Nine (vs. NO) and 10 (at ARZ) due to a knee injury...Recorded 34 tackles, one interception and eight passes defensed. **SEASON HIGHLIGHTS: (12/24 at LAR)**... Recorded his first career interception when he picked off Jared Goff with :21 seconds remaining in the 4th quarter to secure the victory. **(10/2 vs. DAL)**...Recorded five tackles in his first career start and registered a game-high three passes defensed. **(9/12 vs. LAR)**...Made his NFL debut, recording one tackle.

BEFORE THE NFL

• Appeared in 20 games (eight starts) with LSU and tallied 33 tackles, one interception and four passes defensed...In final season with the Tigers, played in eight games (six starts) and recorded 17 tackles and one pass defensed.

• Listed as a three-star prospect by Scout.com and ESPN.com after a senior season at Ely (FL) HS that saw him total 40 tackles and three interceptions...Participated in the 2012 Offense-Defense Bowl.

| | | | | | | | | | | | | | C | AREE | R ST | ATIS | FICS |
|-------|-----------|----|----|----|----|----|-----|-----|-----|-----|----|----|----|-------|------|-------|-------------|
| Year | Team | GP | GS | TT | S | Α | Sk | Yds | Int | Yds | Lg | TD | PD | FF | FR | Yds | TD |
| 2016 | SF | 14 | 6 | 34 | 26 | 8 | 0 | 0 | 1 | 0 | 0 | 0 | 8 | 0 | 0 | 0 | 0 |
| 2017 | SF Jets | 14 | 8 | 27 | 20 | 7 | 0 | 0 | 1 | 0 | 0 | 0 | 7 | 1 | 1 | 2 | 0 |
| Caree | er Totals | 28 | 14 | 61 | 46 | 15 | 0.0 | 0.0 | 2 | 0 | 0 | 0 | 15 | 1 | 1 | 2 | 0 |
| | | | | | | | | | | | | | | ודוחח | ONAL | STATI | STICE |

Special Teams Tackles: 1 (career): 1 (2017)

. . . NEWYORKJETS.com • @NYJETS • @NYJETSPR >>>> 2018 NEW YORK JETS MEDIA GUIDE






RASHARD ROBINSON

CAREER INTERCEPTIONS

| Date | Орр | Qtr | Dwn | Last LOS | Quarterback | Target | Yds |
|--------------|----------------------|------|-----|----------|--------------|-----------------|-----|
| 12/24/16 | SF at LAR | 4 | 2 | LA 42** | Jared Goff | WR Brian Quick | 0 |
| 10/15/17 | SF at WAS | 2 | 3 | WAS 32 | Kirk Cousins | TE Vernon Davis | 0 |
| **Final Defe | ensive Play of the (| Jamo | | | | | |

| | | | | | | | | | | | | | | CARE | ER F | UMB | LES |
|--------|--------------|-----|-------|-----|-------|-----|---------|----------|----------|-------|------|------|-------|----------|------|-------|-----|
| Date | Орр | | Qtr | Dwn | Last | LOS | Fumble | ed | | Forc | ed | | R | lecover | ed | | Yds |
| 09/10/ | 17 SF vs. CA | AR | 4 | 1 | CAR 3 | 9 | RB Chri | stian Mo | cCaffrey | Robir | ison | | F | lobinson | | | 2 |
| | | | | | | | | | | | | 2 | 017 S | F•NE | W YO | DRK J | ETS |
| Date | Орр | GP | GS | ТТ | S | Α | Sk | Yds | Int | Yds | Lg | TD | PD | FF | FR | Yds | TD |
| 9/10 | SF vs. CAR | 1 | 1 | 4 | 2 | 2 | - | - | - | - | - | - | - | 1 | 1 | 2 | 0 |
| 9/17 | SF at SEA | 1 | 1 | 5 | 5 | 0 | - | - | - | - | - | - | - | - | - | - | - |
| 9/24 | SF vs. LAR | 1 | 1 | 6 | 4 | 2 | - | - | - | - | - | - | 4 | - | - | - | - |
| 10/1 | SF at ARZ | 1 | 1 | 6 | 6 | 0 | - | - | - | - | - | - | 2 | - | - | - | - |
| 10/8 | SF at IND | 1 | 1 | 3 | 1 | 2 | - | - | - | - | - | - | 1 | - | - | - | - |
| 10/15 | SF at WAS | 1 | 1 | 2 | 1 | 1 | - | - | 1 | 0 | 0 | 0 | 0 | - | - | - | - |
| 10/22 | SF vs. DAL | 1 | 1 | 1 | 1 | 0 | - | - | - | - | - | - | - | - | - | - | - |
| 10/29 | SF at PHI | 1 | 0 | - | - | - | - | - | - | - | - | - | - | - | - | - | - |
| 11/2 | NYJ vs. BUF | 1 | 0 | - | - | - | - | - | - | - | - | - | - | - | - | - | - |
| 11/12 | NYJ at TB | 1 | 0 | - | - | - | - | - | - | - | - | - | - | - | - | - | - |
| 11/26 | NYJ vs. CAR | 1 | 0 | - | - | - | - | - | - | - | - | - | - | - | - | - | - |
| 12/3 | NYJ vs. KC | 1 | 1 | - | - | - | - | - | - | - | - | - | - | - | - | - | - |
| 12/10 | NYJ at DEN | 1 | 0 | - | - | - | - | - | - | - | - | - | - | - | - | - | - |
| 12/17 | NYJ at NO | 1 | 0 | - | - | - | - | - | - | - | - | - | - | - | - | - | - |
| 12/24 | NYJ vs. LAC | | CTIVE | | | | | | | | | | | | | | |
| 12/31 | NYJ at NE | INA | CTIVE | Ξ | | | | | | | | | | | | | |
| 2017 | Totals | 14 | 8 | 27 | 20 | 7 | 0.0 | 0.0 | 1 | 0 | 0 | 0 | 7 | 1 | 1 | 2 | 0 |
| | | | | | | | | | | | | 2016 | SAN | FRAN | | CO 49 | ERS |

| | | | | | | | | | | | | 2010 | | FNAN | | | |
|-------|--------|-----|-------|----|----|---|-----|-----|-----|-----|----|------|----|------|----|-----|----|
| Date | Орр | GP | GS | TT | S | Α | Sk | Yds | Int | Yds | Lg | TD | PD | FF | FR | Yds | TD |
| 9/12 | LAR | 1 | 0 | 1 | 1 | 0 | - | - | - | - | - | - | - | - | - | - | - |
| 9/18 | at CAR | 1 | 0 | 1 | 1 | 0 | - | - | - | - | - | - | - | - | - | - | - |
| 9/25 | at SEA | 1 | 0 | 1 | 0 | 1 | - | - | - | - | - | - | - | - | - | - | - |
| 10/2 | DAL | 1 | 1 | 5 | 5 | 0 | - | - | - | - | - | - | 3 | - | - | - | - |
| 10/6 | ARZ | 1 | 1 | 4 | 3 | 1 | - | - | - | - | - | - | 1 | - | - | - | - |
| 10/16 | at BUF | 1 | 1 | 5 | 4 | 1 | - | - | - | - | - | - | - | - | - | - | - |
| 10/23 | ТВ | 1 | 1 | 3 | 3 | 0 | - | - | - | - | - | - | - | - | - | - | - |
| 11/6 | NO | INA | CTIVE | | | | | | | | | | | | | | |
| 11/13 | at ARZ | INA | CTIVE | | | | | | | | | | | | | | |
| 11/20 | NE | 1 | 0 | 1 | 1 | 0 | - | - | - | - | - | - | 0 | - | - | - | - |
| 11/27 | at MIA | 1 | 0 | 2 | 2 | 0 | - | - | - | - | - | - | 1 | - | - | - | - |
| 12/4 | at CHI | 1 | 0 | 1 | 1 | 0 | - | - | - | - | - | - | 1 | - | - | - | - |
| 12/11 | NYJ | 1 | 0 | 1 | 0 | 1 | - | - | - | - | - | - | 0 | - | - | - | - |
| 12/18 | at ATL | 1 | 0 | 3 | 0 | 3 | - | - | - | 0 | 0 | 0 | 0 | - | - | - | - |
| 12/24 | at LAR | 1 | 1 | 2 | 1 | 1 | - | - | 1 | - | - | - | 2 | - | - | - | - |
| 1/1 | SEA | 1 | 1 | 4 | 4 | 0 | - | - | - | - | - | - | 0 | - | - | - | - |
| 2016 | Totals | 14 | 6 | 34 | 26 | 8 | 0.0 | 0.0 | 1 | 0 | 0 | 0 | 8 | 0 | 0 | 0 | 0 |



• Third-year offensive lineman who was selected by the Jets in the fifth round (2016), playing in 20 games (15 starts) over his first two seasons, all at right tackle.

• Last season (2017), started 12 games at right tackle...Protected a passing offense that ranked 10th in the NFL in completion percentage (63.3), while QB Josh McCown set career-highs in completions, completion percentage, yards, passing touchdowns and rushing touchdowns...Blocked for a rushing offense that amassed 190+ yards on the ground three times, one of only five teams to accomplish the feat in 2017, while RB Bilal Powell set a career best with 772 yards rushing and five touchdowns on the ground.

| | | | CAR | EER STAT | ISTICS |
|--------|--------|----|-----|----------|--------|
| Year | Team | GP | GS | Off PT | ST PT |
| 2016 | Jets | 8 | 3 | 19.58 | 6.97 |
| 2017 | Jets | 12 | 12 | 67.24 | 6.17 |
| Career | Totals | 20 | 15 | 43.33 | 6.56 |

BEFORE THE NFL

• Started 13-of-13 games as a senior at South Carolina...Made 47 consecutive starts dating back to 2012...Played mostly right tackle in his career before moving to left tackle for his final season.

• At Goose Creek (SC) HS, helped his team to the Class 4A Division II state semifinals as a senior...Selected as the Charleston (SC) Post and Courier's Player of the Year...Earned a spot on the prestigious PARADE All-America team...Played in the Shrine Bowl of the Carolinas and in the U.S. Army All-American Game.

OFF THE FIELD

- Graduated with a sociology degree in December 2014.
- 2012 and 2014 Fall SEC Academic Honor Roll.

• Great-uncle is former OAK offensive tackle and Pro Football Hall of Famer Art Shell, who participated in 24 playoff contests (including Super Bowls XI and XV) and was named to eight Pro Bowls...Also was the second African-American head coach in the history of professional football, spending time with LAA, KC, ATL and OAK.

• Involved in the PLAY 60 Eat Right, Move More program, where he presented a \$15,000 grant to the school who was the grand prize winner of the program.

• Participated in the NFL's 18th annual Hometown Huddle, where New York Jets players unveiled an outdoor PLAY 60 multi-purpose game court for 30 children.

FOLLOW BRANDON

O @honchoshell72

CAREER TRANSACTIONS

• 04/30/16, NYJ, D5 (158)

SEASON-BY-SEASON REVIEW

2017 NEW YORK JETS

(GP|GS|DNP|IA): 12|12|0|4

Started 12 games, missing four with injury...Protected a passing offense that ranked 10th in the NFL in completion percentage (63.3), while QB Josh McCown set career-highs in completions, completion percentage, yards, passing touchdowns and rushing touchdowns... Blocked for a rushing offense that amassed 190+ yards on the ground three times, one of only five teams to accomplish the feat in 2017, while RB Bilal Powell set a career best with 772 yards rushing and five touchdowns on the ground.**SEASON HIGHLIGHTS:** (12/3 vs. KC)... Blocked for McCown, allowing no sacks as he threw for 331 yards and a touchdown. (11/26 vs. CAR)...Blocked for McCown as he threw for 307 yards and three touchdowns. (10/15 vs. NE)...Helped block for an offense that threw for 354 yards.

2016 NEW YORK JETS

(GP|GS|DNP|IA): 8|3|8|0

Appeared in eight games and started the final three games of his rookie season at right tackle. **SEASON HIGHLIGHTS: (1/1 vs. BUF)**.... Started at RT and helped pave the way for RB Bilal Powell's 122 yards rushing yards, averaging 5.5 yards per carry in a 20-point win. **(12/17 vs. MIA)**...Made first career start at RT. **(12/11 at SF)**...Filled in for an injured Brent Qvale on the offensive line, helping block for Powell's game-winning touchdown in overtime. **(10/23 vs. BLT)**...Made NFL debut in the 24-16 victory.







• Rookie defensive lineman drafted by the Jets in the third round (72) of the 2018 draft.

OFF THE FIELD

• After not being able to pay tuition after his second year at Simon Fraser University, Shepherd spent time working various jobs including at a plant nursey, boxing factory and in electrical construction.

• Reptile enthusiast



🖤 @NathanDShepherd

O @nathandshepherd

CAREER TRANSACTIONS

• 04/27/18, NYJ, D3 (72)

BEFORE THE NFL

FOLLOW NATHAN

• Transferred to Fort Hays State University after not being able to pay tuition for his first semester before being put on scholarship... Selected as an All-American as a defensive lineman in 2016 and 2017, including two first-team selections in his senior season...2017 MIAA Defensive Player of the Year...Three-time All-MIAA performer... Finished his career with 168 tackles, 27 tackles for loss and 10 sacks in his three-year career at Fort Hays State...Played in 36 games.

• In his Senior season (2017), named All-America first-team on the defensive line by the AFCA and D2Football.com...All-America Second Team selection by the Associated Press...Named to D2CCA All-Super Region First Team...Tied for the most votes among Division II finalists for the Cliff Harris Award, given to the nation's top small college defensive player from NCAA Division II, III and NAIA combined... Finished the season with 38 tackles, 12.5 tackles for loss and four sacks.

• As a Junior (2016), ranked sixth on the team in tackles with 61...Don Hansen All-America Honorable Mention...All-MIAA Second Team... Tied for third most sacks on the team with three for the season.

• In his sophomore year at Fort Hays State (2015), started all 12 games...Earned ALL-MIAA Third-Team honors and Mineral Water Bowl Defensive Player of the Game...Finished the season seventh on the team in tackles with 69, five tackles for loss three sacks and two blocked kicks.

• Spent two years at Simon Fraser University...Started every game his second year as a defensive end...Finished with 20 tackles, 2.5 sacks and 7 tackles for loss.

| | | | | | | | | | | | | | CO | LLEG | E ST | ATIS | rics |
|-------|---------------|----|----|-----|----|----|------|------|-----|-----|----|----|----|------|------|------|------|
| Year | Team | GP | GS | TT | S | Α | Sk | Yds | Int | Yds | Lg | TD | PD | FF | FR | Yds | TD |
| 2015 | Fort Hays St. | 12 | 12 | 69 | 29 | 40 | 3.0 | 12.0 | 0 | 0 | 0 | 0 | 0 | 0 | 0 | 0 | 0 |
| 2016 | Fort Hays St. | 12 | 12 | 61 | 31 | 30 | 3.0 | 22.0 | 0 | 0 | 0 | 0 | 0 | 2 | 0 | 0 | 0 |
| 2017 | Fort Hays St. | 12 | 12 | 38 | 18 | 20 | 4.0 | 33.0 | 0 | 0 | 0 | 0 | 0 | 0 | 0 | 0 | 0 |
| Colle | ge Totals | 36 | 36 | 168 | 78 | 90 | 10.0 | 67.0 | 0 | 0 | 0 | 0 | 0 | 2 | 0 | 0 | 0 |



• Eighth-year cornerback who joined the Jets as an unrestricted free agent (2015) after spending the first four seasons of his career with CLV...Entered the league as a fifth-round draft pick (2011), amassing career totals of 407 tackles, 3.0 sacks, nine interceptions, 80 passes defensed, two forced fumbles and three fumble recoveries... Since joining the Jets, has recorded 183 tackles, two sacks, three interceptions, two forced fumbles and two fumble recoveries...Leads all Jets over the past three seasons with 26 passes defensed.

• Last season (2017), started all 15 games he appeared in, posting 67 tackles, a sack, one interception, 10 passes defensed (ranking second on the team) and tied for the team-lead in both forced fumbles and fumble recoveries with two...One of 16 players in the NFL to record a sack, forced fumble, fumble recovery and interception...One of only two cornerbacks to have multiple forced fumbles and fumble recoveries.

OFF THE FIELD

• His given name is Daryl Frank Skrine II...He was originally nicknamed Buster by his grandmother to differentiate him from his father Daryl "Butch" Skrine.

• Majored in business management at Tennessee-Chattanooga.

• Was a three-time Georgia state wrestling champion in high school and also competed in track, winning the county championship in the triple jump.

- Established The Skrine Pro Speed Academy in 2012 to train high school and collegiate athletes in speed performance.
- Lists playing piano as one of his special talents.
- Hosted workout events in the offseason to support single mothers and their children.

FOLLOW BUSTER

@BusterSkrine

(O) @busterskrine

CAREER TRANSACTIONS

03/14/15, NYJ, Signed, UFA (CLV)
04/30/11, CLV, D5a (137)

SEASON-BY-SEASON REVIEW

2017 NEW YORK JETS

(GP|GS|DNP|IA): 15|15|0|1

Started all 15 games he appeared in, posting 67 tackles, a sack, one interception,10 passes defensed (ranking second on the team) and tied for the team-lead in both forced fumbles and fumble recoveries with two...One of 16 players in the NFL to record a sack, forced fumble, fumble recovery and interception...One of only two cornerbacks to have multiple forced fumbles and fumble recoveries. SEASON HIGHLIGHTS: (12/17 at NO)...Forced and recovered a WR Brandon Coleman fumble in the red zone. (11/26 vs. CAR)...Matched his season high with three passes defensed as part of a secondary that allowed just 154 net passing yards and 11 completions. (10/15 vs. NE)...Set a season high with three passes defensed...Recovered his first fumble of the season on a ball forced out by LB Darron Lee...Recorded his first interception of the season, picking off Tom Brady. (10/1 vs. JAX)...Started for a Jets secondary that limited JAX wide receivers to seven receptions for 70 yards on the day. (9/24 vs. MIA)...Tallied eight tackles, a sack and a guarterback hit while contributing to a secondary that, prior to their final drive, limited the MIA wide receiving corps to just 13 catches on 25 targets and held QB Jay Cutler to a 46.8 passer rating with one interception. (9/17 at OAK) ... Posted four tackles and his first career forced fumble, jarring the ball loose from RB DeAndre Washington.

| | | | | | | | | | | | | | C | AREE | R ST | ATIS | FICS |
|-------|-----------|-----|----|-----|-----|----|-----|------|-----|-----|----|----|----|------|------|------|-------------|
| Year | Team | GP | GS | TT | S | Α | Sk | Yds | Int | Yds | Lg | TD | PD | FF | FR | Yds | TD |
| 2011 | CLV | 16 | 0 | 10 | 8 | 2 | 0.0 | 0.0 | 1 | 5 | 5 | 0 | 2 | 0 | 0 | 0 | 0 |
| 2012 | CLV | 16 | 6 | 73 | 65 | 8 | 0.0 | 0.0 | 0 | 0 | 0 | 0 | 11 | 0 | 1 | 0 | 0 |
| 2013 | CLV | 16 | 15 | 75 | 63 | 12 | 1.0 | 1.0 | 1 | 5 | 5 | 0 | 23 | 0 | 0 | 0 | 0 |
| 2014 | CLV | 16 | 16 | 66 | 55 | 11 | 0.0 | 0.0 | 4 | 34 | 30 | 0 | 18 | 0 | 0 | 0 | 0 |
| 2015 | Jets | 16 | 8 | 65 | 54 | 11 | 0.0 | 0.0 | 1 | -2 | -2 | 0 | 8 | 0 | 0 | 0 | 0 |
| 2016 | Jets | 14 | 14 | 51 | 42 | 9 | 1.0 | 14.0 | 1 | 51 | 51 | 0 | 8 | 0 | 0 | 0 | 0 |
| 2017 | Jets | 15 | 15 | 67 | 57 | 10 | 1.0 | 12.0 | 1 | 0 | 0 | 0 | 10 | 2 | 2 | 8 | 0 |
| Caree | er Totals | 109 | 74 | 407 | 344 | 63 | 3.0 | 27.0 | 9 | 93 | 51 | 0 | 80 | 2 | 3 | 8 | 0 |
| | | | | | | | | | | | | | | | | | |

ADDITIONAL STATISTICS

Special Teams Tackles: 27 (Career); 4 (2015); 2 (2014); 1 (2013); 11 (2012); 9 (2011)

NEWYORKJETS.com · @NYJETS · @NYJETSPR >>>> 2018 NEW YORK JETS MEDIA GUIDE



2016 NEW YORK JETS

(GP|GS|DNP|IA): 14|14|0|2 20

Started all 14 games he played in, recording 51 tackles, a sack, eight passes defensed and one interception...Set a new career-long with his 51-yard interception return. **SEASON HIGHLIGHTS: (1/1 vs. BUF)**... Posted a season-high three passes defensed in the 20-point victory. **(10/23 vs. BLT)**...Registered his first interception of the season and second as a Jet, when he picked off Joe Flacco in the third quarter and returned it a career-long 51 yards, setting up a Nick Folk field goal... Prior to the takeaway, Flacco had not thrown an interception in 176 consecutive pass attempts, the longest streak in BLT history. **(10/2 vs. SEA)**...Recorded the second sack of his career in the fourth quarter when he brought down Russell Wilson on third down for a 14-yard loss.

2015 NEW YORK JETS

(GP|GS|DNP|IA): 16|8|0|0

Appeared in all 16 games (eight starts) for the fifth-consecutive season...Logged 65 tackles (the most by a Jets cornerback), one interception and eight passes defensed while seeing action at both inside and outside cornerback...Part of a secondary that produced all 18 of the team's interceptions (tripling its 2014 total) and held opposing guarterbacks to just a 57.1 completion percentage, the lowest in the league. SEASON HIGHLIGHTS: (12/13 vs. TEN)...Led the defense in tackles with eight (seven solo), including one tackle for loss and one pass defensed...Intercepted his first pass as a Jet, picking off a Marcus Mariota screen attempt to set up the Jets for an 11-play scoring drive. (10/4 at MIA)...Registered four tackles (all solo), one guarterback hit and two passes defensed in the victory at Wembley Stadium in London. (9/21 at IND)...Led the defense in tackles, collecting eight (seven solo), including a tackle for loss...Recorded a quarterback hit on Andrew Luck to set up an interception by S Calvin Pryor. (9/13 vs. CLV)...Made his Jets debut and notched two solo tackles.

2014 CLV

(GP|GS|DNP|IA): 16|16|0|0

Started all 16 games for the first time in his career...Amassed 66 tackles (55 solo), 18 passes defensed and a career-high four interceptions on the season (one of which he returned for a then career-long 30 yards)... Was part of a CLV secondary that ranked first in opponents' passer ratings (74.1) and second in interceptions (21). **SEASON HIGHLIGHTS: (12/14 vs. CIN)**...Filled the injured CB Joe Haden's role and covered number one receiver A.J. Green, holding him to two receptions on four targets for 20 yards and drew an offensive pass interference penalty. **(11/6 at CIN)**...Recorded a career-high two interceptions in one game, including a pass from Andy Dalton intended for WR Greg Little which he returned for a then career-long 30 yards...Both interceptions came in the fourth quarter to help ensure the win. **(10/12 vs. PIT)**...Matched his career-high four passes defensed in a single game and intercepted a Ben Roethlisberger pass intended for TE Heath Miller.

2013 CLV

(GP|GS|DNP|IA): 16|15|0|0

Played in all 16 games, with 15 starts...Amassed career-best 75 tackles (63 solo), his first career sack, one interception and a career-high and team-best 23 passes defensed...According to STATS LLC, with CB Joe Haden, made CLV one of only two teams (BLT) with two players posting 19-plus passes defensed. **SEASON HIGHLIGHTS: (10/13 vs. DET)**... Amassed career-high four passes defensed...Deflected a Matt Stafford pass that was intercepted by S Tashaun Gipson in the endzone. **(9/29 vs. CIN)**...Registered second career interception...Tallied three passes defensed. **(9/22 at MIN)**...Recorded two passes defensed, both in the endzone to prevent MIN touchdowns.

2 2012 CLV

(GP|GS|DNP|IA): 16|6|0|0

Played in all 16 regular-season games with six starts...Posted 73 tackles and 11 passes defensed, which ranked second on the team... Also recovered a fumble...Added 11 stops on special teams, secondmost on the club...Part of a kickoff coverage unit that ranked second in the NFL, having allowed a 19.8-yard average on 43 returns. **SEASON HIGHLIGHTS:** (11/25 vs. PIT)...Recovered a fumble. (10/14 vs. CIN)... Recorded a career-high 10 tackles.

2011 CLV

(GP|GS|DNP|IA): 16|0|0|0

Played in all 16 games in a reserve role...Helped CLV finish second in the NFL in pass defense, its highest finish in that category since 1962... Tallied 10 tackles, an interception and a pair of passes defensed...Also posted nine special teams tackles, third-most on the team...Returned three kickoffs for a 24.0-yard average with a 32-yard long. **SEASON HIGHLIGHTS: (12/18 at ARZ)**...Recorded first career interception, picking off a third quarter John Skelton pass intended for WR Early Doucet.

BEFORE THE NFL

• Appeared in 42 games at the University of Tennessee-Chattanooga (2007-10) with 30 starts...Totaled 155 career tackles and five interceptions including a 46-yard return for a touchdown...Also returned 40 kickoffs for 891 yards (22.3 avg.)...Named to the All-Southern Conference first team as a junior and senior...Helped team rank 13th nationally in pass defense in 2009...Saw action on both sides of the ball as a true freshman, totaling two interceptions while adding 12 rushing yards on two carries and one reception for 10 yards.

• At Etowah (GA) HS, earned all-county, all-region and all-state honors and was named the Cherokee County Player of the Year as a senior...As a junior, named all-county at defensive back and was selected as the team's MVP after recording 61 tackles and two interceptions.

| | | CAREI | ER BESTS |
|------------------------|-----|------------------|----------|
| Category | No. | Орр | Date |
| Tackles | 11 | at IND | 09/21/15 |
| Sacks | 1.0 | 3X, last vs. MIA | 09/24/17 |
| Interceptions | 2 | at CIN | 11/06/14 |
| Interception Yards | 51 | vs. BLT | 10/23/17 |
| Passes Defensed | 4 | 2X, last vs. PIT | 10/12/14 |
| Forced Fumbles | 1 | 2x, last at NO | 12/17/17 |
| Fumble Recoveries | 1 | 2x, last at NO | 12/17/17 |
| Longest INT Return | 51 | vs. BLT | 10/23/17 |
| Longest Fumble Return | 8 | at NO | 12/17/17 |
| Kickoff Returns | 1 | 3X, last at ARZ | 12/18/11 |
| Kickoff Return Yards | 32 | at ARZ | 12/18/11 |
| Longest Kickoff Return | 32 | at ARZ | 12/18/11 |



2017 NEW YORK JETS

| Date | Орр | GP | GS | TT | S | Α | Sk | Yds | Int | Yds | Lg | TD | PD | FF | FR | Yds | TD |
|-------|--------|------|-------|----|----|----|-----|------|-----|-----|----|----|----|----|----|-----|----|
| 9/10 | at BUF | 1 | 1 | 3 | 3 | 0 | - | - | - | - | - | - | - | - | - | - | - |
| 9/17 | at OAK | 1 | 1 | 4 | 3 | 1 | - | - | - | - | - | - | - | 1 | - | - | - |
| 9/24 | MIA | 1 | 1 | 8 | 8 | 0 | 1.0 | 12.0 | - | - | - | - | - | - | - | - | - |
| 10/1 | JAX | 1 | 1 | 6 | 5 | 1 | - | - | - | - | - | - | - | - | - | - | - |
| 10/8 | at CLV | 1 | 1 | 5 | 4 | 1 | - | - | - | - | - | - | - | - | - | - | - |
| 10/15 | NE | 1 | 1 | 3 | 2 | 1 | - | - | 1 | 0 | 0 | 0 | 3 | - | 1 | 0 | 0 |
| 10/22 | at MIA | 1 | 1 | 3 | 3 | 0 | - | - | - | - | - | - | - | - | - | - | - |
| 10/29 | ATL | INAC | CTIVE | | | | | | | | | | | | | | |
| 11/2 | BUF | 1 | 1 | 7 | 7 | 0 | - | - | - | - | - | - | - | - | - | - | - |
| 11/12 | at TB | 1 | 1 | 5 | 5 | 0 | - | - | - | - | - | - | 1 | - | - | - | - |
| 11/26 | CAR | 1 | 1 | 2 | 2 | 0 | - | - | - | - | - | - | 3 | - | - | - | - |
| 12/3 | KC | 1 | 1 | 4 | 3 | 1 | - | - | - | - | - | - | - | - | - | - | - |
| 12/10 | at DEN | 1 | 1 | 2 | 2 | 0 | - | - | - | - | - | - | 1 | - | - | - | - |
| 12/17 | at NO | 1 | 1 | 4 | 4 | 0 | - | - | - | - | - | - | 1 | 1 | 1 | 8 | 0 |
| 12/24 | LAC | 1 | 1 | 4 | 2 | 2 | - | - | - | - | - | - | 1 | - | - | - | - |
| 12/31 | at NE | 1 | 1 | 7 | 4 | 3 | - | - | - | - | - | - | - | - | - | - | - |
| 2017 | Totals | 15 | 15 | 67 | 57 | 10 | 1.0 | 12.0 | 1 | 0 | 0 | 0 | 10 | 2 | 2 | 8 | 0 |

2016 NEW YORK JETS

| Орр | GP | GS | TT | S | Α | Sk | Yds | Int | Yds | Lg | TD | PD | FF | FR | Yds | TD |
|--------|---|--|--|--|--|--|---|---|--|---|---|---|---|---|---|---|
| CIN | 1 | 1 | 3 | 2 | 1 | - | - | - | - | - | - | - | - | - | - | - |
| at BUF | 1 | 1 | 1 | 1 | 0 | - | - | - | - | - | - | 1 | - | - | - | - |
| at KC | 1 | 1 | 5 | 3 | 2 | - | - | - | - | - | - | - | - | - | - | - |
| SEA | 1 | 1 | 2 | 2 | 0 | 1.0 | 14.0 | - | - | - | - | - | - | - | - | - |
| at PIT | 1 | 1 | 2 | 1 | 1 | - | - | - | - | - | - | - | - | - | - | - |
| at ARZ | 1 | 1 | 6 | 5 | 1 | - | - | - | - | - | - | 1 | - | - | - | - |
| BLT | 1 | 1 | 6 | 5 | 1 | - | - | 1 | 51 | 51 | 0 | - | - | - | - | - |
| at CLV | INAC | CTIVE | | | | | | | | | | | | | | |
| at MIA | 1 | 1 | 3 | 3 | 0 | - | - | - | - | - | - | 1 | - | - | - | - |
| LA | 1 | 1 | 4 | 4 | 0 | - | - | - | - | - | - | 2 | - | - | - | - |
| NE | 1 | 1 | 6 | 4 | 2 | - | - | - | - | - | - | - | - | - | - | - |
| IND | 1 | 1 | 3 | 3 | 0 | - | - | - | - | - | - | - | - | - | - | - |
| at SF | 1 | 1 | - | - | - | - | - | - | - | - | - | - | - | - | - | - |
| MIA | INAC | CTIVE | | | | | | | | | | | | | | |
| at NE | 1 | 1 | 6 | 5 | 1 | - | - | - | - | - | - | - | - | - | - | - |
| BUF | 1 | 1 | 4 | 4 | 0 | - | - | - | - | - | - | 3 | - | - | - | - |
| Totals | 14 | 14 | 51 | 42 | 9 | 1.0 | 14.0 | 1 | 51 | 51 | 0 | 8 | 0 | 0 | 0 | 0 |
| | CIN at BUF at KC SEA at PIT at ARZ BLT at CLV at CLV at MIA LA NE IND at SF MIA at NE BUF | CIN1at BUF1at KC1SEA1at PIT1at ARZ1BLT1at CLVINACat MIA1LA1IND1at SF1MIAINACat NE1BUF1 | CIN 1 1 at BUF 1 1 at KC 1 1 at KC 1 1 sEA 1 1 at PIT 1 1 at ARZ 1 1 at CLV INACTIVE at MIA 1 1 LA 1 1 NE 1 1 IND 1 1 at SF 1 1 MIA INACTIVE at NE at NE 1 1 BUF 1 1 | CIN 1 1 3 at BUF 1 1 1 at KC 1 1 5 SEA 1 1 2 at PIT 1 1 2 at ARZ 1 1 2 at ARZ 1 1 6 BLT 1 1 6 at CLV INACTIVE 1 3 LA 1 1 3 LA 1 1 3 at SF 1 1 - MIA INACTIVE - - at NE 1 1 6 BUF 1 1 6 | CIN 1 1 3 2 at BUF 1 1 1 1 at KC 1 1 5 3 SEA 1 1 2 2 at PIT 1 1 2 1 at ARZ 1 1 2 1 at ARZ 1 1 6 5 BLT 1 1 6 5 at CLV INACTIVE INACTIVE INA at MIA 1 1 3 3 LA 1 1 6 4 IND 1 1 3 3 at SF 1 1 - - MIA INACTIVE INACTIVE INACTIVE INACTIVE at NE 1 1 6 5 BUF 1 1 4 4 | CIN 1 1 3 2 1 at BUF 1 1 1 1 0 at KC 1 1 1 1 0 at KC 1 1 5 3 2 SEA 1 1 2 2 0 at PIT 1 1 2 1 1 at ARZ 1 1 6 5 1 BLT 1 1 6 5 1 at CLV INACTIVE INACTIVE INE 1 1 3 3 0 LA 1 1 3 3 0 I 1 3 3 0 At SF 1 1 - - - - - - MIA INACTIVE INACTIVE INACTIVE INA - - - MIA 1 1 - - - - - MIA INACTIVE INACTIVE INACTIVE INA | CIN 1 1 3 2 1 - at BUF 1 1 1 1 0 - at BUF 1 1 1 1 0 - at KC 1 1 5 3 2 - SEA 1 1 2 2 0 1.0 at PIT 1 1 2 1 1 - at ARZ 1 1 6 5 1 - BLT 1 1 6 5 1 - at CLV INACTIVE - - - - at MIA 1 1 3 3 0 - LA 1 1 6 4 2 - IND 1 1 3 3 0 - at SF 1 1 - - - - MIA INACTIVE - - - - BUF 1 1 <td< td=""><td>CIN 1 1 3 2 1 - - at BUF 1 1 1 1 0 - - at KC 1 1 5 3 2 - - at KC 1 1 2 2 0 1.0 14.0 at PIT 1 1 2 1 1 - - at ARZ 1 1 2 1 1 - - at ARZ 1 1 6 5 1 - - BLT 1 1 6 5 1 - - at CLV INACTIVE - - - - - LA 1 1 3 3 0 - - NE 1 1 4 4 0 - - IND 1 1 3 3 0 - - MIA INACTIVE - - - - -</td><td>CIN 1 1 3 2 1 - - - at BUF 1 1 1 1 0 - - - at KC 1 1 5 3 2 - - - SEA 1 1 2 2 0 1.0 14.0 - at PIT 1 1 2 1 1 - - - at ARZ 1 1 6 5 1 - - - BLT 1 1 6 5 1 - - 1 at CLV INACTIVE - - - - - - LA 1 1 3 3 0 - - - NE 1 1 6 4 2 - - - IND 1 1 3 3 0 - - - MIA INACTIVE - - -</td><td>CIN 1 1 3 2 1 -</td><td>CIN 1 1 3 2 1 -</td><td>CIN 1 1 3 2 1 -</td><td>CIN 1 1 3 2 1 -</td><td>CIN 1 1 3 2 1 -</td><td>CIN 1 1 3 2 1 -</td><td>CIN 1 1 3 2 1 -</td></td<> | CIN 1 1 3 2 1 - - at BUF 1 1 1 1 0 - - at KC 1 1 5 3 2 - - at KC 1 1 2 2 0 1.0 14.0 at PIT 1 1 2 1 1 - - at ARZ 1 1 2 1 1 - - at ARZ 1 1 6 5 1 - - BLT 1 1 6 5 1 - - at CLV INACTIVE - - - - - LA 1 1 3 3 0 - - NE 1 1 4 4 0 - - IND 1 1 3 3 0 - - MIA INACTIVE - - - - - | CIN 1 1 3 2 1 - - - at BUF 1 1 1 1 0 - - - at KC 1 1 5 3 2 - - - SEA 1 1 2 2 0 1.0 14.0 - at PIT 1 1 2 1 1 - - - at ARZ 1 1 6 5 1 - - - BLT 1 1 6 5 1 - - 1 at CLV INACTIVE - - - - - - LA 1 1 3 3 0 - - - NE 1 1 6 4 2 - - - IND 1 1 3 3 0 - - - MIA INACTIVE - - - | CIN 1 1 3 2 1 - | CIN 1 1 3 2 1 - | CIN 1 1 3 2 1 - | CIN 1 1 3 2 1 - | CIN 1 1 3 2 1 - | CIN 1 1 3 2 1 - | CIN 1 1 3 2 1 - |



2015 NEW YORK JETS

| Орр | GP | GS | TT | S | Α | Sk | Yds | Int | Yds | Lg | TD | PD | FF | FR | Yds | TD |
|--------|--|--|--|--|---|---|---|---|--|---|---|---|---|---|---|---|
| CLV | 1 | 0 | 2 | 2 | 0 | - | - | - | - | - | - | - | - | - | - | - |
| at IND | 1 | 0 | 11 | 8 | 3 | - | - | - | - | - | - | 1 | - | - | - | - |
| PHI | 1 | 1 | 5 | 3 | 2 | - | - | - | - | - | - | 1 | - | - | - | - |
| at MIA | 1 | 1 | 5 | 4 | 1 | - | - | - | - | - | - | 3 | - | - | - | - |
| WAS | 1 | 0 | 2 | 1 | 1 | - | - | - | - | - | - | - | - | - | - | - |
| at NE | 1 | 1 | 5 | 5 | 0 | - | - | - | - | - | - | - | - | - | - | - |
| at OAK | 1 | 0 | - | - | - | - | - | - | - | - | - | - | - | - | - | - |
| JAX | 1 | 1 | 4 | 4 | 0 | - | - | - | - | - | - | - | - | - | - | - |
| BUF | 1 | 0 | 1 | 1 | 0 | - | - | - | - | - | - | - | - | - | - | - |
| at HST | 1 | 0 | 2 | 2 | 0 | - | - | - | - | - | - | - | - | - | - | - |
| MIA | 1 | 1 | 7 | 7 | 0 | - | - | - | - | - | - | 2 | - | - | - | - |
| at NYG | 1 | 1 | 5 | 5 | 0 | - | - | - | - | - | - | - | - | - | - | - |
| TEN | 1 | 1 | 8 | 7 | 1 | - | - | 1 | -2 | -2 | 0 | - | - | - | - | - |
| at DAL | 1 | 1 | 3 | 2 | 1 | - | - | - | - | - | - | - | - | - | - | - |
| NE | 1 | 0 | 3 | 2 | 1 | - | - | - | - | - | - | - | - | - | - | - |
| at BUF | 1 | 0 | 2 | 1 | 1 | - | - | - | - | - | - | 1 | - | - | - | - |
| 'otals | 16 | 8 | 65 | 54 | 11 | 0.0 | 0.0 | 1 | -2 | -2 | 0 | 8 | 0 | 0 | 0 | 0 |
| | CLV at IND PHI at MIA WAS at NE at OAK JAX BUF at HST MIA at NYG TEN at DAL NE at BUF | CLV1at IND1PHI1at MIA1WAS1at NE1at OAK1JAX1BUF1at HST1MIA1at NYG1TEN1at DAL1NE1at BUF1 | CLV 1 0 at IND 1 0 PHI 1 1 at MIA 1 1 at MIA 1 1 wAS 1 0 at NE 1 1 at OAK 1 0 JAX 1 1 BUF 1 0 at HST 1 0 MIA 1 1 at NYG 1 1 TEN 1 1 nt DAL 1 1 NE 1 0 at BUF 1 0 | CLV 1 0 2 at IND 1 0 11 PHI 1 1 5 at MIA 1 1 5 wAS 1 0 2 at NE 1 1 5 wAS 1 0 2 at NE 1 1 5 uAS 1 0 - JAX 1 1 4 BUF 1 0 1 at HST 1 0 2 MIA 1 1 7 at NYG 1 1 5 TEN 1 1 3 NE 1 0 3 at BUF 1 0 2 | CLV 1 0 2 2 at IND 1 0 11 8 PHI 1 1 5 3 at MIA 1 1 5 4 WAS 1 0 2 1 at NE 1 1 5 5 at OAK 1 0 - - JAX 1 1 4 4 BUF 1 0 1 1 at HST 1 0 2 2 MIA 1 1 7 7 at NYG 1 1 5 5 TEN 1 1 3 2 NE 1 0 3 2 at BUF 1 0 2 1 | CLV 1 0 2 2 0 at IND 1 0 11 8 3 PHI 1 1 5 3 2 at MIA 1 1 5 4 1 WAS 1 0 2 1 1 at NE 1 1 5 5 0 at OAK 1 0 - - - JAX 1 1 4 4 0 BUF 1 0 1 1 0 at HST 1 0 2 2 0 MIA 1 1 7 7 0 at NYG 1 1 5 5 0 TEN 1 1 3 2 1 NE 1 0 3 2 1 at BUF 1 0 2 1 1 | CLV 1 0 2 2 0 - at IND 1 0 11 8 3 - PHI 1 1 5 3 2 - at MIA 1 1 5 3 2 - at MIA 1 1 5 4 1 - WAS 1 0 2 1 1 - at NE 1 1 5 5 0 - at OAK 1 0 - - - - JAX 1 1 4 4 0 - BUF 1 0 1 1 0 - at HST 1 0 2 2 0 - MIA 1 1 7 7 0 - at NYG 1 1 5 5 0 - TEN 1 1 3 2 1 - NE 1 <td< td=""><td>CLV 1 0 2 2 0 - - at IND 1 0 11 8 3 - - PHI 1 1 5 3 2 - - at MIA 1 1 5 4 1 - - wAS 1 0 2 1 1 - - wAS 1 0 2 1 1 - - at NE 1 1 5 5 0 - - at OAK 1 0 - - - - JAX 1 1 4 4 0 - - BUF 1 0 1 1 0 - - MIA 1 1 7 7 0 - - MIA 1 1 7 7 0 - - TEN 1 1 8 7 1 - - <td>CLV 1 0 2 2 0 - - - at IND 1 0 11 8 3 - - - PHI 1 1 5 3 2 - - - at MIA 1 1 5 4 1 - - - wAS 1 0 2 1 1 - - - at NE 1 1 5 5 0 - - - at OAK 1 0 - - - - - - JAX 1 1 4 4 0 - - - BUF 1 0 1 1 0 - - - - MIA 1 1 7 7 0 - - - at HST 1 0 2 2 0 - - - TEN 1 1 3 <td< td=""><td>CLV 1 0 2 2 0 -</td><td>CLV 1 0 2 2 0 -</td><td>CLV 1 0 2 2 0 -</td><td>CLV 1 0 2 2 0 - - - - - - - - - - - - 1 0 11 8 3 - - - - - - 1 1 PHI 1 1 5 3 2 - - - - - - 1 1 at MIA 1 1 5 4 1 - - - - - - 3 WAS 1 0 2 1 1 -</td><td>CLV 1 0 2 2 0 -</td><td>CLV 1 0 2 2 0 -</td><td>CLV 1 0 2 2 0 -</td></td<></td></td></td<> | CLV 1 0 2 2 0 - - at IND 1 0 11 8 3 - - PHI 1 1 5 3 2 - - at MIA 1 1 5 4 1 - - wAS 1 0 2 1 1 - - wAS 1 0 2 1 1 - - at NE 1 1 5 5 0 - - at OAK 1 0 - - - - JAX 1 1 4 4 0 - - BUF 1 0 1 1 0 - - MIA 1 1 7 7 0 - - MIA 1 1 7 7 0 - - TEN 1 1 8 7 1 - - <td>CLV 1 0 2 2 0 - - - at IND 1 0 11 8 3 - - - PHI 1 1 5 3 2 - - - at MIA 1 1 5 4 1 - - - wAS 1 0 2 1 1 - - - at NE 1 1 5 5 0 - - - at OAK 1 0 - - - - - - JAX 1 1 4 4 0 - - - BUF 1 0 1 1 0 - - - - MIA 1 1 7 7 0 - - - at HST 1 0 2 2 0 - - - TEN 1 1 3 <td< td=""><td>CLV 1 0 2 2 0 -</td><td>CLV 1 0 2 2 0 -</td><td>CLV 1 0 2 2 0 -</td><td>CLV 1 0 2 2 0 - - - - - - - - - - - - 1 0 11 8 3 - - - - - - 1 1 PHI 1 1 5 3 2 - - - - - - 1 1 at MIA 1 1 5 4 1 - - - - - - 3 WAS 1 0 2 1 1 -</td><td>CLV 1 0 2 2 0 -</td><td>CLV 1 0 2 2 0 -</td><td>CLV 1 0 2 2 0 -</td></td<></td> | CLV 1 0 2 2 0 - - - at IND 1 0 11 8 3 - - - PHI 1 1 5 3 2 - - - at MIA 1 1 5 4 1 - - - wAS 1 0 2 1 1 - - - at NE 1 1 5 5 0 - - - at OAK 1 0 - - - - - - JAX 1 1 4 4 0 - - - BUF 1 0 1 1 0 - - - - MIA 1 1 7 7 0 - - - at HST 1 0 2 2 0 - - - TEN 1 1 3 <td< td=""><td>CLV 1 0 2 2 0 -</td><td>CLV 1 0 2 2 0 -</td><td>CLV 1 0 2 2 0 -</td><td>CLV 1 0 2 2 0 - - - - - - - - - - - - 1 0 11 8 3 - - - - - - 1 1 PHI 1 1 5 3 2 - - - - - - 1 1 at MIA 1 1 5 4 1 - - - - - - 3 WAS 1 0 2 1 1 -</td><td>CLV 1 0 2 2 0 -</td><td>CLV 1 0 2 2 0 -</td><td>CLV 1 0 2 2 0 -</td></td<> | CLV 1 0 2 2 0 - | CLV 1 0 2 2 0 - | CLV 1 0 2 2 0 - | CLV 1 0 2 2 0 - - - - - - - - - - - - 1 0 11 8 3 - - - - - - 1 1 PHI 1 1 5 3 2 - - - - - - 1 1 at MIA 1 1 5 4 1 - - - - - - 3 WAS 1 0 2 1 1 - | CLV 1 0 2 2 0 - | CLV 1 0 2 2 0 - | CLV 1 0 2 2 0 - |

2014 CLEVELAND BROWNS

| Date | 0 | 0.0 | 06 | ** | 6 | • | ĉ. | V-L- | Let. | M-L- | 1 | TD | | | 50 | V.L. | TD |
|-------|---------|-----|----|----|----|----|-----|------|------|------|----|----|----|----|----|------|----|
| Date | Орр | GP | GS | TT | S | A | Sk | Yds | Int | Yds | Lg | TD | PD | FF | FR | Yds | TD |
| 9/7 | at Pitt | 1 | 1 | 5 | 3 | 2 | - | - | - | - | - | - | - | - | - | - | - |
| 9/14 | NO | 1 | 1 | 4 | 3 | 1 | - | - | - | - | - | - | - | - | - | - | - |
| 9/21 | BLT | 1 | 1 | 4 | 2 | 2 | - | - | - | - | - | - | - | - | - | - | - |
| 10/5 | at TEN | 1 | 1 | 4 | 3 | 1 | - | - | - | - | - | - | - | - | - | - | - |
| 10/12 | PIT | 1 | 1 | 3 | 3 | 0 | - | - | 1 | -2 | -2 | 0 | 4 | - | - | - | - |
| 10/19 | at JAX | 1 | 1 | 3 | 3 | 0 | - | - | 1 | 6 | 6 | 0 | 2 | - | - | - | - |
| 10/26 | OAK | 1 | 1 | 6 | 5 | 1 | - | - | - | - | - | - | 1 | - | - | - | - |
| 11/2 | ТВ | 1 | 1 | 9 | 7 | 2 | - | - | - | - | - | - | - | - | - | - | - |
| 11/6 | at CIN | 1 | 1 | 3 | 2 | 1 | - | - | 2 | 30 | 30 | 0 | 3 | - | - | - | - |
| 11/16 | HST | 1 | 1 | 4 | 4 | 0 | - | - | - | - | - | - | 1 | - | - | - | - |
| 11/23 | at ATL | 1 | 1 | 3 | 3 | 0 | - | - | - | - | - | - | 2 | - | - | - | - |
| 11/30 | at BUF | 1 | 1 | 5 | 5 | 0 | - | - | - | - | - | - | 1 | - | - | - | - |
| 12/7 | IND | 1 | 1 | 5 | 4 | 1 | - | - | - | - | - | - | 3 | - | - | - | - |
| 12/14 | CIN | 1 | 1 | 1 | 1 | 0 | - | - | - | - | - | - | 1 | - | - | - | - |
| 12/21 | at CAR | 1 | 1 | 2 | 2 | 0 | - | - | - | - | - | - | - | - | - | - | - |
| 12/28 | at BLT | 1 | 1 | 5 | 5 | 0 | - | - | - | - | - | - | - | - | - | - | - |
| 2014 | Totals | 16 | 16 | 66 | 55 | 11 | 0.0 | 0.0 | 4 | 34 | 30 | 0 | 18 | 0 | 0 | 0 | 0 |



2013 CLEVELAND BROWNS

| Date | Орр | GP | GS | TT | S | Α | Sk | Yds | Int | Yds | Lg | TD | PD | FF | FR | Yds | TD |
|-------|--------|----|----|----|----|----|-----|-----|-----|-----|----|----|----|----|----|-----|----|
| 9/8 | MIA | 1 | 0 | 7 | 7 | 0 | - | - | - | - | - | - | 1 | - | - | - | - |
| 9/15 | at BLT | 1 | 1 | 9 | 9 | 0 | - | - | - | - | - | - | 1 | - | - | - | - |
| 9/22 | at MIN | 1 | 1 | 6 | 3 | 3 | - | - | - | - | - | - | 2 | - | - | - | - |
| 9/29 | CIN | 1 | 1 | 3 | 2 | 1 | - | - | 1 | 5 | 5 | 0 | 3 | - | - | - | - |
| 10/3 | BUF | 1 | 1 | 7 | 6 | 1 | 1.0 | 1.0 | - | - | - | - | 3 | - | - | - | - |
| 10/13 | DET | 1 | 1 | 5 | 4 | 1 | - | - | - | - | - | - | 4 | - | - | - | - |
| 10/20 | at GB | 1 | 1 | 3 | 2 | 1 | - | - | - | - | - | - | - | - | - | - | - |
| 10/27 | at KC | 1 | 1 | 5 | 4 | 1 | - | - | - | - | - | - | 2 | - | - | - | - |
| 11/3 | BLT | 1 | 1 | 4 | 3 | 1 | - | - | - | - | - | - | 1 | - | - | - | - |
| 11/17 | at CIN | 1 | 1 | 4 | 4 | 0 | - | - | - | - | - | - | 1 | - | - | - | - |
| 11/24 | PIT | 1 | 1 | 5 | 5 | 0 | - | - | - | - | - | - | 1 | - | - | - | - |
| 12/1 | JAX | 1 | 1 | 5 | 4 | 1 | - | - | - | - | - | - | 3 | - | - | - | - |
| 12/8 | at NE | 1 | 1 | 3 | 2 | 1 | - | - | - | - | - | - | - | - | - | - | - |
| 12/15 | CHI | 1 | 1 | 4 | 3 | 1 | - | - | - | - | - | - | 1 | - | - | - | - |
| 12/22 | at NYJ | 1 | 1 | 4 | 4 | 0 | - | - | - | - | - | - | - | - | - | - | - |
| 12/29 | at PIT | 1 | 1 | 1 | 1 | 0 | - | - | - | - | - | - | - | - | - | - | - |
| 2013 | Totals | 16 | 15 | 75 | 63 | 12 | 1.0 | 1.0 | 1 | 5 | 5 | 0 | 23 | 0 | 0 | 0 | 0 |
| | | | | | | | | | | | | | | | | | |

2012 CLEVELAND BROWNS

| Date | Орр | GP | GS | TT | S | Α | Sk | Yds | Int | Yds | Lg | TD | PD | FF | FR | Yds | TD |
|-------|--------|----|----|----|----|---|-----|-----|-----|-----|----|----|----|----|----|-----|----|
| 9/9 | PHI | 1 | 0 | 7 | 7 | 0 | - | - | - | - | - | - | 1 | - | - | - | - |
| 9/16 | at CIN | 1 | 1 | 7 | 7 | 0 | - | - | - | - | - | - | - | - | - | - | - |
| 9/23 | BUF | 1 | 1 | 4 | 4 | 0 | - | - | - | - | - | - | 1 | - | - | - | - |
| 9/27 | at BLT | 1 | 0 | 2 | 2 | 0 | - | - | - | - | - | - | 2 | - | - | - | - |
| 10/7 | at NYG | 1 | 0 | 6 | 6 | 0 | - | - | - | - | - | - | 3 | - | - | - | - |
| 10/14 | CIN | 1 | 0 | 10 | 8 | 2 | - | - | - | - | - | - | - | - | - | - | - |
| 10/21 | at IND | 1 | 0 | 7 | 6 | 1 | - | - | - | - | - | - | - | - | - | - | - |
| 10/28 | SD | 1 | 0 | 2 | 2 | 0 | - | - | - | - | - | - | 1 | - | - | - | - |
| 11/4 | BLT | 1 | 0 | 3 | 3 | 0 | - | - | - | - | - | - | - | - | - | - | - |
| 11/18 | at DAL | 1 | 1 | 8 | 6 | 2 | - | - | - | - | - | - | 1 | - | - | - | - |
| 11/25 | PIT | 1 | 1 | 3 | 1 | 2 | - | - | - | - | - | - | - | - | 1 | 0 | 0 |
| 12/2 | at OAK | 1 | 0 | 3 | 3 | 0 | - | - | - | - | - | - | 2 | - | - | - | - |
| 12/9 | KC | 1 | 0 | 1 | 1 | 0 | - | - | - | - | - | - | - | - | - | - | - |
| 12/16 | WAS | 1 | 0 | 0 | 0 | 0 | - | - | - | - | - | - | - | - | - | - | - |
| 12/23 | at DEN | 1 | 1 | 9 | 8 | 1 | - | - | - | - | - | - | - | - | - | - | - |
| 12/30 | at PIT | 1 | 1 | 1 | 1 | 0 | - | - | - | - | - | - | - | - | - | - | - |
| 2012 | Totals | 16 | 6 | 73 | 65 | 8 | 0.0 | 0.0 | 0 | 0 | 0 | 0 | 11 | 0 | 1 | 0 | 0 |



2011 CLEVELAND BROWNS

| Date | Орр | GP | GS | TT | S | Α | Sk | Yds | Int | Yds | Lg | TD | PD | FF | FR | Yds | TD |
|-------|--------|----|----|----|---|---|-----|-----|-----|-----|----|----|----|----|----|-----|----|
| 9/11 | CIN | 1 | 0 | - | - | - | - | - | - | - | - | - | - | - | - | - | - |
| 9/18 | at IND | 1 | 0 | - | - | - | - | - | - | - | - | - | - | - | - | - | - |
| 9/25 | MIA | 1 | 0 | - | - | - | - | - | - | - | - | - | - | - | - | - | - |
| 10/2 | TEN | 1 | 0 | - | - | - | - | - | - | - | - | - | - | - | - | - | - |
| 10/16 | at OAK | 1 | 0 | - | - | - | - | - | - | - | - | - | - | - | - | - | - |
| 10/23 | SEA | 1 | 0 | 1 | 1 | 0 | - | - | - | - | - | - | - | - | - | - | - |
| 10/30 | at SF | 1 | 0 | 1 | 1 | 0 | - | - | - | - | - | - | - | - | - | - | - |
| 11/6 | at HST | 1 | 0 | 2 | 1 | 1 | - | - | - | - | - | - | - | - | - | - | - |
| 11/13 | SL | 1 | 0 | 1 | 1 | 0 | - | - | - | - | - | - | - | - | - | - | - |
| 11/20 | JAX | 1 | 0 | - | - | - | - | - | - | - | - | - | - | - | - | - | - |
| 11/27 | at CIN | 1 | 0 | - | - | - | - | - | - | - | - | - | - | - | - | - | - |
| 12/4 | BLT | 1 | 0 | - | - | - | - | - | - | - | - | - | - | - | - | - | - |
| 12/8 | at PIT | 1 | 0 | - | - | - | - | - | - | - | - | - | - | - | - | - | - |
| 12/18 | at ARZ | 1 | 0 | 1 | 1 | 0 | - | - | 1 | 5 | 5 | 0 | 1 | - | - | - | - |
| 12/24 | at BLT | 1 | 0 | 1 | 1 | 0 | - | - | - | - | - | - | - | - | - | - | - |
| 1/1 | PIT | 1 | 0 | 3 | 2 | 1 | - | - | - | - | - | - | 1 | - | - | - | - |
| 2011 | Totals | 16 | 0 | 10 | 8 | 2 | 0.0 | 0.0 | 1 | 5 | 5 | 0 | 2 | 0 | 0 | 0 | 0 |

CAREER INTERCEPTIONS

| Date | Орр | Qtr | Dwn | Last LOS | Quarterback | Target | Yds |
|----------|-------------|-----|-----|----------|--------------------|---------------------|-----|
| 12/18/11 | CLV at ARZ | 3 | 2 | CLV 29 | John Skelton | WR Early Doucet | 5 |
| 09/29/13 | CLV vs. CIN | 4 | 2 | CIN 32 | Andy Dalton | TE Tyler Eifert | 5 |
| 10/12/14 | CLV vs. PIT | 3 | 1 | PIT 33 | Ben Roethlisberger | TE Health Miller | -2 |
| 10/19/14 | CLV at JAX | 3 | 3 | CLV 14 | Blake Bortles | WR Cecil Shorts III | 6 |
| 11/06/14 | CLV at CIN | 4 | 3 | CLV 34 | Andy Dalton | WR Greg Little | 30 |
| 11/06/14 | CLV at CIN | 4 | 3 | CIN 29 | Andy Dalton | WR James Wright | 0 |
| 12/13/15 | NYJ vs. TEN | 2 | 3 | TEN 44 | Marcus Mariota | WR Dexter McCluster | -2 |
| 12/23/16 | NYJ vs. BLT | 3 | 2 | BLT 39 | Joe Flacco | WR Breshad Perriman | 51 |
| 10/15/17 | NYJ vs. NE | 2 | 2 | NE 21 | Tom Brady | WR Phillip Dorsett | 0 |

CAREER SACKS

| Date | Орр | Qtr | Dwn | Last LOS | Quarterback | Shared | Yds |
|----------|-------------|-----|-----|----------|----------------|--------|-----|
| 10/03/13 | CLV vs. BUF | 3 | 2 | CLV 26 | E.J. Manuel | - | 1 |
| 10/02/16 | NYJ vs. SEA | 4 | 3 | NYJ 21 | Russell Wilson | - | 14 |
| 09/24/17 | NYJ vs. MIA | 4 | 3 | 50 | Jay Cutler | - | 12 |

CAREER FUMBLES

| Date | Орр | Qtr | Dwn | Last LOS | Fumbled | Forced | Recovered | Yds |
|----------|-------------|-----|-----|----------|-----------------------|-----------------|------------|-----|
| 11/25/12 | CLV vs. PIT | 2 | 3 | PIT 5 | RB Isaac Redman | DE Juqua Parker | Skrine | 0 |
| 09/17/17 | NYJ at OAK | 4 | 2 | NYJ 35 | RB DeAndre Washington | Skrine | Washington | 0 |
| 12/17/17 | NYJ at NO | 4 | 3 | NYJ 31 | WR Brandon Coleman | Skrine | Skrine | 8 |



• Fourth-year tight end who was originally drafted as a wide receiver in the seventh round by JAX (2015) before changing positions prior to the 2016 season... Has appeared in 30 games (two starts), posting totals of 18 receptions for 192 yards, while adding two special teams tackles.

• Last season (2017), signed prior to the start of the regular season and saw action in 11 games (one start), registering eight receptions for 82 yards with a career-long 35 - yard catch...Spent three weeks as a member of the KC practice squad (Weeks Five through Seven) between Jets stints.

| | | | | | REEF | R STA | TIST | IICS |
|-------|-----------|----|----|-----|------|-------|------|-------------|
| Year | Team | GP | GS | Rec | Yds | Avg | Lg | TD |
| 2015 | JAX | 9 | 0 | 0 | 0 | 0.0 | 0 | 0 |
| 2016 | JAX | 10 | 1 | 12 | 110 | 9.2 | 17 | 0 |
| 2017 | Jets | 11 | 1 | 6 | 82 | 13.7 | 35 | 0 |
| Caree | er Totals | 30 | 2 | 18 | 192 | 10.7 | 35 | 0 |

ADDITIONAL STATISTICS

Special Teams Tackles: 1 (Career): 1 (2017)

OFF THE FIELD

• Majored in health studies and physical education.

BEFORE THE NFL

• Started all 43 games played during his four-year career at Monmouth, totaling 202 receptions for 2,610 yards and 22 touchdowns...Finished his career as Monmouth's all-time leader in receptions, and in the top three in receiving yards and touchdowns... As a senior, started all 11 games, tallying 55 receptions for 905 yards and six touchdowns.

| | | CAREE | R BESTS |
|-------------------|-----|-------------------|----------|
| Category | No. | Орр | Date |
| Receptions | 5 | twice, last at NE | 12/31/17 |
| Receiving Yards | 74 | at NE | 12/31/17 |
| Longest Reception | 35 | at NE | 12/31/17 |

@Neal_Sterling

O @Neal_Sterling

SEASON-BY-SEASON REVIEW

2017 NEW YORK JETS

Signed prior to the start of the regular season and saw action in 11 games (one start), registering eight receptions for 82 yards with a career-long 35 yard catch...Spent three weeks as a member of the KC practice squad (Weeks Five through Seven) between Jets stints. **SEASON HIGHLIGHTS: (12/31 at NE)**...Recorded a career-long reception of 35 yards while tying his career-high with five catches and a career-best 74 receiving yards. **(9/17 vs. OAK)**...Made his Jets debut, hauling in one reception for eight yards.

2016 JAX

(GP|GS|DNP|IA): 10|1|0|6

(GP|GS|DNP|IA): 11|1|1|1

FOLLOW NEAL

Saw action in 10 games (one start), hauling in 12 receptions for 110 yards. **SEASON HIGHLIGHTS: (12/11 vs. MIN)**...Made his first career start, catching three passes for 27 yards. (12/4 vs. DEN)...Recorded a team high, while establishing a career best with five receptions for 43 yards. **(10/2 vs IND)**...Reeled in his first career catch for 10 yards.

2015 JAX

(GP|GS|DNP|IA): 9|0|0|1

As a rookie, spent the first six weeks on the practice squad before joining the active roster...Appeared on special teams for the final nine games of the season, recording one special teams tackle.

CAREER TRANSACTIONS

- 01/02/18, NYJ, Signed, Reserve/Future
- 09/04/17, NYJ, Signed to Practice Squad
- 09/02/17, MIN, Waived
- 03/30/17, MIN, Signed
- 08/30/16, MIN, Waived
- 01/23/16, MIN, Signed, Reserve/Future
- 08/26/13, NYG, Waived
- 08/21/13, NYG, Signed
- 08/18/13, BUF, Waived
- 08/03/13, BUF, Signed
- 07/19/13, GB, Waived
- 06/11/13, GB, Signed
- 05/28/13, MIA, Waived
- 05/03/13, MIA, Signed, Undrafted FA

NEAL STERLING



| | | | | 2017 | NEV | N YO | RK J | ETS |
|-------|-------------|-----|-------|-------|-----|------|------|-----|
| Date | Орр | GP | GS | Rec | Yds | Avg | Lg | TD |
| 9/10 | NYJ at BUF | INA | CTIVE | | | | | |
| 9/17 | NYJ at OAK | 1 | 0 | 1 | 8 | 8.0 | 8 | 0 |
| 9/24 | NYJ vs. MIA | 1 | 0 | - | - | - | - | - |
| 10/1 | NYJ vs. JAX | 1 | 0 | - | - | - | - | - |
| 10/8 | KC at HST | PRA | CTICE | SQUAD | | | | |
| 10/15 | KC vs. PIT | PRA | CTICE | SQUAD | | | | |
| 10/19 | KC at OAK | PRA | CTICE | SQUAD | | | | |
| 10/29 | NYJ vs. ATL | DID | NOT F | PLAY | | | | |
| 11/2 | NYJ vs. BUF | 1 | 0 | - | - | - | - | - |
| 11/12 | NYJ at TB | 1 | 0 | - | - | - | - | - |
| 11/26 | NYJ vs. CAR | 1 | 0 | - | - | - | - | - |
| 12/3 | NYJ vs. KC | 1 | 0 | - | - | - | - | - |
| 12/10 | NYJ at DEN | 1 | 0 | - | - | - | - | - |
| 12/17 | NYJ at NO | 1 | 1 | - | - | - | - | - |
| 12/24 | NYJ vs. LAC | 1 | 0 | - | - | - | - | - |
| 12/31 | NYJ at NE | 1 | 0 | 5 | 74 | 14.8 | 35 | 0 |
| 2017 | Totals | 11 | 1 | 6 | 82 | 13.7 | 35 | 0 |

2016 JACKSONVILLE JAGUARS

| | _ | _ | _ | _ | _ | _ | _ | _ |
|-------|--------|----|--------|-----|-----|------|----|----|
| Date | Орр | GF | ° GS | Rec | Yds | Avg | Lg | TD |
| 9/11 | GB | 1 | 0 | - | - | - | - | - |
| 9/18 | at SD | 1 | 0 | - | - | - | - | - |
| 9/25 | BLT | 1 | 0 | - | - | - | - | - |
| 10/2 | IND | 1 | 0 | 1 | 10 | 10.0 | 10 | 0 |
| 10/16 | at CHI | IN | ACTIVE | | | | | |
| 10/23 | OAK | IN | ACTIVE | | | | | |
| 10/27 | at TEN | IN | ACTIVE | | | | | |
| 11/6 | at KC | IN | ACTIVE | | | | | |
| 11/13 | HST | 1 | 0 | - | - | - | - | - |
| 11/20 | at DET | 1 | 0 | - | - | - | - | - |
| 11/27 | at BUF | 1 | 0 | 2 | 16 | 8.0 | 10 | 0 |
| 12/4 | DEN | 1 | 0 | 5 | 43 | 8.6 | 17 | 0 |
| 12/11 | MIN | 1 | 1 | 3 | 27 | 9.0 | 13 | 0 |
| 12/18 | at HST | 1 | 0 | 1 | 14 | 14.0 | 14 | 0 |
| 12/24 | TEN | IN | ACTIVE | | | | | |
| 1/1 | at IND | IN | ACTIVE | | | | | |
| 2016 | Totals | 10 |) 1 | 12 | 110 | 9.2 | 17 | 0 |

2015 JACKSONVILLE JAGUARS

| Date | Орр | GP | GS | Rec | Yds | Avg | Lg | TD |
|-------|--------|-----|-------|-------|-----|-----|----|----|
| 9/13 | CAR | PRA | CTICE | SQUAD | | | | |
| 9/20 | MIA | PRA | CTICE | SQUAD | | | | |
| 9/27 | at NE | PRA | CTICE | SQUAD | | | | |
| 10/4 | at IND | PRA | CTICE | SQUAD | | | | |
| 10/11 | at TB | PRA | CTICE | SQUAD | | | | |
| 10/18 | HST | PRA | CTICE | SQUAD | | | | |
| 10/25 | BUF | 1 | 0 | - | - | - | - | - |
| 11/8 | at NYJ | 1 | 0 | - | - | - | - | - |
| 11/15 | at BLT | 1 | 0 | - | - | - | - | - |
| 11/19 | TEN | 1 | 0 | - | - | - | - | - |
| 11/29 | SD | INA | CTIVE | | | | | |
| 12/6 | at TEN | 1 | 0 | - | - | - | - | - |
| 12/13 | IND | 1 | 0 | - | - | - | - | - |
| 12/20 | ATL | 1 | 0 | - | - | - | - | - |
| 12/27 | at NO | 1 | 0 | - | - | - | - | - |
| 1/3 | at HST | 1 | 0 | - | - | - | - | - |
| 2015 | Totals | 9 | 0 | 0 | 0 | 0.0 | 0 | 0 |





HEIGHT: 5-11 » WEIGHT: 204 » AGE: 24 (as of opening weekend) W HOW ACQUIRED: Drafted (Round 3, Pick 79), 2017 » NFL EXP: 2nd • JETS: 2nd HOMETOWN: Fultondale, AL » HIGH SCHOOL: Fultondale (AL) » COLLEGE: Alabama

PRO CAREER

• Second-year wide receiver who was selected by the Jets in the third round of the 2017 NFL Draft....Appeared in 15 games including two starts, recording six receptions for 82 yards.... Contributed on special teams with 173 kick return yards and six special teams tackles.

SEASON-BY-SEASON REVIEW

2017 NEW YORK JETS

(GP|GS|DNP|IA): 15|2|0|1

Appeared in 15 games (two starts), recording six receptions for 82 yards...Contributed on special teams with 173 kick return yards and six special teams tackles. **SEASON HIGHLIGHTS: (12/31 at NE)**...Recorded a season-long 46-yard reception in the final game of the season. **(10/1 vs. JAX)**...In his first time returning a kick return, he returned one kick for a career high 32 yards. **(9/10 at BUF)**...Recorded 10 receiving yards on two receptions in his NFL debut.

CAREER TRANSACTIONS

- 09/01/18, NYJ, Reserve/Suspended
- 04/28/17, NYJ, D3 [79]

BEFORE THE NFL

• Appeared in 40 games (29 starts) over three years at Alabama... Finished with 129 receptions for 1,713 yards and 12 touchdowns... Also recorded 13 rushes for 82 yards, completed two passes for 36 yards, and returned 10 kickoffs for 191 yards...Member of Alabama's national championship team as a sophomore in 2015 and three-time SEC champion in his three seasons playing with the Crimson Tide.

• As a junior, started all 12 games in which he appeared, missing three due to an injury, and led the Crimson Tide's wide receiving group on way to being named a first-team All-SEC selection as a junior...Caught eight touchdown passes to lead all Alabama receivers and accumulated a team-high 864 receiving yards on 54 catches to rank second in receptions...Also rushed eight times for 68 yards and added two pass attempts that he completed for 12 and 24 yards.

• Ranked the No. 3 athlete nationally by Rivals.com and No. 66 in the Rivals100 while being listed as the No. 4 player in Alabama... First-team small school All-American as an all-purpose player by MaxPreps and a second-team selection on the overall All-America team at defensive back as a senior in 2012...Named the Birmingham News Player of the Year in 2012 as well as a 2A All-State selection and Back of the Year by the Alabama Sports Writers Association after scoring 52 total touchdowns...Rushed for 1,923 yards as a senior in 2012 after totaling 2,188 on the ground in 2011...Earned 2011 Alabama Sports Writers Associated first team 2A All-State honors as a junior... Finished his career at Fultondale (AL) HS with 138 total touchdowns. FOLLOW Ardarius

@neversleepon13

) @ardarius_ala_stewart

| | | | | CA | REEI | R STA | TIS | FICS |
|-------|----------|----|----|-----|------|-------|-----|-------------|
| Year | Team | GP | GS | Rec | Yds | Avg | Lg | TD |
| 2017 | Jets | 15 | 2 | 6 | 82 | 13.7 | 46 | 0 |
| Caree | r Totals | 15 | 2 | 6 | 82 | 13.7 | 46 | 0 |

ADDITIONAL STATISTICS

Special Teams Tackles: 6 (Career); 6 (2017)

OFF THE FIELD

• Participated in the Jets PLAY 60 Character Camp, where Jets rookies taught young fans the value of good character.

• Surprised his high school and donated over \$15,000 for new equipment, including new helmets.

• Participated in the AHJWO Military Family Appreciation, where Jets players and AHJWO members host spouses and children of military personnel serving abroad.

| | | | | 2017 | NEV | V YO | RK J | ETS |
|-------|--------|-----|-------|------|-----|------|------|-----|
| Date | Орр | GP | GS | Rec | Yds | Avg | Lg | TD |
| 9/10 | at BUF | 1 | 1 | 2 | 10 | 5.0 | 8 | 0 |
| 9/17 | at OAK | 1 | 0 | - | - | - | - | - |
| 9/24 | MIA | 1 | 0 | 1 | 24 | 24.0 | 24 | 0 |
| 10/1 | JAX | 1 | 0 | - | - | - | - | - |
| 10/8 | at CLV | 1 | 0 | - | - | - | - | - |
| 10/15 | NE | 1 | 0 | 1 | 2 | 2.0 | 2 | 0 |
| 10/22 | at MIA | 1 | 0 | - | - | - | - | - |
| 10/29 | ATL | INA | CTIVE | | | | | |
| 11/2 | BUF | 1 | 0 | - | - | - | - | - |
| 11/12 | at TB | 1 | 0 | 1 | 0 | 0.0 | 0 | 0 |
| 11/26 | CAR | 1 | 0 | - | - | - | - | - |
| 12/3 | KC | 1 | 1 | - | - | - | - | - |
| 12/10 | at DEN | 1 | 0 | - | - | - | - | - |
| 12/17 | at NO | 1 | 0 | - | - | - | - | - |
| 12/24 | LAC | 1 | 0 | - | - | - | - | - |
| 12/31 | at NE | 1 | 0 | 1 | 46 | 46.0 | 46 | 0 |
| 2017 | Totals | 15 | 2 | 6 | 82 | 13.7 | 46 | 0 |



HOMETOWN: Detroit, MI » HIGH SCHOOL: Renaissance (MI) » COLLEGE: Michigan State

PRO CAREER

• Third-year fullback who joined the Jets as an undrafted free agent defensive lineman (2016)...Has appeared in 17 games (five starts), making the transition from defensive line to fullback last season (2017)...For his career, he has registered two carries for one yard and caught six passes for 43 yards...Produced five tackles on defense (all during his rookie season) and six on special teams.

• Last season (2017), made the transition from defensive line to fullback after spending the first week on the practice squad...Saw action in 14 games (four starts), gaining 43 yards on six receptions and one yard on two carries.

• Recognized by his teammates and the training staff as the 2017 recipient of the Ed Block Courage Award, becoming the first fullback in franchise history to win the award.

CAREER TRANSACTIONS

- 09/16/17, NYJ, Signed from Practice Squad
- 09/03/17, NYJ, Signed, Practice Squad
- 09/02/17, NYJ, Waived
- 09/29/16, NYJ, IR
- 05/06/16, NYJ, Signed, Undrafted FA

OFF THE FIELD

- Earned his bachelor's degree in Sociology in December 2015.
- Participated the American Heart Association's PLAY 60 event at the Atlantic Health Jets Training Center.

FOLLOW LAWRENCE

@LawrenceLThomas

2017 NEW YORK JETS

| | | CAREE | R BESTS |
|-----------------|-----|-------------------|----------|
| Category | No. | Орр | Date |
| Carries | 1 | twice, last at NO | 12/17/17 |
| Rush Yards | 1 | at NO | 12/17/17 |
| Receptions | 2 | vs. ATL | 10/29/17 |
| Receiving Yards | 15 | vs. MIA | 09/24/17 |
| Touches | 3 | vs. ATL | 10/29/17 |
| Scrimmage Yards | 15 | vs. MIA | 09/24/17 |
| Tackles | 4 | vs. CIN | 09/11/16 |

(GPIGSIDNPIIA): 14141011

SEASON-BY-SEASON REVIEW

After beginning the season on the practice squad, joined the active roster prior to Week Two, appearing in 14 games (four starts)...Made the transition from defensive line to fullback, switching numbers from 97 to 44 in seeing snaps on offense, defense and special teams all season...Posted two carries for one yard and six receptions for 43 yards, the first offensive statistics of his career...Added four special teams tackles.**SEASON HIGHLIGHTS:** (12/24 vs. LAC)...Blocked as part of a rushing offense that saw RB Bilal Powell gain 145 yards rushing, including carries of 57 and 41 yards, the first time in his

CAREER STATISTICS

| | | | | Rushing | | | | | Receiving | | | | |
|--------|--------|----|----|---------|-----|-----|----|----|-----------|-----|-----|----|----|
| _ | | | | - | | | | | | | | | |
| Year 1 | leam | GP | GS | Rush | Yds | Avg | Lg | TD | Rec | Yds | Avg | Lg | TD |
| 2016 J | lets | 3 | 1 | - | - | - | - | - | - | - | - | - | - |
| 2017 J | lets | 14 | 4 | 2 | 1 | 0.5 | 1 | 0 | 6 | 43 | 7.2 | 15 | 0 |
| Career | Totals | 17 | 5 | 2 | 1 | 0.5 | 1 | 0 | 6 | 43 | 7.2 | 15 | 0 |

ADDITIONAL STATISTICS

Defensive Tackles: 5 (Career); 5 (2016) **Special Teams Tackles:** 6 (Career); 4 (2017), 2 (2016)

205

AWRENCE THOMAS

BEFORE THE NFI

career he posted multiple 40+ yard runs. (11/2 vs. BUF)...Helped pave the way as part of a rushing offense that produced 194 yards and three touchdowns on the ground...Assisted both Powell and RB Matt Forté in producing at least 70 yards rushing apiece, while Forté also scored twice. (10/1 vs. JAX)...Saw action on all three phases (offense, defense and special teams) in the overtime victory...Helped block for a Jets rushing offense that compiled 256 yards on 32 rushing attempts (8.0 avg.), marking the most rushing yards by the Jets since 12/01/14 vs. MIA. (9/24 vs. MIA) ... Saw first action on offense, as he began the transition to fullback...Recorded a 15-yard reception on third-and-one, the first reception of his career and became the first Jets defensive player with a reception since CB Antonio Cromartie hauled in a pass at JAX (12/09/12).

2016 NEW YORK JETS

(GP|GS|DNP|IA): 3|1|0|0

Appeared in three games (one start) and registered five tackles before being placed on injured reserve (9/29). SEASON HIGHLIGHTS: (9/11 vs. CIN)...Started in his NFL debut, recording four tackles on defense and one on special teams.

• Played in 47 career games and finished his career with 27 consecutive starts at Michigan State...Transitioned from fullback and linebacker to defensive line...As a senior, started all 14 games (13 at areer-high 38 tackles (including a career-best 5.0 for losses and 3.0 sacks)...Ranked third on the team with a career-high six passes defensed...Honorable mention All-Big Ten (coaches)...Named the team's recipient of the Up Front Award (Outstanding Lineman: Defense) and the Danziger Award (Outstanding Detroit Area Player: Defense)...Helped Michigan State earn a Big Ten Championship and a final four spot in the College Football Playoff.

 As a senior at Renaissance (MI) HS, named SuperPrep's Midwest Defensive Player of the Year and rated the region's No. 2 prospect overall...Listed among the country's top linebackers by SuperPrep (No. 3) and CollegeFootballNews.com (No. 8)...Ranked among the nation's top inside linebackers by MaxPreps (No. 1), Rivals.com (No. 5) and Scouts, Inc. (No. 8)...Named high school finalist for the 2010 Butkus Award...Recorded 85 tackles, 9.0 sacks and four forced fumbles his senior season.

2017 NEW YORK JETS

| | | | | Rushing | | | | | Receiving | J | | | |
|-------|--------|-------|------------|---------|-----|-----|----|----|-----------|-----|------|----|----|
| Date | Орр | GP | GS | Rush | Yds | Avg | Lg | TD | Rec | Yds | Avg | Lg | TD |
| 9/10 | at BUF | PRAC | TICE SQUAD |) | | | | | | | | | |
| 9/17 | at OAK | 1 | 0 | - | - | - | - | - | - | - | - | - | - |
| 9/24 | MIA | 1 | 0 | - | - | - | - | - | 1 | 15 | 15.0 | 15 | 0 |
| 10/1 | JAX | 1 | 0 | - | - | - | - | - | - | - | - | - | - |
| 10/8 | at CLV | 1 | 0 | - | - | - | - | - | - | - | - | - | - |
| 10/15 | NE | 1 | 0 | - | - | - | - | - | 1 | 5 | 5.0 | 5 | 0 |
| 10/22 | at MIA | 1 | 0 | - | - | - | - | - | - | - | - | - | - |
| 10/29 | ATL | 1 | 0 | 1 | 0 | 0.0 | 0 | 0 | 2 | 11 | 5.5 | 8 | 0 |
| 11/2 | BUF | INACT | IVE | | | | | | | | | | |
| 11/12 | at TB | 1 | 1 | - | - | - | - | - | - | - | - | - | - |
| 11/26 | CAR | 1 | 1 | - | - | - | - | - | 1 | 5 | 5.0 | 5 | - |
| 12/3 | KC | 1 | 0 | - | - | - | - | - | - | - | - | - | - |
| 12/10 | at DEN | 1 | 1 | - | - | - | - | - | 1 | 7 | 7.0 | 7 | 0 |
| 12/17 | at NO | 1 | 0 | 1 | 1 | 1.0 | 1 | 0 | - | - | - | - | - |
| 12/24 | LAC | 1 | 1 | - | - | - | - | - | - | - | - | - | - |
| 12/31 | at NE | 1 | 0 | - | - | - | - | - | - | - | - | - | - |
| 2017 | Totals | 14 | 4 | 2 | 1 | 0.5 | 1 | 0 | 6 | 43 | 7.2 | 15 | 0 |

| | | | | | | | | | | | | | 201 | 16 NE | W YO | DRK J | ETS |
|------|--------|-----|--------|---------|-------|--------|----------|-----|-----|-----|----|----|-----|-------|------|-------|-----|
| Date | Орр | GP | GS | TT | S | Α | Sk | Yds | Int | Yds | Lg | TD | PD | FF | FR | Yds | TD |
| 9/11 | CIN | 1 | 1 | 4 | 2 | 2 | - | - | - | - | - | - | - | - | - | - | - |
| 9/15 | at BUF | 1 | 0 | - | - | - | - | - | - | - | - | - | - | - | - | - | - |
| 9/25 | at KC | 1 | 0 | 1 | 1 | 0 | - | - | - | - | - | - | - | - | - | - | - |
| 10/2 | SEA | PLA | CED OI | N INJUF | RED R | ESERVI | E (9/29) | | | | | | | | | | |
| 2016 | Totals | 3 | 1 | 5 | 3 | 2 | 0.0 | 0.0 | 0 | 0 | 0 | 0 | 0 | 0 | 0 | 0 | 0 |



HOMETOWN: Klein, TX >>> HIGH SCHOOL: Klein (TX) >>>> COLLEGE: UTEP

PRO CAREER

• Third-year tight end who joined the Jets after signing from the HST practice squad (2016)...Entered the league as an undrafted free agent (2015), spending time on the HST practice squad for a season and a half...Has appeared in 21 career games, all for the Jets, making 17 starts and catching seven passes for 111 yards and a touchdown.

• Last season (2017), his first full season with the Jets, produced career bests in games played (14), games started (12) as well as all eight career receptions for 121 yards and his first touchdown...Four of eight receptions were for at least 20 yards...Served as the team's long snapper following an injury to Thomas Hennessy at DEN (12/10/17).

SEASON-BY-SEASON REVIEW

2017 NEW YORK JETS

(GP|GS|DNP|IA): 14|12|0|2

In his second season with the Jets, and first full season, established career numbers in games played (14), games started (12), while logging his first receptions in the NFL, finishing the season with eight catches for 121 yards and a touchdown...Recorded four receptions of 20+ yards, while his 15.1 yards per catch ranked seventh among tight ends with at least five receptions. **SEASON HIGHLIGHTS: (12/10 at DEN)**...Served as the team's long snapper for seven-of-eight punts following an injury to Thomas Hennessy. **(10/29 vs. ATL)**...Capped the game's opening drive with a 20-yard touchdown reception, the first touchdown of his career. **(10/8 at CLV)**...Recorded a career-long reception of 34 yards on third-and-two in the fourth quarter to keep a touchdown drive alive. **(10/1 vs. JAX)**...Helped block for a running back tandem that compiled 256 yards rushing, the most by the Jets since (12/01/14). **(9/10 at BUF)**...Recorded his first career reception for 25 yards.

2016 NEW YORK JETS

(GP|GS|DNP|IA): 7|5|0|1

Started in five-of-seven games he appeared in after signing with the Jets (11/6) off the HST practice squad. **SEASON HIGHLIGHTS: (11/13 vs. LA)**...Made his first career NFL start when the offense opened with two tight ends.

2015 HST

Spent the season as a member of the practice squad.

| | | | | CAF | REEF | R STA | TIST | ICS |
|-------|-----------|----|----|-----|------|-------|------|-----|
| Year | Team | GP | GS | Rec | Yds | Avg | Lg | TD |
| 2016 | HST Jets | 7 | 5 | 0 | 0 | 0.0 | 0 | 0 |
| 2017 | Jets | 14 | 12 | 8 | 121 | 15.1 | 34 | 1 |
| Caree | er Totals | 21 | 17 | 8 | 121 | 15.1 | 34 | 1 |

BEFORE THE NFL

• Played four seasons at the University of Texas at El Paso, appearing in 45 career games (31 starts)...Finished his college career with 59 catches for 547 yards (9.3 avg.) and four touchdowns.

• Started 11 games as a senior (2014) and was named All-Conference USA honorable mention for the third time in four years as well as to the midseason John Mackey Watch List.

OFF THE FIELD

- Graduated with degrees in finance and management from UTEP.
- Three-year starter in basketball at Klein (TX) HS.

• Involved in the NFL PLAY 60 Wrap Up event throughout local middle schools, which benefited the American Heart Association.

• High school mission trips every summer.

CAREER TRANSACTIONS

- 11/06/16, NYJ, Signed from HST Practice Squad
- 09/04/16, HST, Signed to Practice Squad
- 09/03/16, HST, Waived
- 01/11/16, HST, Signed, Reserve/Future
- 09/07/15, HST, Signed, Practice Squad
- 09/05/15, PHI, Waived
- 05/08/15, PHI, Signed, Undrafted FA

ERIC TOMLINSON

| | | | 20 |)17 H | 0US | TON | TEX | ANS |
|-------|--------|-----|-------|-------|-----|------|-----|-----|
| Date | Орр | GP | GS | Rec | Yds | Avg | Lg | TD |
| 9/10 | at BUF | 1 | 1 | 2 | 25 | 12.5 | 25 | 0 |
| 9/17 | at OAK | INA | CTIVE | | | | | |
| 9/24 | MIA | INA | CTIVE | | | | | |
| 10/1 | JAX | 1 | 1 | - | - | - | - | - |
| 10/8 | at CLV | 1 | 1 | 1 | 34 | 34.0 | 34 | 0 |
| 10/15 | NE | 1 | 1 | - | - | - | - | - |
| 10/22 | at MIA | 1 | 0 | 1 | 26 | 26.0 | 26 | 0 |
| 10/29 | ATL | 1 | 1 | 1 | 20 | 20.0 | 20t | 1 |
| 11/2 | BUF | 1 | 1 | 1 | 6 | 6.0 | 6 | 0 |
| 11/12 | at TB | 1 | 1 | - | - | - | - | - |
| 11/26 | CAR | 1 | 1 | - | - | - | - | - |
| 12/3 | KC | 1 | 1 | - | - | - | - | - |
| 12/10 | at DEN | 1 | 0 | - | - | - | - | - |
| 12/17 | at NO | 1 | 1 | - | - | - | - | - |
| 12/24 | LAC | 1 | 1 | - | - | - | - | - |
| 12/31 | at NE | 1 | 1 | 2 | 10 | 5.0 | 6 | 0 |
| 2017 | Totals | 14 | 12 | 8 | 121 | 15.1 | 34 | 1 |

2016 HST• NEW YORK JETS

| Date | Орр | GP | GS | Rec | Yds | Avg | Lg | TD |
|-------|-------------|-----|-------|-------|-----|-----|----|----|
| 9/11 | HST vs. CHI | PRA | CTICE | SQUAD | | | | |
| 9/15 | HST vs. KC | PRA | CTICE | SQUAD | | | | |
| 9/22 | HST at NE | PRA | CTICE | SQUAD | | | | |
| 10/2 | HST vs. NE | PRA | CTICE | SQUAD | | | | |
| 10/9 | HST at MIN | PRA | CTICE | SQUAD | | | | |
| 10/16 | HST vs. IND | PRA | CTICE | SQUAD | | | | |
| 10/24 | HST at DEN | PRA | CTICE | SQUAD | | | | |
| 10/30 | HST vs. DET | PRA | CTICE | SQUAD | | | | |
| 11/6 | NYJ at MIA | INA | CTIVE | | | | | |
| 11/13 | NYJ vs. LA | 1 | 1 | - | - | - | - | - |
| 11/27 | NYJ vs. NE | 1 | 0 | - | - | - | - | - |
| 12/5 | NYJ vs. IND | 1 | 1 | - | - | - | - | - |
| 12/11 | NYJ at SF | 1 | 1 | - | - | - | - | - |
| 12/17 | NYJ vs. MIA | 1 | 0 | - | - | - | - | - |
| 12/24 | NYJ at NE | 1 | 1 | - | - | - | - | - |
| 1/1 | NYJ vs. BUF | 1 | 1 | - | - | - | - | - |
| 2016 | Totals | 7 | 5 | 0 | 0 | 0.0 | 0 | 0 |

CAREER TOUCHDOWNS

| Date | Game | Туре | Qtr | Dwn | Yds | Note |
|----------|-------------|------|-----|-----|-----|-------------|
| 10/29/17 | NYJ vs. ATL | Rec | 1 | 1 | 20 | Josh McCown |



83

| Date | Upp | GP | 65 | Kec | Yas | AVg | Lg | עו |
|-------|--------|-----|-------|-------|-----|-----|----|----|
| 9/13 | KC | PRA | CTICE | SQUAD | | | | |
| 9/20 | at CAR | PRA | CTICE | SQUAD | | | | |
| 9/27 | ТВ | PRA | CTICE | SQUAD | | | | |
| 10/4 | at ATL | PRA | CTICE | SQUAD | | | | |
| 10/8 | IND | PRA | CTICE | SQUAD | | | | |
| 10/18 | at JAX | PRA | CTICE | SQUAD | | | | |
| 10/25 | at MIA | PRA | CTICE | SQUAD | | | | |
| 11/1 | TEN | PRA | CTICE | SQUAD | | | | |
| 11/16 | at CIN | PRA | CTICE | SQUAD | | | | |
| 11/22 | NYJ | PRA | CTICE | SQUAD | | | | |
| 11/29 | NO | PRA | CTICE | SQUAD | | | | |
| 12/6 | at BUF | PRA | CTICE | SQUAD | | | | |
| 12/13 | NE | PRA | CTICE | SQUAD | | | | |
| 12/20 | at IND | PRA | CTICE | SQUAD | | | | |
| 12/27 | at TEN | PRA | CTICE | SQUAD | | | | |
| 1/3 | JAX | PRA | CTICE | SQUAD | | | | |
| 2015 | Totals | 0 | 0 | 0 | 0 | 0.0 | 0 | 0 |

C D

NEWYORKJETS.com • @NYJETS • @NYJETSPR >>>> 2018 NEW YORK JETS MEDIA GUIDE

| | | | | | WILCOX |
|--|--|---|-------------------------------|---|---|
| | | | | J_J | SAFETY |
| | | | | | |
| | | | | | 32 |
| HEIGHT: 6-0 » WE | EIGHT: 212 > | » AGE: 27 (as of ope | ning weekend) | >>> HOW ACQUIRED: Free Ag | gent, 2018 »» NFL EXP: 6th • JETS: 1st |
| | HOME | FOWN: Cairo, GA »» I | HIGH SCHOOL: | Cairo (GA) » COLLEGE: Geo | orgia Southern |
| | | EOU | LOW J.J. | 2016 DAL | (GP GS DNP IA): 13 4 0 4 |
| 9 @TheRealJJWilco | x (|) @jjwilcox_19 | | six passes defensed and the divisional round of th | ar starts), tallied 45 tackles, one interception, a forced fumbleRecorded two tackles in the playoffs. SEASON HIGHLIGHTS: (12/26 atthew Stafford pass intended for WR T.J. |
| | | PRO | CAREER | Jones to help set up a DAL | L touchdown drive. (9/25 vs. CHI) Recorded fumble late in the third quarter when WR |
| • Sixth-year safety wh selection (2013) with | DALHas | appeared in 70 re | egular-season | | led the reception, setting up a DE Tyrone |
| games (39 starts), log defensed, two forced f | | | | 2015 DAL | (GP GS DNP IA): 16 13 0 0 |
| Last season (2017), following a trade from Posted nine tackles, or | t this offsea appeared i TB prior to | son. in 12 games (one st o the start of the reg | tart) with PIT ular season | interception, four passes of HIGHLIGHTS: (11/1 vs. recovery, the result of a b | es (13 starts), recording 69 tackles, one defensed and one fumble recovery. SEASON SEA)Recorded his third career fumble blocked field goal by DAL and returned it 19 ercepted a Sam Bradford pass intended for |
| | | CAREE | R BESTS | TE Zach Ertz, returning it | 24 yards and helping to set up a touchdown |
| Category | No. | Орр | Date | drive late in the fourth qua | |
| Tackles | 15 | vs. PHI | 11/27/14 | 2014 DAL | (GP GS DNP IA): 16 16 0 0 |
| Interceptions | 1 | 6X, last at CHI | 09/24/17 | | in which he appearedRecorded a career- erceptions, five passes defensed, one forced |
| Interception Yards | 46 | vs. IND | 12/21/14 | fumble and two fumble re | ecoveries. SEASON HIGHLIGHTS: (12/21 vs. |
| Passes Defensed | 2 | vs. DET | 12/26/16 | | interception on the season when he picked |
| Forced Fumbles | 1 | 2X, last vs. CHI | 09/25/16 | | ntended for TE Coby Fleener and returned it return. (12/14 at PHI) Intercepted a Mark |
| Fumble Recoveries | 1 | 3X, last vs. SEA | 11/01/15 | Sanchez pass intended fo | or TE Zach ErtzRecorded a pass defensed |
| S | EASON- | -BY-SEASON | REVIEW | | (11/27 vs. PHI)Recorded a career-high 15 GHLIGHTS: (1/4 vs. DET)Made his playoff |
| 2017 PIT | | (GP GS DNP I | A): 12 1 0 4 | 2013 DAL | (GP GS DNP IA): 13 5 0 3 |
| Appeared in 12 games (o and a pass defensed. SE sixth career interceptio intended for TE Zach Mi | EASON HIGH n, picking of | ILIGHTS: (09/24 at Cl ff a third-down Mike | HI)Recorded | Appeared in 13 games registering 44 tackles and | (five starts) during his rookie campaign, d one pass defensed. SEASON HIGHLIGHTS: IFL Debut, recording one tackle. |

| | | | | | | | | | | | | | C | AREE | R ST | ATIS | TICS |
|-------|----------|----|----|-----|-----|----|-----|-----|-----|-----|----|----|----|------|------|------|------|
| Year | Team | GP | GS | TT | S | Α | Sk | Yds | Int | Yds | Lg | TD | PD | FF | FR | Yds | TD |
| 2013 | DAL | 13 | 5 | 44 | 31 | 13 | 0.0 | 0.0 | 0 | 0 | 0 | 0 | 1 | 0 | 0 | 0 | 0 |
| 2014 | DAL | 16 | 16 | 89 | 59 | 30 | 0.0 | 0.0 | 3 | 46 | 46 | 0 | 5 | 1 | 2 | 11 | 0 |
| 2015 | DAL | 16 | 13 | 69 | 38 | 31 | 0.0 | 0.0 | 1 | 24 | 24 | 0 | 4 | 0 | 1 | 0 | 0 |
| 2016 | DAL | 13 | 4 | 45 | 33 | 12 | 0.0 | 0.0 | 1 | 8 | 8 | 0 | 6 | 1 | 0 | 0 | 0 |
| 2017 | PIT | 12 | 1 | 12 | 9 | 3 | 0.0 | 0.0 | 1 | 0 | 0 | 0 | 1 | 0 | 0 | 0 | 0 |
| Caree | r Totals | 70 | 39 | 259 | 170 | 89 | 0.0 | 0.0 | 6 | 78 | 46 | 0 | 17 | 2 | 3 | 11 | 0 |

Special Teams Tackles: 20 (Career): 4 (2016); 8 (2015); 2 (2014); 6 (2013) Special Teams Forced Recoveries: 1 (Career): 1 (2015)

2018 NEW YORK JETS MEDIA GUIDE DE NEWYORKJETS.com • @NYJETS • @NYJETSPR

ADDITIONAL STATISTICS

209



BEFORE THE NFL

• Appeared in 50 games at Georgia Southern University (2009-12) with 39 starts...Arrived at Georgia Southern as a wide receiver transitioned to running back as a sophomore and then eventually became a safety as a senior...Totaled 96 career tackles and two interceptions... Recorded 45 receptions for 898 yards and four touchdowns...Also registered 138 carries for 968 yards and 14 rushing touchdowns... Returned 33 kickoffs for 791 yards...Added All-Southern first-team honors as a senior.

CAREER TRANSACTIONS

CAREER FUMBLES

- 06/06/18, NYJ, Signed, FA
- 04/30/18, PIT, Waived
- 09/03/17, PIT, Trade, TB, Compensation: 2018 6th Round Pick
- 03/11/17, TB, Signed, FA
- 03/09/17, DAL, Waived
- 04/26/13, DAL, D3b (80)

OFF THE FIELD

- Majored in management at Georgia Southern.
- Music producer.

| | | | | | | | | | | C | | ER P | OSTS | EAS0 | N ST | ATIS | TICS |
|--------|------|----|----|----|---|---|----|-----|-----|-----|----|------|------|------|------|------|------|
| Year | Team | GP | GS | TT | S | Α | Sk | Yds | Int | Yds | Lg | TD | PD | FF | FR | Yds | TD |
| 2014 | DAL | 2 | 2 | 11 | 6 | 5 | 0 | 0 | 0 | 0 | 0 | 0 | 0 | 0 | 0 | 0 | 0 |
| 2016 | DAL | 1 | 0 | 2 | 2 | 0 | 0 | 0 | 0 | 0 | 0 | 0 | 0 | 0 | 0 | 0 | 0 |
| 2017 | PIT | 0 | 0 | 0 | 0 | 0 | 0 | 0 | 0 | 0 | 0 | 0 | 0 | 0 | 0 | 0 | 0 |
| Totals | 5 | 3 | 2 | 13 | 8 | 5 | 0 | 0 | 0 | 0 | 0 | 0 | 0 | 0 | 0 | 0 | 0 |

CAREER INTERCEPTIONS Date Qtr Dwn Last LOS Quarterback Target Yds Opp 10/27/14 DAL vs. WAS 2 DAL 27*** Colt McCoy WR Andre Roberts 0 1 DAL at PHI 0 12/14/14 3 3 PHI 24 Mark Sanchez TE Zach Ertz DAL vs. IND 2 2 12/21/14 DAL 22*** Andrew Luck **TE Coby Fleener** 46 09/20/15 DAL at PHI 4 1 PHI 47 Sam Bradford TE Zach Ertz 24 12/26/16 DAL vs. DET 3 2 Matthew Stafford WR T.J. Jones 8 **DET 18** 09/24/17 PIT at CHI 4 3 Mike Glennon TE Zach Miller 0 CHI 12

***Interception Occurred in the Endzone

| Date | Орр | Qtr | Dwn | Last LOS | Fumbled | Forced | Recovered | Yds |
|-----------|---------------|-------|-----|----------|---------------------|--------------------|--------------------|-----|
| 09/28/14 | DAL vs. NO | 3 | 2 | DAL 27 | TE Jimmy Graham | LB Rolando McClain | Wilcox | 11 |
| 12/14/14 | DAL at PHI | 4 | 2 | PHI 20 | TE Brent Celek | Wilcox | LB Kyle Wilber | 0 |
| 12/28/14 | DAL at WAS | 4 | 2 | DAL 42 | TE Jordan Reed | LB Keith Smith | Wilcox | 0 |
| 11/01/15 | DAL vs. SEA | 2 | 4 | Punt | S Corey White | Muffed | Wilcox*** | 0 |
| 09/25/16 | DAL vs. CHI | 3 | 2 | CHI 36 | WR Cameron Meredith | Wilcox | DE Tyrone Crawford | 0 |
| ***Recove | red Teammate' | s Fum | ble | | | | | |



2017 PITTSBURGH STEELERS

| Date | Орр | GP | GS | TT | S | A | Sk | Yds | Int | Yds | Lg | TD | PD | FF | FR | Yds | TD |
|-------|--------|-----|-------|----|---|---|-----|-----|-----|-----|----|----|------|------|------|-----|-----|
| 9/10 | at CLV | 1 | 0 | 2 | 1 | 1 | - | - | - | - | - | - | - | - | - | - | - |
| 9/17 | MIN | INA | CTIVE | | | | | | | | | | | | | | |
| 9/24 | at CHI | 1 | 0 | 5 | 4 | 1 | - | - | 1 | 0 | 0 | 0 | 1 | - | - | - | - |
| 10/1 | at BLT | 1 | 1 | 3 | 3 | 0 | - | - | - | - | - | - | - | - | - | - | - |
| 10/8 | JAX | 1 | 0 | 2 | 1 | 1 | - | - | - | - | - | - | - | - | - | - | - |
| 10/15 | at KC | 1 | 0 | - | - | - | - | - | - | - | - | - | - | - | - | - | - |
| 10/22 | CIN | 1 | 0 | - | - | - | - | - | - | - | - | - | - | - | - | - | - |
| 10/29 | at DET | 1 | 0 | - | - | - | - | - | - | - | - | - | - | - | - | - | - |
| 11/12 | at IND | 1 | 0 | - | - | - | - | - | - | - | - | - | - | - | - | - | - |
| 11/16 | TEN | 1 | 0 | - | - | - | - | - | - | - | - | - | - | - | - | - | - |
| 11/26 | GB | 1 | 0 | - | - | - | - | - | - | - | - | - | - | - | - | - | - |
| 12/4 | at CIN | 1 | 0 | - | - | - | - | - | - | - | - | - | - | - | - | - | - |
| 12/10 | BLT | INA | CTIVE | | | | | | | | | | | | | | |
| 12/17 | NE | INA | CTIVE | | | | | | | | | | | | | | |
| 12/25 | at HST | INA | CTIVE | | | | | | | | | | | | | | |
| 12/31 | CLV | 1 | 0 | - | - | - | - | - | - | - | - | - | - | - | - | - | - |
| 2017 | Totals | 12 | 1 | 12 | 9 | 3 | 0.0 | 0.0 | 1 | 0 | 0 | 0 | 1 | 0 | 0 | 0 | 0 |
| | | | | | | | | | | | | | | | | | |
| | | | | | | | | | | | | | 2016 | DALL | AS C | OWB | OYS |
| | | | | | | | | | | | | | | | | | _ |

| Date | Орр | GP | GS | TT | S | Α | Sk | Yds | Int | Yds | Lg | TD | PD | FF | FR | Yds | TD |
|-------|--------|------|-------|----|----|----|-----|-----|-----|-----|----|----|----|----|----|-----|----|
| 9/11 | NYG | 1 | 0 | 3 | 3 | 0 | - | - | - | - | - | - | - | - | - | - | - |
| 9/18 | at WAS | 1 | 0 | 1 | 0 | 1 | - | - | - | - | - | - | 1 | - | - | - | - |
| 9/25 | CHI | 1 | 0 | 3 | 3 | 0 | - | - | - | - | - | - | - | 1 | - | - | - |
| 10/2 | at SF | 1 | 0 | 1 | 0 | 1 | - | - | - | - | - | - | 1 | - | - | - | - |
| 10/9 | CIN | 1 | 0 | 3 | 3 | 0 | - | - | - | - | - | - | - | - | - | - | - |
| 10/16 | at GB | 1 | 0 | 4 | 4 | 0 | - | - | - | - | - | - | - | - | - | - | - |
| 10/30 | PHI | 1 | 0 | 2 | 2 | 0 | - | - | - | - | - | - | - | - | - | - | - |
| 11/6 | at CLV | 1 | 1 | 2 | 0 | 2 | - | - | - | - | - | - | - | - | - | - | - |
| 11/13 | at PIT | 1 | 1 | 9 | 5 | 4 | - | - | - | - | - | - | 1 | - | - | - | - |
| 11/20 | BLT | 1 | 1 | 7 | 5 | 2 | - | - | - | - | - | - | - | - | - | - | - |
| 11/24 | WAS | 1 | 1 | 4 | 4 | 0 | - | - | - | - | - | - | 1 | - | - | - | - |
| 12/1 | at MIN | INA | CTIVE | | | | | | | | | | | | | | |
| 12/11 | at NYG | INA | CTIVE | | | | | | | | | | | | | | |
| 12/18 | ТВ | INAC | CTIVE | | | | | | | | | | | | | | |
| 12/26 | DET | 1 | 0 | 3 | 2 | 1 | - | - | 1 | 8 | 8 | 0 | 2 | - | - | - | - |
| 1/1 | at PHI | 1 | 0 | 3 | 2 | 1 | - | - | - | - | - | - | - | - | - | - | - |
| 2016 | Totals | 13 | 4 | 45 | 33 | 12 | 0.0 | 0.0 | 1 | 8 | 8 | 0 | 6 | 1 | 0 | 0 | 0 |
| Post | season | | | | | | | | | | | | | | | | |
| Date | Орр | GP | GS | TT | S | Α | Sk | Yds | Int | Yds | Lg | TD | PD | FF | FR | Yds | TD |
| 1/15 | GB | 1 | 0 | 2 | 2 | 0 | - | - | - | - | - | - | - | - | - | - | - |
| Total | 5 | 1 | 0 | 2 | 2 | 0 | 0.0 | 0.0 | 0 | 0 | 0 | 0 | 0 | 0 | 0 | 0 | 0 |



2015 DALLAS COWBOYS

| Date | Орр | GP | GS | TT | S | Α | Sk | Yds | Int | Yds | Lg | TD | PD | FF | FR | Yds | TD |
|-------|--------|----|----|----|----|----|-----|-----|-----|-----|-----|----|----|----|----|-----|----|
| 9/13 | NYG | 1 | 1 | 3 | 2 | 1 | - | - | - | - | - 5 | - | 1 | - | - | - | - |
| 9/20 | at PHI | 1 | 1 | 1 | 1 | 0 | - | - | 1 | 24 | 24 | 0 | 1 | - | - | - | - |
| 9/27 | ATL | 1 | 1 | 5 | 4 | 1 | - | - | - | - | - | - | 1 | - | - | - | - |
| 10/4 | at NO | 1 | 1 | 3 | 2 | 1 | - | - | - | - | - | - | - | - | - | - | - |
| 10/11 | NE | 1 | 1 | 6 | 4 | 2 | - | - | - | - | - | - | - | - | - | - | - |
| 10/25 | at NYG | 1 | 1 | 1 | 0 | 1 | - | - | - | - | - | - | - | - | - | - | - |
| 11/1 | SEA | 1 | 0 | 4 | 1 | 3 | - | - | - | - | - | - | - | - | 1 | 0 | 0 |
| 11/8 | PHI | 1 | 1 | 9 | 6 | 3 | - | - | - | - | - | - | - | - | - | - | - |
| 11/15 | at TB | 1 | 0 | 1 | 0 | 1 | - | - | - | - | - | - | - | - | - | - | - |
| 11/22 | at MIA | 1 | 1 | 4 | 1 | 3 | - | - | - | - | - | - | 1 | - | - | - | - |
| 11/26 | CAR | 1 | 1 | 9 | 4 | 5 | - | - | - | - | - | - | - | - | - | - | - |
| 12/7 | at WAS | 1 | 1 | 3 | 2 | 1 | - | - | - | - | - | - | - | - | - | - | - |
| 12/13 | at GB | 1 | 1 | 10 | 6 | 4 | - | - | - | - | - | - | - | - | - | - | - |
| 12/19 | NYJ | 1 | 1 | 2 | 1 | 1 | - | - | - | - | - | - | - | - | - | - | - |
| 12/27 | at BUF | 1 | 0 | 5 | 2 | 3 | - | - | - | - | - | - | - | - | - | - | - |
| 1/3 | WAS | 1 | 1 | 3 | 2 | 1 | - | - | - | - | - | - | - | - | - | - | - |
| 2015 | Totals | 16 | 13 | 69 | 38 | 31 | 0.0 | 0.0 | 1 | 24 | 24 | 0 | 4 | 0 | 1 | 0 | 0 |

2014 DALLAS COWBOYS

| Date | Орр | GP | GS | TT | S | Α | Sk | Yds | Int | Yds | Lg | TD | PD | FF | FR | Yds | TD |
|-------|--------|----|----|----|----|----|-----|-----|-----|-----|----|----|----|----|----|-----|----|
| 9/7 | SF | 1 | 1 | 3 | 2 | 1 | - | - | - | - | - | - | - | - | - | - | - |
| 9/14 | at TEN | 1 | 1 | 7 | 6 | 1 | - | - | - | - | - | - | 1 | - | - | - | - |
| 9/21 | at SL | 1 | 1 | 5 | 4 | 1 | - | - | - | - | - | - | - | - | - | - | - |
| 9/28 | NO | 1 | 1 | 5 | 3 | 2 | - | - | - | - | - | - | - | - | 1 | 11 | 0 |
| 10/5 | HST | 1 | 1 | 6 | 5 | 1 | - | - | - | - | - | - | - | - | - | - | - |
| 10/12 | at SEA | 1 | 1 | 2 | 2 | 0 | - | - | - | - | - | - | - | - | - | - | - |
| 10/19 | NYG | 1 | 1 | 3 | 2 | 1 | - | - | - | - | - | - | - | - | - | - | - |
| 10/27 | WAS | 1 | 1 | 8 | 7 | 1 | - | - | 1 | 0 | 0 | 0 | 1 | - | - | - | - |
| 11/2 | ARZ | 1 | 1 | 6 | 6 | 0 | - | - | - | - | - | - | - | - | - | - | - |
| 11/9 | at JAX | 1 | 1 | 5 | 3 | 2 | - | - | - | - | - | - | 1 | - | - | - | - |
| 11/23 | at NYG | 1 | 1 | 8 | 3 | 5 | - | - | - | - | - | - | - | - | - | - | - |
| 11/27 | PHI | 1 | 1 | 15 | 8 | 7 | - | - | - | - | - | - | - | - | - | - | - |
| 12/4 | at CHI | 1 | 1 | 4 | 2 | 2 | - | - | - | - | - | - | - | - | - | - | - |
| 12/14 | at PHI | 1 | 1 | 6 | 4 | 2 | - | - | 1 | 0 | 0 | 0 | 1 | 1 | - | - | - |
| 12/21 | IND | 1 | 1 | - | - | - | - | - | 1 | 46 | 46 | 0 | 1 | - | - | - | - |
| 12/28 | at WAS | 1 | 1 | 6 | 2 | 4 | - | - | - | - | - | - | - | - | 1 | 0 | 0 |
| 2014 | Totals | 16 | 16 | 89 | 59 | 30 | 0.0 | 0.0 | 3 | 46 | 46 | 0 | 5 | 1 | 2 | 11 | 0 |
| Post | season | | | | | | | | | | | | | | | | |
| Date | Орр | GP | GS | TT | S | Α | Sk | Yds | Int | Yds | Lg | TD | PD | FF | FR | Yds | TD |
| 1/4 | DET | 1 | 1 | 8 | 6 | 2 | - | - | - | - | - | - | - | - | - | - | - |
| 1/11 | at GB | 1 | 1 | 3 | 0 | 3 | - | - | - | - | - | - | - | - | - | - | - |
| Total | 5 | 2 | 2 | 11 | 6 | 5 | 0.0 | 0.0 | 0 | 0 | 0 | 0 | 0 | 0 | 0 | 0 | 0 |



2013 DALLAS COWBOYS

| Date | Орр | GP | GS | TT | S | Α | Sk | Yds | Int | Yds | Lg | TD | PD | FF | FR | Yds | TD |
|-------|--------|-----|-------|----|----|----|-----|-----|-----|-----|----|----|----|----|----|-----|----|
| 9/8 | NYG | 1 | 0 | 1 | 0 | 1 | - | - | - | - | - | - | - | - | - | - | - |
| 9/15 | at KC | 1 | 0 | - | - | - | - | - | - | - | - | - | - | - | - | - | - |
| 9/22 | SL | 1 | 1 | 6 | 5 | 1 | - | - | - | - | - | - | - | - | - | - | - |
| 9/29 | at SD | 1 | 1 | 2 | 1 | 1 | - | - | - | - | - | - | - | - | - | - | - |
| 10/6 | DEN | 1 | 1 | 9 | 7 | 2 | - | - | - | - | - | - | - | - | - | - | - |
| 10/13 | WAS | 1 | 1 | 6 | 3 | 3 | - | - | - | - | - | - | - | - | - | - | - |
| 10/20 | at PHI | 1 | 1 | 4 | 4 | 0 | - | - | - | - | - | - | 1 | - | - | - | - |
| 10/27 | at DET | INA | CTIVE | | | | | | | | | | | | | | |
| 11/3 | MIN | INA | CTIVE | | | | | | | | | | | | | | |
| 11/10 | at NO | INA | CTIVE | | | | | | | | | | | | | | |
| 11/24 | at NYG | 1 | 0 | 3 | 3 | 0 | - | - | - | - | - | - | - | - | - | - | - |
| 11/28 | OAK | 1 | 0 | 1 | 0 | 1 | - | - | - | - | - | - | - | - | - | - | - |
| 12/9 | at CHI | 1 | 0 | 1 | 1 | 0 | - | - | - | - | - | - | - | - | - | - | - |
| 12/15 | GB | 1 | 0 | 3 | 3 | 0 | - | - | - | - | - | - | - | - | - | - | - |
| 12/22 | at WAS | 1 | 0 | 4 | 2 | 2 | - | - | - | - | - | - | - | - | - | - | - |
| 12/29 | PHI | 1 | 0 | 4 | 2 | 2 | - | - | - | - | - | - | - | - | - | - | - |
| 2013 | Totals | 13 | 5 | 44 | 31 | 13 | 0.0 | 0.0 | 0 | 0 | 0 | 0 | 1 | 0 | 0 | 0 | 0 |





• Fourth-year defensive lineman that has played in all 48 games (47 starts) since being selected sixth overall by the Jets in the 2015 NFL Draft...Has posted 12.0 sacks, two forced fumbles, 230 tackles and an interception in his career...According to Radar360, has registered 65 quarterback hits since 2015, that's 13th in the league and the most of any 3-4 defensive lineman.

• Last season (2017), started in all 16 contests, recording 67 tackles, 2.0 sacks, his first career interception and led the team in quarterback hits with 25, which ranked tied for seventh best in the league, according to Radar360.

• In his second season (2016), selected to the Pro Bowl and named Curtis Martin Team MVP after totaling career marks in both tackles (86) and sacks (7.0), becoming the youngest player in team history to win the award...His 7.0 sacks were the third-most sacks by a second-year Jets player in franchise history and ranked fourth among interior defensive linemen.

• Finished his rookie campaign (2015) as the defensive line's second-leading tackler (77), notching 3.0 sacks and a team-best 32 quarterback hurries as he was named to the Pro Football Writers of America All-Rookie team.

| | | CARE | R BESTS |
|--------------------|-----|--------------------|----------|
| Category | No. | Орр | Date |
| Tackles | 10 | vs. IND | 12/05/16 |
| Sacks | 2.5 | vs. CIN | 09/11/16 |
| Interceptions | 1 | at NO | 12/17/17 |
| Interception Yards | 6 | at NO | 12/17/17 |
| Forced Fumbles | 1 | twice, last at PIT | 10/09/16 |

OFF THE FIELD

• His artwork was featured at the 2013-2014 "Artletics" exhibition of the creative works produced by USC student-athletes.

CAREER TRANSACTIONS

• 04/30/15, NYJ, D1 (6)

FOLLOW LEONARD

🔰 @leonardwilliams

O @leonardwilliams

SEASON-BY-SEASON REVIEW

2017 NEW YORK JETS

(GP|GS|DNP|IA): 16|16|0|0

Started in all 16 contests, his third consecutive season playing all 16 games to begin his career...Recorded 67 tackles, 2.0 sacks, his first career interception and led the team in quarterback hits with 25, which ranked tied for seventh best in the league, according to Radar360.SEASON HIGHLIGHTS: (12/17 at NO)...Tallied first career interception, picking off Drew Brees and returning it six yards to set up a Jets field goal drive before halftime. (11/12 at TB)...Recorded a sack of Ryan Fitzpatrick for a loss of six yards...Added five tackles and five quarterback hits in the game. (11/2 vs. BUF) ... Posted five tackles, including two for loss while helping limit BUF running backs to 28 yards. (10/22 at MIA)...Posted three tackles and two quarterback hits while contributing to a defense that allowed just 53 rushing yards. (10/1 vs. JAX)...Compiled nine tackles, two guarterback pressures and three quarterback hits in the overtime victory. (9/24 vs. MIA) ... Totaled two tackles on a defense that limited RB Jay Ajayi to 16 yards on 11 carries and the team to just 30 rushing yards, the lowest mark since 10/23/16 when the Jets limited BLT to just 11 rushing yards.

2016 NEW YORK JETS

(GP|GS|DNP|IA): 16|16|0|0

Established career highs in both sacks (7.0) and tackles (86) in a season that saw him start all 16 games on way to being selected to the Pro Bowl and named Curtis Martin Team MVP...Led the team in sacks and quarterback hits (25), while placing second in tackles for loss (11.0) and total tackles...Registered a half-sack in seven games and established a single-game high 2.5 sacks in the season opener vs. CIN (9/11). **SEASON HIGHLIGHTS: (12/11 at SF)**...Paired with LB Jordan Jenkins to sack Colin Kaepernick. (10/23 vs. BLT)...Part of a defense that limited BLT to a franchise-low 11 rushing yards. (10/9 at PIT)... Recorded a strip-sack of Ben Roethlisberger in the red zone which was recovered by DL Sheldon Richardson...Finished with five total tackles. (10/2 vs. SEA)...Totaled four tackles and a sack of Russell Wilson. (9/25 at KC)...Recorded a half-sack with Richardson...Finished the game with five total tackles. (9/16 at BUF)...Notched three tackles and

| CAREER STATISTICS | | | | | | | | | | | | | FICS | | | | |
|-------------------|-----------|----|----|-----|-----|-----|------|------|-----|-----|----|----|-------------|----|----|-----|----|
| Year | Team | GP | GS | TT | S | Α | Sk | Yds | Int | Yds | Lg | TD | PD | FF | FR | Yds | TD |
| 2015 | Jets | 16 | 15 | 77 | 39 | 38 | 3.0 | 16.0 | 0 | 0 | 0 | 0 | 0 | 0 | 0 | 0 | 0 |
| 2016 | Jets | 16 | 16 | 86 | 49 | 37 | 7.0 | 51.0 | 0 | 0 | 0 | 0 | 0 | 2 | 0 | 0 | 0 |
| 2017 | Jets | 16 | 16 | 67 | 37 | 30 | 2 | 12 | 1 | 6 | 0 | 0 | 0 | 0 | 0 | 0 | 0 |
| Caree | er Totals | 48 | 47 | 230 | 125 | 105 | 12.0 | 79.0 | 1 | 0.0 | 0 | 0 | 0 | 2 | 0 | 0 | 0 |

🐘 NEWYORKJETS.com • @NYJETS • @NYJETSPR 🎶 2018 NEW YORK JETS MEDIA GUIDE



LEONARD WILLIAMS

forced his first career fumble when he brought down QB Tyrod Taylor. **(9/11 vs. CIN)**...Totaled a career-high and team-leading 2.5 sacks of Andy Dalton and finished with seven total tackles...Contributed to a defense that recorded 7.0 sacks for the 10th time since 1982.

2015 NEW YORK JETS

(GP|GS|DNP|IA): 16|15|0|0

Recorded a team-leading 32 guarterback hurries during a rookie season that saw him start 15-of-16 games...Compiled 77 tackles (five for loss), second on the defensive line and fifth on the team... Added 3.0 sacks, including 2.5 over Weeks 13-15...Part of a defensive line that contributed to the number one rushing defense in the AFC, second in the league, allowing just 83.4 yards per game on the ground, establishing a new franchise mark for fewest rushing yards allowed per game...The team also established a new franchise low with just four rushing touchdowns allowed, beating the previous low of five set in the 1982 season when the season was limited to just nine games... Limited opposing running backs to just 3.35 yards per carry, holding an opponent's leading back to under 65 yards in 12-of-16 weeks. SEASON HIGHLIGHTS: (12/19 at DAL)...Took down Kellen Moore, splitting a sack with DL Sheldon Richardson, giving him 2.5 sacks in the last three games...Finished with seven tackles. (12/13 vs. TEN)... Recorded a sack of Marcus Mariota for a seven-yard loss in the fourth guarter, his second in the last two games. (12/6 at NYG) ... Notched

his first career full-sack when he brought down Eli Manning for a four-yard loss on first down, helping to force a punt on a NYG drive that had just entered Jets territory...Finished with seven total tackles and two quarterback hurries. **(9/27 vs. PHI)**...Finished with six total tackles and two quarterback hits...Logged his first career half-sack when he combined with DL Muhammad Wilkerson to take down Sam Bradford for a 10-yard loss. **(9/13 vs. CLV)**...Started in his NFL debut and registered five total tackles and one quarterback hurry.

BEFORE THE NFL

• Started 35-of-39 games for USC...Recorded 217 total tackles (110 solo), 20.0 sacks for 120 yards and also forced four fumbles, deflected seven passes and grabbed two interceptions that he returned for 34 total yards...During his time at USC, he was a two-time first-team All-Pac-12 selection and a two-time first-team All-American.

• Started all 13 games in his final season at USC, recording 80 tackles (48 solo), 7.0 sacks for 46 yards, one interception, three deflected passes and three forced fumbles....Named first-team All-Pac-12 and first-team All-American for the second consecutive season.

• In his senior year as a defensive lineman at Mainland (FL) HS, he had 103 tackles (including 19.5 for losses) and 10.5 sacks.

| | | | | | | | | | | | | | 201 | 17 NE | W YC | ORK J | ETS |
|-------|--------|----|----|----|----|----|-----|------|-----|-----|----|----|-----|-------|------|-------|-----|
| Date | Орр | GP | GS | TT | S | A | Sk | Yds | Int | Yds | Lg | TD | PD | FF | FR | Yds | TD |
| 9/10 | at BUF | 1 | 1 | 5 | 2 | 3 | - | - | - | - | - | - | - | - | - | - | - |
| 9/17 | at OAK | 1 | 1 | 3 | 0 | 3 | - | - | - | - | - | - | - | - | - | - | - |
| 9/24 | MIA | 1 | 1 | 2 | 2 | 0 | - | - | - | - | - | - | - | - | - | - | - |
| 10/1 | JAX | 1 | 1 | 9 | 4 | 5 | - | - | - | - | - | - | - | - | - | - | - |
| 10/8 | at CLV | 1 | 1 | 2 | 2 | 0 | - | - | - | - | - | - | - | - | - | - | - |
| 10/15 | NE | 1 | 1 | 6 | 3 | 3 | - | - | - | - | - | - | - | - | - | - | - |
| 10/22 | at MIA | 1 | 1 | 3 | 2 | 1 | - | - | - | - | - | - | - | - | - | - | - |
| 10/29 | ATL | 1 | 1 | 4 | 4 | 0 | - | - | - | - | - | - | - | - | - | - | - |
| 11/2 | BUF | 1 | 1 | 5 | 4 | 1 | 0.5 | 4.5 | - | - | - | - | - | - | - | - | - |
| 11/12 | at TB | 1 | 1 | 5 | 4 | 1 | 1.0 | 6 | - | - | - | - | - | - | - | - | - |
| 11/26 | CAR | 1 | 1 | 4 | 1 | 3 | - | - | - | - | - | - | - | - | - | - | - |
| 12/3 | KC | 1 | 1 | 2 | 1 | 1 | 0.5 | 1.5 | - | - | - | - | - | - | - | - | - |
| 12/10 | at DEN | 1 | 1 | 6 | 3 | 3 | - | - | - | - | - | - | - | - | - | - | - |
| 12/17 | at NO | 1 | 1 | 6 | 3 | 3 | - | - | 1 | 6 | - | - | - | - | - | - | - |
| 12/24 | LAC | 1 | 1 | 2 | 1 | 1 | - | - | - | - | - | - | - | - | - | - | - |
| 12/31 | at NE | 1 | 1 | 3 | 1 | 2 | - | - | - | - | - | - | - | - | - | - | - |
| 2017 | Totals | 16 | 16 | 67 | 37 | 30 | 2.0 | 12.0 | 1 | 6 | 0 | 0 | 0 | 0 | 0 | 0 | 0 |

CAREER FUMBLES Date Last LOS Fumbled Yds Opp Dwn Forced Recovered Qtr **NYJ 45** 09/15/16 NYJ at BUF 4 3 QB Tyrod Taylor Williams Taylor 10/09/16 2 NYJ 14 DL Sheldon Richardson 0 NYJ at PIT 4 QB Ben Roethlisberger** Williams **Caused on a sack

| | | | | | | CAREER INTERCE | PTIONS |
|----------|-----------|-----|-----|----------|-------------|--------------------|--------|
| Date | Орр | Qtr | Dwn | Last LOS | Quarterback | Target | Yds |
| 12/17/17 | NYJ at NO | 2 | 2 | NO 17 | Drew Brees | WR Brandon Coleman | 6 |

215

LEONARD WILLIAMS

CAREER SACKS

2014 NEW VODK LETC

92

| Date | Орр | Qtr | Dwn | Last LOS | Quarterback | Shared | Yds |
|-------------|-------------|-----|-----|----------|----------------------|-----------------------|-----|
| 09/27/15 | NYJ vs. PHI | 3 | 2 | PHI 48 | Sam Bradford | DL Muhammad Wilkerson | 10 |
| 12/06/15 | NYJ at NYG | 3 | 1 | NYJ 36 | Eli Manning | - | 4 |
| 12/13/15 | NYJ vs. TEN | 4 | 1 | NYJ 34 | Marcus Mariota | - | 7 |
| 12/19/15 | NYJ at DAL | 4 | 2 | DAL 43 | Kellen Moore | DL Sheldon Richardson | 0 |
| 09/11/16 | NYJ vs CIN | 2 | 2 | CIN 16 | Andy Dalton | DL Muhammad Wilkerson | 1 |
| 09/11/16 | NYJ vs CIN | 2 | 1 | NYJ 7 | Andy Dalton | - | 11 |
| 09/11/16 | NYJ vs CIN | 4 | 2 | NYJ 26 | Andy Dalton | - | 8 |
| 09/25/16 | NYJ at KC | 2 | 3 | KC 40 | Alex Smith | DL Muhammad Wilkerson | 8 |
| 10/02/16 | NYJ vs SEA | 1 | 1 | SEA 36 | Russell Wilson | - | 7 |
| 10/09/16 | NYJ at PIT | 4 | 2 | NYJ 14 | Ben Roethlisberger** | - | 8 |
| 10/23/16 | NYJ vs BLT | 4 | 1 | BLT 15 | Joe Flacco | - | 5 |
| 12/05/16 | NYJ vs IND | 1 | 1 | NYJ 48 | Andrew Luck | DL Deon Simon | 7 |
| 12/11/16 | NYJ at SF | 2 | 1 | NYJ 46 | Colin Kaepernick | LB Jordan Jenkins | 8 |
| 11/02/17 | NYJ vs BUF | 2 | 1 | BUF 46 | Tyrod Taylor | DL Steve McLendon | 9 |
| 11/12/17 | NYJ at TB | 2 | 3 | NYJ 48 | Ryan Fitzpatrick | - | 6 |
| 12/03/17 | NYJ vs KC | 2 | 2 | NYJ 14 | Alex Smith | DL Muhammad Wilkerson | 3 |
| **Forcod Fu | umblo | | | | | | |

| | | | | | | | | | | | | | 2016 NEW YURK JEIS | | | | | | | | | |
|-------|--------|----|----|----|----|----|-----|------|-----|-----|----|----|--------------------|----|----|-----|----|--|--|--|--|--|
| Date | Орр | GP | GS | TT | S | Α | Sk | Yds | Int | Yds | Lg | TD | PD | FF | FR | Yds | TD | | | | | |
| 9/11 | CIN | 1 | 1 | 7 | 5 | 2 | 2.5 | 19.5 | - | - | - | - | - | - | - | - | - | | | | | |
| 9/15 | at BUF | 1 | 1 | 5 | 3 | 2 | - | - | - | - | - | - | - | 1 | - | - | - | | | | | |
| 9/25 | at KC | 1 | 1 | 6 | 3 | 3 | 0.5 | 4.0 | - | - | - | - | - | - | - | - | - | | | | | |
| 10/2 | SEA | 1 | 1 | 4 | 2 | 2 | 1.0 | 7.0 | - | - | - | - | - | - | - | - | - | | | | | |
| 10/9 | at PIT | 1 | 1 | 5 | 2 | 3 | 1.0 | 8.0 | - | - | - | - | - | 1 | - | - | - | | | | | |
| 10/17 | at ARZ | 1 | 1 | 9 | 4 | 5 | - | - | - | - | - | - | - | - | - | - | - | | | | | |
| 10/23 | BLT | 1 | 1 | 3 | 2 | 1 | 1.0 | 5.0 | - | - | - | - | - | - | - | - | - | | | | | |
| 10/30 | at CLV | 1 | 1 | 5 | 3 | 2 | - | - | - | - | - | - | - | - | - | - | - | | | | | |
| 11/6 | at MIA | 1 | 1 | 6 | 4 | 2 | - | - | - | - | - | - | - | - | - | - | - | | | | | |
| 11/13 | LA | 1 | 1 | 5 | 4 | 1 | - | - | - | - | - | - | - | - | - | - | - | | | | | |
| 11/27 | NE | 1 | 1 | 4 | 2 | 2 | - | - | - | - | - | - | - | - | - | - | - | | | | | |
| 12/5 | IND | 1 | 1 | 10 | 5 | 5 | 0.5 | 3.5 | - | - | - | - | - | - | - | - | - | | | | | |
| 12/11 | at SF | 1 | 1 | 2 | 0 | 2 | 0.5 | 4.0 | - | - | - | - | - | - | - | - | - | | | | | |
| 12/17 | MIA | 1 | 1 | 7 | 4 | 3 | - | - | - | - | - | - | - | - | - | - | - | | | | | |
| 12/24 | at NE | 1 | 1 | 6 | 5 | 1 | - | - | - | - | - | - | - | - | - | - | - | | | | | |
| 1/1 | BUF | 1 | 1 | 2 | 1 | 1 | - | - | - | - | - | - | - | - | - | - | - | | | | | |
| 2016 | Totals | 16 | 16 | 86 | 49 | 37 | 7.0 | 51.0 | 0 | 0 | 0 | 0 | 0 | 2 | 0 | 0 | 0 | | | | | |

LEONARD WILLIAMS



2015 NEW YORK JETS

| Date | Орр | GP | GS | TT | S | Α | Sk | Yds | Int | Yds | Lg | TD | PD | FF | FR | Yds | TD |
|-------|--------|----|----|----|----|----|-----|------|-----|-----|----|----|----|----|----|-----|----|
| 9/13 | CLV | 1 | 1 | 5 | 1 | 4 | - | - | - | - | - | - | - | - | - | - | - |
| 9/21 | at IND | 1 | 1 | 5 | 4 | 1 | - | - | - | - | - | - | - | - | - | - | - |
| 9/27 | PHI | 1 | 1 | 7 | 1 | 6 | 0.5 | 5.0 | - | - | - | - | - | - | - | - | - |
| 10/4 | at MIA | 1 | 1 | 4 | 3 | 1 | - | - | - | - | - | - | - | - | - | - | - |
| 10/18 | WAS | 1 | 1 | 1 | 0 | 1 | - | - | - | - | - | - | - | - | - | - | - |
| 10/25 | at NE | 1 | 0 | 2 | 2 | 0 | - | - | - | - | - | - | - | - | - | - | - |
| 11/1 | at OAK | 1 | 1 | 2 | 1 | 1 | - | - | - | - | - | - | - | - | - | - | - |
| 11/8 | JAX | 1 | 1 | 3 | 1 | 2 | - | - | - | - | - | - | - | - | - | - | - |
| 11/12 | BUF | 1 | 1 | 6 | 4 | 2 | - | - | - | - | - | - | - | - | - | - | - |
| 11/22 | at HST | 1 | 1 | 6 | 4 | 2 | - | - | - | - | - | - | - | - | - | - | - |
| 11/29 | MIA | 1 | 1 | 3 | 0 | 3 | - | - | - | - | - | - | - | - | - | - | - |
| 12/6 | at NYG | 1 | 1 | 7 | 2 | 5 | 1.0 | 4.0 | - | - | - | - | - | - | - | - | - |
| 12/13 | TEN | 1 | 1 | 3 | 2 | 1 | 1.0 | 7.0 | - | - | - | - | - | - | - | - | - |
| 12/19 | at DAL | 1 | 1 | 7 | 5 | 2 | 0.5 | 0.0 | - | - | - | - | - | - | - | - | - |
| 12/27 | NE | 1 | 1 | 8 | 5 | 3 | - | - | - | - | - | - | - | - | - | - | - |
| 1/3 | at BUF | 1 | 1 | 8 | 4 | 4 | - | - | - | - | - | - | - | - | - | - | - |
| 2015 | Totals | 16 | 15 | 77 | 39 | 38 | 3.0 | 16.0 | 0 | 0 | 0 | 0 | 0 | 0 | 0 | 0 | 0 |
| | | | | | | | | | | | | | | | | | |







PRO CAREER

• Fifth-year linebacker who signed with the Jets as an unrestricted free agent this offseason after spending the first four years of his career in TEN...The former fifth-round selection has appeared in 63 of a possible 64 career games, making 59 starts, including the last 47 games he's played...Has posted career totals of 518 tackles – including at least 100 tackles in each of his four seasons – 11.5 sacks, two interceptions, eight passes defensed, three forced fumbles and two fumble recoveries.

• Since entering the league in 2014, is one of five players to register at least 10.0 sacks and 350 total tackles (stats according to Radar360), joining Wesley Woodyard, Thomas Davis, Demario Davis and Christian Kirsey.

• Last season (2017), started all 16 games for the second-consecutive season, recording 125 tackles, his fourth consecutive season with at least 100 tackles to begin his career...Added 3.0 sacks, two passes defensed and a single-season best two forced fumbles.

| | | CARE | ER BESTS |
|-----------------------|-----|---------------------|----------|
| Category | No. | Орр | Date |
| Tackles | 16 | vs. CAR | 11/15/15 |
| Sacks | 2.0 | vs. PIT | 11/17/14 |
| Interceptions | 1 | twice, last vs. OAK | 09/25/16 |
| Interception Yards | 0 | twice, last vs. OAK | 09/25/16 |
| Passes Defensed | 2 | vs. CLV | 10/05/14 |
| Forced Fumbles | 1 | 3X, last vs. JAX | 12/31/17 |
| Fumble Recoveries | 1 | twice, last at WAS | 10/19/14 |
| Longest Fumble Return | 41 | vs. JAX | 10/12/14 |

CAREER TRANSACTIONS

• 03/18/18, NYJ, Signed, UFA (TEN)

• 05/10/18, TEN, D5 (151)

FOLLOW AVERY

@AWilliamson54

(O) @awilliamson54

SEASON-BY-SEASON REVIEW

2017 TEN

(GP|GS|DNP|IA): 16|16|0|0

(GP|GS|DNP|IA): 16|16|0|0

Started all 16 games for the second-consecutive season, recording 125 tackles, his fourth consecutive season with at least 100 tackles to begin his career...Added 3.0 sacks, two passes defensed and a single-season best two forced fumbles...Led or tied for the team lead in tackles in five games. POSTSEASON HIGHLIGHTS: (WILD CARD: 1/6 at KC)...Starting his first postseason game, posting one tackle. SEA-SON HIGHLIGHTS: (12/31 vs. JAX)...In the season finale, posted a team-leading 12 tackles, his fifth double-digit tackle performance of the season...Added a pass defensed and forced a RB Leonard Fournette fumble at midfield in the fourth guarter. (12/17 at SF)...Brought down Jimmy Garoppolo for an eight yard loss on the opening drive, his second consecutive game with a sack. [12/10 at ARZ]...Sacked Blaine Gabbert in the fourth quarter for a four-yard loss. (11/26 at IND) ... Logged a team-high 12 tackles and posted a zero-yard sack of Jacoby Brissett. (10/22 at CLV)...Registered a season high with 15 tackles, the most since also recording 15 at HST (10/02/16). (10/16 vs. IND)... Forced a fumble on TE Jack Doyle that was then recovered by LB Wesley Woodyard. (9/10 vs. OAK)...In the kickoff weekend win, posted a team-leading 10 tackles.

2016 TEN

Led the team in tackles for the second consecutive season after posting a career best 149...Started all 16 games he appeared in, also recording two sacks, an interception and a forced fumble...Led or tied for the team lead in tackles in 13 games, including nine different double-digit tackle performances. **SEASON HIGHLIGHTS:** (12/11 vs. DEN)...Forced a fumble from TE A.J. Derby on the final defensive play of the game to preserve a three-point victory...Led the team with seven tackles. (10/27 vs. JAX)...Registered a nine-yard sack on Blake Bortles and

| | | | | | | | | | | | | | C | AREE | R ST | ATIS | FICS |
|-------|----------|----|----|-----|-----|-----|------|------|-----|-----|----|----|----|------|------|------|-------------|
| Year | Team | GP | GS | TT | S | Α | Sk | Yds | Int | Yds | Lg | TD | PD | FF | FR | Yds | TD |
| 2014 | TEN | 16 | 12 | 107 | 55 | 52 | 3.0 | 19.5 | 0 | 0 | 0 | 0 | 4 | 0 | 2 | 43 | 0 |
| 2015 | TEN | 15 | 15 | 137 | 79 | 58 | 3.5 | 28.5 | 1 | 0 | 0 | 0 | 1 | 0 | 0 | 0 | 0 |
| 2016 | TEN | 16 | 16 | 149 | 76 | 73 | 2.0 | 14.0 | 1 | 0 | 0 | 0 | 1 | 1 | 0 | 0 | 0 |
| 2017 | TEN | 16 | 16 | 125 | 70 | 55 | 3.0 | 12.0 | 0 | 0 | 0 | 0 | 2 | 2 | 0 | 0 | 0 |
| Caree | r Totals | 63 | 59 | 518 | 280 | 238 | 11.5 | 74.0 | 2 | 0 | 0 | 0 | 8 | 3 | 2 | 43 | 0 |

ADDITIONAL STATISTICS

Special Teams Tackles: 7 (career); 7 (2014)

NEWYORKJETS.com • @NYJETS • @NYJETSPR >>>> 2018 NEW YORK JETS MEDIA GUIDE



posted a team-high eight tackles. (10/16 vs. CLV)...Sacked Cody Kessler for a five-yard loss in the fourth-quarter. (10/2 at HST)...Logged a season-best 15 tackles. (9/25 vs. OAK)...Collected a team-leading 13 tackles and picked off David Carr on a pass intended for WR Michael Crabtree.

2015 TEN

(GP|GS|DNP|IA): 15|15|0|1

Started all 15 games in which he appeared and led the team with 137 tackles...Recorded a single-season best 3.5 sacks in addition to his first interception...Posted six games of at least 10 tackles, leading or tying for the team lead in each game. **SEASON HIGHLIGHTS: (11/29 vs. OAK)**...Sacked David Carr for a seven-yard loss, his second consecutive game with a full sack and third straight contest with at least a half-sack. **(11/19 at JAX)**...Recorded a five-yard sack of Blake Bortles.

(11/15 vs. CAR)...Established his single-game high with 16 tackles and combined with LB David Bass on a nine-yard sack of Cam Newton.

(10/25 vs. ATL)...Picked off a Matt Ryan pass intended for TE Jacob Tamme in the endzone on a fourth-and-goal play from the one-yard line...The interception, the first of his career, kept the TEN deficit at three midway through the fourth quarter. **(10/11 vs. BUF)**...Registered a 12-yard sack on Tyrod Taylor.

2014 TEN

(GP|GS|DNP|IA): 16|12|0|0

Appeared in all 16 games, making starts in the final 12 games...Finished third on the team with 107 tackles and added three sacks and single-season best with four passes defensed and two fumble recoveries...Added seven tackles on special teams. SEASON HIGHLIGHTS: (11/17 vs. PIT)...Involved in three sacks on Ben Roethlisberger, splitting the first two with LBs Derrick Morgan and Wesley Woodyard ... Notched a solo sack in the third quarter to record his first career multi-sack performance. (10/26 vs. HST)...Recorded the first sack of his career, bring down Ryan Fitzpatrick for a seven-yard loss. (10/19 at WAS)...For the second consecutive week, recovered a fumble after Morgan stripped Kirk Cousins following an eight-yard sack. (10/12 vs. JAX)...Registered his first career fumble recovery, picking up a WR Cecil Shorts III fumble caused by CB Jason McCourty...Returned the ball 41 yards – the longest fumble recovery return of his career – returning the ball near midfield after recovering it his own 10-yard line. (10/5 vs. CLV)...Made the first start of his career as he recorded a single-game best two passes defensed in addition to nine tackles. (9/7 at KC) ... Made his NFL debut on special teams.

BEFORE THE NFL

• In four seasons at Kentucky, played in 49 games with 21 starts, finishing his career with 296 total tackles...After primarily serving on special teams in his first two years, he went over the 100-tackle mark as a junior (135) and senior (102)...As a senior (2013), played in 12 games with 11 starts and finished the season as the team's leading tackler for the second consecutive year, posting 102 total tackles to tie for fourth in the SEC...Additionally, posted four tackles for loss, one sack, three quarterback hurries and two fumble recoveries... Served as captain in all 12 games...Earned All-SEC second-team honors from Associated Press, SEC Coaches, ESPN.com, Phil Steele's College Football and Athlon Sports.

• Attended Milan (TN) HS, where he was a first-team Class AAA All-State linebacker as tabbed by the Tennessee Sports Writers Association...Led school to consecutive state championship finals with identical 14-1 records as a junior and senior and was named region defensive player of the year in each season...As a senior, named West Tennessee Player of the Year by the Jackson Sun.

OFF THE FIELD

• Graduated in 2014 with a degree in integrated strategic communications.

• Selected to the SEC Community Service Team as senior at the University of Kentucky, representing the school on a one-week educational/service trip in Ethiopia.

• Named the Outstanding Senior of his graduating Milan (TN) HS class, recognizing academics, character and athletics.

CAREER SACKS

| Date | Орр | Qtr | Dwn | Last LOS | Quarterback | Shared | Yds |
|----------|-------------|-----|-----|----------|--------------------|--------------------|-----|
| 10/26/14 | TEN vs. HST | 2 | 1 | HST 45 | Ryan Fitzpatrick | - | 7 |
| 11/17/14 | TEN vs. PIT | 2 | 2 | TEN 39 | Ben Roethlisberger | LB Derrick Morgan | 1 |
| 11/17/14 | TEN vs. PIT | 3 | 2 | 50 | Ben Roethlisberger | LB Wesley Woodyard | 8 |
| 11/17/14 | TEN vs. PIT | 3 | 3 | PIT 42 | Ben Roethlisberger | - | 8 |
| 10/11/15 | TEN vs. BUF | 3 | 2 | BUF 31 | Tyrod Taylor | - | 12 |
| 11/15/15 | TEN vs. CAR | 3 | 2 | TEN 29 | Cam Newton | LB David Bass | 9 |
| 11/19/15 | TEN at JAX | 4 | 3 | JAX 40 | Blake Bortles | - | 5 |
| 11/29/15 | TEN vs. OAK | 1 | 1 | TEN 34 | Derek Carr | - | 7 |
| 10/16/16 | TEN vs. CLV | 4 | 1 | CLV 40 | Cody Kessler | - | 5 |
| 10/27/16 | TEN vs. JAX | 2 | 3 | TEN 35 | Blake Bortles | - | 9 |
| 11/26/17 | TEN at IND | 3 | 1 | IND 17 | Jacoby Brissett | - | 0 |
| 12/10/17 | TEN at ARZ | 4 | 3 | ARZ 27 | Blaine Gabbert | - | 4 |
| 12/17/17 | TEN at SF | 1 | 1 | TEN 29 | Jimmy Garoppolo | - | 8 |

AVERY WILLIAMSON

2017 TENNESSEE TITANS

54

| | | | | | | | | | | | | | | FF FR Yds T - - - - - - - - - - - - - - - - - - - - - - - - - 1 - - - - - - - - - | | | | | | | | | | | |
|-------|--------|----|----|-----|----|----|-----|------|-----|-----|----|----|----|---|----|-----|----|--|--|--|--|--|--|--|--|
| Date | Орр | GP | GS | TT | S | Α | Sk | Yds | Int | Yds | Lg | TD | PD | FF | FR | Yds | TD | | | | | | | | |
| 9/10 | 0AK | 1 | 1 | 10 | 5 | 5 | - | - | - | - | - | - | - | - | - | - | - | | | | | | | | |
| 9/17 | at JAX | 1 | 1 | 9 | 4 | 5 | - | - | - | - | - | - | 1 | - | - | - | - | | | | | | | | |
| 9/24 | SEA | 1 | 1 | 8 | 6 | 2 | - | - | - | - | - | - | - | - | - | - | - | | | | | | | | |
| 10/1 | at HST | 1 | 1 | 8 | 4 | 4 | - | - | - | - | - | - | - | - | - | - | - | | | | | | | | |
| 10/8 | at MIA | 1 | 1 | 10 | 7 | 3 | - | - | - | - | - | - | - | - | - | - | - | | | | | | | | |
| 10/16 | IND | 1 | 1 | 6 | 4 | 2 | - | - | - | - | - | - | - | 1 | - | - | - | | | | | | | | |
| 10/22 | at CLV | 1 | 1 | 15 | 9 | 6 | - | - | - | - | - | - | - | - | - | - | - | | | | | | | | |
| 11/5 | BLT | 1 | 1 | 7 | 1 | 6 | - | - | - | - | - | - | - | - | - | - | - | | | | | | | | |
| 11/12 | CIN | 1 | 1 | 1 | 0 | 1 | - | - | - | - | - | - | - | - | - | - | - | | | | | | | | |
| 11/16 | at PIT | 1 | 1 | 4 | 2 | 2 | - | - | - | - | - | - | - | - | - | - | - | | | | | | | | |
| 11/26 | at IND | 1 | 1 | 12 | 5 | 7 | 1.0 | 0.0 | - | - | - | - | - | - | - | - | - | | | | | | | | |
| 12/3 | HST | 1 | 1 | 7 | 4 | 3 | - | - | - | - | - | - | - | - | - | - | - | | | | | | | | |
| 12/10 | at ARZ | 1 | 1 | 4 | 2 | 2 | 1.0 | 4.0 | - | - | - | - | - | - | - | - | - | | | | | | | | |
| 12/17 | at SF | 1 | 1 | 6 | 6 | 0 | 1.0 | 8.0 | - | - | - | - | - | - | - | - | - | | | | | | | | |
| 12/24 | LAR | 1 | 1 | 6 | 5 | 1 | - | - | - | - | - | - | - | - | - | - | - | | | | | | | | |
| 12/31 | JAX | 1 | 1 | 12 | 6 | 6 | - | - | - | - | - | - | 1 | 1 | - | - | - | | | | | | | | |
| 2017 | Totals | 16 | 16 | 125 | 70 | 55 | 3.0 | 12.0 | 0 | 0 | 0 | 0 | 2 | 2 | 0 | 0 | 0 | | | | | | | | |
| Post | season | | | | | | | | | | | | | | | | | | | | | | | | |
| Date | Орр | GP | GS | TT | S | Α | Sk | Yds | Int | Yds | Lg | TD | PD | FF | FR | Yds | TD | | | | | | | | |
| 1/6 | at KC | 1 | 1 | 1 | 0 | 1 | - | - | - | - | - | - | - | - | - | - | - | | | | | | | | |
| 1/13 | at NE | 1 | 1 | 1 | 1 | 0 | - | - | - | - | - | - | 1 | - | - | - | - | | | | | | | | |
| Total | 5 | 2 | 2 | 2 | 1 | 1 | 0.0 | 0.0 | 0 | 0 | 0 | 0 | 1 | 0 | 0 | 0 | 0 | | | | | | | | |

2016 TENNESSEE TITANS

| | | | | | _ | | | | | | | | | | | | |
|-------|--------|----|----|-----|----|----|-----|------|-----|-----|----|----|----|----|----|-----|----|
| Date | Орр | GP | GS | TT | S | Α | Sk | Yds | Int | Yds | Lg | TD | PD | FF | FR | Yds | TD |
| 9/11 | MIN | 1 | 1 | 10 | 4 | 6 | - | - | - | - | - | - | - | - | - | - | - |
| 9/18 | at DET | 1 | 1 | 11 | 6 | 5 | - | - | - | - | - | - | - | - | - | - | - |
| 9/25 | OAK | 1 | 1 | 13 | 4 | 9 | - | - | 1 | 0 | 0 | 0 | 1 | - | - | - | - |
| 10/2 | at HST | 1 | 1 | 15 | 9 | 6 | - | - | - | - | - | - | - | - | - | - | - |
| 10/9 | at MIA | 1 | 1 | 8 | 3 | 5 | - | - | - | - | - | - | - | - | - | - | - |
| 10/16 | CLV | 1 | 1 | 10 | 6 | 4 | 1.0 | 5.0 | - | - | - | - | - | - | - | - | - |
| 10/23 | IND | 1 | 1 | 9 | 5 | 4 | - | - | - | - | - | - | - | - | - | - | - |
| 10/27 | JAX | 1 | 1 | 8 | 6 | 2 | 1.0 | 9.0 | - | - | - | - | - | - | - | - | - |
| 11/6 | at SD | 1 | 1 | 10 | 4 | 6 | - | - | - | - | - | - | - | - | - | - | - |
| 11/13 | GB | 1 | 1 | 3 | 2 | 1 | - | - | - | - | - | - | - | - | - | - | - |
| 11/20 | at IND | 1 | 1 | 10 | 7 | 3 | - | - | - | - | - | - | - | - | - | - | - |
| 11/27 | at CHI | 1 | 1 | 11 | 6 | 5 | - | - | - | - | - | - | - | - | - | - | - |
| 12/11 | DEN | 1 | 1 | 7 | 2 | 5 | - | - | - | - | - | - | - | 1 | - | - | - |
| 12/18 | at KC | 1 | 1 | 7 | 3 | 4 | - | - | - | - | - | - | - | - | - | - | - |
| 12/24 | at JAX | 1 | 1 | 6 | 3 | 3 | - | - | - | - | - | - | - | - | - | - | - |
| 1/1 | HST | 1 | 1 | 11 | 6 | 5 | - | - | - | - | - | - | - | - | - | - | - |
| 2016 | Totals | 16 | 16 | 149 | 76 | 73 | 2.0 | 14.0 | 1 | 0 | 0 | 0 | 1 | 1 | 0 | 0 | 0 |

| | | | | | | CAREER INTERCE | PTIONS |
|-------------|----------------------|-----------|-----|----------|-------------|---------------------|--------|
| Date | Орр | Qtr | Dwn | Last LOS | Quarterback | Target | Yds |
| 10/25/15 | TEN vs. ATL | 4 | 4 | TEN 1*** | Matt Ryan | TE Jacob Tamme | 0 |
| 09/25/16 | TEN vs. OAK | 4 | 2 | TEN 39 | Derek Carr | WR Michael Crabtree | 0 |
| ***Intercep | tion Occurred in the | e Endzone | | | | | |

AVERY WILLIAMSON



2015 TENNESSEE TITANS

| Date | Орр | GP | GS | TT | S | Α | Sk | Yds | Int | Yds | Lg | TD | PD | FF | FR | Yds | TD | | | | | | | |
|-------|--------|------|-------|-----|----|----|-----|------|-----|-----|----|----|----|----|----|-----|----|--|--|--|--|--|--|--|
| 9/13 | at TB | 1 | 1 | 5 | 2 | 3 | - | - | - | - | - | - | - | - | - | - | - | | | | | | | |
| 9/20 | at CLV | 1 | 1 | 6 | 3 | 3 | - | - | - | - | - | - | - | - | - | - | - | | | | | | | |
| 9/27 | IND | 1 | 1 | 12 | 8 | 4 | - | - | - | - | - | - | - | - | - | - | - | | | | | | | |
| 10/11 | BUF | 1 | 1 | 9 | 7 | 2 | 1.0 | 12.0 | - | - | - | - | - | - | - | - | - | | | | | | | |
| 10/18 | MIA | INAC | CTIVE | | | | | | | | | | | | | | | | | | | | | |
| 10/25 | ATL | 1 | 1 | 5 | 4 | 1 | - | - | 1 | 0 | 0 | 0 | 1 | - | - | - | - | | | | | | | |
| 11/1 | at HST | 1 | 1 | 7 | 2 | 5 | - | - | - | - | - | - | - | - | - | - | - | | | | | | | |
| 11/8 | at NO | 1 | 1 | 10 | 6 | 4 | - | - | - | - | - | - | - | - | - | - | - | | | | | | | |
| 11/15 | CAR | 1 | 1 | 16 | 9 | 7 | 0.5 | 4.5 | - | - | - | - | - | - | - | - | - | | | | | | | |
| 11/19 | at JAX | 1 | 1 | 5 | 3 | 2 | 1.0 | 5.0 | - | - | - | - | - | - | - | - | - | | | | | | | |
| 11/29 | OAK | 1 | 1 | 13 | 7 | 6 | 1.0 | 7.0 | - | - | - | - | - | - | - | - | - | | | | | | | |
| 12/6 | JAX | 1 | 1 | 8 | 4 | 4 | - | - | - | - | - | - | - | - | - | - | - | | | | | | | |
| 12/13 | at NYJ | 1 | 1 | 7 | 2 | 5 | - | - | - | - | - | - | - | - | - | - | - | | | | | | | |
| 12/20 | at NE | 1 | 1 | 15 | 9 | 6 | - | - | - | - | - | - | - | - | - | - | - | | | | | | | |
| 12/27 | HST | 1 | 1 | 9 | 5 | 4 | - | - | - | - | - | - | - | - | - | - | - | | | | | | | |
| 1/3 | at IND | 1 | 1 | 10 | 8 | 2 | - | - | - | - | - | - | - | - | - | - | - | | | | | | | |
| 2015 | Totals | 15 | 15 | 137 | 79 | 58 | 3.5 | 28.5 | 1 | 0 | 0 | 0 | 1 | 0 | 0 | 0 | 0 | | | | | | | |

2014 TENNESSEE TITANS

| Date | Орр | GP | GS | TT | S | Α | Sk | Yds | Int | Yds | Lg | TD | PD | FF | FR | Yds | TD |
|-------|--------|----|----|-----|----|----|-----|------|-----|-----|----|----|----|----|----|-----|----|
| 9/7 | at KC | 1 | 0 | - | - | - | - | - | - | - | - | - | - | - | - | - | - |
| 9/14 | DAL | 1 | 0 | - | - | - | - | - | - | - | - | - | - | - | - | - | - |
| 9/21 | at CIN | 1 | 0 | 4 | 2 | 2 | - | - | - | - | - | - | - | - | - | - | - |
| 9/28 | at IND | 1 | 0 | 9 | 6 | 3 | - | - | - | - | - | - | - | - | - | - | - |
| 10/5 | CLV | 1 | 1 | 9 | 4 | 5 | - | - | - | - | - | - | 2 | - | - | - | - |
| 10/12 | JAX | 1 | 1 | 7 | 3 | 4 | - | - | - | - | - | - | - | - | 1 | 41 | 0 |
| 10/19 | at WAS | 1 | 1 | 9 | 5 | 4 | - | - | - | - | - | - | - | - | 1 | 2 | 0 |
| 10/26 | HST | 1 | 1 | 11 | 8 | 3 | 1.0 | 7.0 | - | - | - | - | 1 | - | - | - | - |
| 11/9 | at BLT | 1 | 1 | 12 | 7 | 5 | - | - | - | - | - | - | - | - | - | - | - |
| 11/17 | PIT | 1 | 1 | 9 | 3 | 6 | 2.0 | 12.5 | - | - | - | - | - | - | - | - | - |
| 11/23 | at PHI | 1 | 1 | 6 | 4 | 2 | - | - | - | - | - | - | - | - | - | - | - |
| 11/30 | at HST | 1 | 1 | 6 | 2 | 4 | - | - | - | - | - | - | 1 | - | - | - | - |
| 12/7 | NYG | 1 | 1 | 8 | 3 | 5 | - | - | - | - | - | - | - | - | - | - | - |
| 12/14 | NYJ | 1 | 1 | 6 | 4 | 2 | - | - | - | - | - | - | - | - | - | - | - |
| 12/18 | at JAX | 1 | 1 | 5 | 2 | 3 | - | - | - | - | - | - | - | - | - | - | - |
| 12/28 | IND | 1 | 1 | 6 | 2 | 4 | - | - | - | - | - | - | - | - | - | - | - |
| 2014 | Totals | 16 | 12 | 107 | 55 | 52 | 3.0 | 19.5 | 0 | 0 | 0 | 0 | 4 | 0 | 2 | 43 | 0 |

CAREER FUMBLES

| Date | Орр | Qtr | Dwn | Last LOS | Fumbled | Forced | Recovered | Yds |
|----------|-------------|-----|-------|----------|----------------------|-------------------|--------------------|-----|
| 10/12/14 | TEN vs. JAX | 4 | 1 | TEN 26 | WR Cecil Shorts III | CB Jason McCourty | Williamson | 41 |
| 10/19/14 | TEN at WAS | 1 | 3 | WAS 25 | QB Kirk Cousins** | LB Derrick Morgan | Williamson | 2 |
| 12/11/16 | TEN vs. DEN | 4 | 1**** | DEN 29 | TE A.J. Derby | Williamson | S Daimion Stafford | 0 |
| 10/16/17 | TEN vs. IND | 3 | 2 | IND 19 | TE Jack Doyle | Williamson | LB Wesley Woodyard | 0 |
| 12/31/17 | TEN vs. JAX | 4 | 2 | 50 | RB Leonard Fournette | Williamson | Fournette | _ |

**Caused on a sack

****Final Defensive Play of the Game



FOLLOW BRIAN

@bjwint67

(O) @rarebreed66

PRO CAREER

• Former third-round selection by the Jets (2013) who started 18of-22 games at left guard over his first two seasons, moving to right guard (2015) and starting 36-of-42 games over the last three seasons.

• Last season (2017), started 13 games at right guard...Protected a passing offense that ranked 10th in the NFL in completion percentage (63.3), while QB Josh McCown set career-highs in completions, completion percentage, yards, passing touchdowns and rushing touchdowns...Blocked for a rushing offense that amassed 190+ yards on the ground three times, one of only five teams to accomplish the feat in 2017, while RB Bilal Powell set a career best with 772 yards rushing and five touchdowns on the ground.

| | | | CAF | REER STATI | STICS |
|--------|--------|----|-----|------------|-------|
| Year | Team | GP | GS | Off PT | ST PT |
| 2013 | Jets | 16 | 12 | 72.59 | 13.54 |
| 2014 | Jets | 6 | 6 | 34.09 | 0.85 |
| 2015 | Jets | 16 | 10 | 69.22 | 16.21 |
| 2016 | Jets | 13 | 13 | 77.35 | 9.66 |
| 2017 | Jets | 13 | 13 | 77.97 | 5.53 |
| Career | Totals | 64 | 54 | 66.00 | 9.20 |

CAREER TRANSACTIONS

- 12/27/17, NYJ, IR
- 01/17/17, NYJ, Contract Extension
- 12/21/16, NYJ, IR
- 10/13/14, NYJ, IR
- 04/26/13, NYJ, D3 (72)

SEASON-BY-SEASON REVIEW

2017 NEW YORK JETS

(GP|GS|DNP|IA): 13|13|0|2

Started 13 games at right guard...Protected a passing offense that ranked 10th in the NFL in completion percentage (63.3), while QB Josh McCown set career-highs in completions, completion percentage, yards, passing touchdowns and rushing touchdowns...Blocked for a rushing offense that amassed 190+ yards on the ground three times, one of only five teams to accomplish the feat in 2017, while RB Bilal Powell set a career best with 772 yards rushing and five touchdowns on the ground. **SEASON HIGHLIGHTS:(12/3 vs. KC)**...Blocked for McCown,

allowing no sacks as he threw for 331 yards and a touchdown. **(11/26 vs. CAR)**...Blocked for QB Josh McCown as he threw for 307 yards and three touchdowns. **(11/2 vs. BUF)**...Started on an offensive line that blocked for an offense that ran for 194 yards. **(10/15 vs. NE)**...Blocked for an offense that threw for 354 yards. **(10/1 vs. JAX)**...Blocked for a rushing offense that eclipsed the 200-yard plateau for the first time since 10/18/15.

2016 NEW YORK JETS

(GP|GS|DNP|IA): 13|13|0|1

Had a career-high 13 starts before being placed on injured reserve in Week 16...Part of an offensive line that ranked 12th in rushing and helped RB Bilal Powell to career-bests in rushing (722 yards) and rushing average of 5.5 yards-per-carry, which ranked second in the NFL, and paved the way for RB Matt Forté's seven rushing touchdowns (the third-highest total in his career). **SEASON HIGHLIGHTS: (12/11 vs. SF)**...Started on the offensive line in which Powell rushed for 145 yards and two touchdowns, including the game winning touchdown in OT. **(10/30 at CLV)**...Started on an offensive line that powered 171 rushing yards and three rushing touchdowns. **(9/15 at BUF)**...Started on the offensive line that helped Forté rush for three touchdowns.

(9/11 vs. CIN)...Blocked for rushing offense that produced 152 yards and allowed only one sack to a defense that ranked 10th in sacks in 2015.

2015 NEW YORK JETS

(GP|GS|DNP|IA): 16|10|0|0

Saw action in all 16 games, starting 10 games at right guard including the final nine after replacing an injured RG Willie Colon...Part of an offensive line that established a new franchise mark for total yards (5,896) – including 400+ yard performances in four of the final six games – and net passing yards (4,057), while ranking 11th in points per game (24.2), the most by a Jets team since 2008...Helped Ryan Fitzpatrick set a new team mark for passing touchdowns (31), while WR Brandon Marshall assembled the best season by a Jets receiver, posting single-season club records in receptions (109), receiving yards (1,502) and receiving touchdowns (14)...Paved the way for the RB Chris Ivory's AFC-leading 1,070 yards rushing, his first 1,000-yard season... Following a league-worst red zone offense in 2014, the offense ranked as the third best in the red zone, producing the NFL's thirdbest red zone touchdown percentage (66.0%) and the best goal-to-go touchdown percentage (84.6%)...Protected Fitzpatrick, allowing just 19 sacks, the fifth-fewest of any quarterback in the league and the lowest total for a 16-game Jets starter since 2001. SEASON HIGHLIGHTS: (12/27 vs. NE)...Blocked for an offense that produced over 400 total yards (428) for the fourth time in the last six games. (12/13 vs. TEN)... Paved the way for an offense that registered 439 total yards and 183 yards on the ground, blocking for lvory who finished with his third 100yard performance of the season en route to establishing a new singleseason high with 914 yards rushing. (12/6 at NYG) ... In the overtime win, blocked for an offense that recorded 463 yards in the overtime win, including a season-best 390 yards passing for Fitzpatrick. (11/29 vs. MIA)...For the second time this season, helped an offense that gained



BRIAN WINTERS

over 400 yards (411) against MIA. **(NFL INTERNATIONAL SERIES: 10/4 at MIA)**...In the victory at Wembley Stadium in London, made his first start of the season in place of injured Colon...Part of an offensive line that helped block for 200+ yards rushing, including a career best 166 from RB Chris Ivory...Did not allow a sack for the third time in the season's first four games.

2014 NEW YORK JETS

(GP|GS|DNP|IA): 6|6|0|0

Started all six games in which he appeared...Placed on injured reserve after a knee injury suffered in Week Six. **SEASON HIGHLIGHTS: (9/22 vs. CHI)**...Provided protection for Geno Smith to complete 26-of-43 passes for 316 yards with one touchdown. **(9/7 vs. OAK)**...Helped pave the way for 212 rushing yards on 34 carries (6.2 average).

2013 NEW YORK JETS

(GP|GS|DNP|IA): 16|12|0|0

Rookie offensive lineman joined a veteran starting lineup at left guard in Week Five...Played in all 16 games with 12 starts and helped block for the sixth-best rushing offense in the league. **SEASON HIGHLIGHTS:**

(12/29 at MIA)...Part of an offensive line that did not allow a sack for a second-consecutive game...Helped offense tally 374 total yards, including 154 on the ground. (12/22 vs. CLV)...Helped offense gain 422 total yards, including a season-high 208 on the ground, and did not allow a sack of Geno Smith. (11/3 vs. NO)...Paved the way for a season-high 198 yards rushing on 36 carries (5.5 average) by the offense. (10/20 vs. NE)...Helped team churn out 177 yards on 52 carries, including 34 rushes for 104 yards from RB Chris Ivory. (10/7 at ATL)...Made his first career start at left guard on Monday Night Football. (9/8 vs. TB)...Made his NFL debut appearing on special teams.

BEFORE THE NFL

• Started in every game (50) for Kent State with starts at both left tackle (34) and right tackle (16), including 14 games as a senior on way to being named first-team All-MAC from the league's coaches and media.

• Earned All-Ohio, All-State and All-Northeast Ohio Conference honors as a two-star prospect (Scout.com) his senior season at Hudson (OH) HS.

OFF THE FIELD

- Majored in criminal justice with a minor in business at Kent State.
- Competed in wrestling at Hudson (OH) HS and received All-North Ohio Conference honors three times.

SEASON IN REVIEW





2017 SEASON STATISTICS

| Won 5, Lost 1 1 | | | | | | | | | Rushing | | | No. | Yds | Avg | Lor | na |
|---|--|--------------------------------------|---|--|--|---|--|--|--|------|----------|---|--|--|------------------------------------|------------|
| Date | | /L | | Sc | ore | | | Opponent | B.Powell | | | 178 | 772 | 4.3 | | 75t |
| 09/10/2017 | | Ĺ | | 12- | | | | ffalo Bills | M.Forté | | | 103 | 381 | 3.7 | | 20 |
| 09/17/2017 | | L | | 20- | | ä | | d Raiders | E.McGuire | | | 88 | 315 | 3.6 | | 59t |
| 09/24/2017 | | Ν | | | - 6 | | | Dolphins | J.McCown | | | 37 | 124 | 3.4 | | 22 |
| 10/01/2017 | | N | | 23- | | | | e Jaguars | B.Petty | | | 7 | 55 | 7.9 | | 24 |
| 10/08/2017 | | N | | 17- | | | | d Browns | A.Stewart | | | 7 | 27 | 3.9 | | 11 |
| 10/15/2017 | | L | | 17- | | Ne | | d Patriots | J.Natson | | | 1 | 15 | 15.0 | | 15 |
| 10/22/2017 | | L | | 28- 20- | | | | Dolphins | R.Anderson | | | 3 1 | 9 3 | 3.0 3.0 | | 7 3 |
| 10/29/2017 11/02/2017 | | N | | 20- 34- | | | | a Falcons ffalo Bills | T.Cadet L.Thomas | | | 2 | 3 1 | 3.0 0.5 | | 3 1 |
| 11/12/2017 | | L | | 10- | | at Tami | | iccaneers | Team | | | 42 7 | 1,702 | 4.0 | 7 | /5t |
| 11/26/2017 | | L | | 27- | | aciani | | Panthers | Opponents | | | 466 | 1,887 | 4.0 | | 70 |
| 12/03/2017 | | N | | 38- | | | | City Chiefs | | | | | ., | | | |
| 12/10/2017 | | L | | | 23 | | | r Broncos | Receiving | | | No. | Yds | Avg | Lor | ng |
| 12/17/2017 | | L | | 19- | 31 | at N | lew Orlea | ans Saints | J.Kearse | | | 65 | 810 | 12.5 | | 51 |
| 12/24/2017 | | L | | | 14 | Los | Angeles | Chargers | R.Anderson | | | 63 | 941 | 14.9 | | 69t |
| 12/31/2017 | | L | | 6- | 26 | at Ne | w Englan | d Patriots | A.Seferian-Jenki | ns | | 50 | 357 | 7.1 | | 28 |
| | | | | Vanle | | | 0 | | M.Forté | | | 37 | 293 | 7.9 | | 34 |
| | | r | lew | York | | | Upp | onent | B.Powell J.Kerley | | | 23 22 | 170 217 | 7.4 9.9 | | 31 31t |
| Total First Downs | | | | | 269 | | | 329 | E.McGuire | | | 17 | 177 | 9.9 10.4 | | 310 |
| Rushing | | | | | 77 157 | | | 88 | C.Hansen | | | 9 | 94 | 10.4 | | 38 24 |
| Passing Penaltv | | | | | 157 35 | | | 191 50 | E.Tomlinson | | | 8 | 121 | 15.1 | | 34 |
| Penalty 3rd Down: Made/Att | | | | | 35 81/228 | | | 50 82/221 | N.Sterling | | | 6 | 82 | 13.7 | | 35 |
| Brd Down Pct. | | | | | 35.5% | | | 37.1% | A.Stewart | | | 6 | 82 | 13.7 | | 46 |
| 4th Down: Made/Att | | | | | 7/13 | | | 5/11 | L.Thomas | | | 6 | 43 | 7.2 | | 15 |
| 4th Down Pct. | | | | | 53.8% | | | 45.5% | W.Tye | | | 4 | 38 | 9.5 | | 21 |
| Possession Avg. | | | | | 29:55 | | | 30:05 | T.Cadet | | | 3 | 26 | 8.7 | | 13 |
| Total Net Yards | | | | | 4,884 | | | 5,636 | J.Natson | | | 2 | 18 | 9.0 | | 19 |
| Avg. Per Game | | | | | 305.3 | | | 352.3 | M.Williams | | | 1 | 31 | 31.0 | | 31 |
| Total Plays | | | | | 984 | | | 1,052 | C.Peake | | | 1 | 3 | 3.0 | | 3 |
| Avg. Per Play | | | | | 5.0 | | | 5.4 | B.Qvale Team | | | 0 323 | -2 3,501 | 0 10.8 | | -2 69t |
| Net Yards Rushing | | | | | 1,702 | | | 1,887 | Opponents | | | 323 | 3,501 | 11.8 | | 69t 79t |
| Avg. Per Game | | | | | 106.4 | | | 117.9 | | | | 327 | 3,704 | 11.7 | 4 | /71 |
| Total Rushes | | | | | 427 | | | 466 | Intercepti | ons | | No. | Yds | Avg | Lo | ong |
| Net Yards Passing Avg. Per Game | | | | | 3,182 198.9 | | | 3,749 234.3 | M.Maye | | | 2 | 44 | 22.0 | | 32 |
| Sacked/Yards Lost | | | | | 47/319 | | | 234.3 | T.Brooks | | | 2 | 13 | 6.5 | | 13 |
| Gross Yards | | | | | 3,501 | | | 3,904 | J.Burris | | | 1 | 48 | 48.0 | | 48 |
| Attempts/Completions | 5 | | | 5 | 10/323 | | | 558/329 | M.Claiborne | | | 1 | 28 | 28.0 | | 28 |
| Completion Pct. | 5 | | | | 63.3% | | | 59.0% | K.Ealy | | | 1 | 9 | 9.0 | | 9 |
| Had Intercepted | | | | | 12 | | | 11 | L.Williams | | | 1 | 6 | 6.0 | | 6 |
| Punts/Average | | | | 9 | 4/46.6 | | | 87/45.7 | M.Wilkerson | | | 1 | 3 | 3.0 | | 3 |
| Net Punting Avg. | | | | | 40.5 | | | 42.4 | B.Skrine | | | 1 1 | 0 0 | 0.0 0.0 | | 0 0 |
| Penalties/Yards | | | | 119 | /1,035 | | | 114/981 | D.Roberts Team | | | 11 | 151 | 13.7 | | 48 |
| Fumbles/Ball Lost | | | | | 25/12 | | | 19/9 | Opponents | | | 12 | 126 | 10.5 | | 40 32 |
| Touchdowns | | | | | 32 | | | 46 | | | | 12 | 120 | 10.5 | | 32 |
| Rushing | | | | | 13 | | | 13 | Punting | No | Yds | Avg | Net | TB | In | Lg |
| Passing | | | | | 19 0 | | | 30 3 | L.Edwards | 94 | 4,378 | 46.6 | 40.5 | 4 | 33 | 70 |
| Returns | | | | | U | | | 3 | Team | 94 | 4,378 | 46.6 | 40.5 | 4 | 33 | 70 |
| | ter ₀₁ | | Q2 | Q | 2 | Q4 | ОТ | Pts | Opponents | 87 | 3,979 | 45.7 | 42.4 | 6 | 28 | 65 |
| Score by Quai | | | 86 | 8 | | 67 | 3 | 298 | Punt Retu | rnc | Ret | FC | Yds | Ave | | |
| | | | 101 | 6 | | 139 | 0 | 382 | J.Kerley | 113 | 16 | гс 9 | 85 | Avg 5.3 | LO | ong 15 |
| Team | 62 | | | 0 | , | 107 | 0 | 002 | J.Natson | | 16 | 8 | 38 | 2.4 | | 17 |
| Score by Quai Team Opponents | | | 101 | | | | Sfty | Pts | K.Ravmond | | 5 | 3 | 38 | 7.6 | | 25 |
| Team Opponents | 62 75 | Pa | | ΡΔΤ | FG | 201 | | | | | | | | | | 10 |
| Team | 62 75 Ru | Pa 0 | Rt | PAT 29/29 | FG 25/30 | 2pt 0 | Ō | 104 | E.MCGuire | | 1 | 2 | 10 | 10.0 | | |
| Team Opponents Scoring тр | 62 75 Ru 0 | | Rt | PAT 29/29 0/0 | FG 25/30 0/0 | | | 104 42 | E.McGuire Team | | 38 | 2 22 | 10 171 | 10.0 4.5 | | 25 |
| Team Dpponents Scoring TD C.Catanzaro 0 R.Anderson 7 J.McCown 5 | 62 75 Ru 0 5 | 0 | Rt 0 | 29/29 | 25/30 0/0 0/0 | 0 | Ō | | | | • | | | | | 25 60t |
| Team Dpponents Scoring TD C.Catanzaro 0 R.Anderson 7 J.McCown 5 3.Powell 5 | 62 75 Ru 0 5 5 | 0 7 0 0 | Rt 0 0 0 | 29/29 0/0 0/0 0/0 | 25/30 0/0 0/0 0/0 | 0 0 0 0 | 0 0 0 0 | 42 30 30 | Team Opponents | | 38 49 | 22 23 | 171 491 | 4.5 10.0 | | 60t |
| Team Opponents Scoring TD C.Catanzaro 0 R.Anderson 7 J.McCown 5 3.Powell 5 J.Kearse 5 | 62 75 Ru 0 5 5 5 0 | 0 7 0 5 | Rt 0 0 0 0 | 29/29 0/0 0/0 0/0 0/0 | 25/30 0/0 0/0 0/0 0/0 | 0 0 0 0 | 0 0 0 0 0 | 42 30 30 30 | Team Opponents Kickoff Re | turn | 38 49 | 22 23 No. | 171 491 Yds | 4.5 10.0 Avg | Long | 60t J |
| Team Opponents Scoring TD C.Catanzaro 0 R.Anderson 7 J.McCown 5 3.Powell 5 J.Kearse 5 M.Forté 3 | 62 75 Ru 0 5 5 0 2 | 0 7 0 5 1 | Rt 0 0 0 0 0 | 29/29 0/0 0/0 0/0 0/0 0/0 | 25/30 0/0 0/0 0/0 0/0 0/0 | 0 0 0 0 0 | 0 0 0 0 0 0 | 42 30 30 30 18 | Team Opponents Kickoff Re J.Natson | turn | 38 49 | 22 23 No. 16 | 171 491 Yds 325 | 4.5 10.0 Avg 20.3 | Long 32 | 60t |
| Team Dpponents SCOTING TD C.Catanzaro 0 R.Anderson 7 J.McCown 5 B.Powell 5 J.Kearse 5 J.Kearse 5 A.Seferian-Jenkins 3 | 62 75 Ru 0 5 5 0 2 0 | 0 7 0 5 1 3 | Rt 0 0 0 0 0 0 | 29/29 0/0 0/0 0/0 0/0 0/0 0/0 | 25/30 0/0 0/0 0/0 0/0 0/0 0/0 | 0 0 0 0 | 0 0 0 0 0 0 0 | 42 30 30 30 18 18 | Team Opponents Kickoff Re J.Natson A.Stewart | turn | 38 49 | 22 23 No. 16 9 | 171 491 Yds 325 173 | 4.5 10.0 Avg 20.3 19.2 | Long 32 32 | 60t |
| Team Opponents SCOTING TD C.Catanzaro 0 A.Anderson 7 J.McCown 5 3.Powell 5 J.Kearse 5 M.Forté 3 A.Seferian-Jenkins 3 M.Seferian-Jenkins 2 | 62 75 Ru 0 5 5 0 2 0 1 | 0 7 0 5 1 3 | Rt 0 0 0 0 0 0 0 | 29/29 0/0 0/0 0/0 0/0 0/0 0/0 0/0 | 25/30 0/0 0/0 0/0 0/0 0/0 0/0 0/0 | 0 0 0 0 0 0 1 | 0 0 0 0 0 0 0 0 | 42 30 30 18 18 14 | Team Opponents Kickoff Re J.Natson A.Stewart E.McGuire | turn | 38 49 | 22 23 No. 16 9 4 | 171 491 Yds 325 173 83 | 4.5 10.0 20.3 19.2 20.8 | Long 32 32 24 | 60t |
| Team Opponents Scoring TD C.Catanzaro 0 R.Anderson 7 J.McCown 5 3.Powell 5 J.Kearse 5 M.Forté 3 A.Seferian-Jenkins 3 A.Seferian-Jenkins 2 E.McGuire 2 E.Tomlinson 1 | 62 75 Ru 0 5 5 0 2 0 1 0 | 0 7 0 5 1 3 1 | Rt 0 0 0 0 0 0 0 0 0 | 29/29 0/0 0/0 0/0 0/0 0/0 0/0 0/0 0/0 | 25/30 0/0 0/0 0/0 0/0 0/0 0/0 0/0 0/0 | 0 0 0 0 0 0 1 0 | 0 0 0 0 0 0 0 0 0 0 | 42 30 30 18 18 14 6 | Team Opponents Kickoff Re J.Natson A.Stewart E.McGuire K.Raymond | turn | 38 49 | 22 23 No. 16 9 4 3 | 171 491 Yds 325 173 83 85 | 4.5 10.0 Avg 20.3 19.2 20.8 28.3 | Long 32 32 24 40 | 60t |
| Team Dpponents Scoring TD C.Catanzaro 0 R.Anderson 7 J.McCown 5 B.Powell 5 J.Kearse 5 M.Forté 3 A.Seferian-Jenkins 3 E.McGuire 2 E.Tomlinson 1 J.Kerley 1 | 62 75 Ru 0 5 5 0 2 0 1 0 0 | 0 7 0 5 1 3 1 1 | Rt 0 0 0 0 0 0 0 0 0 0 | 29/29 0/0 0/0 0/0 0/0 0/0 0/0 0/0 0/0 0/0 | 25/30 0/0 0/0 0/0 0/0 0/0 0/0 0/0 0/0 0/0 | 0 0 0 0 0 0 1 0 0 | 0 0 0 0 0 0 0 0 0 0 0 0 | 42 30 30 18 18 14 6 6 | Team Opponents Kickoff Re J.Natson A.Stewart E.McGuire K.Raymond D.Bass | turn | 38 49 | 22 23 No. 16 9 4 3 1 | 171 491 Yds 325 173 83 85 10 | 4.5 10.0 Avg 20.3 19.2 20.8 28.3 10.0 | Long 32 32 24 40 10 | 60t |
| Team Opponents SCOTING TD C.Catanzaro 0 R.Anderson 7 J.McCown 5 3.Powell 5 J.Kearse 5 M.Forté 3 A.Seferian-Jenkins 3 A.Seferian-Jenkins 2 E.McGuire 2 E.Tomlinson 1 | 62 75 Ru 0 5 5 0 2 0 1 0 0 1 3 | 0 7 0 5 1 3 1 | Rt 0 0 0 0 0 0 0 0 0 | 29/29 0/0 0/0 0/0 0/0 0/0 0/0 0/0 0/0 | 25/30 0/0 0/0 0/0 0/0 0/0 0/0 0/0 0/0 | 0 0 0 0 0 0 1 0 | 0 0 0 0 0 0 0 0 0 0 | 42 30 30 18 18 14 6 | Team Opponents Kickoff Re J.Natson A.Stewart E.McGuire K.Raymond | turn | 38 49 | 22 23 No. 16 9 4 3 | 171 491 Yds 325 173 83 85 | 4.5 10.0 Avg 20.3 19.2 20.8 28.3 | Long 32 32 24 40 | 60t |

Sacks: D.Davis 5.0, D.Bass 3.5, M.Wilkerson 3.5, D.Lee 3.0, J.Jenkins 3.0, J.Adams 2.0, L.Williams 2.0, J.Martin 1.5, S.McLendon 1.5, B.Skrine 1.0, X.Cooper 1.0, K.Ealy 1.0 Team: 28.0, Opponents: 47.0

Opponents 0/0 8/9 5/8 Fumbles Lost: J.McCown 4, J.Kerley 2, E.McGuire 2, A.Seferian-Jenkins 1, K.Raymond 1, M.Forté 1, B.Powell 1 Total: 12

1-19

1/1

1/1

Int%

2.3%

2.7%

0.0%

2.4%

2.0%

Int

9

3

0

12

11

Field Goals

TD%

4.5%

0.9%

0.0%

3.7%

5.4%

C.Catanzaro

Team

TD

18

1 0

19

30

Opponent Fumble Recoveries: B.Skrine 2, J.Jenkins 2, Ja.Adams 2, D.Davis 1, F.Bishop 1, J.Burris 1 Total: 9

20-29

6/6

6/6

Long

69t

46

31

69t

79t

30-39

4/4

4/4

7/9

Sack

39/

8/

0/

47/

28/

40-49

12/17

12/17

Lost

264

55

319

155

0

| Passing | Att | Cmp | Yds | Cmp% | Yds/Att | |
|-----------|-----|-----|-------|--------|---------|--|
| J.McCown | 397 | 267 | 2,926 | 67.3% | 7.4 | |
| B.Petty | 112 | 55 | 544 | 49.1% | 4.9 | |
| L.Edwards | 1 | 1 | 31 | 100.0% | 31.0 | |
| Team | 510 | 323 | 3,501 | 63.3% | 6.9 | |
| Opponents | 558 | 329 | 3,904 | 59.0% | 7.0 | |

90.1 225

Rating 94.5

55.0

118.8

86.1

50+

2/2

2/2

1/3

0

2017 DEFENSIVE STATISTICS



DEFENSIVE STATISTICS

| Player | Totals | Tackles | Assists | TFL | Sacks | Yards | QH | INT | Yards | PD | FF | FR | Yards |
|--------------------|--------|---------|---------|-----|-------|-------|-----|-----|-------|----|----|----|-------|
| Demario Davis | 172 | 117 | 55 | 10 | 5.0 | 21.5 | 13 | - | - | 3 | - | 1 | 12 |
| Darron Lee | 123 | 93 | 30 | 9 | 3.0 | 19.0 | 5 | - | - | 2 | 2 | - | - |
| Jamal Adams | 83 | 65 | 18 | 9 | 2.0 | 18.0 | 3 | - | - | 5 | 1 | 2 | 0 |
| Marcus Maye | 76 | 60 | 16 | 1 | - | - | - | 2 | 44 | 3 | 1 | - | - |
| Buster Skrine | 67 | 57 | 10 | 2 | 1.0 | 12.0 | 2 | 1 | 0 | 10 | 2 | 2 | 8 |
| Leonard Williams | 67 | 37 | 30 | 6 | 2.0 | 12.0 | 28 | 1 | 6 | - | - | - | - |
| Jordan Jenkins | 60 | 34 | 26 | 9 | 3.0 | 16.0 | 18 | - | - | 2 | 1 | 2 | 0 |
| Muhammad Wilkerson | 59 | 35 | 24 | 4 | 3.5 | 13.5 | 10 | 1 | 3 | 4 | - | - | - |
| Steve McLendon | 55 | 39 | 16 | 6 | 1.5 | 7.5 | 4 | - | - | - | - | - | - |
| Josh Martin | 48 | 23 | 25 | 12 | 1.5 | 8.0 | 20 | - | - | 2 | - | - | - |
| Morris Claiborne | 42 | 37 | 5 | 2 | - | - | - | 1 | 28 | 11 | - | - | - |
| Mike Pennel | 40 | 26 | 14 | - | - | - | 2 | - | - | - | - | - | - |
| Darryl Roberts | 36 | 35 | 1 | 1 | - | - | - | 1 | 0 | 9 | - | - | - |
| David Bass | 33 | 20 | 13 | 7 | 3.5 | 16.5 | 12 | - | - | - | - | - | - |
| Kony Ealy | 20 | 12 | 8 | 2 | 1.0 | 5.0 | 8 | 1 | 9 | 9 | - | - | - |
| Xavier Cooper | 16 | 12 | 4 | 2 | 1.0 | 6.0 | 4 | - | - | 1 | - | - | - |
| Justin Burris | 15 | 14 | 1 | 1 | - | - | - | 1 | 48 | 1 | 1 | 1 | 0 |
| Freddie Bishop | 14 | 8 | 6 | - | - | - | 1 | - | - | - | - | 1 | 0 |
| Julian Stanford | 12 | 8 | 4 | - | - | - | - | - | - | - | - | - | - |
| Rontez Miles | 6 | 5 | 1 | - | - | - | 1 | - | - | - | - | - | - |
| Terrence Brooks | 5 | 4 | 1 | - | - | - | 3 | 2 | 13 | 3 | - | - | - |
| Dylan Donahue | 5 | 2 | 3 | - | - | - | 4 | - | - | - | - | - | - |
| Robert Nelson | 4 | 4 | 0 | - | - | - | - | - | - | - | - | - | - |
| Claude Pelon | 3 | 2 | 1 | - | - | - | - | - | - | - | - | - | - |
| Ed Stinson | 3 | 1 | 2 | - | - | - | - | - | - | - | - | - | - |
| Obum Gwacham | 2 | 0 | 2 | - | - | - | - | - | - | - | - | - | - |
| Marcus Williams | 2 | 2 | 0 | - | - | - | - | - | - | - | - | - | - |
| | 1,068 | 752 | 316 | 83 | 28.0 | 155.0 | 138 | 11 | 151 | 65 | 8 | 9 | 20 |

| | SPECIAL T | EAMS TA | CKLES |
|------------------|-----------|----------------|---------|
| Player | Totals | Tackles | Assists |
| Rontez Miles | 26 | 20 | 6 |
| Julian Stanford | 19 | 9 | 10 |
| Josh Martin | 17 | 10 | 7 |
| Bruce Carter | 10 | 6 | 4 |
| Terrence Brooks | 7 | 6 | 1 |
| Jordan Jenkins | 6 | 3 | 3 |
| ArDarius Stewart | 6 | 1 | 5 |
| Thomas Hennessy | 5 | 4 | 1 |
| Lawrence Thomas | 4 | 2 | 2 |
| David Bass | 3 | 2 | 1 |
| Juston Burris | 3 | 1 | 2 |
| Darryl Roberts | 3 | 2 | 1 |
| Lachlan Edwards | 2 | 2 | 0 |
| Obum Gwacham | 2 | 0 | 2 |
| Marcus Maye | 2 | 1 | 1 |
| Eric Tomlinson | 2 | 2 | 0 |
| Marcus Williams | 2 | 1 | 1 |
| Jamal Adams | 1 | 0 | 1 |
| Dylan Donahue | 1 | 0 | 1 |
| Charone Peake | 1 | 1 | 0 |
| Edmond Robinson | 1 | 1 | 0 |
| Rashard Robinson | 1 | 1 | 0 |
| Neal Sterling | 1 | 1 | 0 |
| | 125 | 76 | 49 |

| | SPEC | IAL TEAMS statistic |
|-----------------------|------|--------------------------------|
| Touchdowns: | 0 | |
| Blocked Punts: | 0 | |
| Blocked Punt Returns: | 0 | |
| Blocked Field Goals: | 0 | |
| Blocked FG Returns: | 0 | |
| Blocked Extra Point: | 0 | |
| Forced Fumbles: | 1 | Thomas Hennessy (at CLV, 10/8) |
| Fumble Recoveries: | 0 | |

Key: TFL = Tackles for Loss, QH = Quarterback Hits; INT = Interception; FF = Forced Fumbles, FR = Fumble Recovery, PD = Pass Defensed



2017 FINAL STANDINGS

AMERICAN FOOTBALL CONFERENCE

| AFC EAST | | | | | | | | | | | |
|------------------------|----|----|---|------|-----|-----|-------|-------|--------|-------|---------|
| Team | w | L | Т | Pct | PF | PA | Home | Road | Div | Conf | Streak |
| z-New England Patriots | 13 | 3 | 0 | .813 | 458 | 296 | 6-2-0 | 7-1-0 | 10-2-0 | 5-1-0 | Won 3 |
| x-Buffalo Bills | 9 | 7 | 0 | .563 | 302 | 359 | 6-2-0 | 3-5-0 | 7-5-0 | 3-3-0 | Won 1 |
| Miami Dolphins | 6 | 10 | 0 | .375 | 281 | 393 | 4-4-0 | 2-6-0 | 5-7-0 | 2-4-0 | Lost 3 |
| New York Jets | 5 | 11 | 0 | .313 | 298 | 382 | 4-4-0 | 1-7-0 | 5-7-0 | 2-4-0 | Lost 4 |
| AFC NORTH | | | | | | | | | | | |
| Team | W | L | Т | Pct | PF | PA | Home | Road | Div | Conf | Streak |
| y-Pittsburgh Steelers | 13 | 3 | 0 | .813 | 406 | 308 | 6-2-0 | 7-1-0 | 10-2-0 | 6-0-0 | Won 2 |
| Baltimore Ravens | 9 | 7 | 0 | .563 | 395 | 303 | 5-3-0 | 4-4-0 | 7-5-0 | 3-3-0 | Lost 1 |
| Cincinnati Bengals | 7 | 9 | 0 | .438 | 290 | 349 | 4-4-0 | 3-5-0 | 6-6-0 | 3-3-0 | Won 2 |
| Cleveland Browns | 0 | 16 | 0 | .000 | 234 | 410 | 0-8-0 | 0-8-0 | 0-12-0 | 0-6-0 | Lost 16 |
| AFC SOUTH | | | | | | | | | | | |
| Team | W | L | Т | Pct | PF | PA | Home | Road | Div | Conf | Streak |
| y-Jacksonville Jaguars | 10 | 6 | 0 | .625 | 417 | 268 | 6-2-0 | 4-4-0 | 9-3-0 | 4-2-0 | Lost 2 |
| x-Tennessee Titans | 9 | 7 | 0 | .563 | 334 | 356 | 6-2-0 | 3-5-0 | 8-4-0 | 5-1-0 | Won 1 |
| Indianapolis Colts | 4 | 12 | 0 | .250 | 263 | 404 | 3-5-0 | 1-7-0 | 3-9-0 | 2-4-0 | Won 1 |
| Houston Texans | 4 | 12 | 0 | .250 | 338 | 436 | 3-5-0 | 1-7-0 | 3-9-0 | 1-5-0 | Lost 6 |
| AFC WEST | | | | | | | | | | | |
| Team | W | L | Т | Pct | PF | PA | Home | Road | Div | Conf | Streak |
| y-Kansas City Chiefs | 10 | 6 | 0 | .625 | 415 | 339 | 6-2-0 | 4-4-0 | 8-4-0 | 5-1-0 | Won 4 |
| Los Angeles Chargers | 9 | 7 | 0 | .563 | 355 | 272 | 5-3-0 | 4-4-0 | 6-6-0 | 3-3-0 | Won 2 |
| Oakland Raiders | 6 | 10 | 0 | .375 | 301 | 373 | 4-4-0 | 2-6-0 | 5-7-0 | 2-4-0 | Lost 4 |
| Denver Broncos | 5 | 11 | 0 | .313 | 289 | 382 | 4-4-0 | 1-7-0 | 4-8-0 | 2-4-0 | Lost 2 |

NATIONAL FOOTBALL CONFERENCE

| NFC EAST | | | | | | | | | | | |
|-----------------------|----|----|---|------|-----|-----|-------|-------|--------|-------|--------|
| Team | w | L | Т | Pct | PF | PA | Home | Road | Div | Conf | Streak |
| z-Philadelphia Eagles | 13 | 3 | 0 | .813 | 457 | 295 | 7-1-0 | 6-2-0 | 10-2-0 | 5-1-0 | Lost 1 |
| Dallas Cowboys | 9 | 7 | 0 | .563 | 354 | 332 | 3-5-0 | 6-2-0 | 7-5-0 | 5-1-0 | Won 1 |
| Washington Redskins | 7 | 9 | 0 | .438 | 342 | 388 | 5-3-0 | 2-6-0 | 5-7-0 | 1-5-0 | Lost 1 |
| New York Giants | 3 | 13 | 0 | .188 | 246 | 388 | 2-6-0 | 1-7-0 | 1-11-0 | 1-5-0 | Won 1 |
| NFC NORTH | | | | | | | | | | | |
| Team | w | L | Т | Pct | PF | PA | Home | Road | Div | Conf | Streak |
| y-Minnesota Vikings | 13 | 3 | 0 | .813 | 382 | 252 | 7-1-0 | 6-2-0 | 10-2-0 | 5-1-0 | Won 3 |
| Detroit Lions | 9 | 7 | 0 | .563 | 410 | 376 | 4-4-0 | 5-3-0 | 8-4-0 | 5-1-0 | Won 1 |
| Green Bay Packers | 7 | 9 | 0 | .438 | 320 | 384 | 4-4-0 | 3-5-0 | 5-7-0 | 2-4-0 | Lost 3 |
| Chicago Bears | 5 | 11 | 0 | .313 | 264 | 320 | 3-5-0 | 2-6-0 | 1-11-0 | 0-6-0 | Lost 1 |
| NFC SOUTH | | | | | | | | | | | |
| Team | W | L | т | Pct | PF | PA | Home | Road | Conf | Div | Streak |
| y-New Orleans Saints | 11 | 5 | 0 | .688 | 448 | 326 | 7-1-0 | 4-4-0 | 8-4-0 | 4-2-0 | Lost 1 |
| x-Carolina Panthers | 11 | 5 | 0 | .688 | 363 | 327 | 6-2-0 | 5-3-0 | 7-5-0 | 3-3-0 | Lost 1 |
| x-Atlanta Falcons | 10 | 6 | 0 | .625 | 353 | 315 | 5-3-0 | 5-3-0 | 9-3-0 | 4-2-0 | Won 1 |
| Tampa Bay Buccaneers | 5 | 11 | 0 | .313 | 335 | 382 | 4-4-0 | 1-7-0 | 3-9-0 | 1-5-0 | Won 1 |
| NFC WEST | | | | | | | | | | | |
| Team | w | L | Т | Pct | PF | PA | Home | Road | Conf | Div | Streak |
| y-Los Angeles Rams | 11 | 5 | 0 | .688 | 478 | 329 | 4-4-0 | 7-1-0 | 7-5-0 | 4-2-0 | Lost 1 |
| Seattle Seahawks | 9 | 7 | 0 | .563 | 366 | 332 | 4-4-0 | 5-3-0 | 7-5-0 | 4-2-0 | Lost 1 |
| Arizona Cardinals | 8 | 8 | 0 | .500 | 295 | 361 | 5-3-0 | 3-5-0 | 5-7-0 | 3-3-0 | Won 2 |
| San Francisco 49ers | 6 | 10 | 0 | .375 | 331 | 383 | 3-5-0 | 3-5-0 | 3-9-0 | 1-5-0 | Won 5 |

x - Clinched Playoffs; y - Clinched Division; z - Clinched Conference

WILD CARD PLAYOFFS

Saturday, January 6, 2018 Tennessee 22, KANSAS CITY 21 Atlanta 26, LOS ANGLES RAMS 13

Sunday, January 7, 2018 Buffalo 3, JACKSONVILLE 10 Carolina 26, NEW ORLEANS 31 **DIVISIONAL PLAYOFFS** Saturday, January 13, 2018

Atlanta 10, PHILADELPHIA 15 Tennessee 14, NEW ENGLAND 35

Sunday, January 14, 2018 Jacksonville 45, PITTSBURGH 42 New Orleans 24, MINNESOTA 29

CONF. CHAMPIONSHIPS

Sunday, January 21, 2017 Jacksonville 20, NEW ENGLAND 24 Minnesota 7, PHILADELPHIA 38

SUPER BOWL LII Sunday, February 4, 2017 Philadelphia 41, New England 33 (at Minneapolis, MN)

2018 NEW YORK JETS MEDIA GUIDE DE NEWYORKJETS.com • @NYJETS • @NYJETSPR

227

2017 PLAYER PARTICIPATION



| No. 33 | Pos. | Name Adams, Jamal | 01 SS | 02 SS | 03 SS | 04 SS | 05 SS | 06 SS | 07 SS | 08 SS | 09 SS | 10 SS | 12 SS | 13 SS | 14 SS | 15 | 16 | 17 SS | GP 16 | GS 16 | DNP 0 | |
|-----------------|-----------------|---|------------|---------------------|-------------------|-----------------|------------------|-----------------|-----------------|-----------------|-----------------|-----------------|-----------------|-----------------|------------------|------------------|------------------|-----------------|-----------------|----------------------|-----------------|----------------|
| 11 | WR | Anderson, Robby | WR | WR | WR | WR | WR | WR | WR | WR | WR | Х | WR | WR | WR | WR | WR | WR | 16 | 15 | 0 | 0 |
| <u>47</u> 68 | <u>LB</u> T | Bass, David Beachum, Kelvin | NWT LT | <u>NWT</u> | X LT | X LT | <u>OLB</u> LT | X LT | OLB LT | X LT | X LT | LT | X LT | X LT | X LT | X | X LT | X LT | <u>13</u> 16 | <u>2</u> 16 | 0 | <u>1</u> 0 |
| 50 | LB | Bishop, Freddie | PS | X | NWT | | X | IA | IA | X | X | Х | IA | IA | IA | IA | IA | IA | 5 | 0 | 0 | 8 |
| 23 | S | Brooks, Terrence | DB | X | X | X | X | X | X | X | IA | X | X | X | X | X | Х | X | 15 | 1 | 0 | 1 |
| <u>32</u> 39 | CB RB | Burris, Juston Cadet, Travaris | X NWT | X NWT | X | X X | AI X | X X | X IA | X NWT | X | X NWT | X | IA NWT | X | CB NWT | X | X NWT | <u>14</u> 3 | <u>1</u> 0 | 0 | 2 |
| 77 | G | Carpenter, James | LG | LG | LG | LG | LG | LG | LG | LG | LG | LG | LG | LG | LG | LG | LG | LG | 16 | 16 | 0 | 0 |
| <u>54</u> 7 | <u>LB</u> K | Carter, Bruce Catanzaro, Chandler | X X | AI X | X X | X X | X X | X X | X X | X X | X X | X X | X X | X X | AI X | X X | X X | X X | <u>14</u> 16 | 0 | 0 | 2 |
| 21 | CB | Claiborne, Morris | CB | CB | CB | CB | CB | CB | CB | CB | IA | CB | CB | CB | CB | CB | CB | CB | 10 | 15 | 0 | 1 |
| 34 | CB | Clark, Jeremy | | IR/NFI | | | | | | | | | | | IA | IA | IA | X | 1 | 0 | 0 | 3 |
| <u>38</u> 75 | CB DL | Coleman, Xavier Cooper, Xavier | PS NWT | PS NWT | PS NWT | PS NWT | PS NWT | X NWT | X NWT | IR NWT | IR X | IR X | IR X | IR X | IR X | IR X | IR X | IR X | 2 | 0 | 0 | 0 |
| 56 | LB | Davis, Demario | ILB | ILB | ILB | ILB | ILB | ILB | ILB | ILB | ILB | ILB | ILB | ILB | ILB | ILB | ILB | ILB | 16 | 16 | 0 | 0 |
| 49 | LB | Donahue, Dylan | X | <u>X</u> | <u>X</u> | <u>X</u> | IR | IR | IR | IR | IR | IR | IR | IR | IR | IR | IR | IR | 4 | 0 | 0 | 0 |
| <u>70</u> 94 | G DL | Dozier, Dakota Ealy, Kony | IA DL | X X | RG DL | X | X IA | X DL | X X | X X | X | X | X X | X DL | DNP X | <u>Х</u> | RG X | RG X | <u>14</u> 15 | 3 | <u>1</u> 0 | <u>1</u> |
| 4 | Р | Edwards, Lachlan | Х | Х | Х | Х | Х | Х | Х | Х | Х | Х | Х | Х | Х | Х | Х | Х | 16 | 0 | 0 | 0 |
| <u>81</u> 3 | WR WR | Enunwa, Quincy Estime, Brisly | IR IR | IR IR | IR IR | IR IR | IR IR | IR IR | IR IR | IR IR | IR IR | IR IR | IR IR | IR IR | IR IR | IR IR | IR IR | IR IR | 0 | 0 | 0 | 0 |
| 22 | RB | Forté, Matt | RB | X | RB | IA | IA | X | X | X | RB | IA | X | RB | X | X | X | IR | 12 | 4 | 0 | 3 |
| 87 | TE | Gragg, Chris | IR | IR | IR | IR | IR | IR | IR | IR | IR | IR | IR | IR | IR | IR | IR | IR | 0 | 0 | 0 | 0 |
| <u>57</u> 5 | <u>LB</u> QB | <u>Gwacham, Obum</u> Hackenberg, Christian | NWT DNP | | <u>NWT</u> | <u>NWT</u> | IA IA | IA IA | IA IA | IA IA | IA IA | IA IA | IA IA | <u>X</u> IA | <u>X</u> IA | X DNP | X DNP | X DNP | <u> </u> | 0 | 0 4 | <u>7</u> 12 |
| 16 | WR | Hansen, Chad | X | X | IA | Х | X | X | X | X | X | X | X | X | X | X | Х | WR | 15 | 1 | 0 | 1 |
| 78 | OL | Harrison, Jonotthan | X | IA | X | X | X | IA | IA | X | X | IA | IA | IA | IA | IA | C | X | 8 | 1 | 0 | 8 |
| <u>42</u> 71 | LS T | Hennessy, Thomas Ijalana, Ben | X | X | X | X | X | X | X | X | X | X | X IA | X IA | X IA | X IA | X IA | X | <u>16</u> 11 | 0 | 0 | <u>0</u> 5 |
| 48 | LB | Jenkins, Jordan | Х | OLB | OLB | OLB | OLB | OLB | OLB | OLB | OLB | | OLB | OLB | OLB | | | OLB | 16 | 15 | 0 | 0 |
| 75 | DL | Johnson, Anthony | IR | IR | IR | IR | IR | IR | NWT | NWT | NWT | | | NWT | NWT | | | | 0 | 0 | 0 | 0 |
| <u>76</u> 31 | C CB | Johnson, Wesley Jones, Derrick | C IA | C IA | C IA | C IA | <u>С</u> Х | C IA | C IA | C IA | C IA | C IA | C IA | C DNP | C IA | L C | DNP X | <u>C</u> X | <u>15</u> 3 | <u>15</u> 0 | 1 | <u>0</u> 12 |
| 37 | RB | Judd, Akeem | NWT | NWT | NWT | NWT | NWT | NWT | NWT | PS | PS | PS | PS | PS | PS | IA | IA | IR | 0 | 0 | 0 | 2 |
| <u>10</u> 37 | WR CB | Kearse, Jermaine Keeton, Bryson | WR IR | WR IR | <u>WR</u> IR | <u>WR</u> IR | <u>WR</u> IR | <u>WR</u> IR | <u>WR</u> IR | WR IR | <u>WR</u> IR | WR IR | X IR | <u>WR</u> IR | WR IR | <u> </u> | WR IR | WR IR | <u> </u> | <u> 14 </u> 0 | 0 | 0 |
| 14 | WR | Kerley, Jeremy | IA | X | WR | X | X | X | WR | X | X | | | | | JSEXP | | | 8 | 2 | 0 | 1 |
| 58 | LB | Lee, Darron | OLB | | ILB | ILB | ILB | ILB | ILB | ILB | ILB | ILB | ILB | IA | ILB | ILB | ILB | ILB | 15 | 15 | 0 | 1 |
| <u>86</u> 89 | TE WR | Leggett, Jordan Marshall, Jalin | R/SU | IA SR/SUS | | | | IA NWT | IA PS | IA PS | IR PS | IR PS | IR PS | IR PS | IR PS | IR PS | IR PS | IR PS | 0 | 0 | <u> </u> | <u>7</u> |
| 95 | LB | Martin, Josh | Χ | OLB | X | IA | IA | X | X | OLB | OLB | | OLB | X | OLB | | | OLB | 14 | 9 | 0 | 2 |
| 55 | LB | Mauldin, Lorenzo | IR FC | IR | IR | IR | IR | IR | IR | IR | IR | IR | IR | IR | IR | IR | IR | IR | 0 | 0 | 0 | 0 |
| <u>26</u> 15 | <u>S</u> QB | Maye, Marcus McCown, Josh | FS QB | FS QB | FS QB | FS QB | FS QB | FS QB | FS QB | FS QB | FS QB | FS QB | FS QB | FS QB | FS QB | FS IR | FS IR | FS IR | <u>16</u> 13 | <u>16</u> 13 | 0 | 0 |
| 25 | RB | McGuire, Elijah | Х | Х | Х | Х | Х | RB | Х | Х | Х | Х | Х | Х | RB | Х | Х | Х | 16 | 2 | 0 | 0 |
| <u>99</u> 36 | <u>DL</u> S | McLendon, Steve Middleton, Doug | <u> </u> | <u>DL</u> IR | X IR | <u>DL</u> IR | DL IR | X IR | <u>DL</u> IR | <u>DL</u> IR | DL IR | DL IR | DL IR | <u>DL</u> IR | DL IR | DL IR | DL IR | DL IR | <u> </u> | <u> </u> | 0 | 00 |
| 45 | S | Miles, Rontez | IA | IA | IA | X | X | X | X | X | X | X | X | X | X | X | X | X | 13 | 0 | 0 | 3 |
| 87 | WR | Natson, JoJo | PS | PS | PS | PS | PS | PS | PS | PS | PS | Х | Х | Х | Х | Х | Х | X | 7 | 0 | 0 | 0 |
| <u>30</u> 17 | CB WR | Nelson, Robert Peake, Charone | PS X | PS X | PS X | PS IR | PS IR | PS IR | <u>PS</u> IR | X IR | X IR | IA IR | IA IR | IA IR | <u>NWI</u> IR | <u>NWT</u> IR | <u>NWI</u> IR | IR | 2 | 0 | 0 | <u>3</u> |
| 91 | DL | Pelon, Claude | Х | NWT | PS | PS | PS | PS | PS | PS | PS | PS | PS | | | | | RPS/IR | 1 | 0 | 0 | 0 |
| <u>98</u> 9 | DL | Pennel, Mike | X | X | X DNP | DL | X | Х | X | X | X | X DNP | X DNP | X | X | <u>X</u> | DL | DL | 16 | 3 | 0 | 0 |
| 9 29 | QB RB | <u>Petty, Bryce</u> Powell, Bilal | AI X | DNP RB | X | DNP RB | DNP RB | DNP IA | DNP RB | DNP RB | DNP X | RB | RB | DNP X | X | QB RB | QB RB | QB RB | 4 | 10 | 0 | <u>1</u> |
| 79 | OL | Qvale, Brent | Х | TE | Х | RT | Х | Х | Х | RT | RT | Х | Х | Х | Х | TE | Х | RT | 16 | 6 | 0 | 0 |
| 84 27 | WR CB | Raymond, Kalif Roberts, Darryl | X X | X X | PS CB | NWT X | NWT IA | NWT CB | NWT X | NWT CB | NWT CB | NWT X | NWT X | NWT X | NWT X | <u>NWT</u> X | NWT X | <u>NWT</u> X | <u> </u> | <u> 0 </u> 4 | 0 | 0 |
| 53 | LB | Robinson, Edmond | X | NWT | NWT | IR | IR | IR | IR | IR | IR | IR | IR | IR | IR | IR | NWT | | 15 | 0 | 0 | 0 |
| 36 | СВ | Robinson, Rashard | NWT | NWT | NWT | NWT | NWT | NWT | NWT | NWT | Х | Х | Х | СВ | Х | Х | IA | IA | 6 | 1 | 0 | 2 |
| <u>88</u> 72 | <u>TE</u> T | Seferian-Jenkins, Austin Shell, Brandon | R/SU RT | <u>SR/SUS</u> RT | <u>s te</u> RT | TE IA | TE RT | TE RT | <u>TE</u> RT | TE IA | TE IA | TE RT | TE RT | X RT | TE RT | X RT | X RT | IA IA | <u>13</u> 12 | <u>10</u> 12 | 0 | <u>1</u> 4 |
| 93 | DL | Simon, Deon | PS | PS | PS | PS | PS | PS | PS | PS | PS | PS | PS | PS | PS | PS | PS | IA | 0 | 0 | 0 | 1 |
| <u>41</u> 19 | CB | Skrine, Buster | CB | CB | CB | CB | CB | CB | CB | IA | CB | | CB | CB | CB | CB | CB | CB | 15 | 15 | 0 | |
| <u>19</u> 51 | LB | Smith, Devin Stanford, Julian | IR X | IR X | IR X | IR X | IR X | IR X | IR X | IR X | IR X | IR X | IR X | IR ILB | IR X | IR X | IR X | IR X | 0 | 0 | 0 | 0 |
| 85 | TE | Sterling, Neal | IA | Х | Х | Х | NWT | NWT | NWT | DNP | Х | Х | Х | Х | Х | TE | Х | Х | 11 | 1 | 1 | 1 |
| <u>18</u> 97 | DL WR | Stewart, ArDarius Stinson, Ed | WR | X NWT | X | X NWT | X X | X X | X X | AI X | X | X IR | X IR | WR IR | X IR | X IR | X IR | X IR | <u>15</u> 4 | 2 | 0 | <u>1</u> |
| <u>97</u> 37 | RB | Thomas, Jahad | | NWT | | | | | NWT | | | | NWT | | NWT | | PS | DNP | <u> </u> | 0 | 1 | 0 |
| 44 | FB | Thomas, Lawrence | PS | Х | Х | Х | Х | Х | Х | Х | IA | FB | FB | Х | FB | Х | FB | Х | 14 | 4 | 0 | 1 |
| 83 82 | TE TE | Tomlinson, Eric Tye, Will | TE X | IA TE | IA X | TE IA | TE NWT | TE | X | TE NWT | TE NWT | TE NWT | TE NWT | TE NWT | X NWT | TE NWT | TE NWT | TE NWT | <u>14</u> 3 | <u>12</u> 1 | 0 | 2 |
| 82 | WR | Whitehead, Lucky | NWT | | NWT | | NWT | | NWT | | NWT | | PS | PS | PS | PS | PS | IA | 0 | 0 | 0 | 1 |
| 96 | DL | Wilkerson, Muhammad | | DL | DL | DL | DL | DL | DL | DL | DL | DL | DL | Х | DL | IA | IA | IA | 13 | 12 | 0 | 3 |
| 92 | DL CB | Williams, Leonard Williams, Marcus | DL X | DL X | DL X | DL X | DL X | DL NWT | DL NWT | DL NWT | DL NWT | <u>16</u> 5 | <u> </u> | 0 | 0 |
| 20 | СΒ | | | | 2 K | /\ | /\ | | | | | | | 1 | RG | | IA | | 0 | 5 | ~ | 2 |

.

2017 GAME-BY-GAME STARTERS

229



| | | | | | | | | | | OFFENS | OFFENSIVE STARTERS | TERS |
|-------|---------|-------------------|-----------|--|------------------------|----------------|----------------|--------------|-----------|----------|---------------------------|-------|
| DATE | OPP | QB | RB | RB | TE | WR | WR | 5 | LG | С | RG | RT |
| 9/10 | at BUF | McCown | Forté (| Stewart (WR) | Tomlinson | Anderson | Kearse | Beachum | Carpenter | Johnson | Winters | Shell |
| 9/17 | at OAK | McCown | Powell | Qvale (TE) | Туе | Anderson | Kearse | Beachum | Carpenter | Johnson | Winters | Shell |
| 9/24 | MIA | McCown | Forté | Kerley (WR) Seferian-Jenkins | òeferian-Jenkins | Anderson | Kearse | Beachum | Carpenter | Johnson | Dozier | Shell |
| 10/1 | JAX | McCown | PowellTo | PowellTomlinson (TE) Seferian-Jenkins | òeferian-Jenkins | Anderson | Kearse | Beachum | Carpenter | Johnson | Winters | Qvale |
| 10/8 | at CLV | McCown | PowellTo | PowellTomlinson (TE) Seferian-Jenkins | òeferian-Jenkins | Anderson | Kearse | Beachum | Carpenter | Johnson | Winters | Shell |
| 10/15 | NE | McCown | McGuireTc | McGuireTomlinson (TE) Seferian-Jenkins | èeferian-Jenkins | Anderson | Kearse | Beachum | Carpenter | Johnson | Winters | Shell |
| 10/22 | at MIA | McCown | Powell | Powell Kerley (WR) Seferian-Jenkins | Seferian-Jenkins | Anderson | Kearse | Beachum | Carpenter | Johnson | Winters | Shell |
| 10/29 | ATL | McCown | PowellTo | PowellTomlinson (TE) Seferian-Jenkins | Seferian-Jenkins | Anderson | Kearse | Beachum | Carpenter | Johnson | Winters | Qvale |
| 11/2 | BUF | McCown | FortéTc | FortéTomlinson (TE) Seferian-Jenkins | Seferian-Jenkins | Anderson | Kearse | Beachum | Carpenter | Johnson | Winters | Qvale |
| 11/12 | at TB | McCown | Powell | Powell Thomas (FB) Seferian-Jenkins | | Tomlinson (TE) | Kearse | Beachum | Carpenter | Johnson | Winters | Shell |
| 11/26 | CAR | McCown | Powell | Thomas (FB) S | Seferian-Jenkins | Anderson 7 | Tomlinson (TE) | Beachum | Carpenter | Johnson | Winters | Shell |
| 12/3 | KC | McCown | Forté (| Stewart (WR) | Tomlinson | Anderson | Kearse | Beachum | Carpenter | Johnson | Winters | Shell |
| 12/10 | at DEN | McCown | McGuire | Thomas (FB) S | Seferian-Jenkins | Anderson | Kearse | Beachum | Carpenter | Johnson | Winters | Shell |
| 12/17 | at NO | Petty | Powell | Sterling (TE) | Tomlinson | Anderson | Qvale (TE) | Beachum | Carpenter | Johnson | Winters | Shell |
| 12/24 | LAC | Petty | Powell | Thomas (FB) | Tomlinson | Anderson | Kearse | Beachum | Carpenter | Harrison | Dozier | Shell |
| 12/31 | at NE | Petty | Powell | Powell Hansen (WR) | Tomlinson | Anderson | Kearse | Beachum | Carpenter | Johnson | Dozier | Qvale |
| | | | | | | | | | | | DEEENCIVE STARTERS | TERS |
| DATE | OPP | פר | סר | 믿 | OLB | ILB | ILB | OLB | CB | CB | S | S |
| 9/10 | at BUF | Wilkerson | McLendon | L. Williams | Ealy (DL) | Davis | Lee | Brooks (DB) | Claiborne | Skrine | Adams | Мауе |
| 9/17 | at OAK | Wilkerson | McLendon | L. Williams | Martin | Davis | Lee | Jenkins | Claiborne | Skrine | Adams | Maye |
| 9/24 | MIA | Wilkerson | Ealy | L. Williams | Jenkins | Davis | Lee | Roberts (CB) | Claiborne | Skrine | Adams | Maye |
| 10/1 | | Wilkerson | McLendon | L. Williams | Pennel (DL) | Davis | Lee | Jenkins | Claiborne | Skrine | Adams | Maye |
| 10/15 | ļ | Wilkerson | | | | | | Jenking | Claiborno | Ckrino | | Maya |
| 10/22 | at MIA | Wilkerson | McLendon | L. Williams | Bass | Davis | Lee | Jenkins | Claiborne | Skrine | Adams | Maye |
| 10/29 | ATL | Wilkerson | McLendon | L. Williams | Martin | Davis | Lee | Jenkins | Claiborne | Roberts | Adams | Maye |
| 11/2 | BUF | Wilkerson | McLendon | L. Williams | Martin | Davis | Lee | Jenkins | Roberts | Skrine | Adams | Maye |
| 11/12 | at TB | Wilkerson | McLendon | L. Williams | Martin | Davis | Lee | Jenkins | Claiborne | Skrine | Adams | Maye |
| 11/26 | CAR | Wilkerson | McLendon | L. Williams | Martin | Davis | Lee | Jenkins | Claiborne | Skrine | Adams | Мауе |
| 12/3 | KC | Ealy | McLendon | L. Williams R | Williams Robinson (CB) | Davis | Stanford | Jenkins | Claiborne | Skrine | Adams | Maye |
| 12/10 | at DEN | at DEN Wilkerson | McLendon | L. Williams | Martin | Davis | Lee | Jenkins | Claiborne | Skrine | Adams | Maye |
| 12/17 | at NO E | at NO Burris (CB) | McLendon | L. Williams | Martin | Davis | Lee | Jenkins | Claiborne | Skrine | Adams | Maye |
| 12/24 | LAC | Pennel | McLendon | L. Williams | Martin | Davis | Lee | Jenkins | Claiborne | Skrine | Adams | Maye |
| 12/31 | at NE | Pennel | McLendon | L. Williams | Martin | Davis | Lee | Jenkins | Claiborne | Skrine | Adams | Мауе |

2017 GAME-BY-GAME STATISTICS

OFFENSIVE STATISTICS

| | | First | Downs | ; | (| Offense | 9 | | | Net P | assin | g | | I | Net Ru | shing | I | P | en | Fu | ım | Т.О.Р. |
|---------------|-----|-------|-------|-----|-----|---------|-----|-----|-----|-------|-------|-----|----|-----|--------|-------|----|-----|-------|----|------|--------|
| Game | Tot | Run | Pass | Pen | Att | Yds | Avg | Att | Cmp | Yds | TD | INT | Sk | Att | Yds | Avg | TD | No | Yds | No | Lost | |
| 9/10 at BUF | 11 | 2 | 8 | 1 | 55 | 214 | 3.9 | 39 | 26 | 187 | 0 | 2 | 1 | 15 | 38 | 2.5 | 1 | 5 | 62 | 2 | 0 | 26:56 |
| 9/17 at OAK | 17 | 6 | 9 | 2 | 53 | 271 | 5.1 | 24 | 16 | 166 | 2 | 0 | 4 | 25 | 126 | 5.0 | 0 | 5 | 47 | 2 | 2 | 28:58 |
| 9/24 vs. MIA | 16 | 4 | 9 | 3 | 59 | 336 | 5.7 | 23 | 18 | 249 | 1 | 0 | 2 | 34 | 103 | 3.0 | 1 | 10 | 94 | 3 | 1 | 36:08 |
| 10/1 vs. JAX | 18 | 6 | 12 | 0 | 69 | 471 | 6.8 | 32 | 23 | 255 | 0 | 1 | 5 | 32 | 256 | 8.0 | 2 | 10 | 70 | 3 | 1 | 34:24 |
| 10/8 at CLV | 14 | 1 | 12 | 1 | 51 | 212 | 4.2 | 30 | 23 | 194 | 2 | 1 | 3 | 18 | 34 | 1.9 | 0 | 9 | 80 | 1 | 0 | 25:34 |
| 10/15 vs. NE | 23 | 6 | 15 | 2 | 75 | 408 | 5.4 | 47 | 31 | 354 | 2 | 2 | 4 | 24 | 74 | 3.1 | 0 | 6 | 69 | 1 | 1 | 33:40 |
| 10/22 at MIA | 16 | 4 | 10 | 2 | 52 | 272 | 5.2 | 27 | 17 | 209 | 3 | 1 | 3 | 22 | 92 | 4.2 | 1 | 12 | 124 | 2 | 1 | 28:02 |
| 10/29 vs. ATL | 15 | 2 | 11 | 2 | 58 | 279 | 4.8 | 33 | 26 | 257 | 2 | 0 | 3 | 22 | 43 | 2.0 | 0 | 6 | 50 | 3 | 1 | 31:41 |
| 11/2 vs. BUF | 21 | 10 | 6 | 5 | 62 | 331 | 5.3 | 20 | 14 | 140 | 1 | 0 | 1 | 41 | 194 | 4.7 | 3 | 10 | 66 | 0 | 0 | 33:30 |
| 11/12 at TB | 15 | 2 | 11 | 2 | 64 | 275 | 4.3 | 39 | 23 | 262 | 1 | 1 | 6 | 19 | 56 | 2.9 | 0 | 8 | 77 | 2 | 1 | 28:06 |
| 11/26 vs. CAR | 21 | 3 | 14 | 4 | 65 | 391 | 6.0 | 36 | 19 | 307 | 3 | 0 | 3 | 26 | 109 | 4.2 | 0 | 7 | 68 | 2 | 1 | 28:10 |
| 12/3 vs. KC | 30 | 10 | 16 | 4 | 85 | 488 | 5.7 | 36 | 26 | 331 | 1 | 0 | 0 | 49 | 157 | 3.2 | 3 | 5 | 40 | 0 | 0 | 42:49 |
| 12/10 at DEN | 6 | 4 | 1 | 1 | 48 | 100 | 2.1 | 21 | 8 | 60 | 0 | 1 | 4 | 23 | 59 | 2.6 | 0 | 4 | 20 | 1 | 1 | 22:25 |
| 12/17 at NO | 19 | 9 | 7 | 3 | 68 | 294 | 4.3 | 39 | 19 | 179 | 1 | 2 | 1 | 28 | 124 | 4.4 | 1 | 8 | 50 | 0 | 0 | 30:50 |
| 12/24 vs. LAC | 13 | 7 | 5 | 1 | 61 | 295 | 4.8 | 28 | 15 | 119 | 0 | 1 | 3 | 30 | 197 | 6.6 | 1 | 5 | 34 | 2 | 2 | 27:02 |
| 12/31 at NE | 14 | 1 | 11 | 2 | 59 | 247 | 4.2 | 36 | 19 | 232 | 0 | 0 | 4 | 19 | 40 | 2.1 | 0 | 9 | 84 | 1 | 0 | 25:11 |
| Total | 269 | 77 | 157 | 35 | 984 | 4,884 | 5.0 | 510 | 323 | 3,501 | 19 | 12 | 47 | 427 | 1,702 | 4.0 | 13 | 119 | 1,035 | 25 | 12 | 29:55 |

DEFENSIVE STATISTICS

| | | First | Downs | 5 | C | Offens | 9 | | | Net P | assin | g | | I | Net Ru | shing | | Pe | en | Fu | um | T.O.P. |
|---------------|-----|-------|-------|-----|------|--------|------|-----|-----|-------|-------|-----|----|-----|--------|-------|----|-----|-----|----|------|--------|
| Game | Tot | Run | Pass | Pen | Att | Yds | Avg | Att | Cmp | Yds | TD | INT | Sk | Att | Yds | Avg | TD | No | Yds | No | Lost | |
| 9/10 at BUF | 23 | 10 | 11 | 2 | 72 | 408 | 5.7 | 28 | 16 | 224 | 2 | 1 | 2 | 42 | 190 | 4.5 | 1 | 6 | 50 | 0 | 0 | 33:04 |
| 9/17 at OAK | 21 | 6 | 13 | 2 | 55 | 410 | 7.5 | 28 | 23 | 230 | 3 | 0 | 0 | 27 | 180 | 6.7 | 3 | 9 | 79 | 1 | 0 | 31:02 |
| 9/24 vs. MIA | 16 | 0 | 12 | 4 | 63 | 225 | 3.6 | 45 | 26 | 220 | 1 | 2 | 3 | 15 | 30 | 2.0 | 0 | 8 | 51 | 1 | 0 | 23:52 |
| 10/1 vs. JAX | 20 | 9 | 8 | 3 | 75 | 311 | 4.1 | 35 | 15 | 140 | 1 | 1 | 1 | 39 | 175 | 4.5 | 0 | 6 | 47 | 0 | 0 | 35:08 |
| 10/8 at CLV | 22 | 9 | 9 | 4 | 70 | 419 | 6.0 | 36 | 24 | 281 | 2 | 2 | 1 | 33 | 140 | 4.2 | 0 | 6 | 60 | 2 | 1 | 34:26 |
| 10/15 vs. NE | 23 | 6 | 13 | 4 | 63 | 375 | 6.0 | 38 | 20 | 257 | 2 | 1 | 0 | 25 | 118 | 4.7 | 1 | 6 | 45 | 1 | 1 | 26:20 |
| 10/22 at MIA | 25 | 3 | 16 | 6 | 65 | 357 | 5.5 | 37 | 25 | 326 | 4 | 2 | 3 | 25 | 53 | 2.1 | 0 | 9 | 76 | 1 | 0 | 31:58 |
| 10/29 vs. ATL | 18 | 4 | 12 | 2 | 62 | 386 | 6.2 | 29 | 18 | 254 | 2 | 0 | 1 | 32 | 140 | 4.4 | 0 | 6 | 68 | 4 | 2 | 28:19 |
| 11/2 vs. BUF | 21 | 3 | 13 | 5 | 69 | 307 | 4.4 | 40 | 29 | 285 | 2 | 0 | 7 | 22 | 63 | 2.9 | 1 | 11 | 99 | 4 | 3 | 26:30 |
| 11/12 at TB | 17 | 2 | 12 | 3 | 66 | 271 | 4.1 | 34 | 17 | 187 | 1 | 1 | 1 | 31 | 90 | 2.9 | 0 | 6 | 50 | 1 | 0 | 31:54 |
| 11/26 vs. CAR | 17 | 5 | 9 | 3 | 64 | 299 | 4.7 | 28 | 11 | 168 | 0 | 0 | 3 | 33 | 145 | 4.4 | 2 | 10 | 84 | 1 | 0 | 31:50 |
| 12/3 vs. KC | 17 | 3 | 14 | 0 | 46 | 474 | 10.3 | 33 | 19 | 366 | 4 | 0 | 2 | 11 | 112 | 10.2 | 0 | 8 | 30 | 0 | 0 | 17:11 |
| 12/10 at DEN | 17 | 5 | 10 | 2 | 68 | 273 | 4.0 | 31 | 19 | 200 | 1 | 0 | 2 | 35 | 84 | 2.4 | 1 | 3 | 21 | 0 | 0 | 37:35 |
| 12/17 at NO | 23 | 7 | 13 | 3 | 64 | 412 | 6.4 | 36 | 26 | 281 | 2 | 1 | 0 | 28 | 131 | 4.7 | 2 | 8 | 92 | 2 | 2 | 29:10 |
| 12/24 vs. LAC | 21 | 6 | 14 | 1 | 70 | 379 | 5.4 | 40 | 22 | 290 | 1 | 0 | 0 | 30 | 89 | 3.0 | 1 | 8 | 80 | 1 | 0 | 32:58 |
| 12/31 at NE | 28 | 10 | 12 | 6 | 80 | 330 | 4.1 | 40 | 19 | 195 | 2 | 0 | 2 | 38 | 147 | 3.9 | 1 | 4 | 49 | 0 | 0 | 34:49 |
| Total | 329 | 88 | 191 | 50 | 1052 | 5,636 | 5.4 | 558 | 329 | 3,904 | 30 | 11 | 28 | 466 | 1,887 | 4.0 | 13 | 114 | 981 | 19 | 9 | 30:05 |

SCORING BY QUARTER

| | | | | | JE | TS | | | | | OPPO | NENTS | | |
|--------|--------|--------|-----|-----|-----|-----|----|-------|-----|-----|------|-------|----|-------|
| Date | Орр | W/L | 1st | 2nd | 3rd | 4th | ОТ | Total | 1st | 2nd | 3rd | 4th | ОТ | Total |
| 9/10 | at BUF | L | 0 | 6 | 6 | 0 | - | 12 | 0 | 7 | 7 | 7 | - | 21 |
| 9/17 | at OAK | L | 0 | 10 | 3 | 7 | - | 20 | 7 | 14 | 7 | 17 | - | 45 |
| 9/24 | MIA | W | 0 | 10 | 10 | 0 | - | 20 | 0 | 0 | 0 | 6 | - | 6 |
| 10/1 | JAX | W | 7 | 3 | 10 | 0 | 3 | 23 | 7 | 3 | 0 | 10 | 0 | 20 |
| 10/8 | at CLV | W | 0 | 3 | 7 | 7 | - | 17 | 0 | 0 | 7 | 7 | - | 14 |
| 10/15 | NE | L | 7 | 7 | 0 | 3 | - | 17 | 0 | 14 | 7 | 3 | - | 24 |
| 10/22 | at MIA | L | 14 | 7 | 7 | 0 | - | 28 | 7 | 7 | 0 | 17 | - | 31 |
| 10/29 | ATL | L | 7 | 10 | 0 | 3 | - | 20 | 7 | 6 | 3 | 9 | - | 25 |
| 11/2 | BUF | W | 7 | 3 | 14 | 10 | - | 34 | 0 | 7 | 0 | 14 | - | 21 |
| 11/12 | at TB | L | 0 | 3 | 0 | 7 | - | 10 | 3 | 0 | 6 | 6 | - | 15 |
| 11/26 | CAR | L | 3 | 7 | 7 | 10 | - | 27 | 3 | 9 | 6 | 17 | - | 35 |
| 12/3 | KC | W | 14 | 7 | 6 | 11 | - | 38 | 14 | 3 | 7 | 7 | - | 31 |
| 12/10 | at DEN | L | 0 | 0 | 0 | 0 | - | 0 | 10 | 3 | 7 | 3 | - | 23 |
| 12/17 | at NO | L | 0 | 10 | 3 | 6 | - | 19 | 10 | 7 | 0 | 14 | - | 31 |
| 12/24 | LAC | L | 0 | 0 | 7 | 0 | - | 7 | 0 | 7 | 7 | 0 | - | 14 |
| 12/31 | at NE | L | 3 | 0 | 0 | 3 | - | 6 | 7 | 14 | 3 | 2 | - | 26 |
| Totals | | (5-11) | 62 | 86 | 80 | 67 | 3 | 298 | 75 | 101 | 67 | 139 | 0 | 382 |

2017 SUPERLATIVES



SINGLE-GAME TEAM HIGHS & LOWS

| | NEW YO | RK JETS | 0PP0 | NENTS |
|----------------------|------------------------------|---------------------------|------------------------|---------------------------|
| | HIGH | LOW | HIGH | LOW |
| YARDS/FIRST DOWN | 15 | | | |
| Total Net Yards | 488 vs. KC 12/3 | 100at DEN 12/10 | 474vs. KC 12/3 | 225vs. MIA 9/24 |
| Total Plays | 81at SF 12/11 | 52 2x, last vs. IND 12/5 | 72at PIT 10/9 | 46vs. MIA 12/17 |
| First Downs | 30 vs. KC 12/3 | 6at DEN 12/10 | 28at NE 12/31 | 16vs. MIA 9/24 |
| RUSHING | | | | |
| Rushing Yards | 256vs. JAX 10/1 | 34at CLV 10/8 | 190at BUF 9/10 | 30vs. MIA 9/24 |
| Rushing Attempts | 49 vs. KC 12/3 | 15at BUF 9/10 | 42at BUF 9/10 | 11vs. KC 12/3 |
| Average Gain/Rush | 8.0vs. JAX 10/1 | 1.9at CLV 10/8 | 10.2vs. KC 12/3 | 2.0vs. MIA 9/24 |
| PASSING | | | | |
| Net Passing Yards | 334vs. NE 10/15 | 41at DEN 12/10 | 362vs. KC 12/3 | 136vs. JAX 10/1 |
| Pass Attempts | 47vs. NE 10/15 | 20vs. BUF 11/2 | 45vs. MIA 9/24 | 283X, last vs. CAR 11/26 |
| Pass Completions | 31vs. NE 10/15 | 8at DEN 12/10 | 29vs. BUF 11/2 | 11vs. CAR 11/26 |
| Yards/Attempt | 10.8vs. MIA 9/24 | 2.9at DEN 12/10 | 11.1vs. KC 12/3 | 4.0vs. JAX 10/1 |
| Interceptions Thrown | 07X, last at NE 12/31 | 2 3X, last at NO 12/17 | 23X, last at MIA 10/22 | 08X, last at NE 12/31 |
| Sacks Allowed | 6at TB 11/12 | 0 vs. KC 12/3 | 7vs. BUF 11/2 | 0.4X, last vs. LAC 12/24 |
| FUMBLES | | | | |
| Fumbles Lost | 2 .twice, last vs. LAC 12/24 | 06X, last at NE 12/31 | 3vs. BUF 11/2 | 0 11x, last at NE 12/31 |
| PENALTIES | | | | |
| Penalties | 12at MIA 10/22 | 4at DEN 12/10 | 11vs. BUF 11/2 | 3 at DEN 12/10 |
| Yards Penalized | 124at MIA 10/22 | 20at DEN 12/10 | 99vs. BUF 11/2 | 21 at DEN 12/10 |
| POINTS/TIME OF PO | SSESSION | | | |
| Points | 38 vs. KC 12/3 | 0at DEN 12/10 | 45at OAK 9/17 | 6vs. MIA 9/24 |
| Touchdowns | 4 3X, last vs. KC 12/3 | 0 twice, last at NE 12/31 | 6at OAK 9/17 | 1 twice, last at TB 11/12 |
| Time of Possession | 42:49 vs. KC 12/3 | 22:35at DEN 12/10 | 37:35 at DEN 12/10 | 17:11vs. KC 12/3 |

SINGLE-GAME INDIVIDUAL BESTS

OPPONENTS

| 26 70 | LeSean McCoy, at BUF 9/17 Dion Lewis, at NE 12/31 Alex Smith, vs. KC 12/3 Jalen Richard, at OAK 9/17 |
|----------|---|
| | Alex Smith, vs. KC 12/3 Jay Cutler, vs. MIA 9/24 |
| | |
| | Alex Smith, vs. KC 12/3 |
| 185 | Tyreek Hill, vs. KC 12/3 |
| 9 | Michael Thomas, at NO 12/17/17 |
| 79t | Tyreek Hill, vs. KC 12/3 |
| 79t | Tyreek Hill, vs. KC 12/3 |
| 60t | Kaelin Clay, vs. CAR 11/26 |
| 31 | twice, last Fozzy Whittacker, vs. CAR 11/26 |
| 65 | Marquette King, at OAK 9/17 |
| 53 | Brandon McManus, at DEN 12/10 |
| 53 | Brandon McManus, at DEN 12/10 |
| 13 | Telvin Smith, vs. JAX 10/1 |
| 2.5 | Cameron Wake, at MIA 10/22 |
| 1 | 12x, last Keenan Allen, vs. LAC 12/24 |

¹Franchise Record

| 42:49 | vs. KC 12/3 22:35at DEN 12/10 | |
|-------|-------------------------------|--|
| | | |
| | NEW YORK JETS | |
| 163 | Bilal Powellys IAX 10/1 | |

RUSHING

| Yards Rushing Rushing Attempts Longest Run | 163Bilal Powell vs. JAX 10/1 21Bilal Powell vs. JAX 10/1 75tBilal Powell vs. JAX 10/1 |
|--|---|
| Longest TD Run | 75tBilal Powell vs. JAX 10/1 |
| PASSING | |
| Yards Passing (gross) | 354 Josh McCown vs. NE 10/15 |
| Passes Attempted | 47Josh McCown vs. NE 10/15 |
| Passes Completed | 31 Josh McCown vs. NE 10/15 |
| TD Passes | 3 twice, last Josh McCown vs. CAR 11/26 |
| RECEIVING | |
| Yards Receiving | 157 Jermaine Kearse vs. KC 12/3 |
| Receptions | 9 |

| 12/ | Jermaine Kearse vs. KC 12/3 |
|-----|-----------------------------|
| 9 | Jermaine Kearse vs. KC 12/3 |
| 69t | Robby Anderson vs. MIA 9/24 |
| 69t | Robby Anderson vs. MIA 9/24 |
| | 9 69t |

SPECIAL TEAMS/DEFENSE

| Longest Punt Return | 25 Kalif Raymond vs. BUF | 9/10 |
|---------------------|---|-------|
| Longest Kick Return | 40Kalif Raymond at OAK | 9/17 |
| Longest Punt | 70 Lachlan Edwards vs. JAX | 10/1 |
| Longest Field Goal | 57 ¹ Chandler Catanzaro at CLV | 10/8 |
| Longest FG Att. | 57Chandler Catanzaro at CLV | 10/8 |
| Most Tackles | 16 Demario Davis at DEN 1 | 12/10 |
| QB Sacks | 2.0Jordan Jenkins vs. BUF | 11/2 |
| Pass Intercepted | 2Terrence Brooks vs. MIA | 9/24 |



TRANSACTIONS



| JANUARY | |
|---------|--|
|---------|--|

Signed, Free Agent

| | | | JANUARY | |
|-----------------------|--|--|---|---|
| | Pos | Player•Coach | Transaction | - |
| | DL | Kenny Anunike | Signed, Reserve Future | 6 |
| | WR | Darius Jennings | Signed, Reserve Future | |
| | FB | Chris Swain | Signed, Reserve Future | |
| | DL | Claude Pelon | Signed, Reserve Future | |
| | ΤE | Jason Vander Laan | Signed, Reserve Future | |
| | | Chan Gailey | Retired | |
| | | Mark Collins | Informed he will not return | |
| | | Joe Danna | Informed he will not return | |
| | | Pepper Johnson | Informed he will not return | |
| | | Kevin Patullo | Informed he will not return | |
| | | Marcel Shipp | Informed he will not return | |
| | К | Ross Martin | Signed, Reserve Future | |
| | LS | Zach Triner | Signed, Reserve Future | |
| 1 | WR | Myles White | Signed, Reserve Future | |
| 1 | FB | Julian Howsare | ÷ | |
| | гв WR | Deshon Foxx | Signed, Reserve/Future | : |
| , | | | Signed, Reserve Future | |
| 4 | LB | Frank Beltre | Signed, Reserve Future | |
| 6 | DL | Mike Pennel | Claimed (GB) | |
| 7 | G | Brian Winters | Signed, Contract Extension | |
| 8 | | Dennard Wilson | Hired as Defensive Backs Coach | |
| _ | LB | Jeff Luc | Signed, Reserve Future | |
| 3 | WR | Frankie Hammond | Signed, Reserve Future | |
| 8 | | Kevin Greene | Hired as Outside Linebackers Coach | |
| 1 | | Robert Nunn | Hired as Defensive Line Coach | |
| | | | FEBRUARY | |
| | Pos | Player•Coach | Transaction | |
| | | Stump Mitchell | Hired as Running Backs Coach | |
| | | Mick Lombardi | Hired as Off. Asst. Asst. QBs Coach | |
| | | Jason Vrable | Hired as Offensive Assistant | |
| | LS | Josh Latham | Signed, Free Agent | |
| | | Jeremy Bates | Hired as Quarterbacks Coach | |
| | | Joe Giacobbe | Hired as Asst. Str. & Cond. Coach | |
| | Т | Jeff Adams | Signed, Free Agent | |
| 3 | К | Nick Folk | Released | |
| | Т | Breno Giacomini | Released | |
| 5 | C | Nick Mangold | Released | |
| 3 | - | La'Roi Glover | Hired as Asst. Defensive Line Coach | |
| | | | | |
| | | | MARCH | |
| | Pos | Player•Coach | MARCH | |
| | Pos WR | Player•Coach Brandon Marshall | Transaction | |
| | WR | Brandon Marshall | Transaction Released | |
| | WR LB | Brandon Marshall Corey Lemioner | Transaction Released Re-Signed, Unrestricted Free Agent | |
| | WR LB LB | Brandon Marshall Corey Lemioner Josh Martin | Transaction Released Re-Signed, Unrestricted Free Agent Re-Signed, Unrestricted Free Agent | |
| | WR LB LB CB | Brandon Marshall Corey Lemioner Josh Martin Darrelle Revis | Transaction Released Re-Signed, Unrestricted Free Agent Re-Signed, Unrestricted Free Agent Released | |
| 1 | WR LB LB CB RB | Brandon Marshall Corey Lemioner Josh Martin Darrelle Revis Khiry Robinson | Transaction Released Re-Signed, Unrestricted Free Agent Re-Signed, Unrestricted Free Agent Released Released | |
| 1 | WR LB LB CB RB T | Brandon Marshall Corey Lemioner Josh Martin Darrelle Revis Khiry Robinson Kelvin Beachum | Transaction Released Re-Signed, Unrestricted Free Agent Re-Signed, Unrestricted Free Agent Released Released Signed, Unrestricted Free Agent (JAX) | |
| 1 | WR LB CB RB T K | Brandon Marshall Corey Lemioner Josh Martin Darrelle Revis Khiry Robinson Kelvin Beachum Chandler Catanzaro | Transaction Released Re-Signed, Unrestricted Free Agent Re-Signed, Unrestricted Free Agent Released Signed, Unrestricted Free Agent (JAX) Signed, Free Agent | |
| | WR LB CB RB T K LS | Brandon Marshall Corey Lemioner Josh Martin Darrelle Revis Khiry Robinson Kelvin Beachum Chandler Catanzaro Tanner Purdum | Transaction Released Re-Signed, Unrestricted Free Agent Re-Signed, Unrestricted Free Agent Released Signed, Unrestricted Free Agent (JAX) Signed, Free Agent Re-Signed, Unrestricted Free Agent | |
| D | WR LB CB RB T K LS CB | Brandon Marshall Corey Lemioner Josh Martin Darrelle Revis Khiry Robinson Kelvin Beachum Chandler Catanzaro Tanner Purdum Morris Claiborne | Transaction Released Re-Signed, Unrestricted Free Agent Re-Signed, Unrestricted Free Agent Released Signed, Unrestricted Free Agent (JAX) Signed, Free Agent Re-Signed, Unrestricted Free Agent Signed, Unrestricted Free Agent (DAL) | |
| D | WR LB CB RB T K LS CB QB | Brandon Marshall Corey Lemioner Josh Martin Darrelle Revis Khiry Robinson Kelvin Beachum Chandler Catanzaro Tanner Purdum Morris Claiborne Josh McCown | Transaction Released Re-Signed, Unrestricted Free Agent Re-Signed, Unrestricted Free Agent Released Signed, Unrestricted Free Agent (JAX) Signed, Free Agent Re-Signed, Unrestricted Free Agent Signed, Free Agent | |
| D | WR LB CB RB T K LS CB | Brandon Marshall Corey Lemioner Josh Martin Darrelle Revis Khiry Robinson Kelvin Beachum Chandler Catanzaro Tanner Purdum Morris Claiborne | Transaction Released Re-Signed, Unrestricted Free Agent Re-Signed, Unrestricted Free Agent Released Signed, Unrestricted Free Agent (JAX) Signed, Free Agent Re-Signed, Unrestricted Free Agent Signed, Unrestricted Free Agent (DAL) | |
| 0 2 | WR LB CB RB T K LS CB QB | Brandon Marshall Corey Lemioner Josh Martin Darrelle Revis Khiry Robinson Kelvin Beachum Chandler Catanzaro Tanner Purdum Morris Claiborne Josh McCown | Transaction Released Re-Signed, Unrestricted Free Agent Re-Signed, Unrestricted Free Agent Released Signed, Unrestricted Free Agent (JAX) Signed, Free Agent Re-Signed, Unrestricted Free Agent Signed, Free Agent | |
| 1 0 2 3 4 | WR LB CB RB T K LS CB QB DL | Brandon Marshall Corey Lemioner Josh Martin Darrelle Revis Khiry Robinson Kelvin Beachum Chandler Catanzaro Tanner Purdum Morris Claiborne Josh McCown Mike Pennel | Transaction Released Re-Signed, Unrestricted Free Agent Re-Signed, Unrestricted Free Agent Released Signed, Unrestricted Free Agent (JAX) Signed, Free Agent Re-Signed, Unrestricted Free Agent Signed, Free Agent Signed, Free Agent Re-Signed, Free Agent | |

| | | | APRIL |
|---|----------|---------------------------------|---|
| | Pos | Player•Coach | Transaction |
| | ΤE | Brian Parker | Signed, Free Agent |
| | СВ | John Ojo | Signed, Free Agent |
| ; | С | Wesley Johnson | Re-Signed, Restricted Free Agent |
| ŀ | LB | Julian Stanford | Released |
| | LB | Julian Stanford | Re-Signed, Free Agent |
| | СВ | Marcus Williams | Re-Signed, Restricted Free Agent |
| • | RB | Brandon Burks | Waived |
| | WR | Darius Jennings | Waived |
| | LS | Josh Latham | Waived |
| | LB | Jeff Luc | Waived |
| , | DL | Julien Obioha | Waived |
| | S | Jamal Adams | Selected in the NFL Draft (1st) |
| , | DL S | Kenny Anunike Marsus Mayo | Waived Selected in the NFL Draft (2) |
|) | S WR | Marcus Maye ArDarius Stewart | Selected in the NFL Draft (2) |
| , | WR | Chad Hansen | Selected in the NFL Draft (4) |
| | TE | Jordan Leggett | Selected in the NFL Draft (5a) |
| | LB | Dylan Donahue | Selected in the NFL Draft (5a) |
| | RB | Elijah McGuire | Selected in the NFL Draft (6a) |
| | СВ | Jeremy Clark | Selected in the NFL Draft (6b) |
| | СВ | Derrick Jones | Selected in the NFL Draft (6c) |
| | | | MAY |
| | Pos | Player•Coach | Transaction |
| | OL | Alex Balducci | Claimed (SF) |
| | LB | Bruce Carter | Re-Signed, Unrestricted Free Agent |
| | S | Marcus Gilchrist | Released |
| | СВ | Nick Marshall | Waived |
| | FB | Chris Swain | Waived |
| | LB | Austin Calitro | Signed, Undrafted Free Agent |
| | СВ | Xavier Coleman | Signed, Undrafted Free Agent |
| | WR | Brisly Estime | Signed, Undrafted Free Agent |
| | FB | Anthony Firkser | Signed, Undrafted Free Agent |
| | DL | Patrick Gamble | Signed, Undrafted Free Agent |
| | LB | Connor Harris | Signed, Undrafted Free Agent |
| | T | Javarius Leamon | Signed, Undrafted Free Agent |
| | OL | Chris Bordelon | Signed, Undrafted Free Agent |
| | 0L | Ben Braden | Signed, Undrafted Free Agent |
| | OL WR | Donald Hawkins Gabe Marks | Waived |
| | CB | | Signed, Undrafted Free Agent Waived |
| | LS | John Ojo Zach Triner | Waived |
| | WR | KD Cannon | Claimed (SF) |
| | WR | Deshon Foxx | Waived |
| | LB | Austin Calitro | Walved |
| ' | LB | Jevaris Jones | Signed, Undrafted Free Agent |
| , | WR | Deshon Foxx | Signed, Signed, Free Agent |
| } | WR | Devin Smith | Placed on IR |
| | TE | Braedon Bowman | Waived |
| | | Corey White | Signed, Free Agent |
| | DD | | Siulieu. Liee Auein |
| | DB WR | Brisly Estime | Placed on IR |

28 C

Jonotthan Harrison

TRANSACTIONS



SEPTEMBER

| | | | JUNE | | |
|---------------------------------------|---|--|---|---|--|
| | Pos | Player•Coach | Transaction | | Pos |
| 1 | LB | Demario Davis | Acquired via Trade (CLV) | 1 | WR |
| | S | Calvin Pryor | Traded (CLV) | | DL |
| 2 | LB | Jevaris Jones | Waived | | WR |
| - | S | Shamarko Thomas | Signed, Free Agent | | TE |
| 5 | WR | Quinton Patton | Placed on IR | | LB |
| 6 | WR LB | Devin Street David Harris | Signed, Free Agent Released | | CB T |
| 8 | WR | Quinton Patton | Released | | TE |
| 9 | LB | Spencer Paysinger | Signed, Free Agent | | CB |
| 12 | LB | Randell Johnson | Waived | | DL |
| 13 | RB | Jordan Todman | Signed, Free Agent | | WR |
| | WR | Eric Decker | Released | | Κ |
| 20 | WR | Marquess Wilson | Signed, Free Agent | | LB |
| | | | JULY | | CB OL |
| | Pos | Player•Coach | Transaction | | WR |
| 26 | WR | Lucky Whitehead | Claimed (DAL) | 2 | WR |
| | WR | Devin Street | Waived | | LB |
| 27 | RB | Marcus Murphy | Claimed (NO) | | WR |
| 20 | RB | Brandon Wilds | Waived | | ΤE |
| 29 | TE WR | Chris Gragg KD Cannon | Signed, Free Agent Waived | | LB |
| 30 | CB | Bryson Keeton | Placed on IR | | OL |
| 00 | CB | David Rivers | Signed, Free Agent | | CB DL |
| | 05 | | AUGUST | | OL |
| | Pos | Player•Coach | Transaction | | LB |
| | | | | | |
| 4 | | | | | LB |
| 4 | DL | Brandin Bryant | Placed on IR | | OL |
| 4 | DL WR | Brandin Bryant Bruce Ellington | Placed on IR Claimed (SF) | | OL OL |
| 4 | DL | Brandin Bryant | Placed on IR | | OL OL CB |
| 4 | DL WR DL | Brandin Bryant Bruce Ellington Jeremy Faulk | Placed on IR Claimed (SF) Signed, Undrafted Free Agent | | OL OL CB FB |
| 4 | DL WR DL TE | Brandin Bryant Bruce Ellington Jeremy Faulk Brian Parker Devon Still Corey White | Placed on IR Claimed (SF) Signed, Undrafted Free Agent Placed on IR | | OL OL CB FB DL |
| 6 | DL WR DL TE DL DB FB | Brandin Bryant Bruce Ellington Jeremy Faulk Brian Parker Devon Still Corey White Algernon Brown | Placed on IR Claimed (SF) Signed, Undrafted Free Agent Placed on IR Signed, Free Agent Placed on IR Signed, Free Agent | | OL OL CB FB DL WR |
| 6 | DL WR DL TE DL DB FB WR | Brandin Bryant Bruce Ellington Jeremy Faulk Brian Parker Devon Still Corey White Algernon Brown Bruce Ellington | Placed on IR Claimed (SF) Signed, Undrafted Free Agent Placed on IR Signed, Free Agent Placed on IR Signed, Free Agent Waived, Failed Physical | | OL OL CB FB DL |
| - | DL WR DL TE DL DB FB WR S | Brandin Bryant Bruce Ellington Jeremy Faulk Brian Parker Devon Still Corey White Algernon Brown Bruce Ellington Robenson Therezie | Placed on IR Claimed (SF) Signed, Undrafted Free Agent Placed on IR Signed, Free Agent Placed on IR Signed, Free Agent Waived, Failed Physical Claimed (NO) | | OL OL CB FB DL WR LB |
| 6 13 | DL WR DL TE DL DB FB WR S FB | Brandin Bryant Bruce Ellington Jeremy Faulk Brian Parker Devon Still Corey White Algernon Brown Bruce Ellington Robenson Therezie Algernon Brown | Placed on IR Claimed (SF) Signed, Undrafted Free Agent Placed on IR Signed, Free Agent Placed on IR Signed, Free Agent Waived, Failed Physical Claimed (NO) Waived | 2 | OL OL FB DL WR LB T WR RB |
| 6 | DL WR DL DB FB WR S FB WR | Brandin Bryant Bruce Ellington Jeremy Faulk Brian Parker Devon Still Corey White Algernon Brown Bruce Ellington Robenson Therezie Algernon Brown Dan Williams | Placed on IR Claimed (SF) Signed, Undrafted Free Agent Placed on IR Signed, Free Agent Placed on IR Signed, Free Agent Waived, Failed Physical Claimed (NO) Waived Signed, Undrafted Free Agent | 2 | OL CB FB DL WR LB T WR RB RB |
| 6 13 14 | DL WR DL DL DB FB WR S FB WR WR WR | Brandin Bryant Bruce Ellington Jeremy Faulk Brian Parker Devon Still Corey White Algernon Brown Bruce Ellington Robenson Therezie Algernon Brown Dan Williams Deshon Foxx | Placed on IR Claimed (SF) Signed, Undrafted Free Agent Placed on IR Signed, Free Agent Placed on IR Signed, Free Agent Waived, Failed Physical Claimed (NO) Waived Signed, Undrafted Free Agent Waived | 2 | OL CB FB DL WR LB T WR RB RB LS |
| 6 13 | DL WR DL DB FB WR S FB WR | Brandin Bryant Bruce Ellington Jeremy Faulk Brian Parker Devon Still Corey White Algernon Brown Bruce Ellington Robenson Therezie Algernon Brown Dan Williams | Placed on IR Claimed (SF) Signed, Undrafted Free Agent Placed on IR Signed, Free Agent Placed on IR Signed, Free Agent Waived, Failed Physical Claimed (NO) Waived Signed, Undrafted Free Agent | 2 | OL OL FB DL WR LB T WR RB RB LS DL |
| 6 13 14 | DL WR DL DB FB WR S FB WR WR WR WR | Brandin Bryant Bruce Ellington Jeremy Faulk Brian Parker Devon Still Corey White Algernon Brown Bruce Ellington Robenson Therezie Algernon Brown Dan Williams Deshon Foxx Kenbrell Thompkins | Placed on IR Claimed (SF) Signed, Undrafted Free Agent Placed on IR Signed, Free Agent Placed on IR Signed, Free Agent Waived, Failed Physical Claimed (NO) Waived Signed, Undrafted Free Agent Waived Signed, Free Agent | 2 | OL CB FB DL WR LB T WR RB LS DL S |
| 6 13 14 16 | DL WR DL DB FB WR S FB WR WR WR WR DB | Brandin Bryant Bruce Ellington Jeremy Faulk Brian Parker Devon Still Corey White Algernon Brown Bruce Ellington Robenson Therezie Algernon Brown Dan Williams Deshon Foxx Kenbrell Thompkins Doug Middleton Brandon Barnes Marquess Wilson | Placed on IR Claimed (SF) Signed, Undrafted Free Agent Placed on IR Signed, Free Agent Placed on IR Signed, Free Agent Waived, Failed Physical Claimed (NO) Waived Signed, Undrafted Free Agent Waived Signed, Free Agent Placed on IR | 2 | OL CB FB DL WR LB T WR RB LS DL S RB |
| 6 13 14 16 | DL WR DL DB FB WR S FB WR WR WR DB TE WR RB | Brandin Bryant Bruce Ellington Jeremy Faulk Brian Parker Devon Still Corey White Algernon Brown Bruce Ellington Robenson Therezie Algernon Brown Dan Williams Deshon Foxx Kenbrell Thompkins Doug Middleton Brandon Barnes Marquess Wilson Jahad Thomas | Placed on IR Claimed (SF) Signed, Undrafted Free Agent Placed on IR Signed, Free Agent Placed on IR Signed, Free Agent Waived, Failed Physical Claimed (NO) Waived Signed, Undrafted Free Agent Waived Signed, Free Agent Placed on IR Signed, Free Agent | 2 | OL OL FB DL WR LB T WR RB LS DL S RB S |
| 6 13 14 16 22 23 | DL WR DL TE DB FB WR S FB WR WR DB TE WR RB RB | Brandin Bryant Bruce Ellington Jeremy Faulk Brian Parker Devon Still Corey White Algernon Brown Bruce Ellington Robenson Therezie Algernon Brown Dan Williams Deshon Foxx Kenbrell Thompkins Doug Middleton Brandon Barnes Marquess Wilson Jahad Thomas Jordan Todman | Placed on IR Claimed (SF) Signed, Undrafted Free Agent Placed on IR Signed, Free Agent Placed on IR Signed, Free Agent Waived, Failed Physical Claimed (NO) Waived Signed, Undrafted Free Agent Waived Signed, Free Agent Placed on IR Signed, Free Agent Released Signed, Free Agent Released | 2 | OL OL FB DL WR LB T WR RB LS DL S RB S DL |
| 6 13 14 16 22 | DL WR DL TE DB FB WR S FB WR WR DB TE WR RB RB S | Brandin Bryant Bruce Ellington Jeremy Faulk Brian Parker Devon Still Corey White Algernon Brown Bruce Ellington Robenson Therezie Algernon Brown Dan Williams Deshon Foxx Kenbrell Thompkins Doug Middleton Brandon Barnes Marquess Wilson Jahad Thomas Jordan Todman Terrence Brooks | Placed on IR Claimed (SF) Signed, Undrafted Free Agent Placed on IR Signed, Free Agent Placed on IR Signed, Free Agent Waived, Failed Physical Claimed (NO) Waived Signed, Undrafted Free Agent Waived Signed, Free Agent Placed on IR Signed, Free Agent Released Signed, Free Agent Released | 2 | OL OL FB DL WR LB T WR RB LS DL S RB S |
| 6 13 14 16 22 23 | DL WR DL TE DB FB WR S FB WR WR DB TE WR RB RB S CB | Brandin Bryant Bruce Ellington Jeremy Faulk Brian Parker Devon Still Corey White Algernon Brown Bruce Ellington Robenson Therezie Algernon Brown Dan Williams Deshon Foxx Kenbrell Thompkins Doug Middleton Brandon Barnes Marquess Wilson Jahad Thomas Jordan Todman Terrence Brooks Dexter McDougle | Placed on IR Claimed (SF) Signed, Undrafted Free Agent Placed on IR Signed, Free Agent Placed on IR Signed, Free Agent Waived, Failed Physical Claimed (NO) Waived Signed, Undrafted Free Agent Waived Signed, Free Agent Placed on IR Signed, Free Agent Released Signed, Free Agent Released Acquired via Trade (PHI) | 2 | OL OL FB DL WR LB T WR RB LS DL S RB S DL S WR |
| 6 13 14 16 22 23 27 | DL WR DL TE DB FB WR S FB WR DB TE WR DB TE WR RB S CB DL | Brandin Bryant Bruce Ellington Jeremy Faulk Brian Parker Devon Still Corey White Algernon Brown Bruce Ellington Robenson Therezie Algernon Brown Dan Williams Deshon Foxx Kenbrell Thompkins Doug Middleton Brandon Barnes Marquess Wilson Jahad Thomas Jordan Todman Terrence Brooks Dexter McDougle Kony Ealy | Placed on IR Claimed (SF) Signed, Undrafted Free Agent Placed on IR Signed, Free Agent Placed on IR Signed, Free Agent Waived, Failed Physical Claimed (NO) Waived Signed, Undrafted Free Agent Waived Signed, Free Agent Placed on IR Signed, Free Agent Released Signed, Free Agent Released Acquired via Trade (PHI) Traded (PHI) | 2 | OL OL FB DL WR LB T WR RB LS DL S RB S DL WR TE WR WR |
| 6 13 14 16 22 23 | DL WR DL TE DB FB WR S FB WR BR WR DB TE WR RB RB S CB DL S | Brandin Bryant Bruce Ellington Jeremy Faulk Brian Parker Devon Still Corey White Algernon Brown Bruce Ellington Robenson Therezie Algernon Brown Dan Williams Deshon Foxx Kenbrell Thompkins Doug Middleton Brandon Barnes Marquess Wilson Jahad Thomas Jordan Todman Terrence Brooks Dexter McDougle Kony Ealy Armagedon Draughn | Placed on IR Claimed (SF) Signed, Undrafted Free Agent Placed on IR Signed, Free Agent Placed on IR Signed, Free Agent Waived, Failed Physical Claimed (NO) Waived Signed, Undrafted Free Agent Waived Signed, Free Agent Placed on IR Signed, Free Agent Released Signed, Free Agent Released Acquired via Trade (PHI) Traded (PHI) Claimed (NE) | | OL OL CB FB DL WR LB T WR RB LS DL S RB S DL WR TE WR TE |
| 6 13 14 16 22 23 27 | DL WR DL TE DB FB WR S FB WR WR DB TE WR RB RB S CB DL S DL | Brandin Bryant Bruce Ellington Jeremy Faulk Brian Parker Devon Still Corey White Algernon Brown Bruce Ellington Robenson Therezie Algernon Brown Dan Williams Deshon Foxx Kenbrell Thompkins Doug Middleton Brandon Barnes Marquess Wilson Jahad Thomas Jordan Todman Terrence Brooks Dexter McDougle Kony Ealy Armagedon Draughn Devon Still | Placed on IR Claimed (SF) Signed, Undrafted Free Agent Placed on IR Signed, Free Agent Placed on IR Signed, Free Agent Waived, Failed Physical Claimed (NO) Waived Signed, Undrafted Free Agent Waived Signed, Free Agent Placed on IR Signed, Free Agent Released Signed, Free Agent Released Acquired via Trade (PHI) Claimed (NE) Signed, Free Agent Released | 2 | OL OL CB FB DL WR RB RB LS DL S RB S DL S RB S DL WR TE WR TE LB |
| 6 13 14 16 22 23 27 | DL WR DL TE DB FB WR S FB WR WR DB TE WR RB RB S CB L S DL S LS | Brandin Bryant Bruce Ellington Jeremy Faulk Brian Parker Devon Still Corey White Algernon Brown Bruce Ellington Robenson Therezie Algernon Brown Dan Williams Deshon Foxx Kenbrell Thompkins Doug Middleton Brandon Barnes Marquess Wilson Jahad Thomas Jordan Todman Terrence Brooks Dexter McDougle Kony Ealy Armagedon Draughn Devon Still Thomas Hennessy | Placed on IR Claimed (SF) Signed, Undrafted Free Agent Placed on IR Signed, Free Agent Placed on IR Signed, Free Agent Waived, Failed Physical Claimed (NO) Waived Signed, Undrafted Free Agent Waived Signed, Free Agent Placed on IR Signed, Free Agent Released Signed, Free Agent Released Acquired via Trade (PHI) Claimed (NE) Signed, Free Agent Released | | OL OL CB FB DL WR RB RB LS DL S RB S DL WR E B WR TE LB LB |
| 6 13 14 16 22 23 27 | DL WR DL TE DB FB WR S FB WR WR DB TE WR RB RB S CB DL S DL | Brandin Bryant Bruce Ellington Jeremy Faulk Brian Parker Devon Still Corey White Algernon Brown Bruce Ellington Robenson Therezie Algernon Brown Dan Williams Deshon Foxx Kenbrell Thompkins Doug Middleton Brandon Barnes Marquess Wilson Jahad Thomas Jordan Todman Terrence Brooks Dexter McDougle Kony Ealy Armagedon Draughn Devon Still | Placed on IR Claimed (SF) Signed, Undrafted Free Agent Placed on IR Signed, Free Agent Placed on IR Signed, Free Agent Waived, Failed Physical Claimed (NO) Waived Signed, Undrafted Free Agent Waived Signed, Free Agent Placed on IR Signed, Free Agent Released Signed, Free Agent Released Acquired via Trade (PHI) Claimed (NE) Signed, Free Agent Released | | OL OL CB FB DL WR RB RB LS DL S RB S DL S RB S DL WR TE WR TE LB |

| | | SEPTEMBER |
|-----|-------------------------|--------------------------|
| Pos | Player•Coach | Transaction |
| WR | Jermaine Kearse | Acquired via Trade (SEA) |
| DL | Sheldon Richardson | Traded (SEA) |
| WR | Quincy Enunwa | Placed on IR |
| TE | Chris Gragg | Placed on IR |
| LB | Corey Lemonier | Placed on IR |
| СВ | Jeremy Clark | Placed on Reserve/NFI |
| Т | Jeff Adams | Waived |
| TE | Brandon Barnes | Waived |
| СВ | Armagedon Draughn | Waived |
| DL | Jeremy Faulk | Waived |
| WR | Chris Harper | Waived |
| K | Ross Martin | Waived |
| LB | Spencer Paysinger | Released |
| СВ | David Rivers | Waived |
| OL | Craig Watts | Waived |
| WR | Myles White | Waived |
| WR | Kalif Raymond | Claimed (DEN) |
| LB | Edmond Robinson | Claimed (MIN) |
| WR | Damore'ea Stringfellow | Claimed (MIA) |
| ΤE | Will Tye | Claimed (NYG) |
| LB | Frank Beltre | Signed, Practice Squad |
| OL | Ben Braden | Signed, Practice Squad |
| СВ | Xavier Coleman | Signed, Practice Squad |
| DL | Deon Simon | Signed, Practice Squad |
| OL | Alex Balducci | Waived |
| LB | Frank Beltre | Waived |
| LB | Freddie Bishop | Waived |
| OL | Chris Bordelon | Waived |
| OL | Ben Braden | Waived |
| СВ | Xavier Coleman | Waived |
| FB | Anthony Firkser | Waived |
| DL | Patrick Gamble | Waived |
| WR | Frankie Hammond | Waived |
| LB | Connor Harris | Waived |
| Т | Javarius Leamon | Waived |
| WR | Gabe Marks | Waived |
| RB | Romar Morris | Waived |
| RB | Marcus Murphy | Waived |
| LS | Tanner Purdum | Released |
| DL | Deon Simon | Waived |
| S | Robenson Therezie | Waived |
| RB | Jahad Thomas | Waived |
| S | Shamarko Thomas | Released |
| DL | Lawrence Thomas | Waived |
| WR | Kenbrell Thompkins | Released |
| ΤE | Jason Vander Laan | Waived |
| WR | Dan Williams | Waived |
| WR | Jalin Marshall | Reserve/Suspended |
| TE | Austin Seferian-Jenkins | Reserve/Suspended |
| LB | Bruce Carter | Signed, Free Agent |
| LB | Lorenzo Mauldin | Placed on IR |
| LB | Freddie Bishop | Signed, Practice Squad |
| DL | Patrick Gamble | Signed, Practice Squad |
| G | Geoff Gray | Signed, Practice Squad |
| RB | Marcus Murphy | Signed, Practice Squad |



TRANSACTIONS

• • • • • • • • • • • •

Pos

1

10

17

24

Waived

Player•Coach



SEPTEMBER (cont.)

| | Pos | Player•Coach | Transaction |
|----|---------|------------------------------------|--|
| 3 | WR | JoJo Natson | Signed, Practice Squad |
| | СВ | Terrell Sinkfield | Signed, Practice Squad |
| 5 | WR | Jeremy Kerley | Signed, Free Agent |
| | FB | Julian Howsare | Waived |
| | DL | Lawrence Thomas | Signed, Practice Squad |
| | DL | Patrick Gamble | Terminated from Practice Squad |
| 6 | ΤE | Neal Sterling | Signed, Free Agent |
| | WR | Damore'ea Stringfellow | Waived |
| 7 | WR | Damore'ea Stringfellow | Signed, Practice Squad |
| | LB | Frank Beltre | Released, Practice Squad |
| 14 | DL | Claube Pelon | Waived |
| 16 | LB | Freddie Bishop | Signed from Practice Squad |
| | DL | Lawrence Thomas | Signed from Practice Squad |
| | DL | Claude Pelon | Signed, Practice Squad |
| 18 | ΤE | Austin Seferian-Jenkins | Reinstated from Suspension |
| | LB | Edmond Robinson | Placed on IR |
| 19 | WR | Kalif Raymond | Waived |
| 21 | LB | David Bass | Signed, Free Agent |
| | LB | Freddie Bishop | Waived |
| | WR | Kalif Raymond | Signed, Practice Squad |
| 26 | СВ | Robert Nelson | Signed, Practice Squad |
| | WR | Kalif Raymond | Released, Practice Squad |
| 27 | RB | Travaris Cadet | Signed, Free Agent |
| | WR | Charone Peake | Placed on IR |
| | | | OCTOBER |
| | Pos | Player•Coach | Transaction |
| 2 | WR | Jalin Marshall | Reinstated from Suspension |
| 3 | TE | Will Tye | Waived |
| | RB | Marcus Murphy | Terminated from Practice Squad |
| 4 | LB | Obum Gwacham | Signed from ARZ Practice Squad |
| | DL | Ed Stinson | Signed, Free Agent |
| | LB | Dylan Donahue | Placed on IR |
| | LB | Freddie Bishop | Signed, Practice Squad |
| 5 | TE | Neal Sterling | Waived |
| 6 | LB | Freddie Bishop | Signed from Practice Squad |
| 9 | СВ | Marcus Williams | Waived |
| 10 | RB | Jahad Thomas | Signed, Practice Squad |
| 14 | WR | Jalin Marshall | Waived |
| | СВ | Xavier Coleman | Signed from Practice Squad |
| 17 | WR | Jalin Marshall | Signed, Practice Squad |
| 18 | S | Harold Jones-Quartey | Signed, Practice Squad |
| | RB | Jahad Thomas | Released, Practice Squad |
| 24 | CB | Robert Nelson | Signed from Practice Squad |
| | RB | Travaris Cadet | Released |
| | LB | Jeremy Cash | Signed, Practice Squad |
| | | Serving Ousin | Signea, i ractice Squau |
| | RR | Akeem ludd | Signed Practice Squad |
| | RB S | Akeem Judd Harold Jones-Quartey | Signed, Practice Squad Terminated from Practice Squad |

| | S | Harold Jones-Quartey | Terminated from Practice Squad |
|----|----|----------------------|--------------------------------|
| 25 | ΤE | Neal Sterling | Signed from KC Practice Squad |
| | СВ | Xavier Coleman | Placed on IR |
| 31 | DL | Xavier Cooper | Signed, Free Agent |
| | ΤE | Jordan Leggett | Placed on IR |
| | СВ | Rashard Robinson | Acquired via Trade (SF) |

DL Ed Stinson

| NOVEMBER | |
|-------------------|---|
| Transactio | ı |
| Reserve/Suspended | b |

| | 105 | i tuyei •oodeii | i ansaction |
|----|-----|-----------------|----------------------------------|
| 6 | WR | Jeremy Kerley | Reserve/Suspended |
| 7 | DL | Ed Stinson | Signed, Free Agent |
| 11 | WR | JoJo Natson | Signed from Practice Squad |
| | DL | Ed Stinson | Placed on IR |
| | СВ | Michael Hunter | Signed, Practice Squad |
| 24 | WR | Lucky Whitehead | Signed, Practice Squad |
| | ΤE | Zach Conque | Signed, Practice Squad |
| | LB | Jeremy Cash | Terminated from Practice Squad |
| | СВ | Michael Hunter | Terminated from Practice Squad |
| | | | DECEMBER |
| | Pos | Player•Coach | Transaction |
| 1 | WR | Tre McBride | Signed, Practice Squad |
| | DL | Claude Pelon | Placed on Practice Squad/Injured |
| 8 | СВ | Jeremy Clark | Activated from Reserve/NFI |
| | СВ | Robert Nelson | Waived |
| | RB | Jeremy Langford | Signed, Practice Squad |
| | WR | Tre McBride | Placed on Practice Squad/Injured |
| 11 | WR | Jeremy Kerley | Reinstated from Suspension |
| 12 | RB | Akeem Judd | Signed from Practice Squad |
| | QB | Joel Stave | Signed, Practice Squad |
| | RB | Jahad Thomas | Signed, Practice Squad |
| | QB | Josh McCown | Placed on IR |
| 12 | OL | Geoff Gray | Terminated from Practice Squad |
| 15 | Т | Korren Kirven | Signed, Practice Squad |
| 15 | ΤE | Zach Conque | Terminated from Practice Squad |
| 18 | WR | Jeremy Kerley | Waived |
| 27 | DL | Deon Simon | Signed from Practice Squad |
| | DL | Francis Kallon | Signed, Practice Squad |
| | G | Brian Winters | Placed on IR |
| 30 | RB | Jahad Thomas | Signed from Practice Squad |
| | WR | Lucky Whitehead | Signed from Practice Squad |
| | WR | Dan Williams | Signed, Practice Squad |
| | RB | Matt Forté | Placed on IR |
| | RB | Akeem Judd | Placed on IR |
| | | | JANUARY 2018 |
| | Pos | Player.Coach | Transaction |

| Pos | Player•Coach | Transaction |
|-----|------------------------|-----------------------------|
| OL | Ben Braden | Signed, Reserve Future |
| OL | Korren Kirven | Signed, Reserve Future |
| WR | Jalin Marshall | Signed, Reserve Future |
| WR | Tre McBride | Signed, Reserve Future |
| DL | Claude Pelon | Signed, Reserve Future |
| DB | Terrell Sinkfield | Signed, Reserve Future |
| QB | Joel Stave | Signed, Reserve Future |
| WR | Damore'ea Stringfellow | Signed, Reserve Future |
| WR | Daniel Williams | Signed, Reserve Future |
| RB | Jeremy Lanford | Signed, Reserve Future |
| Ρ | Ben Turk | Signed, Reserve Future |
| | John Morton | Informed he will not return |
| | Steve Marshall | Informed he will not return |



JETS: vs. KC

OPP: vs. LAC

THE LAST TIME...

| | • • | |
|--------------------------|---|----------------------|
| | | TEAM |
| Wan in (| Overtime | |
| JETS: OPP: | 23-20 vs. JAX (41-yd FG by Chandler Catanzaro) 30-24, at MIN (87-yd TD by Jarius Wright) | 10/01/17 12/07/14 |
| Won in | Last 2:00 of Regulation | |
| JETS: 0PP: | 19-16 (Randy Bullock 40-yd FG; 0:36 in 4Q) at DAL 31-28 (Cody Parkey 39-yd FG; 0:22 in 4Q), at MIA | 12/19/15 10/22/17 |
| Tied Ga JETS: OPP: | me in Last 2:00 17-17 (Nick Folk 50-yd FG; 1:57 in 4Q) at SF 20-20 (Jason Myers 22-yd FG), vs. JAX | 12/11/16 10/01/17 |
| Shutout | | |
| JETS: OPP: | 37-0 vs. CIN 23-0, at DEN | 01/13/10 12/10/17 |
| Won by | Three-or-Less Points | |
| JETS: OPP: | 17-14 at CLV 31-28, at MIA | 10/08/17 10/22/17 |
| Won by | Eight-or-Less Points | |
| JETS: OPP: | 38-31 vs. KC 14-7, vs. LAC | 12/03/17 12/24/17 |
| - | 20+ Points | |
| JETS: OPP: | 30-10 vs. BUF 26-6, at NE | 01/01/17 12/31/17 |
| | er Trailing by 20+ Points | |
| JETS: OPP: | 40-37 (Trailed 30-7 with 00:12 in 3Q) vs. MIA 31-27 (Trailed 21-0 with 5:53 in 2Q), vs. NE | 10/23/00 11/10/96 |
| | er Trailing by 10+ Points | |
| JETS: OPP: | 38-31 (Trailed 14-0 with 10:36 in 1Q) vs. KC 31-28 (Trailed 28-14 with 11:22 in 4Q), at MIA | 12/03/17 10/22/17 |
| Won aft JETS: 0PP: | er Trailing in the Fourth Quarter 38-31 (Trailed 31-30 with 9:13 in 4Q) vs. KC 35-27 (Trailed 20-18 until 12:05), vs. CAR | 12/03/17 11/26/17 |
| | | 11/20/17 |
| | er Trailing at Halftime | |
| JETS: 0PP: | 23-17 (Trailed 17-3 at Half) at SF 25-20 (Trailed 17-13 at Half), vs. ATL | 12/11/16 10/29/17 |
| | OFF | ENSE |
| 500 · T- | tal Net Yards (Team) | |
| JETS: | 513 (182 rush, 331 pass) vs. BUF | 09/22/13 |
| OPP: | 513 (162 rush, 351 pass) vs. BOP 511 (125 rush, 386 pass), at NE tal Net Yards (Team) | 11/13/08 |
| | 488 (157 rush, 331 pass) vs. KC | 10/00/17 |
| JETS: OPP: | 488 (157 rush, 331 pass) vs. KC 416 (131 rush, 285 pass), at NO nts Scored (Team) | 12/03/17 12/17/17 |
| | | 00/20/00 |
| JETS: OPP: | 56 vs. ARZ 52, at MIA | 09/28/08 09/03/95 |
| | nts Scored (Team) | 00/00/110 |
| JETS: OPP: | 48 vs. BUF 45, at OAK | 09/09/12 09/17/17 |
| No Turn | | 10/04/15 |
| JETS: OPP: | at NE at NE | 12/31/17 12/31/17 |
| NO SACK | s Allowed | 10/00/17 |

| ÞA | SS | N | G |
|----|----|---|---|
| | | | |

| 100+ Pas | sser Rating (Individual) | |
|----------|---------------------------------------|------------------------|
| JETS: | Josh McCown (109.8) vs. KC | 12/03/17 |
| OPP: | Drew Brees (102.2), at NO | 12/17/17 |
| 400+ Ne | t Passing Yards (Team) | |
| JETS: | 473 (69 att) at BLT | 12/24/00 |
| OPP: | 426 (57 att), vs. ARZ | 09/28/08 |
| 300+ Ne | t Passing Yards (Team) | |
| JETS: | 331 (36 att) vs. KC | 12/03/17 |
| OPP: | 362 (33 att), vs. KC | 12/03/17 |
| 400+ Pas | ssing Yards (Individual) | |
| JETS: | Vinny Testaverde (481) at BLT | 12/24/00 |
| OPP: | Matt Cassel (400), at NE | 11/13/08 |
| 300+ Pas | ssing Yards (Individual) | |
| JETS: | Josh McCown (331 yds) vs. KC | 12/03/17 |
| OPP: | Alex Smith (366 yds), vs. KC | 12/03/17 |
| 50+ Pass | sing Attempts (Individual) | |
| JETS: | Ryan Fitzpatrick (50 att.) at NYG | 12/06/15 |
| OPP: | Tom Brady (50 att.), vs. NE | 11/27/16 |
| 40+ Pass | sing Attempts (Individual) | |
| JETS: | Josh McCown (47 att.), vs. NE | 10/15/17 |
| OPP: | Jay Cutler (44 att.), vs. MIA | 09/24/17 |
| 30+ Pass | Completions (Individual) | |
| JETS: | Josh McCown (31 cmp.) vs. NE | 10/15/17 |
| OPP: | Tom Brady (30 cmp.), vs. NE | 11/27/16 |
| 25+ Pass | Completions (Individual) | |
| JETS: | Josh McCown (26 cmp.) vs. KC | 12/03/17 |
| OPP: | Drew Brees (26 cmp.), at NO | 12/17/17 |
| Six+ Tou | chdown Passes (Individual) | |
| JETS: | Brett Favre (6*) vs. ARZ | 09/28/08 |
| OPP: | Dan Marino (6), vs. MIA | 09/21/86 |
| | | *Tied Franchise Record |
| Five+ To | uchdown Passes (Individual) | |
| JETS: | Brett Favre (6*) vs. ARZ | 09/28/08 |
| OPP: | Andy Dalton (5), at CIN | 10/27/13 |
| | | *Tied Franchise Record |
| Four+ To | ouchdown Passes (Individual) | |
| JETS: | Ryan Fitzpatrick (4) vs. MIA | 11/29/15 |
| OPP: | Alex Smith (4), vs. KC | 12/03/17 |
| | | |
| | | RUSHING |
| | · · · · · · · · · · · · · · · · · · · | |

| 300+ Ri | ushing Yards (Team) | | | |
|---------------------------------|-----------------------------------|-------------------|--|--|
| JETS: | 316 (54 att.) at OAK | 10/25/09 | | |
| OPP: | 328 (47 att.), at NE | 09/18/83 | | |
| 200+ Ri | ushing Yards (Team) | | | |
| JETS: | 256 (32 att.) vs. JAX | 10/01/17 | | |
| OPP: | 248 (27 att.), at SF | 12/11/16 | | |
| 200+ Ri | ushing Yards (Individual) | | | |
| JETS: | Thomas Jones (210 yds*) vs. BUF | 10/18/09 | | |
| OPP: | Thurman Thomas (214 yds), vs. BUF | 09/24/90 | | |
| | | *Franchise Record | | |
| 100+ Rushing Yards (Individual) | | | | |
| JETS: | Bilal Powell (145 yds) vs. LAC | 12/24/17 | | |
| OPP: | LeSean McCoy (110 yds), at BUF | 09/10/17 | | |

12/03/17

12/24/17

THE LAST TIME...

RUSHING (continued)

Consecutive 100-Yard Rushing Performances (Individual)

| Consect | dive roo-raru (daning renormances (mutandad) | | |
|--|--|----------|--|
| JETS: | Chris Ivory (166 yds) at MIA (London) | 10/04/15 | |
| | Chris Ivory (146 yds) vs. WAS | 10/18/15 | |
| OPP: | Branden Oliver (114 yds), at SD | 10/05/14 | |
| | Ronnie Hillman (100 yds), vs. DEN | 10/12/14 | |
| 50+ Rus | shing Attempts (Team) | | |
| JETS: | 52 (177 yds) vs. NE | 10/20/13 | |
| OPP: | 50 (151 yds), vs. NE | 12/26/05 | |
| 40+ Rus | shing Attempts (Team) | | |
| JETS: | 49 (157 yds) vs. KC | 12/03/17 | |
| OPP: | 42 (190 yds), at BUF | 09/10/17 | |
| 30+ Rus | hing Attempts (Individual) | | |
| JETS: | Matt Forté (30) vs. BLT | 10/23/16 | |
| OPP: | Clinton Portis (36), vs. WAS | 11/04/07 | |
| Three+ Rushing Touchdowns (Individual) | | | |
| JETS: | Matt Forté (3) at BUF | 09/15/16 | |
| OPP: | David Johnson (3), at ARZ | 10/17/16 | |
| Two Rus | shing Touchdowns (Individual) | | |
| JETS: | Josh McCown (2) vs. KC | 12/03/17 | |
| OPP: | Mark Ingram (2), at NO | 12/17/17 | |
| Rush of 70 Yards or More (Individual) | | | |
| JETS: | Bilal Powell (75t) vs. JAX | 10/01/17 | |
| OPP: | Alex Smith (70), vs. KC | 12/03/17 | |
| Rush of | 40 Yards or More (Individual) | | |
| JETS: | Bilal Powell (57) vs. LAC | 12/24/17 | |
| OPP: | Mark Ingram (50), at NO | 12/17/17 | |
| | - | | |

RECEIVING

| 10+ Red | ceptions (Individual) | |
|---------|---|----------|
| JETS: | Bilal Powell (11 rec.) vs. MIA | 12/17/16 |
| OPP: | Mike Wallace (10 rec.), vs. BLT | 10/23/16 |
| 200+ R | eceiving Yards (Individual) | |
| JETS: | Eric Decker (221 yds) at MIA | 12/28/14 |
| OPP: | Jordy Nelson (209 yds), at GB | 09/14/14 |
| 100+ R | eceiving Yards (Individual) | |
| JETS: | Robby Anderson (107 yds) vs. KC | 12/03/17 |
| | Jermaine Kearse (157 yds) vs. KC | 12/03/17 |
| OPP: | Tyreek Hill (185 yds), vs. KC | 12/03/17 |
| Consec | utive 100-Yard Receiving Games (Individual) | |
| JETS: | Robby Anderson (146 yds) vs. CAR | 11/26/17 |
| | Robby Anderson (107 yds) vs. KC | 12/03/17 |
| | Jermaine Kearse (105 yds) vs. CAR | 11/26/17 |
| | Jermaine Kearse (157 yds) vs. KC | 12/03/17 |
| OPP: | Devin Funchess (108 yds), vs. CAR | 11/26/17 |
| | Tyreek Hill (185 yds), vs. KC | 12/03/17 |
| Two 10 | 0-Yard Receivers in Same Game | |
| JETS: | Robby Anderson (107 yds) vs. KC | 12/03/17 |
| | Jermaine Kearse (157 yds) | |
| OPP: | Allen Hurns (122 yds), vs. JAX | 11/08/15 |
| | Allen Robinson (121 yds) | |
| Three+ | Receiving Touchdowns (Individual) | |
| JETS: | Plaxico Burress (3) vs. SD | 10/23/11 |
| OPP: | Michael Crabtree (3), at OAK | 09/17/17 |
| | | |

| Two Re | ceiving Touchdowns (Individual) | | | | | |
|--|---------------------------------|----------|--|--|--|--|
| JETS: | Robby Anderson (2), vs. CAR | 11/26/17 | | | | |
| OPP: | Tyreek Hill (2), vs. KC | 12/03/17 | | | | |
| | Travis Kelce (2), vs. KC | 12/03/17 | | | | |
| Multiple Receivers with Multiple Receiving TDs | | | | | | |
| JETS: | Laveranues Coles (3) vs. ARZ | 09/28/08 | | | | |
| | Jerricho Cotchery (2) | | | | | |
| OPP: | Tyreek Hill (2), vs. KC | 12/03/17 | | | | |
| | Travis Kelce (2) | | | | | |
| Pass R | eception of 70 Yards or More | | | | | |
| JETS: | Eric Decker (74t yds) at MIA | 12/28/14 | | | | |
| OPP: | Tyreek Hill (79t yds), vs. KC | 12/03/17 | | | | |
| Pass Reception of 40 Yards or More | | | | | | |
| JETS: | Jermaine Kearse (51 yds) vs. KC | 12/03/17 | | | | |
| OPP: | Mark Ingram (54 yds), at NO | 12/17/17 | | | | |
| | | | | | | |

DEFENSE

| Shutout | | | | |
|---|---|----------------------|--|--|
| JETS: | 37-0 vs. CIN | 01/03/10 | | |
| OPP: | 23-0, at DEN | 12/10/17 | | |
| | Game without Allowing an Offensive Touchdown (Team) | | | |
| JETS: | 6-9 vs. LA | 11/13/16 | | |
| OPP: | 26-6, at NE | 12/24/17 | | |
| JETS: | 200 Total Yards Allowed (Team) 158 vs. OAK | 09/07/14 | | |
| OPP: | 100, at DEN | 12/10/17 | | |
| | 100, Net Passing Yards Allowed (Team) | 12,10,17 | | |
| JETS: | 56 vs. ARZ | 12/02/12 | | |
| OPP: | 41, at DEN | 12/10/17 | | |
| Comple | tion Percentage under 50.0% (Team) | | | |
| JETS: | 48.6% (T. Brady: 18/37) at NE | 12/31/17 | | |
| OPP: | 48.7% (B. Petty: 19/39), at NO | 12/17/17 | | |
| | Rating under 50 (Team) | | | |
| JETS: | 42.7 (M. Cassel & K. Moore) at DAL | 12/19/15 | | |
| OPP: | 49.6 (B. Petty) vs. LAC | 12/24/17 | | |
| | 50 Rushing Yards Allowed (Team) | 00/07/117 | | |
| JETS: 0PP: | 30 (15 att.) vs. MIA 40 (19 att.), at NE | 09/24/17 12/24/17 | | |
| | akeaways (Team) | 12/24/17 | | |
| JETS: | 5 (3 INTs, 2 FRs) at IND | 09/21/15 | | |
| OPP: | 8 (6 INTs, 2 FRs), at KC | 09/25/16 | | |
| Four+1 | Takeaways (Team) | | | |
| JETS: | • | 12/19/15 | | |
| OPP: | 4 (3 INTs, 1 FR), at NE | 12/24/16 | | |
| Safety | Individual) | | | |
| JETS: | | 12/07/14 | | |
| OPP: | | 12/14/14 | | |
| | cks (Team) | | | |
| JETS: | 7 vs. BUF | 11/02/17 | | |
| | 6, at TB | 11/12/17 | | |
| Three+ Sacks (Individual) JETS: Muhammad Wilkerson (3.0) vs. TEN | | | | |
| OPP: | Muhammad Wilkerson (3.0) vs. TEN Olivier Vernon (3.0), vs. MIA | 12/13/15 12/01/13 | | |
| | acks (Individual) | 12/01/13 | | |
| JETS: | Jordan Jenkins (2.0) vs. BUF | 11/02/17 | | |
| OPP: | James Harrison (2.0), at NE | 12/24/17 | | |
| | | | | |



THE LAST TIME...

DEFENSE (continued)

| Three+ | Interceptions (Team) | | |
|---------------------------------|---|----------|--|
| JETS: | 4 at DAL | 12/19/15 | |
| 0PP: | 3, vs. MIA | 12/17/16 | |
| Two+ Interceptions (Individual) | | | |
| | Terrence Brooks (2) vs. MIA | 09/24/17 | |
| OPP: | Malcolm Buler (2), at NE | 12/24/16 | |
| Interce | ption Returned for a Touchdown (Individual) | | |
| JETS: | Antonio Allen (T. Brady) 23 yds vs. NE | 10/20/13 | |
| OPP: | Derrick Johnson (R. Fitzpatrick), 55 yds, at KC | 09/25/16 | |
| Three+ | Fumble Recoveries (Team) | | |
| JETS: | 3 vs. BUF | 11/02/17 | |
| OPP: | 4, vs. NE | 11/22/12 | |
| Two+ F | orced Fumbles (Individual) | | |
| JETS: | LaRon Landry (2) at SL | 11/18/12 | |
| OPP: | Kyle Fuller (2), vs. CHI | 11/22/14 | |
| Two+ F | umble Recoveries (Individual) | | |
| JETS: | Darrelle Revis (2) at IND | 09/21/15 | |
| OPP: | Bashaud Breeland (2), vs. WAS | 10/18/15 | |
| Fumble | Recovery Returned for a Touchdown (Individual) | | |
| IFTS. | Charone Peake (1/2 vds) own recovery vs. SEA | 10/02/16 | |

| JETS: | Charone Peake (42 yds) own recovery, vs. SEA | 10/02/16 |
|-------|--|----------|
| OPP: | Luke Kuechly (34 yds), vs. CAR | 11/26/17 |



SPECIAL TEAMS

Blocked Punt (Individual)

| | Blocked | Punt (Individual) | |
|--|--|--|----------------------|
| | JETS: | Antonio Allen (M. King) vs. OAK | 12/08/13 |
| | 0PP: | Walt Aikens (L. Edwards), vs. MIA | 12/17/16 |
| Blocked Punt Returned for a Touchdown (Individual) | | | |
| | JETS: | Antonio Allen (Ot yds; M. King) vs. OAK | 12/08/13 |
| | OPP: | Walt Aikens (11t yds; L. Edwards), vs. MIA | 12/17/16 |
| | Blocked | Field Goal (Individual) | |
| | JETS: | Muhammad Wilkerson (46 yds; R. Bironas) at TEN | 12/17/12 |
| | OPP: | Vincent Taylor (45 yds; C. Catanzaro), vs. MIA | 09/24/17 |
| | Blocked Field Goal Returned for a Touchdown (Individual) | | |
| | JETS: | Ray Mickens (72t yds; C. Ford) vs. OAK | 09/21/97 |
| | OPP: | Mike Haynes (65t yds; P. Leahy), vs. NE | 10/05/80 |
| | Missed I | Field Goal Returned for a Touchdown (Individual) | |
| | JETS: | Aaron Glenn (104t yds) at IND | 11/15/98 |
| | 5210. | (Vanderjagt 63-yard FG attempt) | 11,10,70 |
| | OPP: | Never | |
| | | Extra Point (Individual) | |
| | JETS: | Bryan Thomas (A. Vinatieri) at IND | 12/27/09 |
| | OPP: | Antwan Odom (M. Nugent), at TEN | 12/23/07 |
| | | Extra Point (Individual) | 12/23/07 |
| | JETS: | Nick Folk vs. LA | 11/13/16 |
| | OPP: | Graham Gano, vs. CAR | 11/26/17 |
| | | | 11/20/17 |
| | | Return for a Touchdown (Individual) | 10/00/10 |
| | JETS: | Joe McKnight (100t yds) vs. HST | 10/08/12 |
| | OPP: | Kenyan Drake (96t yds), at MIA | 11/06/16 |
| | | Return of 40+ Yards | 00/45/45 |
| | JETS: | Kalif Raymond (40 yds), at OAK | 09/17/17 |
| | OPP: | Kenyan Drake (96t yds), at MIA | 11/06/16 |
| | | turn for a Touchdown (Individual) | ~ / ~ ~ / / ~ |
| | JETS: | Jeremy Kerley (68 yds) vs. BUF | 09/09/12 |
| | OPP: | Kaelin Clay (60 yds), vs. CAR | 11/26/17 |
| | | turn of 20+ Yards (Individual) | |
| | JETS: | Kalif Raymond (25 yds) at BUF | 09/10/17 |
| | OPP: | Jordan Taylor (24 yds), at DEN | 12/10/17 |
| | Game-W | /inning Field Goal (Last 2:00 of 4Q or OT) | |
| | JETS: | Chandler Catanzaro (41 yds; 0:28, OT) vs. JAX | 10/01/17 |
| | OPP: | Cody Parkey (39 yd; 0:22 in 4Q), at MIA | 10/22/17 |
| | | eld Goals Attempted | / |
| | JETS: | Nick Folk (5/5) at MIN | 12/07/14 |
| | OPP: | Shaun Suisham (5/5), at WAS | 11/04/07 |
| | Four+ Field Goals Made | | |
| | JETS: | Nick Folk (5/5) at MIN | 12/07/14 |
| | OPP: | Justin Tucker (4/4), at BLT | 11/24/13 |
| | Success | ful Onsides Kick | |
| | JETS: | Chandler Catanzaro (M. Maye recovered), vs. LAC | 12/24/17 |
| | OPP: | Stephen Hauschka (S. Thomas recovered), vs. BUF | 11/02/17 |
| | Failed Onsides Kick | | |
| | | | |
| | JETS: | Chandler Catanzaro (Out Of Bounds) at NO | 12/17/17 |
| | | Chandler Catanzaro (Out Of Bounds) at NO Stephen Hauschka (A. Stewart recovered), vs. BUF | 12/17/17 11/02/17 |